

# JOHN DEERE Parts Catalog

# NO. 45 REPAIR CATALOG FOR TRACTORS AND ENGINES

CAT45R

# **INDEX**

# For Models A, AN, AW, AR, AO, and AI Tractors

SUBJECT	Page	SUBJECT	Page
Air Cleaner	28	Hardware List	33
Brakes, Differential	19	Hood	11
Brakes, Emergency	18	Illustrations of Repair Parts	42
Brakes, Rear Wheel	19	- -	
Breather, Crank Case	8	Lighting Equipment	
Cam Followers		Lubricating System and Oil Pum	ι <b>p</b> 9
Cam Shaft		Magneto	24
Carburetor		Magneto Parts	25
Casting Numbers	40	Manifold	6
Clutch Fork Bearing and Pulley Brake		Muffler and Exhaust Pipe	7
Clutch Parts	13	Oil Filter and Indicator	9
Connecting Rods	<b>5</b>	Oil Pipes and Fittings	10
Controls		Overdrive Gear and Shaft and	First
Cooling System	11	Reduction Gear	
Countershaft		Overdrive Idler Gear	15
Crank Case Ventilator		D 1 (1)	0.1
Crankshaft	<b>5</b>	Pedestal	
Cylinder		Pistons, Connecting Rods and Conshaft	.анк- 5
Cylinder Head, Manifold and Valve	es 6	Platform	
Differential	15	Power Lift Parts	29
Drawbar		Power Shaft Parts	
Engine	<b>5</b>	Pulley	
Fan	12	Radiator Guard and Curtain	11
Fenders		Seat	23
Final Drive		Sliding Gear Shaft	
Front Axle and Front End Support	5 <b>20</b>	Steering Parts	
Front Wheels and Front Wheel Equipment.	20		
Fuel System	10	Tappets Tool Box and Tools	
Gears, Overdrive and First Reducti	on. 14	Transmission Case	
Gear Shift			
Gear Shift, Overdrive		Valves	
Generator	32	Wheels and Equipment, Rear	16–17
Governor	<b>7</b>	Wheel Scrapers	18

#### Instructions for Ordering Parts

First. Always give serial number of tractor, engine or power lift when ordering repairs.

Second. Give number and name of each part ordered. If in doubt as to correct name and number, send dimensioned sketch or return broken parts, charges prepaid.

Third. Orders for parts should be written separately from correspondence.

Fourth. State whether shipments are to be forwarded by Freight, Express, or Parcel Post. Telegraph orders will be shipped Express or Parcel Post unless otherwise instructed.

# NUMERICAL TELEGRAPHIC CODE

The following code may be used to transmit numerals in telegrams. Each numeral is designated by a letter as follows:

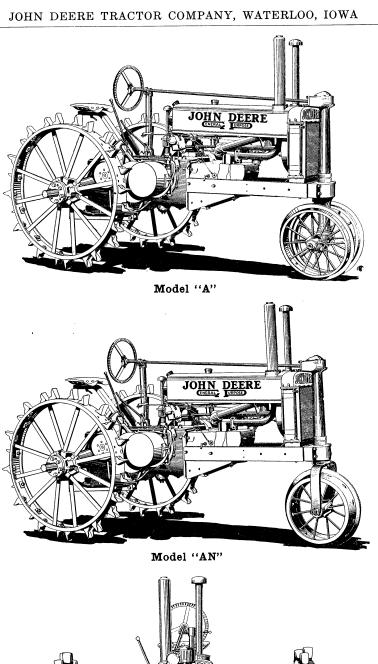
1 2 3 4 5 6 7 8 9 0 O U I C K T R A D E

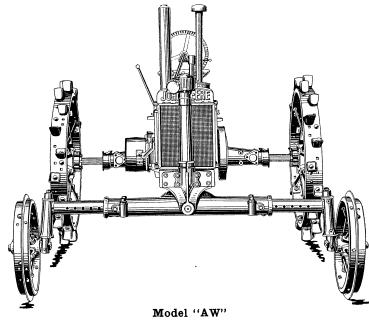
Use the letter X to separate prefix or suffix letters from the code letters.


Example: Express 10 AD-315, 20 X-429

Telegram will read: Express ten ADXIQK twenty XXCUD


The telegraph companies count a group of five letters or less as one word, and six to ten letters as two words. When a straight message can be transmitted in ten words or less, do not use code. It should rarely be necessary to use code words in a day letter or night letter, although this is permissible.








Model "AR"



Model "AO"



Model "AI"

Part	NAME AND DESCRIPTION		Number	Plate
Number	NAME AND DESCRIPTION	A, AN, AW	AR, AO, AI	No.
	TRANSMISSION CASE			
A284	Stud, L. H., Main Bearing to Case	410000-	250000-	1
A204 A399	Gasket, Transmission Case Cover.	410000-	250000-	1
AA286	Cover, Transmission A72R with A560R Gear Shift			
1111200	Interlock	410000 - 41339	8	1
AA320	Case A560R Transmission Main	410000 - 42402	4	
AA508	Corres Transmission Case with Goar Shift Interlock	413399-	050000 051405	1
AA618	Case, A920R, Transmission, Main	<del>.</del>	. 250000-251485	
AA741	Cover, Transmission Case, No. A1123R, with Gear		251486-	1
A A 000	Shift Interlock (Underdrive) AO and AR only Cover, Transmission, with Gear Shift Interlock			1
AA823 AA843	C Add AD III		251486-	
AA1017	Case, A1141R, Transmission, Main Case, A1140R, Transmission, Main Stud Cylinder to Case Welsh Plug, Transmission Case Cover	424025-		
C719	Stud Cylinder to Case	410000-	250000-	1
D463	Welsh Plug. Transmission Case Cover		. 250000-	1
D625	Pipe Plug, Transmission Oil Filler	410000-41041	0	1 +
E1976	Pine Plug, Transmission Case Oil Level		8	
E2142	Pipe Plug. Transmission Case Drain	410000-	250000-	1
E2142	Pine Plug, Crank Case Drain	410000-	250000-	1
JD7759	Alemite Zerk Fitting, No. 1610 Steering Shaft Lower		. 250000-	25
TT0000		410000-	250000-	1
K3083	Stud, Gear Cover to Case			i
294R	Stud, Steering Housing to Case, 1/2"x1-11/16" Pipe Plug, Power Shaft Shifter Hole	410000-	250000-	l î
1452R	Pipe Piug, Power Shait Shifter Hole	410000	200000	-
	ENGINE			1
A28R	Cover, L. H., Main Bearing	410000-	250000-	1
A191	Bolt, R. H., Main Bearing	410000-	250000-	1
A256	Bolt. L. H., Main Bearing	410000-	250000-	1
A302	Shim, Main Bearing, Laminated	410000-	250000-	1
A401	Gasket, Crank Case Cover	410000-	050000 051406	$\begin{bmatrix} 1 \\ 1 \end{bmatrix}$
A423	Gasket, L. H. Main Bearing Housing	410000-42402	4 250000-251485 250000-	
A424	Gasket, L. H. Main Bearing Cove r	410000- 410000-	250000-	
A524R	Cover, Crank Case	410000-		ī
A902 A903	Gasket, Crank Case Cover			1
A303 A1147	Gasket, L. H., Main Bearing Housing to Case	424025-	251486-	1
AA239	Main Rearing Housing, A22R, with Cap, R. H.	410000-	250000-	1
AA242	Main Bearing Housing, A23R, with Cap, L. H	410000 - 42402		
AA244	Spacer. Flywheel with D2124 Cork Washer	410000-	250000-	1
AA246	Flywheel, A29R, with Bolts and Driving Pin	410000-	250000-	$\begin{vmatrix} 1 \\ 1 \end{vmatrix}$
AA397	Bushing, Main Bearing (2 Halves)	410000-	250000-	1
AA804	Main Bearing Housing, A1146R, with Cap, L. H.	424025- 410000-	$ullet{251486-\ 250000-}$	1
D1080	Flywheel Locating Screw	410000-	250000-	i
D2009 D2124	Pin, Flywheel Spacer Driving	410000-	250000-	1
E2142	Pipe Plug. Left Main Bearing		250000-	1
E2142	Pipe Plug, Crank Case Oil Drain	410000-	250000-	1
	PISTONS, CONNECTING RODS, CRANKSHAFT			
A103	Gear, Crankshaft	410000-	250000-	1
A155	Pin Piston	410000-	250000-	1
A188	Piston Ring 5 used per Piston	410000-	250000-	1
A303	Shim, Connecting Rod, Laminated	410000-	250000-	1
A319	Lock Screw, Piston Pin (Set Screw)	410000-	$250000-\ 250000-$	$\begin{array}{ c c }\hline 1\\1 \end{array}$
A727	Bushing, Piston PinPiston Ring, 5 used per Piston (.030" Oversize)	$ullet 410000- \ 410000- \ ullet$	250000-	1
A1110	Crankshaft, A102, with Gear and Inner Race		250000-	1
AA237 AA382	Bolt, with Nut and Cotter, Connecting Rod	410000-	250000-	$\bar{1}$
AA463	Connecting Rod, A107, Complete	410000-	250000-	1
1111100	"Exchange" Connecting Rod, Complete. Old Con-			
	necting Rod must accompany order for new rod in	1		
	order to get the benefit of difference in price between			
	a New Rod and an Eychange Rod All orders re-			
	ceived for "Exchange" Rods that are not accom-			
	panied with old Rod will be filled with new rods and			1
A A 707	billed at full price.	410000-	250000-	1
AA737	Piston with Rings (.030" Oversize)			
AA840	Piston with Ring (Standard)	410000-	250000-	1

Part Number	NAME AND DESCRIPTION	Serial N		P
Number		A, AN, AW	AR, AO, AI	1
	CYLINDER			
1426	Gasket, Cylinder to Case	410000-	250000-	
A436	Upper Water Pipe and Fan			
A437	Support Assembly	410000-410189		١.
A534	Cylinder, A732R, with Studs Cylinder and Upper Water Pipe Assembly, with Pistons	410190-	250000-	
11001	and Gaskets	410000-410189		
A535	Cylinder Block with Pistons and Gaskets	410190-	250000-	:
719	Stud, Cylinder to Case	410000-	250000-	:
$1479 \\ 1823$	Stud, Front End Support to Cylinder	410000-		
1865	Stud, Cylinder Head	$egin{array}{c} 410000-\ 410000- \end{array}$	250000- 250000-	
2000	Cook, Compression Wildian	410000-	250000-	
9 F D	CYLINDER HEAD, MANIFOLD, VALVES			
35R 36R	Guide, Valve	410000-	250000-	
125	Manifold Stud, Manifold, Medium, 7/16" x 5-5/8"	$410000-\ 410000-$	250000-	
$\overline{126}$	Stud. Manifold. Short. 7/16" x 4-3/8"	410000-	200000-	
130	Lock Washer (Half) Valve Stem	410000-	250000-	
245	Cap, Valve Spring	410000-	250000-	
356 384	Spring, Valve Pipe, Cylinder Head Water Inlet	$410000-\ 410000-$	250000-	
404	Gasket, Cylinder Head	410000-	250000-	
405	Gasket, Manifold	410000-	250000-	
454	Valve, Inlet	410000-	250000-	
588 617	Valve, Exhaust	410000-	250000-	
933	Sleeve, Push RodPipe, Cylinder Head Water Inlet	410000-	250000-	
1003R	Manifold	*	$250000-\ 250000-$	
1004	Stud, Manifold, Left, 7/16" x 6-1/2"		250000-	
A464	Cylinder flead. Aps/R. with valve Guides	410000-	250000-	
A465 359	Cylinder Head, A587R, with Valves and Springs	410000-	250000-	
504	Stud, Manifold, Right, 7/16" x 4-3/4" Stud, Manifold, Long, 7/16" x 5-7/8" Plug, Cylinder Head Drain	410000	250000-	
2142	Plug. Cylinder Head Drain	410000-	$250000-\ 250000-$	
2080	Lead Washer, Cylinder Head Stud (9 used)	410000-	250000-	
21R	Gasket, Carburetor to Manifold	410000-	250000-	
	CAM SHAFT			
104	Cam Shaft	410000 - 424024	250000-251485	
$119 \\ 253$	Stud, Cam Shaft Gear to Cam Shaft	435595-	252710-	
355	Plate, Cam Shaft Gear Locking. Spring, Cam Shaft Thrust.	$410000-\ 410000-$	250000-	
425	Gasket, Cam Shaft Bearing Housing	410000-	$250000-\ 250000-$	
487	Cap Screw, Cam Shaft Gear Lock Plate	410000-	250000-	
1142	Cam Shaft.	424025-	251486-	
A227 A1047	Housing, A31R, with Bearing Cup, Cam Shaft, L. H. Gear, Cam Shaft with Stud and Nut.	410000-	250000-	
77250	Cup, Cam Shaft Bearing	$410000-\ 410000-$	250000- 250000-	
07358	Cone, Cam Shaft Bearing	410000-	250000-	
	· • • • • • • • • • • • • • • • • • • •			
178	CAM FOLLOWERS	410000	270000	
616R	Support, Cam Follower Guide	410000 - 410000 - 424024	250000-	
1143R	Guide, Cam Follower	424025-	250000-251485 251486-	
A377	Cam Follower	410000-435282	250000-252684	
A958	Cam Follower	435283-	252685 -	
	TAPPETS			
105	Lever, Tappet	410000-	250000-	
129	Rod, Tappet	410000-435282	250000-252684	1
131	Adjusting Screw. Tappet Lever	410000-435282	250000-252684	
$139 \\ 172$	End, Tappet Rod	410000-435282	250000-252684	
173	Nut, Tappet Uner Pipe Packing	$410000-\ 410000-$	$250000-\ 250000-$	
176	Stud, Tappet Lever Bracket	410000-	250000- 250000-	
234	Spacer, Tappet Lever Shaft	410000-	250000 -	
$\frac{260}{274}$	Washer, Tappet Lever Shaft	410000-	250000-	
274 $386$	Trough, Tappet Lever Oiler Pipe, Tappet Lever Oiler	410000 - 410000 - 424024	250000-	l
38h				

		Serial N	lumber	Die
Part Number	NAME AND DESCRIPTION	A, AN, AW	AR, AO, AI	Plat No.
	TAPPETS—Continued			
A403	Gasket Tannet Lever Cover	410000-	250000-	2
A437	Washer Tannet Lever Bracket Stud	410000-	250000-	2
A439	Packing Washer, Tappet Oil Pipe (12 used)	410000-	250000- 250000-	9
A601	Shaft, Tappet Lever	$410000-\ 410000-$	250000-	$\begin{vmatrix} 2\\2\\2 \end{vmatrix}$
A602 A772	Nut, Tappet Lever Cover (Acorn)	410000-	250000-	2
A1010	Pine, Tappet Lever Oiler		250000-251485	
A1186	Pipe Tappet Lever Oiler	424025-		2
A1193	Pipe, Tappet Lever Oiler	495009	251486- 252685-	2 2
A1290	Rod, Tappet	$435283-\ 435283-$	252685-	2
A1291 AA229	Cover, A68R, Tappet Lever with Oil Trough	410000-	250000-	2
D376	Spring, Tappet Lever Spacer	410000-	250000-	2
	MUFFLER AND EXHAUST PIPE			
A464°	Gasket Exhaust Pine	410000-		3
AA299	Exhaust Pipe with Flange	410000- 410000-		6
AA300	Muffler	410000-	250000-	٤
AA472 AA587	Exhaust Pine with Flance		250000-	5
AA702	Elbow. Muffler Inlet with Studs	• • • • • • • • • • • • • • •	250000-	5
AA888	Elbow, Muffler Inlet with Studs		250000-	3
AA1050	Muffler Complete		250000- 250000-	9
C2000R	Flange Casting, Muffler Cap, Muffler		250000-	9
D1922 D1923	Finned Section, Muffler		250000-	1 8
D1924R	Collar Spacing Muffler		250000-	1
D1925	Stud 1/9" v 0-1/8" Muffler		250000-	1
629R	Washer, Exhaust Opening Cover Screws		250000-	
A 41 D	GOVERNOR Housing, Left, Governor Bearing	410000-	250000-	3
A41R A42R	Arm, Governor	410000-415708		{
A4210 A43	Flange Magneto Drive	410000 - 424024	250000-251485	
A45R	Case, Governor	410000-424024	250000-251485	
A73R	Gear, Governor Drive	$410000 - \ 410000 - 424024$	$oxed{250000-\ 250000-251485}$	
A74R	Gear, Fan Drive, Bevel	410000-424024		
A136 A184	Shaft, Governor	410000-424024	250000-251485	5 3
A235	Lever Inside Governor	410000-424024	250000-251485	
A244	Clamp. Speed Change Spring	410000-415708		
A369	Snap Ring, Governor Shaft	410000- 410000-	250000- 250000-	
A428	Gasket, Left Governor Bearing Housing (Thick) Gasket, Governor Case	410000-424024		
A429 A499	Nut, Governor Shaft End (Special Grip)	410000-424024		5
A584	Spring, Governor Bearing	410000-	250000-	
A1035	Shaft. Governor Lever	415709-424024		
A1036R	Arm Covernor	$415709 – 424024 \ 424025 –$	250000-251485 251486-	)
A1171	Gasket, L. H. Governor Bearing Housing (Thin)	424025- 424025-	251486-	
A1172 A1174R	Shaft, Governor Gear, Fan Drive, Bevel	424025-	251486-	
A1175	Shaft, Governor Lever	424025-	251486-	
A1183	Gasket, Governor Case	424025-	251486-	
A1241R	Arm, Governor	424025- 410000-424024	251486- 250000-251488	
AA255	Sleeve, Governor Shaft	$\begin{array}{ c c c c c c c c c c c c c c c c c c c$	251486-	
AA813 AA814	Sleeve, Governor Shaft	424025-	251486-	
AC667	Weight, Governor	410000-	250000-	
B271	Lever, Inside Governor	424025-	251486-	
B276	Snap Ring, Governor Bearing	424025-	251486- 251486-	
B280	Washer, Governor Bearing Spring	424025- 424025-	251486-	
${}^{ m B281}_{ m B432}$	Flange, Magneto Drive	424025-	251486-	
C902	Pin, Governor Weight	410000-	250000-	
C998	Bearing Governor Thrust	410000-	250000-	
	Woodruff Key, in Governor Drive Gear and Magneto		070000	
D342	11 00 42 422			
	Flange Woodruff Key, Fan Drive Bevel Gear	410000-	250000- 250000-	

Number   GOVERNOR—Continued   JD7656   JD7657   Salls and Retainer, Covernor Shaft Bearings, L. H. and R. H.   JBalls and Retainer, Covernor Shaft Bearings, L. H. and R. H.   J0000- 42000- 250000- 251485   JD7657   Salls and Retainer, Covernor Shaft Bearings, L. H. and R. H.   J0000- 42000- 410000- 42024   JE50000- 251485   JE500000- 251485   JE50000- 251485   JE500000- 251485   JE50000- 251485   JE50000- 251485   JE50000- 251485   JE50000- 251485   JE50000- 251485   JE50000- 251485   JE500000- 251485   JE50000- 251485   JE500	Part	NAME AND DESCRIPTION	Serial	Number	Di
JD7656   Balls and Retainer, Covernor Shaft Bearings, L. H. and R. H.   410000-   25		MANUE AND DESCRIPTION	A, AN, AW	AR, AO, AI	Pla No
JD7656   Balls and Retainer, Covernor Shaft Bearings, L. H. and R. H.   410000-   25		GOVERNOR—Continued			
R. H.	JD7656	Cone, Governor Shaft Bearings, L. H. and R. H.	410000-	250000-	3
## C29R   Washer, Governor Shaft.   410000-424024   250000-251485   2500000-251485   2500000-251485   250000-251485   250000-251485   250000-251485   250000-2	1D1091	R. H.		250000-	3
Controls	629R	Washer, Governor Shaft	410000-424024		
CONTROLS	629R 1450R	Washer, Magneto to Governor Case	410000- 410000-424024		9
ASSR Bracket, Speed Control Shaft 410000-413398 ASSR Lever, Speed Control Hand 410000-413938 A128 Rod, Carburtor Throtale. 410000-413938 A128 Rod, Speed Control 410000-413938 A181 Rod, Speed Control 410000-413938 A181 Rod, Speed Control 410000-415708 A183 Rod, Clutch Operating 410000-415708 A183 Rod, Clutch Operating 410000-415708 A241 Washer, Speed Change Spring 410000-415708 A357 Spring, Speed Change (Flat) 410000-415708 A357 Spring, Speed Change (Flat) 410000-415708 A357 Spring, Speed Change (Flat) 410000-415708 A358 Rod, Clutch Operating 410000-415708 A358 Rod, Clutch Operating 410000-415708 A358 Rod, Clutch Lever 510000-350000			110000 121021	200000 201400	"
ASOR Lever, Speed Control Hand. 410000—424024 Al18 Rod, Carburetor Throttle. 410000—424024 Al28 Shaft, Speed Control. 410000—415708 Al81 Rod, Speed Control. 410000—415708 Al81 Rod, Speed Control Shaft, Upper 410000—250000— A244 Clamp, Speed Change Spring. 410000—415708 ASSA Spring, Speed Change Spring. 410000—415708 ASSA Spring, Speed Change Spring. 410000—415708 ASSA Washer, Speed Control Shaft, Lower 410000—250000— A244 Clamp, Speed Change Spring. 410000—415708 ASSA Washer, Speed Control Shaft, Lower 410000—250000— A244 Clamp, Speed Control Shaft, Lower 410000—250000—A008 ASSA Washer, Speed Control Shaft, Lower 410000—250000—A008 ASSA Washer, Speed Control Shaft, Speed S	A58R		410000_412208		4
Al18   Rod, Carburetor Throttle.   410000-424024   Al128   Shaft, Speed Control.   410000-413398   Al181   Rod, Speed Control.   410000-413708   Al181   Rod, Speed Control.   410000-415708   Al181   Rod, Clutch Operating   410000-415708   Al181   Rod, Clutch Operating   410000-415708   Al181   Al182   Rod, Clutch Operating   410000-415708   Al182		Lever, Speed Control Hand	410000-		
A1818 Rod, Speed Control Shaft, Upper 410000—415708 A241 Washer, Speed Control Shaft, Upper 410000—250000—A241 Washer, Speed Control Shaft, Upper 410000—415708 A357 Spring, Speed Change Spring 410000—415708 A357 Spring, Speed Change Spring 410000—415708 A357 Spring, Speed Change (Flat) 410000—415708 A357 Spring, Speed Control Shaft, Lower 410000—250000—84000 Rod, Clutch Operating 250000—84042R Bracket, Speed Control Shaft 10000—415708 A3442R Bracket, Speed Control Shaft 10000—350000—360000—36		Rod, Carburetor Throttle	410000-424024		1
A241 Washer, Speed Control Shaft, Upper		Shaft, Speed Control	410000_412208		
A241 Washer, Speed Control Shaft, Upper 410000-415708 A857 Spring, Speed Change Spring 410000-415708 A857 Spring, Speed Change (Flat) 410000-415708 A858 Spring, Speed Control Shaft, Lower 410000- 25		Rod, Speed Control	410000-415708		4
A344 Clamp, Speed Change Spring		Washer Speed Control Shaft Upper	410000-	050000	4
ASSA   Spring, Speed Change (Plat)		Clamp Speed Change Spring	410000-	250000-	4
ASSAUR   ASSAUR   ASSAUR   ASSAUR   ASSAUR   Bracket, Speed Control Shaft   250000   ASSAUR   Bracket, Speed Control Shaft   250000   ASSAUR   ASSAUR   Bracket, Speed Control Shaft   250000   ASSAUR   Ever, Speed Control, Hand   250000   ASSAUR   Ever, Speed Control,   415709   424024   250000   250000   ASSAUR   Ever, Clutch Operating Control,   415709   424024   41184   ASSAUR		Spring, Speed Change (Flat)	410000-415708		
ASOUR   ASOURT   AS	A586	Washer, Speed Control Shaft, Lower	410000-415708	250000-	4
## A942R		Boot, Ullico Uneratino		1 950000 1	4
1.034   1.034   1.034   1.034   1.034   1.034   1.034   1.034   1.034   1.034   1.034   1.034   1.034   1.034   1.034   1.034   1.037   1.034   1.034   1.034   1.037   1.034   1.034   1.037   1.034   1.034   1.037   1.034   1.034   1.037   1.034   1.034   1.037   1.034   1.03		Bracket, Clutch Lever		250000-	4
A349		Bracket, Speed Control Shaft		250000-	4
Rod, Speed Control Rod.   250000-251485   250000-		Snait, Speed Control		250000-	4
Rod, Speed Control Rod   A15709 424024   A250000		Rod Carburgtor Throttle	• • • • • • • • • • • • • • • • • • • •	250000-	4
ANDSS End, Speed Control Rod. 415709-424024 250000-251485 A1037 Rod, Speed Control. 415709-424024 A1037 Rod, Speed Control. 415709-424024 A1184 Rod, Carburetor Throttle Control. 424025- A1185 Rod, Speed Control. 424025- A1185 Rod, Speed Control. 424025- A1188 Rod, Carburetor Throttle. 251486- 251486- A1189 Rod, Speed Control. 424025- A1189 Rod, Speed Control. 424025- A1187 Rod, Carburetor Pivot. 424169- 250000- A1197 Rod. 424025- A1197 Rod. A1197 Rod. A1197 Rod. A1		Rod. Speed Control			
Spring   Speed Change (Flat)		LEnd. Speed Control Rod		250000	١,
Rod. Speed Control.   424025-   424025-   424025-   424025-   424025-   424025-   424025-   424025-   424025-   424025-   424025-   424025-   424025-   424025-   424025-   424025-   424025-   424025-   424025-   4250400-   424025-   4250400-   424025-   4250400-   424025-   4250400-   424025-   4250400-   424025-   4250400-   424025-   4250400-   424025-   4250400-   424025-   4250400-   424025-   4250400-   424025-   4250400-   424025-   4250400-   424025-   4250400-   426040-		Spring, Speed Change (Flat)	415709-424024	250000-251485	3
Rod. Speed Control.   424025-   424025-   424025-   424025-   424025-   424025-   424025-   424025-   424025-   424025-   424025-   424025-   424025-   424025-   424025-   424025-   424025-   424025-   424025-   4250400-   424025-   4250400-   424025-   4250400-   424025-   4250400-   424025-   4250400-   424025-   4250400-   424025-   4250400-   424025-   4250400-   424025-   4250400-   424025-   4250400-   424025-   4250400-   424025-   4250400-   424025-   4250400-   426040-		Rod, Speed Control	415709 - 424024		4
Al188 Rod, Carburetor Throttle. Al189 Rod, Speed Control. Al197 Bushing, Clutch Lever Pivot. AA794 Lever, Clutch Operating with Pivot Bushing. B273 Spring, Speed Change (Flat). B274 Clamp, Speed Change (Flat). B274 Clamp, Speed Change Spring. B390R Bracket, Speed Control Shaft. B390R Bracket, Speed Control Shaft. B391 Shaft, Speed Control Shaft. B391 Shaft, Speed Control Shaft. B391 Shaft, Speed Control Shaft. B774 Clamp, Speed Control Shaft. B775 End, Throttle Rod. B775 End, Throttle Rod. B776 End, Speed Control Rod. B777 End, Speed Control Rod. B777 End, Speed Control Rod. B778 End, Speed Control Rod. B779 End, Clutch Operating Rod. B799 Fin, Clutch Operating Rod. B799 Fin, Clutch Operating Hand Lever Pivot. B799 Fin, Clutch Oper		tod, Carburetor I prottle Control	424025		4
Rod. Speed Control   251486		Rod, Speed Control.	424025-		4
Bushing Clutch Lever Pivot.   424169		Rod Speed Control			4
AA/94   Lever, Clutch Operating with Pivot Bushing		Bushing, Clutch Lever Pivot	12/160_		
Size   Clamp, Speed Change Spring		Lever, Clutch Operating with Pivot Bushing			4
S274   Clamp, Speed Change Spring.   415709-   250000-   588390R   Bracket, Speed Control Shaft   413399-   250000		Spring, Speed Change (Flat)			3
Saping   Shaft, Speed Control   Control   Shaft   Spring, Speed Control   Shaft   Shaft   Spring, Speed Control   Shaft   Sh		Clamp, Speed Change Spring	415709-	250000-	3
Spring   Speed Control Shaft   410000		Bracket, Speed Control Shaft			4
D157   End, Throttle Rod		Spring Speed Control Sheft			4
End, Speed Control Rod.		End. Throttle Rod			
Yoke, Clutch Operating Rod   410000	D157	End, Speed Control Rod			4
Pin, Clutch Operating Rod Yoke		Yoke, Clutch Operating Rod			4
Bolt, Clutch Operating Hand Lever Pivot   410000-   250000-   42		Pin, Clutch Operating Rod Yoke			4
Washer on Speed Control Rod.   410000		Pin, Clutch Operating Hand Lever to Rod			4
Washer on Throttle Rod   410000		Washer on Speed Control Red			4
Alemite Zerk Fitting, No. 1610.   410000-   250000-   4		Washer on Throttle Rod			
CRANK CASE BREATHER   Speather Stack, Complete   410000-   44000	ID7759	Alemite Zerk Fitting, No. 1610			44
Breather Stack, Complete   410000-   440000-	ζ3151	Washer, Speed Control Rod	-	2 2 2 2 2 2	$\overline{4}$
Breather Body Assembly   410000-   250000-   4		CRANK CASE BREATHER			
Breather Body Assembly   410000-   250000-   4	A359	Breather Stack, Complete	410000_		1
Breather Stack, Complete   250000   4   10000   250000   4   10000   10000   4   100000   100000   100000   100000   100000   100000   100000   100000   100000   100000   100000   100000   100000   100000   100000   100000   1000000   1000000   100000   1000000   1000000   10000000   10000000   100000000		Breather Body Assembly	440000		4
Spring, Clamp		Breather Stack, Complete			$\tilde{4}$
Core, Breather Filter.   410000-   250000-   4		Spring, Clamp	410000-		4
Gasket, Stack		Gasket, Filter Core			4
Clamp, Breather Cover		Gasket Stack			4
Washer, Breather Cover Clamp   410000-   4		Clamp Breather Cover			
Pipe, Ventilator   410000-424024   10000-424024		Washer, Breather Cover Clamp			4
Packing, Ventilator Pipe (2 used)   410000   250000   410000   250000   410000   250000   410000   250000   410000   250000   250000   251485   410000   251486   4100000   251486   4100000   251486   4100000   251486   4100000   251486   4100000   251486   4100000   251486   41000000   251486   41000000   251486   410000000   251486   4100000000000000000000000000000000000		CRANK CASE VENTILATOR			
Packing, Ventilator Pipe (2 used)   410000   250000   410000   250000   410000   250000   410000   250000   410000   250000   250000   251485   4100000   4100000   4100000   4100000   4100000   4100000   4100000   4100000   4100000   4100000   4100000   4100000   4100000   4100000   4100000   4100000   4100000   41000000   41000000   410000000   410000000   410000000   41000000000   410000000000	1534	Pipe, Ventilator	410000-424024		Л
Pipe, Ventilator   250000-251485   4	1535	Packing, Ventilator Pipe (2 used)	410000-		4
1187   Pipe, Ventilator	1904	Pipe, Ventilator			4
1190   Pipe, Ventilator		Pipe, Ventilator	424025_		$\overline{4}$
		Pipe. Ventilator			4

		Serial N	lumber	Plate
Part Number	NAME AND DESCRIPTION	A, AN, AW	AR, AO, AI	No.
	LUBRICATING SYSTEM—OIL PUMP			
AOED	Body, Oil Pump	410000-424024	250000-251485	
$egin{array}{l} { m A25R} \\ { m A27R} \end{array}$	Cover, Oil Pump	410000-424024	250000-251485	
A46R	Elbow Oil Pump Strainer	410000-424024	250000 - 251485	5
A140	Valve Oil Relief	410000-424024	250000 - 251485	5
A156	Gear. Oil Pump Idler and Shaft	410000-424024	250000-251485	
A177	Nut Oil Poliof Valvo	410000 - 424024	250000-251485	5
A354	Spring, Oil Pump Relief Valve, Pressure Regulating	410000-424024	250000-251485	5
4.000	(Coil)Pipe, Oil Pump Strainer	410000-424024	250000-251485	5
A388 A408	Gasket, Oil Pump Cover	410000-424024	250000-251485	
A422	Gasket, Oil Pump Body	410000-424024	250000-251485	
A495R	Gear Oil Pump Drive	410000-424024	250000-251485	
A496	Gear Oil Pump Drive and Shaft	410000-424024	250000-251485	
A1144	Shaft Oil Pump Drive	425025-	251486-	5
AB284	Strainer, Screen, Complete, Oil Pump	424025-	$oxed{251486-\ 250000-251485}$	5
AC445	Strainer, Complete, Oil Pump	410000-424024 424025-	251486-	5
B241R	Body, Oil Pump	424025 - 424025 -	251486-	5
B243	Gear, Oil Pump Drive, Bottom	424025 - 424025 -	251486-	5
B244	Shaft, Oil Pump Idler Gear	424025-	251486-	5
B245	Gear, Oil Pump Idler Gasket, Oil Pump Cover	424025-	251486-	5
B246	Cover, Oil Pump	424025-	251486-	5
B247	Coupling, Oil Pump Drive Shaft	424025-	251486-	5
B250 B251	Gasket, Oil Pump Body to Case	424025-	251486-	5
B252	Gear, Oil Pump Drive, Top	424025-	251486-	5
B253R	Bearing, Oil Pump Top Drive Gear	424025 -	251486-	5
C1490	Gasket Oil Pump Strainer Body	410000 - 424024		
D403	Key, Oil Pump Drive Gear	410000-424024		
D453	Washer Oil Pumn Relief Valve	410000-424024		
D465	Gasket Oil Pump Relief Valve Cap (Copper)	410000-424024	250000-251485	5 5
E2207	Key, Oil Pump Drive Shaft (Woodruff)	424025	251486-	"
	OIL FILTER AND INDICATOR		950000 951405	
A174	Ball, in Filter By-Pass	410000-424024		5 5
A179	Can Oil Filter Relief Valve	410000-416504		
A354	Spring, Filter Head Pressure Regulating Valve (Coil).	$424025 - 426561 \ 410000 - 424024$		
A515	Body, Oil Filter	410000-424024	·	
A516	Gasket, Oil Filter Head	410000-424024	250000-	5
A518	Stud, Oil Filter	410000-	250000-	5
A519	Nut, Oil Filter Bottom (Nubbel Oil Fleated)	410000-	250000-	5
A520	Gasket, Oil Filter Bottom Nut (Copper)	410000-	250000-	5
A521 A522	Bottom, Oil Filter	410000-	250000-	5
A523	Spring Oil Filter Bottom	410000-	250000-	5
A1044R	Head Oil Filter	416505-424024		
A1148R	Head Oil Filter	424025-426561		
A1149	Gasket Oil Filter Head to Filter Body	424025-	251486-	5
A1150R	Cover Oil Filter Head	424025-426561		
A1151	Gasket. Oil Filter Head Cover	424025-	251486-	5
A1152	Rody Oil Filter	424025- 424025-	251486- 251486-	5
A1196	Clip, Oil Pressure Regulating Valve, Leaf Spring		201400-	"
A1278	Bushing, Filter Head Cover, Oil Pressure Regulating	426562-	251821-	5
1 1070D	Valve	426562-	251821-	5
A1279R	Head, Oil Filter Spring, Oil Pressure Regulating Valve (Coil)	426562-	251821-	5
A1280	Pieton and Rod Oil Indicator	410000-424024		5 5
AA283 AA357	Element, Oil Filter		250000-	5
AA670	Element, Oil Filter Head, Oil Filter with Cap and Gasket.	410000-41650	1	. 5
AA824	Leaf Spring with Centering Button, Oll Pressure Regu-	i	251486-	
	lating Valve	424025-   426562-	251480-	5
AA934	Caura Complete Oil Indicator	424040-	251486-	1 8
AB292	Leaf Spring with Centering Button, Oil Filter By-Pass.	424025-	251486-	1 8
AB326	Button, Oil Filter By-Pass, Valve Leaf Spring	424025-	251486-	{
B430	Clip, Oil Filter Leaf Spring, By-Pass Valve	424025-	251486-	1 4
B438 B439	Spring, Oil Filter By-Pass Valve (Coil)		251486-	{
D380	Spring Oil Indicator	410000-42402	4 250000-25148	5
D465	Gasket. (il Filter By-Pass Valve Cap	410000-42402		5
D793	Body, Crank Case Oil Level Cock	410000-	250000- 250000-	
ספוע				

Part	NAME AND DESCRIPTION		Number
Number		A, AN, AW	AR, AO, AI
	OIL FILTER AND INDICATOR—Continued		
2001	Spring, Filter Head By-Pass Valve (Coil)	410000-424024	
$\frac{2427}{2427}$	Screw, Pressure Regulating	424025-	251486-
2428	Cap, Oil Filter By-Pass Valve	416505-424024	
2573	Washer, Oil Filter Bottom Nut	410000-	250000-
	OIL PIPES AND FITTINGS		
259	Reducer, Bushing, Indicator Oil Line to Governor	410000-424024	250000-251485
374 374	Nut, Solder Bushing, Governor Oil Line	424025-	251486-
165	Nut, Solder Bushing, Discharge Oil LineBody, Solder Bushing, Oil Pump Discharge Line to Filter	410000-424024	250000–251485
165	HeadBody, Solder Bushing, Oil Pump Discharge Line to Case	410000-424024 $410000-411365$	250000-251485
165	Body, Solder Bushing, Oil Gauge Line to Filter Head.	424025-	251486–
82	Body, Solder Bushing, Oil Pump Discharge Line to Case	411366-424024	
252	Body, Solder Bushing, Oil Gauge Line to Governor Case	424025-	251486-
1280	Oil Line, Main Bearing, R. H	410000-	250000-
A281	Oil Line, Main Bearing, L. H	410000-	250000-
A282	Oil Line to Indicator	410000 - 424024	250000-251485
1456	Oil Line, Pump Discharge	411366-424024	250000 - 251485
1475 $1802$	Oil Line, Pump DischargeOil Line, Pump Discharge	410000-411365	
819	Oil Line, Oil Filter to Governor and Oil Gauge	$424025 - \ 424025 -$	$251486 - \\ 251486 -$
58	Nut. Solder Bushing. (1/2") Oil Pump Discharge Line	424025-	251486-
59	Nut, Solder Bushing, (1/2") Oil Pump Discharge Line. Gland, Solder Bushing, (1/2") Oil Pump Discharge Line	424025-	251486-
392	Body, Solder Bushing, Main Bearing Oil Lines	410000-	250000-
392	Body, Solder Bushing, Oil Indicator Line to Filter Head	410000 - 424024	250000-251485
58	Nut, Packing, Oil Pump Discharge Oil Line	411366-424024	250000-251485
.935 .935	Gland, Solder Bushing, Oil Pump Discharge Oil Line Gland, Solder Bushing, Governor and Oil Gauge Oil Line	410000-424024 424025-	250000-251485 251486-
2081	Packing Washer, Oil Pump Discharge Line (3 used)	411366-424024	250000-251485
440	Body, Solder Bushing, Oil Pump Discharge Line (5 dised)	424025-	251486-
149	Nut, Solder Bushing, Main Bearing Oil Lines	410000-	250000-
149	Nut, Solder Bushing, Indicator Oil Line	410000 - 424024	250000-251485
150	Gland, Solder Bushing, Main Bearing Oil Lines	410000-	250000-
2150	Gland, Solder Bushing, Indicator Oil Line	410000-424024	250000–251485
07	FUEL SYSTEM	410000 410050	
42	Tee, Fuel Line Cushion, Fuel Tank Front Support		
43	Cushion, Fuel Tank Rear Support		
013	Cushion, Fuel Tank Front Support		250000-
014	Cushion, Fuel Tank Rear Support		250000-
204	Valve, Gasoline Shut-Off Needle	410000-410858	
266	Gasoline Line		
$\frac{267}{270}$	Fuel LineStrap, Fuel Tank		250000-
271	Support, Fuel Tank Front with Cushion.	$egin{array}{c} 410000-\ 410000- \end{array}$	20000-
$\overline{272}$	Support, Fuel Tank Rear with Cushion	771111	
335	Clamp, Fuel Filter Bowl	410000-413854	
376	Tank, Fuel, with Caps	410000-	
454	Gasoline Strainer, Complete	410859-	250000-
$461 \\ 462$	Fuel LineGasoline Line	410859-	• • • • • • • • • • • • • • • • • • • •
499	Filter, Fuel	410859- 410000-	250000-
517	Bail, Fuel Filter Bowl	413855-	250000-
518	Nut with Washer, Fuel Filter Adjusting	413855-	250000-
519	Screen, Fuel Filter	410000-	250000-
577	Fuel Tank with Caps	413879-	
.599	Tank, Fuel, with Caps		250000-
.603 .604	Support with Cushion, Fuel Tank FrontSupport with Cushion, Fuel Tank Rear		250000-
.623	Gasoline Line.		$250000-\ 250000-$
624	Fuel Line		250000-
609	Three-Way Cock		250000-
1079	Body, Fuel Filter with Valve	410000-	250000-
1080	Valve, Fuel Filter	413855-	250000-
	1 1 DEOC 10/037 1 OOK	410859-	j.
)680 )709	Cap, Easy on Filler	410000-	250000-

		Serial N	umber	Plate
Part Number	NAME AND DESCRIPTION	A, AN, AW	AR, AO, AI	No.
	FUEL SYSTEM—Continued			
C1777	Bowl, Fuel Filter, Glass	410000-	250000-	6
Č1778	Gasket, Fuel Filter, Cork	410000-	250000- 250000-	6
C2378	Body, Fuel Filter	413855-	250000- 250000-	6
D392	Body, Solder Bushing, Fuel Line	410000- 410859-	250000-	6
D2122	Packing Washer, Three-Way Cock  Nut, Solder Bushing, on Gasoline Pipe	410000-	250000-	6
E2149 E2149	Nut, Solder Bushing, on Fuel Pipe.	410000-	250000-	6
E2150	Gland Solder Rushing on Fuel Pipe	410000-	250000-	6
E2150	Gland, Solder Bushing, on Gasoline Pipe	410000-	250000-	6
	HOOD			_
A230	Bracket, Hood Clip, R. H	410000-	250000-	7
A532	Bracket, Hood Clip, L. H	410000-	250000-	
AA363	Hood, Complete	410000-413878 413879-		1 7
AA526	Hood, Complete	415015-	250000-	7
AA601 AA886	Hood, Complete (AR and AI only)		250000-	7
C1573	Clip, Hood	410000-	250000-	7
	COOLING SYSTEM			
A51R	Tank. Radiator Bottom	410000-	250000-	8
A52R	Sides Radiator	410000-	250000-	8
A55R	Inlet. Radiator Water	410000-	250000-	8 8
A192	Strap, Radiator	$410000-\ 410000-$	250000-	
A384	Pipe, Radiator Bottom OutletPipe, Cylinder Head Inlet	410000-		
A384 A391	Pipe, Lower Water	410000-		. 8
A391 A432	Gasket, Radiator Core, Top and Bottom	410000-	250000-	8
A433	Gasket. Cylinder Water Pipe Outlet	410000-	250000-	8
A434	Gasket. Radiator Water Inlet	410000-	250000-	. 8
A445	Hose, Lower Water Pipe	410000- 410000-	250000-	8
A446	Hose, Upper Water Pipe	410000-	250000-	8
A448 A448	Clamp, Upper Water Pipe Hose		250000-	8
A531R	Tank Radiator Top	410000-	250000-	8
A931R	Inlot Radiator Water		250000-	8
A932	Hose Lower Water Pipe		250000- 250000-	8
A933	Pipe, Radiator Bottom Outlet		250000-	1 8
A933	Pipe, Cylinder Head Inlet.  Bracket, Heat Indicator	424851-	251673-	1 8
A1247 A1248	Bushing, Heat Indicator Tube	410000-	250000-	8
A1284	Bracket Heat Indicator	410000-424850		
AA253	Pine A53R. Upper Water and Fan Support	410000-410189	050000	
AA396	Core Radiator	410000-	250000-	. 8
AA435	Pipe, A733R, Upper Water and Fan Support	410190-414808 414809-		1 .
AA525	Pipe, Upper Water, A845R, CompletePipe, Upper Water, A845R, Complete	414009-	250000-	
AA565 AA795	Radiator Cap, Complete	410000-	250000-	8
AA796	Head with Stud. Radiator Filler	410000-	250000-	
AA883	Heat Indicator, Complete	424851-	251673-	2 8
AA952	Heat Indicator, Complete	410000-424865	250000-25167 250000-	4
AD922	Radiator Cap (for Motometer)	410000- 410000-	250000-	
D126	Baffle, Radiator Cap	410000-	250000-	
D319R D362	Clamp Bar, Radiator Filler Cap	410000-	250000-	
D302 D473	Gasket, Radiator Filler Cap	410000-	250000-	
D1138	Nut on Heat Indicator Stud	410000-	250000-	
D2101	Baffle, Radiator Cap (for Motometer)	410000-	250000-	
D2102	Nut, Radiator Cap (for Motometer)	410000- 410000-	250000- 250000-	
${f D2388} \ {f 1452R}$	Clamp, Radiator Cap (for Motometer) Pipe Plug, Upper Water Pipe (AA505 and AA525)	414809-	250000-	
	RADIATOR GUARD AND CURTAIN			
A 1 00	Roller, Radiator Curtain	410000-	250000-	
A182 A189	Clip, Radiator Curtain	410000-	250000-	
A109 AA325	Curtain, Radiator	.  410000-	250000-	
AA431	Guard Radiator	.  410000-	250000-	
	Spacer, Guard to Radiator	. 410000-	250000-	

D1887 D2001 372R 629R	RADIATOR GUARD AND CURTAIN—Continued Pin, Radiator Curtain Roller	A, AN, AW	AR, AO, AI	Plate No.
D2001 372R 629R	Pin, Radiator Curtain Roller			
D2001 372R 629R	Pin, Radiator Curtain Roller	1	1	
372R 629R	and the state of t	410000-	250000	
629R	Spring, Radiator Curtain Roller	410000	250000-	9
	Spring, Radiator Curtain	410000-	250000-	9
A774TD	Washer, Roller on Radiator Curtain.	410000-	$250000-\ 250000-$	9
A 77 4 TO	FAN		200000-	9
A74R	Gear, Fan Drive Bevel	410000-424024	250000-251485	
A144	Shait, Fan	410000 414000		_
A170	Pinion, Fan Drive Bevel	410000-424024	250000-251485	9 9
A285 A286	Retainer, Fan Shatt Rear Rearing Packing	110000 111000	3	9
A369	Retainer, Front Fan Bearing Packing, (Rear)	410000-	250000-	9
A393	Snap Ring, Fan Shaft Rear End.	410000-	250000-	9
A393	Packing, Rear of Front Fan Bearing Packing, Fan Shaft Rear Bearing	410000-	250000-	9
A395	Packing, Front of Front Fan Bearing	410000-414808		9
A407	Gasket, Rear Fan Bearing Housing.	410000-414808	§	9
A579R	Housing, Fan Shaft Rear Bearing.	410000-424024	$\lfloor 250000-251485  floor$	9
A841	Shait, Fan	414900 494094	200000-201460	
A842R	Housing, Fan Shaft, Rear Bearing	414009-424024		9
A844	Housing, Fan Shaft Rear Bearing Support, Fan Shaft, Front (Order A1233 for Tractors	414809-424024	250000-251485	9
	WILD K. W. Lighting ()11ffif)	414900		_
A846	Spring, ran Bearing Take-Up	414809_	250000	9
A925	Share, ran		250000- 250000-251485	9
A927	Support, Fan Snatt		250000-251485	
A1176	Shaft, Fan Pinion, Fan Drive, Bevel	424025-	1	9
A1177	Pinion, Fan Drive, Bevel	424025-	251486-	9
A1178	Shall, Fan		251486-	9
A1180 A1181	nousing, ran Shait Kear Bearing	424025-	251486-	9
A1182	Gasket, Fan Shaft Rear Bearing Housing (Thick)	424025-	251486-	9
A1233	Gasket, Fan Shaft Rear Bearing Housing (Thin)	424025 -	251486-	9
.11200	Support, Fan Shaft, Front (For use on Tractors equipped with K. W. Lighting Out of the Control o	41.4000		1
A1382	with K. W. Lighting Outfit).  Washer, Fan Shaft Support (7-1/2" Outside Diameter,	414809–		40
AA205	17/32" Inside Diameter)		326053-	9
AA268	Shroud Fan	410000-414808		9
AA523	Shroud, FanFan Blades with Hub, Complete	410000-	250000-	8
AA524	Housing, Fan Bearing, with Support Tube	414809-	250000-	9
AA564	Housing, Front Fan Bearing with Support Tube	***************************************	250000-	9
AA817	Housing, Fan Bearing, with Support Tubo	494095	250000-251485	
AA818	Housing, Front Fan Bearing with Support Tube		251486-	9
AB518		414809-	250000-	9 9
B292	Netailler, ran Shair Support Tube Peeking	414809-424024	250000-251485	9
B293 B294	Packing Ring, Rear of Fan Shaft Tube (Rubber)	414809-	250000-	9
3294 3296	Washer, Grease Retainer, Front Fan Rearing (Roam)	410000-	250000-	9
	Washer, Front Fan Bearing Felt Retainer	414809-	250000-	9
0342	Retainer, Front Fan Bearing Felt Washer	414809-	250000-	9
0403	Woodruff Key, Fan Drive Bevel Gear Key, Fan Drive, Bevel Pinion		250000-	
21140	LOCK Washer (Hait) Han Lock on Pon Chaft	410000-	250000-	9
01866	Cover. Fan Bearing Front	410000-	250000-	9
01868	Cover, Fan Bearing, Front.  Retainer Washer, Front Fan Bearing Packing.  Snap Ring, Front Fan Bearing Packing.	410000-414808		9
01938	Snap Ring, Front Fan Bearing Packing.	410000-414808		9
01939	Spring, Fan Bearing Take-Up.	410000-414808		9
21000	oup, Front and near bearing, Fan Shaff	$410000-414808 \ 410000-$	0	9
D(000	Cone. Front and Rear Rearing Fan Shaft	410000-	250000-	9
D1001	Dalls and Retainer, Front and Rear Rearing Fon Choft	410000-	250000-	9
450R	Pipe Plug in Fan Bearing Housing.	410000-	250000- 250000-	9 9
	PULLEY			
101	Gear, Belt Pulley	410000-	250000-	10
101	washer, belt Pulley, reit Retainer	410000-	250000-	10
1404	Retainer, Beit Philley Holf	410000-	250000-	10
1910	Shap King, Belt Pulley Gear	410000-	250000-	10
.011	Shap rung. Den Fulley Bearing	410000-		10
726	Felt Washer, Belt Pulley  Bushing Belt Pulley (Bronge)	410000-	250000-	10
	Bushing, Belt Pulley (Bronze)Belt Pulley, A117R, with Sleeve Gear and Bushing	410000-		10
AZOI I	many,, with bieeve dear and busning	410000-	250000-	10
.A231   ]	Dust Shield, Pulley, with Cap Screws	410000-	0 = 0 0 0 0	10

Dowt	NAME AND DESCRIPTION	Serial N	
Part Number	NAME AND DESCRIPTION	A, AN, AW	AR, AO, AI
	PULLEY—Continued		
070	Key, Belt Pulley Gear	410000-	250000-
279	Outer Race, Pulley Bearing.	410000-	250000-
D7489 D7539	Roller Assembly, Pulley Bearing.	410000-	250000-
D7559	Inner Race, Pulley Bearing.	410000-	250000-
	CLUTCH PARTS		
18R	Sleeve, Clutch Operating	410000-	250000-
20R	Disk, Clutch Adjusting	410000-	$250000-\ 250000-$
.135	Bolt, Clutch Operating	410000- 410000-	250000-
141	Toggle, Clutch Dog	410000-	250000-
198	Washer, Clutch Driving Disk	410000-	250000-
.272	Cover, Clutch, Dust	410000-	250000-
.351 .352	Spring, Clutch Release	410000-	250000-
.908	Rod, Clutch Operating		250000-
942R	Bracket Clutch Lever		250000-
1197	Rushing, Clutch Lever Pivot	424169-	251508-
A232	Disk. A19R. Clutch Driving with Rivet	410000-	$250000-\ 250000-$
.A794	Lever. Clutch Operating with Pivot Bushing	410000-	250000-
74R	Dog, Clutch	$410000-\ 410000-$	250000-
404	Drive Pin, Clutch Operating Sleeve	410000-	250000-
2614	Facing, Clutch	410000-	250000-
)355 )393R	Yoke, Clutch Operating Rod	410000-	250000-
	CLUTCH FORK BEARING AND PULLEY BRAKE		
.01 D	Bearing, Clutch Fork	410000-	250000-
121R 178R	Fork, Clutch	410000-	250000-
82R	Collar, Clutch (Bronze)	410000-	250000-
353	Spring, Clutch Fork	410000-	250000-
A420	Gasket Clutch Fork Bearing	410000-	250000-
1602	Snap Ring, Clutch Fork Shaft	410000-	250000- 250000-
4603	Shaft, Clutch Fork	410000- 410000-	250000-
AA235	Brake, C79R, with Lining, Pulley	410000-	250000-
C732	Welsh Plug, in Clutch Fork Bearing.	410000-	250000-
D178	Pivot, Clutch Fork (2 used) Set Screw, Pulley Brake Adjusting	410000-	250000-
D1086 D1932	Lining, Pulley Brake	410000 -	250000-
	GEAR SHIFT		
A239	Interlock, Gear Shift	410000-	
$\mathbf{A350}$	Spring, Gear Shift Lever	410000-	
A369	Snap Ring, Gear Shift Lever	410000-	
1418	Gasket, Fulcrum Ball Socket	418088-	
1497	Shaft, ShifterYoke, Gear Shifter	410000-	250000-
A596 A597	Spring, Gear Shifter Pawl	410000-	250000-
A598	Pawl, Gear Shifter	410000-	250000-
A604	Lever, Gear Shift	410000-	
A605	Rall Fulerum	410000-413398	
A606R	Socket Fulcrum Ball		
A607	Cover Fulerum Ball Socket	410000-	
<b>A60</b> 8	Washer, Gear Shift Spring Retainer	410000-	
A825	Ball, Fulcrum	413399-	
A913	Interlock, Gear Shift.		
A916	Lever, Gear Shift Arm, Gear Shifter		
A917	Arm, Gear Shifter		
1918	Shaft, Shifter Shaft, Shifter (Underdrive) (AO and AR only)		250000-
A1416 A A 271	Gear Shift Fork, A549R, Complete with Yoke	410000-	· · · · · · · · · · · · · · · · · · ·
AA371 AA553	Goar Shifter Low and Reverse, A910R, with Yoke		250000-
AA588	Coon Shifton Second Speed A1015R with Yoke		450000-
AA757	Shifter Overdrive A595R with Yoke and Shifter Shaft	410000-418087	
AA758	Shaft Shifter with Overdrive Shifter, A911R, with Yoke		250000-250549
AA1123	Coor Chifton Second Speed A1417R with Yoke (Under-		1
	drive) (AO and AR only)		250000- 250000-
	1	4 1 0 0 6 0 0	40000-

Part	NAME AND DESCRIPTION	Serial	Number	_
Number	DESCRIPTION	A, AN, AW	AR, AO, AI	Plate No.
	SLIDING GEAR SHAFT			
A94	Pinion, First Speed Sliding (18 Teeth)	410000-	250000-	11
A113	Pinion, Second Speed Sliding	410000	250000-	$\begin{vmatrix} 11\\11 \end{vmatrix}$
A365	Shap King, Shaing Gear Shait, L. H. Rearing Outer	• [		11
A378	Race Snap Ring, Sliding Gear Shaft, L. H. Bearing, Inner	440000	250000-	11
A540	Kace	410000	250000-	11
A549	Shaft, Sliding Gear. Gasket, Sliding Gear Shaft and Countershaft, L. H.	410000-	250000-	11
11010	Bearing Cover	410000-	070000	
A550	Uover, Sliding Gear Shaft Left Rearing	410000	250000- 250000-	11
A600	Pinion, Sliding Gear Shaft, Drive (20 Tooth)	410000	250000-	11
A837	Pinion, Drive, Sliding Gear Shaft (17 Tooth) (Over		200000	11
A906	drive)			11
A1405	Pinion, Second Speed Sliding (23 Teeth). Pinion, Sliding Gear Shaft Drive (20 and 26 Teeth)		250000-	11
	(Underdrive) (AO and AR only).		050000	
A1406	I IIIOn, fight Speed (28 Teeth) (Underdrive) (A() and	1		11
JD7665	AR only)			11
JD7673	Bearing, Sliding Gear Shaft, L. H. Bearing, Sliding Gear Shaft, R. H.	410000-	250000-	11
22.0.0	Bearing, Briding Gear Briart, R. H	410000-	250000-	11
	OVERDRIVE GEAR SHIFT			
A115R	Lever. Overdrive Shifter	410000-	250000-	11
A142 A147	Hangle, Overdrive Shifter	410000-		11
A369	Key Washer, Overdrive Shifter.	410000-	250000-	11
A596	Snap Ring, Överdrive Shifter Handle Yoke, Overdrive Shifter	410000-	250000-	11
A599	Fill, Reverse Lock Out	410000	250000-	11
A1418	Yoke, Underdrive Shifter (AO and AR only)		250000- 250000-	11
AA556	Tandle, Overdrive Shifter with Shaft		250000-	11   11
AA757	Difficer, Overgrive, Abybik, with Yoko Look Out Dial			11
AA758	and Shifter Shaft. Shifter, Overdrive, A911R, with Yoke, Lock Out Pin	410000-418087		10
A A 700			250000-250549	10
AA792 AA793	Overdrive Shifter, A595R, with Yoke and Lock Out Pin	418088-		īĭ
AA1124	Shifter, Overdrive, A911R, with Yoke and Lock Out Pin Shifter, (Underdrive), A911R, with Yoke (AO and AR		250550-	11
	only)		250000-	11
			200000	11
	OVERDRIVE GEAR AND SHAFT AND FIRST REDUCTION GEAR			
A69R	Cover, Overdrive, R. H. Bearing	410000	970000	
A119	Stud, Overdrive, R. H. Bearing Cover (2 used)	$410000-\ 410000-$	$250000-\ 250000-$	11
A120	Dowel Pin, First Reduction Gear Cover (2 used)	410000-	250000-	$\frac{11}{11}$
A159	Spacer, First Reduction Gear	410000-	250000-	11
A438 A547	Gasket, Overdrive, R. H. Rearing Cover	410000-	250000-	îî
A548R	Gasket, Overdrive Gear and Shaft, L. H. Bearing Cover Cover, Overdrive Gear and Shaft, L. H. Bearing	410000-	250000-	11
A556R	Cover, First Reduction Gear.	$410000-\ 410000-$	250000-	11
A557_	Gasket, First Reduction Gear Cover	410000-	250000-	11
A909R	Cover, First Reduction Gear	***************************************	250000-	11 11
A1401	Shan King in First Reduction (Loan Corror (IIndendates))		200000	11
A1402	(AO and AR only).  Snap Ring, on Overdrive Gear and Shaft, L. H. Bearing		250000-	11
11402	(Underdrive) (AO and AR only)		050000	
A1403	(Underdrive) (AO and AR only)		250000-	11
1101	Univiana		250000-	11
1404	Overdrive Gear and Shaft (20 Teeth) (Underdrive) (AO and AR only)			
A217	First Reduction Gear with Spider, Riveted.		250000-	11
A797	Overdrive Gear and Shaft with R. H. Bearing Cover.	410000-	250000-	11
A798	Gear, Drive, Sliding Gear Shaft with R. H. Bearing	410000-	250000-	11
111100	UOVER (28 Ulitside Teeth 17 Inside Tooth) (Overdrive)	410000-		11
	Nut Overdrive Goor and Chaft End	410000-	250000-	11
535	Thue, Overdrive Gear and Shart End			
535	Nut, Overdrive Gear and Shaft End.  Bearing, Overdrive Gear and Shaft, L. H. End (Underdrive)			
D7649	drive) (AO and AR only)		250000-	11
D7664	drive) (AO and AR only).  Bearing, Overdrive Gear and Shaft, L. H. End Bearing, Overdrive Gear and Shaft, L. H. End Bearing, Overdrive Gear and Shaft, L. H. End	410000-	250000-	11
D7649 D7664 D7672	drive) (AO and AR only)	410000- 410000- 410000-		

		Serial N	umber	
Part Number	NAME AND DESCRIPTION	A, AN, AW	AR, AO, AI	Plate No.
	OVERDRIVE IDLER GEAR			
	Gear, Overdrive Idler, 17 and 25 Teeth	410000-	250000-	12
A114	Washer, Bearing Locating	410000-	250000-	12
A166	Spacer, Overdrive Idler Gear Bearing	410000-	250000-	12
A539	Washer, Idler Gear Thrust	410000-424024	250000-251485	12
A543	Washer, Idler Gear Locating, (Notched)	410000-412799		12
A544	Spacer, Idler Gear Locating, (Notched)	412800-	250000-	12
A812	Gear, Idler, Countershaft, 17 and 28 Teeth (Overdrive)	410000-		12
A836	Wesher Idler Gear Thrust	424025-	251486-	12
A1154	Gear, Overdrive Idler (19 and 25 Teeth) (Underdrive)			
A1408	(AO and AB only)		250000-	12
A1409	Spacer Overdrive Idler Gear Bearing (Underdrive) (AU		250000-	12
111100	and AD only)		250000-	14
A1410	Washer, Idler Gear Thrust (Underdrive) (AU and Art	i	250000-	12
	only)Roller Assembly, Overdrive Idler, R. H	410000-	250000-	12
JD7501	Roller Assembly, Overdrive Idler, L. H	410000-	250000-	12
JD7539	Inner Race, Overdrive Idler, R. H.		250000-	12
JD7551	Inner Race, Overdrive Idler, L. H.	410000-	250000-	12
JD7559	Bearing, Countershaft Idler Gear (2 used) (Underdrive)	110000		
JD7904	(AO and AR only)		250000-	12
	(AO and Ait only)			
	COUNTERSHAFT		050000	10
A124	Stud Countershaft R. H. Bearing Cover	410000-	250000-	12
A242	Wesher Countershaft R H Bearing	410000-424024	250000-251485	
A415	- Coalsot Countershaft Right Rearing Housing	410000-424024	250000-251485	
A542	Snan Ring Countershaft, L. H. Bearing	410000-424024	250000-251485	
A545	Spacer Countershaft L. H. Bearing	410000-424024	250000-251485	
A546R	Housing Countershaft, R. H. Bearing	410000-424024	250000 - 251485	12
A580	Gear Second Speed, Countershaft	410000-	250000-	12
A581	Dinion Differential Driving (17 Teeth)	410000-	250000-	12
A582	Coor First Speed Countershaft (27 Teeth)	410000-	250000-	12
A583	Spacer Countershaft Gear	410000-	250000-251485	
A811	Counterahaft	412800-424024	250000-251405	12
A907	Gear, Second Speed Countershaft (22 Teeth)	40400	251486-	12
A1153	Countershaft	424025-	251486-	12
A1155R	Housing, Countershaft, R. H. Bearing. (Thin)	$424025-\ 424025-$	251486-	12
$\mathbf{A}1156$	Gasket, Countershaft, R. H. Bearing Housing (Thin)	424025- 424025-	251486-	12
A1157	Gasket, Countershaft, R. H. Bearing Housing (Thick).	424025-	201100	
A1158	Shim, Countershaft, R. H. Bearing Housing (Steel,	424025-	251486-	12
	Thin)	424020-		
A1159	Thick)	424025-	251486 -	12
4 4 4 0 0	Snap Ring, Countershaft, L. H. Bearing	424025-	251486-	12
A1160	Pinion, Differential Driving (Underdrive) (17 Teeth)			
A1411	Pinion, Differential Driving (Onderdrive) (11 1000m)		250000-	12
4 4 4 4 0	(AO and AR only)			
A1412	drive (AO and AR only)	l	250000-	12
A 1 419 D	Housing, Countershaft, R. H. Bearing (Underdrive)			1
A1413R			250000-	12
AA503	Countershaft with Idler Gear Locating Spacer	410000-412799		12
AA1121	Countershaft with Dowel Pin (Underdrive) (AO and			10
71771121	AR only)		250000- 250000-251485	$\begin{array}{c c} 12 \\ 12 \end{array}$
C535	Nut P H and I. H End of Countershaft	410000-424024	0 FAAAA 0 F1 40	$1\frac{1}{2}$
C2321	Wesher Countershaft L. H. Bearing	410000-424024	250000-251466	1 12
E2072	Dowel Pin, in Countershaft (Underdrive) (AO and AR		250000-	12
	omler)		251486-	12
JD7367	Cone, with Rollers, Countershaft R. H. Bearing	424025-	251486-	12
m JD7379	Cone, with Rollers, Countershaft L. H. Bearing	424025-	251486-	12
m JD7405	Cup, Countershaft R. H. Bearing	424025- 424025-	251486-	12
JD7411	Cup, Countershaft L. H. Bearing	410000-424024	250000-251485	5 12
m JD7502	Outer Race and Rollers, Countershaft R. H. Bearing		250000-251488	5 12
JD7552	Inner Race, Countershaft R. H. Bearing	410000-424024	L APARAM OFTIO	5 12
JD7680	Bearing, Countershaft, L. H	410000-424024		
	DIFFERENTIAL	1		1
	Quill, Differential Bearing	410000-	250000-	12
A 11 TD		440000	250000-	12
A11R	Shoft Differential Bevel Pinion	410000-		
$\mathbf{A}150$	Shaft, Differential Bevel Pinion	410000-	250000-	12
	Shaft, Differential Bevel Pinion Pinion, Differential Bevel Washer, Differential Thrust Cover, Differential Shaft, R. H. Bearing	410000- 410000- 410000-		

Part Number	NAME AND DESCRIPTION		Number	-   1
Number		A, AN, AW	AR, AO, AI	
	DIFFERENTIAL—Continued			
A363	Snap Ring, Differential Shaft, R. H. Bearing	410000-	970000	
<b>A4</b> 06	Gasket, Differential Quill, (Thin)	410000-	250000-	
<b>1486</b>	Pinion, Differential Bevel Gear and Spur.	410000-	250000-	
1610	Shim, Differential Bearing Quill, Steel, (Thick)	410000-	250000-	
611	Shim, Differential Dearing Quill, Steel, (Thick)	410000-	250000-	
1612	Shim, Differential Bearing Quill, Steel, (Thin).	410000-	250000-	
	Gasket, Differential Bearing Quill (Thick).	410000-	250000-	
A331	Differential Gear with Shaft	410000	250000-	
A345	Differential, Complete	410000_	050000	- 1
A559	Differential, Complete (For AR and AI only)		050000	
A661	Differential Gear with Shaft (For AR and AI only)		250000-	1.
D7275	Cup, Differential Bearing, R. H. and L. H.	410000		
D7361	Cone, Differential Bearing, R. H. and L. H.	410000-	250000-	
21001	Cone, Differential Bearing, R. H. and L. H	410000-	250000-	
	FINAL DRIVE			
.5R	Spacer, Rear Axle Bearing	410000-	250000-	
.76R	Nut, Rear Axle Shaft	410000-	250000-	
.187	Shait, Rear Axle	410000 494094	250000-	
264	Retainer, Rear Axle Felt.	410000-424024		
411	Gasket, Rear Axle Housing to Case.	410000-		1
$\overline{412}$	Gasket, Rear Axle Housing to Cover.	410000-	250000-	1
609	Coon Einel Deire	410000-	250000-	1
810	Gear, Final Drive	410000-	250000-	
	Washer, Kear Axie Oil Seal	411509 A19CAT		
813R	Retainer, Oil Seal and Felt. Rear Axle (Repairs for			1
815R	AA500 Oil Seal only)	410000-411592		ł
01016	Spacer, Rear Axle Bearing (Repairs for AA500 Oil Seal	i i		
829	Wegher Peer Arle Oil Seel	410000-411592		1
922	Washer, Rear Axle Oil Seal.	413648	250000-	
	Shaft, Rear Axle, R. H		050000	l.
923	Shaft, Rear Axle, L. H.		050000	
1091	Axle, Rear (For 84" Maximum Tread)	423401-	200000	
1281	Axle, Rear (For 84" Maximum Tread) Retainer, Rear Axle Felt Shoft Boom Axle By H. (AL and Shoft Boom By H. (Al and Shoft		250000	
1309	Shaft, Rear Axle, R. H. (AI only) Shaft, Rear Axle, L. H. (AI only)		250000-	
1310	Shaft, Rear Ayle L. H. (Al only)		250000-	
1311	Rotainer Room Arlo Folt (AI only)		250000-	1
1313	Retainer, Rear Axle Felt (AI only)		250000-	1:
	Rear Axle Bearing Spacer (AI only).		250000-	:
A504				
A505	Oil Seal, Rear Axie (Repairs for AA500)	410000-411592		:
A506	On bear, iteal Axie Innel Dearing	411593-4136471	• • • • • • • • • • • • • • • • • • • •	
A509	Rear Axle Housing, A828R, with Bearing Cups and Oil	1		:
	Seals	410000-	•	١.
A520	Oil Seal, Rear Axle Inner Bearing	413648-		1
A616	Rear Axle Housing, with Bearing Cups and Oil Seals.		250000-	
A665	Folt Washer Roar Avia		250000-	
A666	Felt Washer, Rear Axle	410000-	250000-	
2000	Aggombly	44.0000		
11067	Assembly)	410000-411592	. <b></b>	1
11067	washer, reit, Rear Axie (Al only)		250000-	]
1075	Washer, Felt, Rear Axle (AI only) Housing, Rear Axle, with Bearing Cups and Oil Seals			-
700	(A1 0H)V)		250000-	1
533	Dowel Pin, Rear Axie Hollsing to Transmission Cosc. 1	410000-	250000-	
625	ripe riug, Rear Axie Housing Drain	410000-		1
244	Pipe Plug, Rear Axle Housing Oil Filler	413279-	250000-	1
7245	Cone with Rollers Rear Ayla Rearing		250000-	1
7296	Cup Rear Ayla Rearing	410000-	250000-	1
7381	Cup, Rear Axle Bearing. Cone with Rollers, Rear Axle Outer Bearing (AI only).	410000-	250000-	1
	Cup Poor Arle Outer Dearing (Al only).		250000-	1
07412	Cup, itear Axie Outer Dearing (A) only		250000-	ī
7759	Alemite Zerk Fitting, No. 1610, Rear Axle Shaft	410000-	250000-	î
	REAR WHEELS			_
7	Sleeve, Drive Wheel	410000		
73	Cap Screw, Drive Wheel Sleeve to Wheel.	410000-		1
283	Side Ring Demountable Ping To Atages	410000-		1
200	Side Ring, Demountable Rim. For A1282R Drive			
	Wheel and 9.00x36 Low Pressure Rubber Tires			
	(Specify Firestone or Goodyear Rim)	410000-		1
293	Side King, Demountable Rim, For A1282R Drive		• • • • • • • • • • • • • • • • • • • •	1
- 1	Wheel and 10.00x36 or 11.25x36 Low Pressure Rubber			
1	Tires (Specify Firestone or Goodyear Rim)	410000		
32 <b>5</b>	Bolt Rear Wheel (AI only)	410000-		1
	Bolt, Rear Wheel (AI only)	• • • • • • • • • • • • • • • • • •	250000-	2

Part	NAME AND DESCRIPTION	Serial I	Number	Plate
Number	NAME IND DESCRIPTION	A, AN, AW	AR, AO, AI	No.
	REAR WHEELS—Continued			
AA385	Drive Wheel, Spoke Type, for 9.00x36 Low Pressure	410000		18
AA917	Rubber Tires	410000-		18
	and 11.25x24 or 12.75x24 Low Pressure Rubber Tires		250000-	19
AA933	Drive Wheel, Cast, A1272R, with Demountable Rim. For 11.25x24 and 12.75x24 Low Pressure Rubber			
1 1015	Tires (AR and AO only)		250000-	18
AA945	Rim, Demountable with Side Ring, for A1282R Cast Wheels and 9.00x36 Low Pressure Rubber Tires	410000-		19
AA1002	Rim, Demountable, with Side Ring, for A1282R Cast Wheel and 10.00x36 or 11.25x36 Low Pressure Rubber		-	
	Tires	410000-		19
AA1051	Drive Wheel, A1378R, with Studs and Nuts. For 8.25x24 or 9.00x24 High Pressure Rubber Tires (AI			
	only)		250000-	20
AA1052	Drive Wheel, Dual, A1381R, with Studs and Nuts. For 9,00x24 High Pressure Rubber Tires (AI only)		250000-	20
AA1056	Rim. Demountable, with Side Ring and Lock Ring. For		200000	"
	Single and Dual Drive Wheels A1378R or A1381R, and 8.25x24 or 9.00x24 High Pressure Rubber Tires (AI			
	only)		250000-	20
AA1058	Side Ring and Lock Ring. For Single and Dual Drive Wheels A1378R or A1381R, and 8.25x24 or 9.00x24			
	High Pressure Rubber Tires (AI only)		250000-	20
AA1078	Drive Wheel, Cast, A1324R, with Studs and Nuts. For 11.25x24 and 12.75x24 Low Pressure Rubber Tires			
	(AI only)		250000-	19
AA1087	Drive Wheel, Cast, A1272R. For 11.25x24 and 12.75x24 Low Pressure Rubber Tires (AR and AO only)		251858-	19
AA1088	Drive Wheel, Cast, A1282R, with Studs and Nuts. For			
	9.00x36, 10.00x36, and 11.25x36 Low Pressure Rubber Tires	410000-		19
B634R	Rim Clamp, for A1282R, Cast Wheel	410000-	250000-	$\begin{vmatrix} 20\\20 \end{vmatrix}$
C719 C1479	Stud, Rim Clamp to Drive Wheel (5/8 x2-5/8) Stud, Rim Clamp to Drive Wheel (5/8"x2-1/4")	410000-	250000-	20
C1716 D409	Bolt without Nut, Rear Wheel			$\begin{vmatrix} 17 \\ 20 \end{vmatrix}$
D2110	Ring, Dual Drive Wheel Spacer. For A1381R Cast			
D2383	Wheel (AI only)		250000-	20
	Wheel (AI only)		250000-	20
m D2526R JD1214	Rim Clamp (Al only)	410000-	250000-	$\begin{vmatrix} 20 \\ 15 \end{vmatrix}$
JD1217	Drive Wheel $(42-3/4''x10'')$ Flat Tire	1	250000-	17
JD1225	Drive Wheel, Skeleton Type	410000-		16
4.00.470	REAR WHEEL EQUIPMENT	410000		16
A684R A685	Lug, Cast, Skeleton Drive Wheel	$oxed{410000-}{410000-}$		
A686	Bolt, Skeleton Drive Wheel Cast Lug	410000-		
A687 A808	Lock Washer, Skeleton Drive Wheel Cast Lug (Special) Support, for AA483 Road Band	410000-		. 16
A840	Extension Rim, Drive Wheel (6")	410000-	250000-	15 17
A1062 AA483	Road Band with Supports	410000-		. 16
AA899	Mud Guard, Drive Wheel		$ullet 251858- \ 250000- \ ullet$	$\begin{vmatrix} 17 \\ 17 \end{vmatrix}$
AC335 AC649	Lug, Cast Cone	410000-	250000-	15
AC918	Road Band with Supports		250000-	18
C744	Bolt	410000-	250000-	20
$\begin{array}{c} \mathrm{C744} \\ \mathrm{C1027} \end{array}$	Washer, Hook Bolt, for D2184 Bolt Extension Rim, Drive Wheel (6")	410000-	250000-	$\begin{vmatrix} 20 \\ 17 \end{vmatrix}$
C1030	Clip. Drive Wheel Extension Rim	410000-	250000-	15
C1294 C1295	Grouser, Meadow (Channel) R. H		$egin{array}{cccccccccccccccccccccccccccccccccccc$	$\begin{vmatrix} 17 \\ 17 \end{vmatrix}$
C1517	Bolt with Nut, Sand Lug. Lug, Button		250000- 250000-	17 15
C1646R				

Part	NAME AND DESCRIPTION		Number	F
Number		A, AN, AW	AR, AO, AI	- 1
	REAR WHEEL EQUIPMENT—Continued			
2148	Support, Drive Wheel to Road Band Support	410000-		
2199R	Lug, Sand		250000-	
233	Lug, Spade, 4" High	410000-	250000-	
0411	Bolt, Spade Lug	410000-	250000-	
<b>111</b>	Bolt, Road Band Support to Drive Wheel Support	410000-	250000-	
0411	Bolt, Drive Wheel Support to Drive Wheel (Road Band)	410000-	250000-	
530	Grouser (2-1/4"x2-1/4"x5/16"x22") R. H		250000-	
531	Grouser (2-1/4"x2-1/4"x5/16"x22") L. H			
574	Grouser (2-1/4"x2-1/4"x5/16"x16") R. H.	410000-	250000-	
575	Grouser (2-1/4"x2-1/4"x5/16"x16") L. H	410000-	250000-	
938	Washer, Spade Lug	410000-	250000-	
1078	Lug, Spade (5" High)	410000-	250000-	
$1283 \\ 2121$	Lug, Spade, "A" Shape (5" High) Lug, Spade, Heavy Duty (5" High)	410000- 410000-	250000-	
$\frac{2121}{2184}$	Hook Bolt, with Nut, for Inner Rear Wheel Weight	410000-	250000-	
2186	Washer, Hook Bolt (2" Outside Diameter, 25/32" Inside	410000-		
2100	Diameter)	410000-		1
2447	Lug, Spade, Heavy Duty (4" High)	410000-	250000-	1
2629	Washer, Wheel Weight Bolt (1-7/16" Outside Diameter,	410000	200000-	
2023	25/32" Inside Diameter)	410000-	250000-	
	20/02 Inside Diameter)	410000	20000-	
	WHEEL SCRAPERS			
652	Blade, Front Wheel Scraper	410000-		
$1084\mathrm{R}$	Bracket, Scraper, Rear Wheel, R. H.	410130-		
1085R	Bracket Scraper Rear Wheel I. H	410130-		
1090R	Bracket, Scraper, Rear Wheel, L. H. Spacer, Scraper Bracket, Rear Wheel Scraper Bar, Rear Wheel, R. H. and L. H.	410130-		
1265	Scraper Bar, Rear Wheel, R. H. and L. H		252199-252691	
1266	Scraper Blade, Rear Wheel		252199-	
1267	Scraper Bar, Extension, Rear Wheel		252199-	
1357	Scraper Bar, Rear Wheel, R. H		252692-	
1358	Scraper Bar, Rear Wheel, R. H Scraper Bar, Rear Wheel, L. H		252692-	
A399	Scraper, Front Wheel, Complete	410000-		
A700	Holder, Scraper Blade, Rear Wheel	410130-		1
A701	Blade, Complete, Scraper, Rear Wheel	410130-		
264R	Holder, Scraper Blade		252199 +	
2229		410130-		
705R	Washer, Front Wheel Scraper	410000-		:
	·			
199	EMERGENCY BRAKE		250000	١.
$133 \\ 241$	Washer, on Differential Shaft		$250000 - \\ 250000 -$	
348	Spring, Brake Lever		250000-	
406	Gasket, Differential Quill (Thin).	• • • • • • • • • • • • • • • • • • • •	250000-	1
413	Gasket, Brake Housing to Case		250000-	
610	Shim, Differential Bearing Quill, Steel (Thick)		250000-	3
311	Shim, Differential Bearing Quill, Steel (Thin)		250000-	
312	Gasket, Differential Bearing Quill (Thick)		250000-	
975	Retainer, Brake Housing Felt.			1
976R	Drum, Brake		250000	
981	End, Brake Band, Adjusting		250000-	
982	Lining, Brake Band	<b></b>	250000-	1
983	Nut, Brake Band Adjusting		250000-	1
985	Latch, Brake		250000-	1
98 <u>6</u>	Pin, Brake Pedal		250000-	2
987 387	Rod, Brake Operating		250000-	1
988R	Lever, Brake		250000-	2
989	Cover, Brake Housing Opening		250000-	2
1319	Pin, Brake Pedal Pivot (AI only)		250000-	2
1321	Lining, Brake Band (AI only)		250000	2
1322R	Pedal, Brake (AI only)		250000-	2
1323	Pin, Brake Pedal (AI only)		250000-	2
A582	Housing, Brake, with Lever Shaft		250000-	2
A583	Lever, Brake Band		250000-	2
A584	Brake Band with Lining		250000-	2
A586	Pedal with Latch, Brake		250000	2
	Support, Brake Lever		250000-	2
A610 A664	Washer, Felt, Brake Housing	*	250000-	1

Part	NAME AND DESCRIPTION	A ANT A ****	AD AC AT	P
Number		A, AN, AW	AR, AO, AI	1
	EMERGENCY BRAKE—Continued			
A976	Housing, Brake, with Pedal Pivot and Bearing Cup			
	(AI only)		250000-	
A977	Band, Brake, with Lining (AI only)		250000-	
639R	Latch Brake (Al only)		250000-	
284R	Yoke, Brake Operating Rod		250000- 250000-	
1067	Pin, Brake Rod Yoke		250000- 250000-	
1224	Spring, Brake Pedal (AI only)			
1950	Spring, Brake Band Adjusting End		250000-	
D7759	Alemite Zerk Fitting No. 1610, in Brake Housing		250000-	'
	DIFFERENTIAL BRAKES			
88R	Brake Pedal, Right	410000-		
89R	Brake Pedal. Left	410000-		
.133	Washer, Brake Shaft Pinion	410000-424024		
134	Pin, Brake Adjusting	410000-	250000-	
.149	Roller, Brake Shoe	410000-	250000-	
151	Screw, Brake Adjusting	410000-	250000-	
152	Shaft, Brake Lever	$410000-\ 410000-$	250000- 250000-	
321	Cam, Brake	410000-	250000- 250000-	
345	Pin, Break Shoe RollerSpring, Brake Shoe	410000-	250000-	
348	Spring, Brake Lever		250000-	
348	Gasket, Brake Housing to Transmission Case	410000-	250000-	
$413 \\ 441$	Lining, Brake Shoe	410000-	250000-	
509	Bushing, Brake Shaft		250000-251485	5
510	Cuand Droke Shoft Dust (Outer)	410000-	250000-	
514	Pinion, Brake Shaft.  Latch, Brake Pedal.	410000-424024	250000-251485	5
985	Latch, Brake Pedal		250000-	
986	Pin Brake Pedal (Drilled)	<i></i>	250000-	
988R	Lever Brake		250000-	
1055	Arm Brake Lever Shaft	<b>.</b>	250000-	
1056	Rod Brake Operating		250000-	
.1162	Pinion. Brake Shaft	424025-	251486-	
.1163	Bushing, Brake Shaft (Outer)	424025-	251486-	١
.1168	Washer, Brake Shaft Pinion	424025-	251486-	
.1169	Bushing, Brake Shaft (Inner)	424025-	251486- 250000-	
A314	Brake Shoe with Lining	410000- 410000-	200000-	
A319	Support, Brake Latch	410000-424024	250000-251485	5
A352	Shaft and Drum, Brake	410000-424024		
A353	Pedal, Brake with Latch, R. H. and L. H.		250000-	1
.A586 .A807	Shaft and Drum, Brake	424025-	251486-	
A811	Oil Cup. Outer Brake Shaft Bearing		251486-	
A1079	Brake Housing A1161R, with Bushing and Oiler	424025-	251486-	1
284R	Voke Brake Operating Rod		250000-	
1067	Pin Brake Rod Yoke	1	250000-	
2182	Latch Brake	410000-		.
0136	Washer, Brake Shaft	424025-	251486-	
01821	Washer. Brake Shaft Pinion	410000-424024	250000-251485	)
D7760	Alemite Zerk Fitting No. 1612, Brake Housing, 67-1/2	410000 494094	250000-251485	5
X2525	DegreesPipe Plug, in Brake Housing	410000-424024	250000-251489 250000-	1
27R	Washer, Pivot on Brake Latch	410000-		$\cdot  $
	WHEEL BRAKES-"AI" ONLY			
348	Spring, Brake Shoe		250000-	
676	Key, Woodruff, in Brake Cross Shaft (1/4"x1")		250000-	1
1363R	Carrier. Brake Shoe	1	250000-	
1364	Screw. Brake Adjusting	1	250000-	-
1365	Shaft, Brake Cam		250000-	
1366	Pin, Brake Adjusting		250000-	
1368	Facing, Brake		250000-	
11369R	Bracket, Brake Shaft, R. H		250000- 250000-	
11371R	Lever, Brake Cross Shaft		250000-	i
$\Lambda 1372$	Shaft, Brake Cross		250000-	
A1373R A1374	Lever, Brake, Hand		250000-	

Part	NAME AND DESCRIPTION	Serial	Number	
Number	NAME AND DESCRIPTION	A, AN, AW	AR, AO, AI	]
	WHEEL BRAKES—AI ONLY—Continued			
.1376	Lever, Brake Cam		250000-	ĺ
1377	Link, Brake Control		250000-	
A1043	Brake Shoe with Facing.		250000-	
A1046	Bracket, Left Brake Shaft with Latch Plate		250000-	
178	Pin, Brake Control Link		250000-	
2594	Roller, Brake Shoe	1	250000-	
2595	Pin, Brake Shoe Roller		250000-	
2596	Cam, Brake		250000-	
2606	Pawl, Hand Lever		250000-	
2608	Spring, Hand Lever Pawl Rod.			
2609	Button, Hand Lever Pawl Rod		250000-	
0.4.70	FRONT AXLE AND FRONT END SUPPORT			
81 R	Nut, Front Wheel Knuckle (A, AI, AO, AR)	410000-	250000-	
876	Bushing, Front Axle Pivot Pin (AW only)	410000-		
877	Bushing, Knuckle Pin (4 used) (AW only)	410000-		
880 881	Pin, Front Axle Pivot, Front (AW only)	410000-		
882	Bushing, Front Axle Pivot Pin, Rear (AW only)	410000-		
887	U-Bolt, Front Axle (5/8") (AW only)	$ullet 410000-\ 410000-$		
890	Washer, Front Wheel Knuckle Thrust (AW only)	410000-		
950R	Support, Front End (AR and AO only)	410000-	250000-	
952R	Axle, Front		250000-	
955	Pin, Front Axle Pivot		250000-	
1101				
1297R	Eyebolt, Front End Support (AR and AO only)	1	252644	
1300R	Support, Front End (AI only)		250000-	
A296	Support, Front End (A only)	410000-		1
A569	Radius Rods with Pivot (AR and AO only)	l	250000-	:
A612	Knuckle with Bushings and Studs			1
A631 A633	Support, Front End (AN and AW)	410000-		
A648	Pivot Bracket with Bushing, Front Axle (AW only)	410000-		
A729	Knuckle with Spindle (AW only)	410000-		
A730	Knee with Bushing and Pin, Front Axle (AW only)	$ullet 410000- \ 410000- \ ullet$		
A970	Radius Rods with Pivot (AI only)	410000-	250000	
B411	Axle with Bearing Spacer, Front (AN only)	410000-	250000-	4
112	Nut, Front Axle Knuckle Spindle (AW only).	410000-		
547	Spacer, Front Wheel Bearing (AN only)	410000-		
<b>54</b> 8	Nut. Front Axle Bearing Adjusting (AN only)	410000-		2
549	Lock Plate, Front Axle Nut (AN only)	410000-		2
50	Cap Screw, Front Axle Lock Plate, Special Dog Point			-
	(3/8''x1-1/2'') (AN only)	410000-		2
551	Nut, Front Axle (AN only)	410000-		2
317	Pin, Front Axle Pivot Pin to Front End Support (Drilled)		252250-	2
186	Pin, Thrust Washer, Anchor (AW only)	410000-		2
186R	Bushing, Radius Rod Pivot. Stud, Radius Rod Pivot (7/8"x5-1/8")		250000-	2
3 <b>43</b> 3 <b>44</b>	Wagher Pading Ped Divist		250000-	2
0.50	Washer, Radius Rod Pivot.		250000-	2
1250 1701	Washer, Knuckle Thrust (4 used)		250000-	2
881	Cap, Knuckle Dust (4 used)		250000-	2
1888	Bushing, Front Wheel Knuckle (4 used)		250000- 250000-	2
969	Pin, Front Axle Pivot Pin to Front End Support		250000-252249	
7759	Alemite Zerk Fitting No. 1610, in Front Axle and	Ì	200000-202249	_
777.00	Knuckles (5 used)		250000-	2
7760	Pivot		250000-	2
			200000	-
	FRONT WHEELS AND FRONT WHEEL EQUIPMENT			
15	Band, Front Wheel Guide (1-1/2" High) (A and AW	410000		
77	Only)			2
77	Band, Front Wheel Guide (2" High) (A and AW only)	410000-		2
132	Band, Front Wheel Guide (Half) (1-1/2" High) (2 used	410000		_
235R	per Wheel) (AN only) Hub, Front Wheel (Part of AA847) (AN only)			2
236R	Flange, Front Wheel (Part of AA847) (AN only)		• • • • • • • • • • • • • • • • • • • •	2
1663	Felt Washer, Front Wheel (A, AW, AR, AO and AI)	420660- 410000-	250000-	$\frac{2}{2}$
		<b>エエリリリリー</b>	400000	

Part	NAME AND DESCRIPTION		Number
Number		A, AN, AW	AR, AO, AI
	FRONT WHEELS AND FRONT		
	WHEEL EQUIPMENT—Continued		
A787	Wheel, Front, with Bearing Cups (AN only)	410000-	
A847	Wheel, Front, with Bearing Cups, for 7.50x10 or 9.00x10	22000	
111011	Low Pressure Rubber Tires (AN only)	410000 -	
B474	Washer, Front Wheel, Felt (AN only)	410000-	
C119	Hub Cap with Zerk Fitting	410000-	250000-
.C513	Hub, C391R, with Bearing Races (A only)	410000-	
C847	Front Wheel, C334R, with Bolts (A only)	410000-	
C885	Wheel, Front, with Bearing Cups, less Hub Cap (A and	410000	
0000	AW only)	410000-	
C1062	Wheel, Front, with Bearing Cups and Hub Cap, for	410000	
01002	6.00x16 High Pressure Rubber Tires and Low Pres-		
	sure Rubber Tires		250000-
C1088	Wheel, Front, with Bearing Cups, for 5.50x16 or 5.25x16		. 200000
C1000	Low Pressure Rubber Tires (A and AW only)	410000-	
D900	Front Wheel with Hub Cap and Bearing Cups	410000-	250000-
89	Retainer, Front Wheel Felt (AN only)	410000-	1
	Coalest Front Wheel Pett (AN only)	410000-	250000-
677	Gasket, Front Wheel Hub Cap (A, AW, AR, AO and AI)	410000-	200000-
1732	Band, Front Wheel Guide (2-1/2" High) (A and AW)	410000-	
700	only)		250000-
582	Rim, Front Wheel Extension (5" Wide)		
583	Clamp, Front Wheel Extension Rim to Wheel		
584R	Washer, Front Wheel Extension Rim Clamp	410000	
635	Felt Retainer, Front Wheel (A, AW, AR, AO and AI).	410000-	250000-
849	Band, Front Wheel Guide, (Half) for Listed Corn (2 used		950000
1050	per Wheel)Band, Front Wheel Guide, (Half) (3-1/2" High) for	• • • • • • • • • • • • •	. 250000-
1050	Band, Front Wheel Guide, (Hall) (3-1/2" High) for		250000
1501	Listed Corn (2 used per Wheel)	• • • • • • • • • • • • • • • • • • • •	250000-
1524	Guide Band, Front Wheel, 2-1/2" High		250000-
1551	Clamp, Front Wheel Weight	• • • • • • • • • • • • • • • • • • • •	250000-
02184	Hook Bolt without Nut, Front Wheel Weight (3/4")	410000	
	(A and AW)	410000-	
02186	Washer, Hook Bolt (2" Outside Diameter, 25/32" Inside	440000	
	Diameter)	410000-	0.0000
D7216	Cone with Rollers, Front Wheel Outside Bearing	410000-	250000-
D7222	Cone with Rollers, Front Wheel R. H. and L. H. Bear-	110000	
	ings (AN_only)	410000-	0
D7224	Cone with Rollers, Front Wheel Inside Bearing	410000-	250000-
D7266	Cup, Front Wheel R. H. and L. H. Bearings (AN)	410000-	050000
D7266	Cup, Front Wheel Outside Bearing	410000-	250000-
D7270	Cup, Front Wheel Inside Bearing	410000-	250000-
D7759	Alemite Zerk Fitting No. 1610, Front Wheels	410000-	250000-
	PEDESTAL		
.56R	Quill, Steering Worm (A and AN only)	410000-	
257	Cover, Steering Gear Housing	410000-	
275	Retainer, Steering Shaft Cork	410000-	
283	Washer, Spindle, Lower (Steel)	410000-	
288	Gasket Steering Worm Quill Thick	410000-	
289	Gasket, Steering Worm Quill, Thin	410000-	
360	Spring, Steering Shaft Oil Seal	410000-	
377	Snap Ring, Steering Worm Quill	410000-	
394	Cork Washer, Steering Shaft Worm Seal	410000-	
396	Packing, Spindle Adjusting Bushing	410000-	
435	Gasket, Steering Gear Housing Cover	410000-	<b></b>
490	Shim, Steering Spindle, Upper	410000-	
491R	Bushing, Steering Spindle Eccentric	410000-	
776	Stop Pin, Steering Sector	411583-	
875	Stop, Steering Sector (AW only)	410000-	
877	Bushing, Pedestal Lower (1 used) (AW only)	410000-	
1051R	Quill, Steering Worm (AW only)	410000-	
1052	Gasket, Steering Worm Quill	410000-	
1129	Washer, Spindle, Lower (Steel) (AN only)	410000-	
1130	Retainer, Spindle Lower Cork (AN only)	410000-	
1130	Washer, Spindle Lower (Cork) (AN only)	410000-	
A381	Pedestal, A489R, with Stud and Stop Pin	410000-	
A632	Pedestal, A1047R, with Bushing, Stop Pin, and Bearing	110000	
111002	Cups (AW only)	410000-	
A755	Yoke and Spindle, Front Wheel (AN only)	410000-	
		* LUUUU	

Part	NAME AND DESCRIPTION	Serial	Number
Number	NAME AND DESCRIPTION	A, AN, AW	AR, AO, AI
	PEDESTAL—Continued		
A756	Pedestal, A1128R, with Stop Pin (AN only)	410000-	
332	Packing, Steering Shaft	410000-	
333	Nut, Steering Shaft Packing.		
2271	Stud, Pedestal Support		
22325	Washer, Spindle Lower (Cork)		
2326	Cap, Spindle (Lower)		
2327	Gasket, Spindle Lower Cap.	410000-	
D7663	Bearing, Steering Spindle Lower.		
D7679	Bearing, Steering Spindle Lower (AN only)		
D7759	Zerk Fitting, No. 1610, Upper and Lower Pedestal Bear-	410000-	
2525	ings Pipe Plug, Steering Housing Drain	410000-	
	STEERING PARTS		
.59R	Bracket, Steering Shaft Bearing	410000-41339	8
110	Sector, Steering	410000-	1
133	Washer, Steering Gear Arm (AW only)	410000-	
133	Washer, Steering Sector		
301	Bushing, Steering Shaft Rear Bearing	410000-	
389	Support, Steering Shaft, Rear	410000 - 413398	3
891	Arm. Steering (2 used) (AW only)	410000-	
892	Rod, Drag Link (AW only)	410000-	
893	Clamp Half, Drag Link (8 used) (AW only)	410000-	
934	Tube, Vertical Steering Shaft		
936	Bushing, Vertical Steering Shaft, Lower		250000-
$937\mathrm{R}$	Housing, Steering Gear		. 250000-
938	Shaft, Steering Gear, Vertical		250000-
939	Gear, Steering Worm		. 250000-
940	Arm. Steering Gear	<b></b> .	. 250000-
943	Support, Steering Shaft		250000-
946R	Bracket, Steering Shaft Bearing		.  250000-
956	Tie RodSteering Spindle (AW only)		250000-
.1048	Steering Spindle (AW only)	410000-	
1049	Arm, Steering Gear, Pedestal (AW only)	410000	
A248	Steering Shaft and Worm	410000 -	
A249	Bearing, A57R, with Bushing, Steering Shaft, Rear	410000-	1
A295	Double Knuckle with Spindle	410000-	
$\mathbf{A380}$	Double Knuckle with Spindle	410000-	250000-
A567	Steering Shaft and Worm		250000-
$\mathbf{A568}$	Drag Link, Complete		250000-
$\mathbf{A971}$	Drag Link, Complete (AI only)		250000-
B214	Bearing, B36R, with Bushing, Steering Shaft, Upper Cover, Drag Link, Dust (AW only) Bushing, Steering Shaft, Upper Bearing.		250000-
C352	Cover, Drag Link, Dust (AW only)	410000-	
37	Bushing, Steering Shaft, Upper Bearing		250000-
111	Washer, Steering Arm (BW only)	410000-	
389	Support, Steering Shaft, Rear	413399-	
392R	Support, Steering Shaft, Rear Bracket, Steering Shaft Bearing	413399-	
838	Ball Stud Bearings, Drag Link and Tie Rod		250000-
840	Screw Plug, Drag Link and Tie Rod		250000-
977	Screw, Steering Gear Vertical Shaft, Adjusting		.  250000-
1109	End, Tie Rod		250000-
1220	Dowel Pin, Steering Gear Housing		250000-
1231	Gasket. Steering Worm Housing (Thick)		.∣ 250000–
1242	Gasket, Steering Worm Housing (Thin)		250000-
156	Bolt, Taper, Steering Knuckle Pivot Pin	440000	250000-
342	Key (Woodruff) in Steering Shaft to Steering Wheel.	410000-	250000-
467	Washer, Steering Arm Shim (AW only)	410000-	0
1673R	Arm, Steering, R. H	· · · · · · · · · · · · · · · · · · ·	250000-
1674R	Arm, Steering, L. H.	• • • • • • • • • • • • • • • • • • • •	250000-
1766R	Nut, Steering Worm, Adjusting		250000-
1768	wasner, Steering worm Adjusting Nut, Oil Seal (Cork)		050000
1700D	(2 used)		. 250000-
1769R	Housing, Steering Worm		
1771	Nut, Steering Wheel to Shaft	410000-	250000-
1898	Stud, Steering Arm (4 used)	410000	250000-
D7205	Retainer with Rollers, Steering Shaft Worm	410000-	250000-
D7253	Cup, Bearing, Steering Shaft Worm.	410000-	250000-
D7759	Alemite Zerk Fitting, No. 1610, Steering Worm Housing		070000
	and Vertical Steering Shaft Lower Bushing		. 250000-

D- 1	NAME AND DESCRIPTION		Serial N	umber	- F
Part Number	NAME AND DESCRIPTION	A, AN,	AW	AR, AO, AI	Î -
	STEERING PARTS—Continued				
D7759	Alemite Zerk Fitting No. 1610, in Drag Link and Tie			250000-	
94R	Rod (4 used)			200000	
7416	1-11/16") (2 used)			250000-	
	DRAWBAR	440000			
9R	Roller, Drawbar	410000- 410000-			1
211	Swivel, Drawbar	410000-		250000-	
$212 \\ 216$	Support, Drawbar Real	410000-			
217	Support, Drawbar, L. H	410000-	-		
334	Nut. Drawbar Clevis (Special)	410000-		250000-	
505	Support. Drawbar				- 1
506	End, Drawbar	410000- 410000-		250000-	
.507	Pin, Drawbar Roller	414565		250000-	
.850R	End, Drawbar			250000-	
$1020 \\ 1286$	Swivel, Drawbar	432497-	-		
1307R	Clovis Drawbar (AI only)			250000-	
A354	Swinging Drawbar Assembly	410000-	-432496		
A605	Swinging Drawbar Assembly			250000-	
A607	Support, Drawbar, with Brake Lever Pivot			250000- 250000-	
A610	Brake Lever, Support with Pivot. Swinging Drawbar Assembly.	432497-		250000-	
A956	Swinging Drawbar Assembly Support, Drawbar (AI only)	402401		250000-	
A973 0349	Spacer Drawbar Support	410000-	-	250000-	
2545	Pin, Drawbar Clevis (1"x4" Drilled) (AI only)			250000-	
	SEAT				
60R	Body, Seat Support	410000-	-		
222	Channel, Seat Support	410000-		<b> </b>	
329	Bolt Seat Spring (8" Long)	410000-			•
1333	Nut, Seat Spring Bolt (Special)	410000- 412100-		250000- 250000-	
1618	Spring, Seat			250000-	
1619	Channel, Seat Support	412100	<b></b>		
1928 1929R	Body, Seat Support			250000-	
1316	Spacer Seet Rolt (Al only)	1		250000-	
AA379	Spring with Rolt Seat	1 410000	-412100		
AA974	Support Seat Complete (Al only)			40000-	
$\Delta D1298$	Frame Seat Trailer Patrol (Al only)			250000- 250000-	
AD1299	Cushion, Seat, Trailer Patrol (AI only)	410000		250000-	
C1980	Pin, Channel Seat Support			250000-	
C1982R C1985	Spacer, Seat Clamp			250000-	
01796	Seat	410000	-	250000-	
01797	Nut Seat Clamp	410000		250000-	
<b>X2019</b>	Stud, Seat Support Body to Rear Axle Housing	410000	-		
	PLATFORM			250000 25000	
1999	Platform			250000-25269 250000-25219	
11000	Support, Platform, R. H				
1001	Cross Angle, Platform (65" Long)			250000-25219	
A1002 A1258	Support, Platform, R. H			252199-25269	
A1258 A1259	Support Platform, L. H			252199-25269	1
1260	Cross Angle, Platform (63-3/4" Long)		<b></b>	252199-25269	1
1326	Platform (AI only)			250000-	
1327	Brace Platform Rear (AI only)	1		250000-	
1341	Platform (AR and AO only)			$oxed{252692-252692-}$	
1342	Cross Angle, Platform (63-3/4" Long)Support, Platform, R. H.				
1343 1244	Support Platform I. H	1		252692-	
A1344 AA318	Platform with Brake Latch Supports	410000	_		
AA319	Platform with Brake Latch Supports. Support, Brake Latch	410000	_		
AA598	Platform with Supports and Cross Angles  Platform with Supports and Cross Angles			250000-25219	
AA905	Platform with Supports and Cross Angles			252199-25269	1
AA1025	Platform with Supports and Cross Angles			252692-	
AA1032	Platform with Supports and Cross Angles (AI only)				

Part	NAME AND DESCRIPTION	Serial 1	Number
Number	NAME AND DESCRIPTION	A, AN, AW	AR, AO, AI
	FENDERS		
792R	Pedestal, Fender, R. H. and L. H.	410130-	
963	Dust Shield, L. H.		250000-252691
.968	Dust Shield Extension, R. H.		
969	Dust Guard, Brake, L. H.		
996	Brace, Fender, Front, R. H.		250000-
997	Brace, Fender, Front, L. H.		250000-
1057	Dust Shield Extension, Brake, L. H		250000-
1078	Support, R. H. Citrus Fender, Front.		250000-
1079	Plate, R. H. Citrus Fender, Front Support		250000-
1080	Extension, R. H. Citrus Fender, Front Support		250000-
1081	Support, L. H. Citrus Fender, Front		250000-
1359	Dust Shield, L. H.		250000-
A467	Fonder Complete D U	410190	252692-
A468	Fender, Complete, R. H	410100-	
A591	Fender, Complete, R. H. Fender, Complete, L. H. Fender, R. H.	410150-	050000 050400
A592	Fender, R. H.	• • • • • • • • • • • • • • • • • • • •	250000-252198
	Fender, L. H		
A595	Dust Shield and Fender Reinforcement, R. H	• • • • • • • • • • • • • • • • • • • •	250000-
A596	Guard, Pulley	• • • • • • • • • • • • • • • • • • • •	
A692	Fender, Citrus Grove, Complete, R. H	• • • • • • • • • • • • • • •	250000-252198
A693	Fender, Citrus Grove, Complete, L. H	• • • • • • • • • • • • • • •	
1901	Fender, R. H.		252199-252691
1902	Fender, L. H.		252199-252691
1907	Fender, Citrus Grove, Complete, R. H		252199-252691
1908	Fender, Citrus Grove, Complete, L. H  Dust Guard, Brake, with Flange (AI only)		252199-252691
A987	Dust Guard, Brake, with Flange (AI only)		250000-
A1021	Fender, R. H		252692-
A1022	Fender, L. H	<b>.</b>	252692-
11027	Fender, Citrus Grove, Complete, R. H		252692-
A1028	Fender, Citrus Grove, Complete, L. H		252692-
$\mathbf{A}1034$	Fender, R. H. (AI only)		250000-
A1035	Fender, L. H. (AI only)		250000-
	MAGNETO		
13	Flange, Magneto Drive	410000 - 424024	250000-251485
170	Clamp, Spark Plug Cable	410000-	250000-
171	Clip, Spark Plug Cable	410000 -	250000-
00	Gasket, Magneto to Governor Case	410000-	250000-
134	Insulator, Spark Plug and Wire Terminal (Rubber)	410000-	200000
201	Magneto	410000-424024	250000-251485
4477	Cable, Spark Plug, Complete, R. H.	410000-424024	250000-251485
478	Cable, Spark Plug, Complete, L. H.	410000	250000-251465
858	Cable, Spark Plug, Complete, R. H.	424025-	251486-
1084	Cable, Spark Plug, Complete, R. H. Insulator, Spark Plug, Porcelain (For AC600, No. 2)		201400
	Plug only)		
1129	Shield, Spark Plug	414810-438176	
1130	Shield and Cable Conduit, Spark Plug		
3336	Conduit, Spark Plug Cable	424025-	251486-
3706	Magneto	424025-	251486-
600	Spark Plug, No. 2.	410000-	250000-
81	Flange, Magneto Drive	424025-	250000- 251486-
65R	Clamp, Spark Plug Cable Conduit	424025-	
300	Safety Nipple, Spark Plug Wire (Rubber)	410000-	251486-
331	Insulator, Spark Plug, Porcelain (For AC600, C4 and	#T0000-	250000-
1001	3X Plugs only)		
165	Gasket, Spark Plug	410000-	250000-

Part Number	NAME AND DESCRIPTION	Magneto Serial Number	PI N
	MAGNETO PARTS		
	(For AA201 Magneto for Tractors 410000-424024)		
	250000-251485)		
692	Insulating Strip, Distributor Bearing	<b>509</b> –	3
693	Cover Frame Top	509	3
694	Gasket, Frame Top Cover	509	8
395	Gasket, Brush Holder	509-	18
<b>39</b> 8	Nut. Primary Lead Wire, Cadmium Plated	509-	
<b>39</b> 8	Nut, Stationary Contact Screw	509- 509-726	6
699	Screw, Breaker Bar Clip.	509-120 509-	9
700	Snap Ring, Distributor Shaft. Screw, Bridge Clamp, Cadmium Plated.	509-	
701	Cork Washer, Distributor Bearing Oil Seal	509-	1
702	Cork Washer, Rotor Shaft Bearing	509-	
703	Retainer, Distributor Bearing Oil Seal Washer	509-	1
704	Washer Flat Distributor Bearing	509-	{
705	Screw. Breaker Bar Clip	727-	1
705	Screw Distributor Rotor	509-	9
706	Snap Ring, Distributor Cup	509-	
707	Spacer, Distributor Bearing Cup	509-	
708	Lock Nut, Stationary Contact Screw and Point	509- 509-	
709	Screw, Stationary Contact Support	509- 509-	
710	Support, Stationary Contact	509-3481	
711	Insulator, Stationary Contact Support.	509-	
712 713	Insulator, Stationary Contact Support Rivet	509-3481	
714	Insulator, Stationary Contact Support Screw	509-3481	
715	Pin Breaker Bar Fulcrum	509-	
716	Ingulating Strip Rotor Regring	509-	
717	Insulating Washer, Rotor Bearing	509-	
718	Terminal, Lead Wire	509-	
719	Shell, Impulse Coupling	509-	
720	Screw, Condenser, Cadmium Plated	509- 509-	
721	Retainer, Rotor Shaft Bearing, Cork Washer	509- 509-	
722	Gear, Rotor	509 - 725	
723	Oil Seal, Frame, Cork.	509-	
$724 \\ 765$	Lock Washer, Breaker Bar Clip Screw	509-726	
766	Look Washer Breaker Bar Clin Screw	509-	
766	Lock Washer Stationary Contact Support Screw	509-	
766	Lock Washer, Primary Lead Nut	509	
766	Lock Washer, Distributor Rotor Screw, No. 8	509-	
766	Lock Washer, Cadmium Plated, Condenser Screw	509-	
767	Lock Washer, Cadmium Plated, Frame Screws	509 509	
767	Lock Washer, Cadmium Plated, Brush Holder Screws	509- 509-	
768	Lock Washer, Cadmium Plated, Bridge Clamp Screw  Lock Washer, Cadmium Plated, End Cap Screw		
768 769	Screw, End Cap, Cadmium Plated.	509-	
770	Gasket, End Cap	509-	
894	Pin, Rotor Gear Drive	726-	
1046	Rivet Impulse Pawl	509-	
1102	Rivet Stationary Contact Support	3482-	
1103	Insulator Stationary Contact Support Rivet	3482-	
1104	Insulator Stationary Contact Support Screw	3482-	
A414	Brush Holder with Screws (less Brush)	509- 509-	
A415	Distributor Brush with Spring.	509-	
A415	Collector Brush with Spring	509-	
A416	Coil, Complete	509-	
A417 A418	Breaker Bar Assembly with Contact Point.	509-	
A418 A419	Bearing, Distributor	509-	
A419 A419	Bearing, Rotor Shaft	509-	
A421	Distributor Rotor, Complete	509-	
A422	Distributor Shaft with Gear	509-	
A423	Screw. Stationary Contact with Point and Nut	509-	
A424	End Cap Assembly	509-	
A425	Condenser, with Lead Wire	509 509-	
A426	Rotor with Gear, less Bearings	505-	

Part Number	NAME AND DESCRIPTION	Magneto Serial Number	Pla No
	MAGNETO PARTS—Continued		
	(For AA201 Magneto)		
AA427	Frame, Complete, with Lead Wire	509	3
AA428	Primary Lead Wire with Terminals	509-	3
AA429	Impulse Drive Members with Pawls	509-	3
B507	Screw, Frame Cover	509-	3
B510	Screw, Brush Holder, No. 10—24, NC-2x1/2"	509	3
B <b>5</b> 18	Holder, Oil Wick	5991-	3
B519	Wick, Oil	5991	3
B520	Lock Washer, Cam Wick Holder	5991-	3
C1330	Lock Wire, Impulse Nut	509-	3
C1331	Nut, Impulse Coupling	509-	3
C1333	Spring, Impulse Coupling	509-	3
C1334	Pawl, Impulse Coupling	509-	3
C1335	Woodruff Key, Impulse Coupling	509-	3
C1336	Screw, Impulse Stop	509-	3
	(For AB706 Magneto for Tractors 424025-)		
A692	Insulating Strip, Distributor Bearing	56577-	3
A695	Gasket, Cork, Brush Holder	56577-	3
A698	Nut, Hex., Primary Lead, Cadmium Plated	56577-	3
A698	Nut, Hex., Stationary Contact Screw	56577-	3
1700	Snap Ring, Distributor Shaft	56577-	3
<b>1</b> 701	Screw, Bridge Clamp	56577-	3
1702	Cork Washer, Distributor Bearing Oil Seal	56577	3
4702	Cork Washer, Rotor Shaft	56577-	3
4703	Retainer, Distributor Bearing Oil Seal Washer	56577-	3
<b>1</b> 704	Washer, Flat, Distributor Bearing	56577-	3
1705	Screw, Distributor Rotor	56577-	3
1705	Screw, Breaker Bar Clip	56577-	3
A706	Snap Ring, Distributor Cup	56577 -	3
1707	Spacer, Distributor Bearing Cup	56577-	3
<b>A</b> 708	Lock Nut, Stationary Contact Screw and Point	56577-	3
A709	Screw, Stationary Contact Support	56577	3
1710	Support, Stationary Contact	56577	3
A712	Insulator, Stationary Contact Support	56577-	3
A715	Pin, Breaker Bar Fulcrum	56577-	3
A716	Insulating Strip, Rotor Bearing	56577-	3
A717	Insulating Washer, Rotor Bearing	56577-	3
1718	Terminal Connection, Primary Lead Wire	56577-	3
A721	Retainer, Rotor Shaft Bearing Cork Washer	56577-	3
A722	Gear, Rotor	56577-	3
A723	Key, Woodruff, Distributor Shaft	56577-	3
1766	Lock Washer, Stationary Contact Support Screw, Cadmium Plated	56577-	
1766 1766	Lock Washer, Cadmium Plated, Breaker Bar Clip Screw	56577-	3
	Lock Washer, Cadmium Plated, Lead Wire Nut	56577-	3
1766 1766	Lock Washer, Cadmium Plated, Distributor Rotor Screws	56577-	3
1767	Lock Washer, Cadmium Plated, Condenser ScrewsLock Washer, Cadmium Plated, Frame Cover Screws	56577 56577	9
1767 1767			3
768	Lock Washer, Cadmium Plated, Brush Holder ScrewsLock Washer, Cadmium Plated, Bridge Clamp Screw	56577-	3
768	Lock Washer, Cadmium Plated, End Cap Screw	56577- 56577-	3
769	Screw, End Cap.	56577-	9
770	Gasket, End Cap.		3
1894	Pin, Rotor Gear.	56577 56577-	9
1102	Rivet, Stationary Contact Support	56577-	9
1102	Insulator, Stationary Contact Support Rivet.		, 3
1103	Insulator, Stationary Contact Support Screw	56577-	9
A414	Brush Holder with Screws (less Brush).	56577-	6
A415	Brush, Distributor, with Spring.	56577-	3
AA416	Bridge Clamp with Rivet	56577-	3
AA417	Coil, Complete.	56577-	3
AA418	Breaker Bar with Contact Point	56577-	9
AA419	Bearing, Distributor.	56577-	3
A419	Bearing, Rotor Shaft.	56577-	9
AA422	Distributor Shaft with Gear.	56577-	9
AA423	Screw, Stationary Contact, with Point and Nut.	56577-	3
AA424	End Cap Assembly	56577-	3
	Condenser, with Lead Wire.	56577-	3

Part Number	NAME AND DESCRIPTION	Magneto Serial Number	Plate No.
	MAGNETO PARTS—Continued (For AB706 Magneto)		
AA428	Lead Wire, Primary, with Terminals	56577-	35
AB379	Brush, Collector, with Spring	56577-	35
AB380	Distributor Rotor, Complete	56577-	35
AB383	Rotor with Gear (less Bearings)	56577-	35
AB384	Frame, with Lead Wire	56577-	35
AB386	Shell, Impulse Coupling with Spring Clip.	56577-	35
AB707	Impulse Drive Member with Pawls	56577-	35
B507	Screw, Frame Cover	56577-	35
B508	Cover, Frame Top	56577-	35
B508	Gasket, Frame Top Cover	56577-	35
B510	Screw, Brush Holder	56577-	35
B514	Screw, Condenser	56577-	35
B515	Oil Seal, Frame (Cork)	56577-	35
B516	Nut, Impulse Coupling	56577-	35
B517	Spring, Impulse Coupling.	56577-	35
B518	Holder, Oil Wick	56577-	35
	Oil Wick	56577-	35
B519	Lock Washer, Cam Wick Holder	56577-	35
B520 B521	Spring Clip, Impulse Coupling.	56577-	35
B521 B522	Spring Clip, Impulse Coupling Spring Clip	56577-	35
B523	Chim Conner Reter Regging (102" Thin)	56577-	35
B524	Rivet, Impulse Coupling Spring Clip. Shim, Copper, Rotor Bearing (.002", Thin). Shim, Copper, Rotor Bearing (.004", Medium). Shim, Copper, Rotor Bearing (.006", Thick).	56577-	35
B525	Shim Copper, Rotor Bearing (006", Thick)	56577-	35
B594	Screw, Impulse Stop	56577-	35
	Rivet, Impulse Pawl	56577-	35
B595 C1330	Lock Wire, Armature Shaft Nut.	56577-	35
C1334	Pawl, Impulse Drive Member.	56577-	35
C1334 C1335	Woodruff Key, Impulse Coupling.	56577-	35
C1999	Woodfull Key, Impulse Coupling		

		Serial N	lumber	-   Plat
Part Number	NAME AND DESCRIPTION	A, AN, AW	AR, AO, AI	No.
	CARBURETOR			
A832	Idle Plug	410000-	250000-	36
AA200	Cambunatan Complete	410000-		36
AA219	Body Carburetor	410000-425850		36
AA578	Throttle Lever Assembly.  Carburetor, Complete.		250000-	1 00
AA580	Carburetor, Complete		250000-	36
A A 581	Body, Carburetor		250000-252405	
A A 743	Body, Carburetor. Body and Bushing Assembly.	425851- .		36
AA744	Body, Carburetor, with Bushing Bowl, Casting Bowl, Casting		404400-	36
B449	Bowl. Casting	425851-	252406 -	36
B450	Nut, Bowl Retaining	425851-	252406-	36
B457	Gasket, Bowl Retaining Nut.	425851-	252406-	36
C2501	Float Valve and Seat Assembly	410000-	250000-	36
C2501	Shaft, Throttle	410000-	250000-	36
C2504	Bushing, Throttle Shaft, Upper	410000-	250000-	36
C2504 C2505	Bushing, Throttle Shaft, Lower.	410000 - 425850	250000-252405	
C2506	Throttle Lever Assembly	410000-		. 36
D392	Body, Solder Bushing, Fuel Line	410000-	250000-	36
	Dushing Throttle Shoft Lower	425851-	252406-	36
D2530	Bushing, Throttle Shaft, Lower Spring, Throttle Stop	410000-	250000-	36
18-0	Choker Disk, Air Valve	410000-	250000-	36
P348	Choker Disk, Air valve	410000-	250000-	36
S1121	Drain Cock		250000-	36
SI-18	Screws, Unoker Disk	410000-	250000-	36
X2458	Load Needle	410000-	250000-	36
X2460	Choker Lever and Shart Assembly	410000-	250000-	36
X2461	Idle Needle		250000-	36
X2462	Strainer, Complete		250000-	36
4W	Screw and Washer, Float		250000-	36
10W	Clamp Screw, Throttle Lever Adjusting Screw	410000-	250000-	36
17W	Screw, Throttle Lever	410000-	250000-	36
41W	Friction Ball, Needle Valve	410000-	450000-	"

Part Number	NAME AND DESCRIPTION		Number
- Ivaliber		A, AN, AW	AR, AO, AI
	CARBURETOR—Continued		
5W	Plug Screw for Drilled Holes	410000-	250000-
6W	Nut, Bowl Retaining	410000-425850	
$7 \mathrm{W}$	Spring, Friction Ball	410000-	250000-
3W	Lock Washer, Choker Disk Screw	410000-	250000-
4W	Gasket, Bowl Nut	410000-425850	
5W	Spring, Nozzle Retaining	410000-	250000-
7W	Stop Pin, Throttle Lever	410000-	250000-
8W	Spring, Choke Lever Friction	410000-	250000-
9W	Cork, Float	410000-	250000-
$^{0}$ W	Screws, Throttle Disk	410000-	250000-
l W	Adjusting Screw. Throttle Lever	410000-	250000-
2W	Washer, Choke Lever Friction Spring	410000-	250000-
3W	Gasket, Float Valve Seat	410000-	250000-
1W	Washer, Choke Friction	410000-	250000-
5W	Lever, Float	410000-	250000-
3W	Disk, Throttle	410000-	250000-
7W	Gasket, Strainer	410000-	250000-
W W	Gasket, Bowl	410000-	250000-
W NW	Pipe Plug, Hex. Head	410000-	250000-
W	Pipe Plug, Headless.	410000-	250000-
W	Lock Washer, Throttle Disk Screws	410000-	250000-
W W	Drilled Plug (7/32"-32)	410000	250000-
$\mathbf{w}$	Drilled Plug (1/4"-28).	410000-	250000-
W	Pin, Float Pivot.	410000-	250000-
W	Screw, Float Bearing	410000-	250000-
W	Screw, Choke Friction Spring	410000-	250000-
W	Nozzle	410000-	250000-
iR	Bowl, Casting.	410000 - 425850	250000-252405
1110	Gasket, Carburetor to Manifold	410000-	250000-
444	AIR CLEANER Hose, Air Cleaner Elbow to Carburetor	410000	
447	Clamp Air Closper to Corburator Elbert Horse	410000-	
525R	Clamp, Air Cleaner to Carburetor Elbow Hose.	410000-	250000-
526R	Elbow, Carburetor Air Intake.	410000-	
527	Bracket, Vortox Cleaner Gasket, Vortox Cleaner	410000-	250000-
688	Spring, Disk Retaining	410000-	250000-
690	Washer, Cup Retaining Rod.	410000-	250000-
970	Plug, Air Cleaner Bracket	410000-	250000-
971	Hose, Air Cleaner Elbow to Carburetor		250000-
A361	Air Cleaner, Complete, Vortox	410000	250000-
A362	Stack, Air Cleaner Intake.		250000-
A392	Body, Assembly, Vortox Air Cleaner	410000-	050000 051055
A393	Cup with Bottom Strap, Vortox Air Cleaner	410000-422553	250000-251377
A394	Disk with Handle, Air Cleaner Cup.	$410000-422553\ 410000-$	250000-251377
A395	Retaining Rod with Washer and Nut.	410000-410000-410000-422553	250000-
A474	Stack, Air Cleaner Intake (15" High)	410000-422555	250000-251377
A579	Pipe and Elbow Inlet, Carburetor	410000-	250000-
A789	Body Assembly, Vortox Air Cleaner.	422554-	250000-
A790	Retaining Rod with Washer and Nut	422554- 422554-	251378-
A791	Cup with Bottom Strap, Vortox Air Cleaner	422554-422554-	251378- 251278
1887	Stack, Air Cleaner Intake (Low).	777004_	251378- 250000-
572	wing Nut. Cup Retaining Bolt.	410000-	250000- 250000-
1034	Gasket, Elbow to Carburetor	410000-	
9R	Washer, Air Stack to Air Cleaner Bracket Screws		250000- 250000-
	TOOL BOX AND TOOLS		
577	Socket Wrench for Spade Lug and Flywheel Bolt Nuts.	410000-	250000-
1348	Tool Box	410000-412517	
459	Tool Box.	440540	
3689	Tool Box	412010-	250000-
591	Socket for Cylinder Head Nuts	410000-	250000-
1083	Socket Wrench for Connecting Rod Rolf Nuts	410000-	250000- 250000-
7751	Grease Gun No. 6556.	410000-	250000- 250000-
		#I0000-	490000-
.75	POWER SHAFT PARTS Shaft, Power Shaft Sliding Gear Shifter	410000-	250000
51	Shifter, Power Shaft Sliding Gear	410000-	250000-
	The state of the s	#10000-	250000-
552	Arm, Power Shaft Shifter	410000-	250000-

	NAME AND DESCRIPTION	Serial N	umber	Plat
Part Number	NAME AND DESCRIPTION	A, AN, AW	AR, AO, AI	No.
	POWER SHAFT PARTS—Continued			
1 1	Gear. Power Shaft Bevel (17 Teeth)	410000-	250000-	37
A554	Gear, Power Shalt Devel (17 Teeth)	410000-	250000-	37
A558	Bushing, Power Shaft Bevel Gear, Bronze		250000- 250000-	37
A559	Washer, Power Shaft Bevel Gear Thrust	410000-		
<b>A</b> 561	Washer, Power Shaft Bevel Gear Retaining	410000-	250000-	$\frac{37}{37}$
1562	Snap Ring, Power Shaft Bevel Gear	410000-	250000-	
A564	Bushing, Power Shaft Drive Shaft	410000-	250000-	37
1565R	Cover, Power Shaft Bearing, R. H.	410000-	250000-	37
A567	Gasket, Power Shaft Right Bearing Cover (Thin)	410000-	250000-	37
A568	Gasket, Power Shaft Right Bearing Cover (Thick)	410000-	250000-	37
A569	Lever, Power Shaft Shifter, Hand	410000-		37
A571	Shaft, Power	410000-	250000-	37
A572	Snap Ring, Power Shaft Rear End	410000-	250000-	37
A574	Gasket. Power Shaft Stuffing Box	410000-	250000-	37
A575	Packing, Power Shaft Rear End (3 used)	410000-	250000-	37
A774R	Stuffing Box, Power Shaft, Rear End.	410929-	250000-	37
	Gland, Power Shaft Rear End Packing.	410929-	250000-	37
A775R	Gland, Power Shalt Rear End Facking	410323-	250000-	37
A919	Lever, Power Shaft Shifter Hand	415082-	250000-	37
A1031	Gear, Power Shaft Sliding (21 Teeth)			37
A1032	Pinion, Power Shaft Bevel Drive (17 Teeth)	415082-	250000-	
A1033	Shaft, Power Shaft Drive	415082-	250000-	37
A1112	Gear, Power Shaft Bevel (19 Teeth) (Underdrive) (AO		2 2 2 2 2 2	0.7
	and AR only)Shaft, Power Shaft Drive (Underdrive) (AO and AR		250000-	37
A1113	Shaft, Power Shaft Drive (Underdrive) (AO and AR			
	only)		250000-	37
A1114	Pinion, Power Shaft Bevel Drive (16 Teeth) (Under-			
	drive) (AO and AR only)	· ·	250000-	37
A1116	Shifter, Power Shaft (Underdrive) (AO and AR only).		250000-	37
A1242	Guard Power Shaft End	410000-	250000-	37
A1414	Guard, Power Shaft EndShaft, Power Shaft Shifter (Underdrive) (AR and AO	120000		
A1414	only)		250000-	37
A 4 4 1 P	Gear, Power Shaft Sliding (13 Teeth) (Underdrive)		200000	"
A1415	Gear, Power Shart Shung (15 Teeth) (Underdrive)		250000-	37
	(AO and AR only)		200000-	01
AA452	Stuffing Box with Packing Gland, Power Shaft Rear	410000 41009		37
	End			
AA625	Power Shaft Drive Shaft with Gear and Pinion			37
D377	Spring, Power Shaft Shifter Hand Lever		250000-	
D993	Spring, Power Shaft Shifter Yoke		250000-	37
D1164	Woodruff Key, Power Shaft Drive Shaft Pinion	415082-	250000-	37
D1164	Key, Woodruff, Power Shaft Bevel Drive Pinion (Under-			1
	drive) (AO and AR only)		250000-	37
JD7664	Bearing, Power Shaft, Rear	410000-	250000-	37
JD7664	Bearing, Power Shaft Drive Shaft R. H. Bearing	410000-	250000-	37
K2052	Lead Washer, on Cap Screws, Power Shaft Drive Shaft			
111001	R. H. Bearing Cover		250000-	37
405R	Ball, Power Shaft Shifter	410000-	250000-	37
<b>#</b> 091/	Dan, I Ower bilate bilities	120000		1

Part Number	NAME AND DESCRIPTION	Serial Number	Plate No.
A140 A147 A354 A521 A608 A621 A622R A623 A625R A625R A627R A628 A630 A631 A631 A632 A633	POWER LIFT PARTS  Valve, Relief Key Washer, in Power Lift Pedals Spring, Cam Trip Lever Gasket, Relief Valve Spring Nut (Copper) Washer, on Control Shaft Bearing, Pump Shaft Oil Seal Cylinder Gasket, Cylinder Piston Cup, Piston (Leather) Retainer, Piston Cup Lock Plate, Piston Cup Retainer Pin, Piston Snap Ring, Piston Pin Shaft, Rock, L. H. Crank Arm	P.L. 30000- P.L. 30000- P.L. 30000- P.L. 100- P.L. 100- P.L. 100- P.L. 100- P.L. 100- P.L. 100- P.L. 100- P.L. 100- P.L. 100- P.L. 100-	38 38 38 38 38 39 39 39 39 39 39 39

Part Number	NAME AND DESCRIPTION	Serial Number
	POWER LIFT PARTS—Continued	
1635	Pin, Crank	P.L. 100-
637	Guide, Valve	P.L. 100-29999
.638	Valve, Check	P.L. 100-29999
639	Spring, Valve	P.L. 100–29999
.640	Gasket, Check Valve Spring Plug (Copper Asbestos)	P.L. 100-2000
641	Plug, Check Valve Spring	P.L. 100-29999
642	Valve, By-Pass	P.L. 100-29999
643	Shaft, Power Lift Control.	
644	Washer, on Control Shaft	P.L. 100–29999
645	Posking Control Shoft	P.L. 100–29999
646R	Packing, Control ShaftLever, Control	P.L. 100-29999
647	Down Control	P.L. 100–29999
647	Pawl, Control Lever.	P.L. 100–29999
	Pawl, Trip Lever	P.L. 100-29999
648	Pin, Trip Lever Pawl	P.L. 100–29999
648	Pin, Control Lever Pawl	P.L. 100-
649R	Cam	P.L. 100-29999
650 659	Lever, Trip	P.L. 100-29999
653	Ratchet	P.L. 100-29999
654	Spring, Trip Lever Pawl.	P.L. 100–29999
655	Spring, Trip Lever.	P.L. 100-29999
659	Spring, Relief Valve	P.L. 100-
660R	Retainer, Relief Valve Spring	P.L. 100-29999
661	Gasket, Valve Housing	P.L. 100–29999
662R	Pedal, Power Lift	P.L. 100–1324
663	Pin, Pedal	P.L. 100-1324
664	Rod, Control	P.L. 100-
665	Pin, Pump Follower Gear	P.L. 100-
667	Cup, Oil Seal, Pump Shaft	P.L. 100-
668	Packing, Pump Shaft Oil Seal	P.L. 100-
669	Washer, Pump Shaft Oil Seal.	P.L. 100-
370	Spring, Pump Shaft Oil Seal	P.L. 100-
371	Gear, Pump Drive	P.L. 1576-
672	Gasket, Pump Body	P.L. 100–1575
674	Stud, Pump Body to Housing	P.L. 100-
676	Key (Woodruff) in Pump Drive Gear	P.L. 100-
679	Spring, Control Lever, Pawl	P.L. 100-
380 781	Key Washer, Control Lever	P.L. 100-
731	Bushing, Pump Follower Gear	P.L. 100-
300	Shaft, Pump Drive	P.L. 457-
805 21 CD	Bushing, Pump Drive Shaft	P.L. 457-
816R	Body, Pump.	P.L. 1576-
317R	Cover, Pump.	P.L. 1576-
318	Dowel Pin, Pump Body (Upper)	P.L. 1576-
319 1407 D	Dowel Pin, Pump Body (Lower)	L.P. 1576-
1427R	Pedal (Right)	P.L. 30000-
1428R 1429R	Pedal (Left)	P.L. 30000-
	Cam	P.L. 30000-
.431	Guide, Valve.	P.L. 30000-
432	Trip Lever, Cam.	P.L. 30000-
433	Roller, Cam Follower.	P.L. 30000-
434	Pin, Cam Follower Roller	P.L. 30000-
.435	Shaft, Trip Lever and Cam Follower	P.L. 30000-
436	Pawl, Control Lever.	P.L. 30000-
437	Packing, Control Shaft (Cork)	P.L. 30000-
438	Shaft, Control	P.L. 30000-
439	Screw, Relief Valve Spring	P.L. 30000-
440	Valve, Check	P.L. 30000-
441	Plug, Check Valve Spring	P.L. 30000-
444 445 D	Spring, Rock Shaft Return	P.L. 30000-
445R	Bearing, Rock Shaft	P.L. 30000-
446	Valve, Throttle	P.L. 30000-
447	Gasket, Valve Housing	P.L. 30000-
.449	Screw, Throttle Valve, Adjusting	P.L. 30000-
450	Spring, Pedal Return	P.L. 30000-
452	Stud, Valve Housing to Power Lift Housing	P.L. 30000-
453	Shield, Rock Shaft Return Spring.	P.L. 30000-
1401	Housing, A830R, with Oil Seal Bearing and A800 and AA480 Shafts	P.L. 100–456
1402	Connecting Rod	P.L. 100-
1404	Housing, Valve A636R, with Guide and Plug	P.L. 100–29999
<b>140</b> 8	Vent Plug	P.L. 100–29999

Part Number	NAME AND DESCRIPTION	Serial Number	Pla
	POWER LIFT PARTS—Continued		
A432	Gear, Pump Follower with Bushing	P.L. 1576-	3
	Stuffing Box with Packing Gland, Power Shaft Rear End	P.L. 100-	3
A452	Shaft with Coupling, Power Lift Drive	P.L. 457-	3
A480	Housing, A830, with Oil Seal Bearing and Bushing.	P.L. 457–29999	3
A488	Housing, Asso, with Oil Seal Bearing and Bushing.	P.L. 100–1575	3
A498	Pump Body with Gears and Cover	P.L. 30000-	3
$\mathbf{A}1103$	Housing, A1430R, Valve with Guide	P.L. 30000-	9
A1104	Cam Follower Assembly	P.L. 30000-	9
A1105	Lever, Control		5
A1108	Rock Shaft with Dowel Pin, R. H.	P.L. 30000-	,
A1111	Housing, Power Lift with Pump Shaft Bushing, Oil Seal Bearing, and	D.T. 00000	1 5
	Pump Follower Gear Pin	P.L. 30000-	
170	Spring, Control Shaft	P.L. 30000-	1
268	Spring, Check Valve	P.L. 30000-	1 8
268	Spring, Throttle Valve	P.L. 30000-	1
365	Spring, Cam Follower	P.L. 30000-	1
425	Washer, Throttle Valve Adjusting Screw (Copper) (2 used)	$P.L.\ 30000-$	;
3427	Cap Nut, Throttle Valve Adjusting Screw	P.L. 30000-	1 :
489	Shaft Pedal	P.L. 1325–	1
490R	Pedal, R. H.	P.L. 1325–29999	
491R	Pedal, L. H	P.L. 1325–29999	
1220	Dowel Pin, R. H. Rock Shaft	P.L. 30000-	1 3
1224	Spring, Pedal	P.L. 100-29999	1:
1335	Key, Woodruff, Ratchet and Cam.	P.L. 100-29999	1 :
1335 1469	Welsh Plug, Valve Housing	P.L. 100-29999	
	Pin, Cam Trip.	P.L. 30000-	
1969	Pipe Plug, Oil Level Test	P.L. 30000-	1 :
2142	Pipe Plug, Oil Filler in Valve Housing	P.L. 30000-	
2244	Pipe Plug, Our Filler in Valve Housing	P.L. 1325–29999	
2244	ripe riug, rower Lift Housing Transmission riner and Level	P.L. 100–29999	
2272	Spring, Control Shaft	P.L. 100-25555	
D7759	Alemite Zerk Fitting No. 1610, on Rock Shaft Bearings	P.L. 100-29999	
450R	Pipe Plug, Oil Level	P.L. 100-29999 P.L. 100-	
452R	Drain Plug in Power Lift Housing	F.L. 100-	1

		Serial N	umber	_   Pla
Part Number	NAME AND DESCRIPTION	A, AN, AW	AR, AO, AI	N N
	K. W. LIGHTING OUTFITS			
	AA637, AA640 and AA642		250000-	3
1105	Bracket, Lamp, FrontBracket, Lamp, Front	410000		
1219	Bracket, Lamp, Front	410000-	250000-	3
1219	Bracket, Lamp, Rear	410000	200000	0
.1220	Bracket, Lamp, Rear	410000-	250000-	.   5
1225	Cable Clip		20000-	
1226	Support, Strap, Ignition Wire	110000	250000-	
A832	Lamp, Complete		230000	1 '
A833	Cable, Complete with Contacts	410000-414808	250000-	
A834	Plug, Single Contact	110000	250000-	
A835	Plug, Double Contact			
A836	Cable, Complete with Contacts		200000	
A837	Cable, Complete with Contacts	410000-	250000-	
1592	Nut, Lamp Supporting Bolt	410000-	250000-	Ì
1108	Bulb, 27 Candle Power, Direct Current, 9 Volts	410000-	250000-	
2141	Moulding or Lens Retainer	410000-	250000-	
02142	Reflector, Complete	771111	250000-	
2143	Wiring for Lamp, Complete	110000	250000-	
2144	Lamp Body, Complete	110000	250000-	
02145	Clip, Lens Holder	410000-	250000-	
2146	Gasket, Lens (Cork)	410000-	250000-	
2147	Lens	410000-	250000-	
2148	Spring, Lens, Retaining	410000-	250000- 250000-	
2149	Screw, Moulding, or Lens Retainer			
02569	Washer, Lamp Support Bolt Bearing	410000-	250000-	

Part	NAME AND DESCRIPTION	Serial	Number	_
Number		A, AN, AW	AR, AO, AI	P
	GENERATOR			
767	Lock Washer, Cadmium Plated, Generator Cover Screws	410000-	250000-	
1200	Din Dotor Shoft (Tonor)			4
	Pin, Rotor Shaft (Taper)	410000-	250000-	1 4
1201	Spring, Contact Plug Socket	410000-	250000-	1 4
1202	Cover, Generator	410000-	250000-	1.
1203	Screws, Generator Cover, Fillister Head Steel Ma-			
	chine, Cadmium Plated	410000-	250000-	١.
1204	Spacer, Rotor.			1
1205	Harris Desire Des	410000-	250000-	
	Housing, Bearing, Brass	410000-	250000-	
1206	Washer, Bearing Housing, 5/8" Inside Diameter	410000-	250000-	
1207	Felt Washer, Bearing Dust Cap. Pulley End. 3/32"			
	Thick	410000-	250000-	١.
<b>120</b> 8	Dust Cap, Bearing, Pulley End.	410000-	250000-	1
1209	Dust Cap, Dearing, I uney End			
	Dust Cap, Bearing	410000-	250000-	1
1210	Screws, Bearing Housing, Fillister Head Machine, Cadmium Plated, 1/4"—32x7/16"			
	Cadmium Plated, 1/4"—32x7/16"	410000-	250000-	
1211	Lock Washer on Bearing Housing Oiler, 1/4", Cadmium			
	Plated	410000-	250000-	1
1211	Plated Lock Washer on Bearing Housing Screws, 1/4", Cad-	410000-	250000-	1
1411	bock washer on bearing flousing screws, 1/4", Cau-	110000		1
1010	mium Plated	410000-	250000-	١.
1212	Bottom, Generator Body, Sheet Brass	410000-	250000	١.
l <b>2</b> 13	Nut, Winding Side Spacer, 3/8", Brass	410000-	250000-	١.
l214	Oiler, Bearing Housing, 1/4", Hinged Lid	410000-	250000-	
1215	Packing, Cover, Short	410000-	250000-	
1216	Packing Cover Long			1
	Packing, Cover, Long.	410000-	250000-	1.
1217	Screw, Generator Body to Bottom	410000-	250000	١.
l <b>2</b> 18	Pulley, Generator	410000-414808		1
1221	Bracket, Generator	410000-414808		١.
1222	Generator Base	410000-414808		
1223	Pivot Generator Rase (3/8"v3-11/16")	410000 414808		
1227	Pivot, Generator Base (3/8"x3-11/16") Brackets, Generator	410000-414000		4
1228	Drackets, Generator	414809-	250000-	4
	Pulley, Generator	414809-	250000-	١.
.230	Belt, Generator (Vee Type)	414809-	250000-	
231	Heat Shield, Generator	414809-	250000-	١,
.232	Strap, Generator Bracket Clamp			
233	Support, Fan Shaft			
234	Tools Worker Drive Delles Green (7/10/10)	414809-		1
	Lock Washer, Drive Pulley Screw (5/16" Special)			1
A825	Generator, less Pulley	410000-	250000-	4
1826	Body, Generator, Complete	410000-	250000-	4
1827	Rotor Shaft, Complete	410000-	250000-	
828	Winding Complete	410000-	250000-	
829	Winding, CompleteSocket, Contact Plug with Wire			1
	Bocket, Contact Flug with wire	410000-	250000-	1
<b>A830</b>	Wire, Contact Plug Socket	410000-	250000-	4
831	Magnet with Keeper	410000-	250000-	4
1838	Belt, Complete, Fasteners and Pin	410000-414808		4
1839	Fan Shaft Drive Pulley, Complete	414809-	250000-	4
862	Drive Pulley, Complete			
570	Spring Polt Tongion	410000-414808		4
	Spring, Belt Tension.	410000-414808		4
1124	Bearing, Rotor Shaft	410000-	250000-	4
1158	Key, Rotor Shaft, S.A.E. Woodruff	410000-	250000-	4
3151	Washer, Spring Bolt (3/4" Outside Diameter 21/64"			1
	Inside Diameter)	410000 414900		4
64R	Rawhide Pin	410000-414000	· · · · · · · · · · · · · · · · · · ·	4

#### HARDWARE LIST FOR MODELS A, AN, AW, AR, AO, AND AI TRACTORS

Order Part Number	For Attaching	NAME AND DESCRIPTION	Size	Quan- tity Used	Plate No.
		CAP SCREWS			
COAD	A11R	Differential Bearing Quill to Case	1/2''x1- $1/2''$	3	1
684R		Clutch Fork Bearing to Gear Cover	3/8''x1- $3/4''$	4	
.674R	A21R	Oil Pump Cover to Oil Pump Body	3/8''x1- $3/4''$	$\bar{4}$	
$674\mathrm{R} \ 309$	$egin{array}{c} A27R \ A28R \end{array}$	Left Main Bearing Cover to Left Main Bearing			
		HousingLeft Main Bearing Cover to Left Main Bearing Hous-	5/16''x1-3/4''	3	
.667R	A28R	ing	5/16"x1"	2	
670R	A41R	In Left Governor Bearing Housing to Case	3/8"x1"	5 5	
683R	A45R	Governor Case to Case	$1/2'' \times 1 - 1/4''$	2	
684R	A45R	Governor Case to Case	1/2''x1-1/2''	1	
671R	A46R	Oil Pump Strainer Elbow to Body	3/8"x1-1/4"	$\frac{1}{2}$	
313	A51R	Radiator Bottom Tank to Front End	5/8"x1-3/4"	$\frac{2}{2}$	
0942	A51R	Radiator to Front End Support	5/8''x2-1/4'' 1/2''x1-1/4''	$\frac{2}{2}$	1
683R	A55R	Water Elbow to Radiator	1 /2" X1-1 /4	$\frac{2}{4}$	
684R	A56R	Steering Worm Quill to Pedestal	1/2''x1-1/2'' 5/16''x1-3/4''	$\frac{4}{2}$	
1871	A58R	Throttle Lever Stop	$\frac{5}{10}$ $\frac{x_1-5}{4}$ $\frac{7}{8}$ $\frac{x_2-3}{4}$	$\frac{2}{6}$	
1473	A77 ·	Drive Wheel Sleeve to Wheel		4	
D508	A216	Drawbar Supports to Rear Axle Housing	$3/4$ $x_{1-1/2}$ $3/4$ $x_{1-1/2}$	4	
0508_	A217	Drawbar Supports to Rear Axle Housing	3/8''x1-1/4''	1	
671R	A497	In Gear Shifter Shaft	$5/16'' \times 9/16''$	3	
C806_	A515_	Oil Filter Body to Head	3/8"x1"	8	
670R	A524R	Crank Case Cover to Case	$\frac{3}{8}$ $\frac{3}{8}$ $\frac{3}{1}$ $\frac{3}{1}$	2	
670R	A525R	Carburetor Intake Elbow to Carburetor	$1/2'' \times 1 - 1/4''$	4	
683R	A526R	Air Cleaner Bracket to Radiator Top	1/2 X1-1/4	*	1
$\lambda 310$	A548R	Sliding Gear Shaft Right Bearing Cover to Case	7/16''x1-1/4''	2	
669R	A550	(Drilled)	,	1 2	
00310	AUU	to Case	3/8"x3/4"	6	
676R	A556R	First Reduction Gear Cover to Case	7/16''x1-1/4''	7	
311	A556R	First Reduction Gear Cover to Case	7/16''x4-1/2''	2	
0459	A565	Power Shaft Right Bearing Cover to Case (Drilled)	3/8"x1"	2	
.670R	A579R	Fan Shaft Rear Bearing to Governor Case	3/8"x1"	3	
670R	A584	Spring to Governor Arm	3/8"x1"	1	
0474	A616R	In Cam Follower Guide Support	1/2''x1-3/4''	2	
A624	A622	Power Lift Cylinder to Housing (Drilled)	5/8"x1-3/4"	4	
667R	A627R	Piston Cup Retainer to Piston	5/16''x1''	2	
A634	A633	In Power Lift Crank Arm (Drilled)	7/16''x2''	2	
666R	A660R	Spring Retainer to Valve Housing	5/16''x3/4''	2	
670R	A774R	Power Shaft Stuffing Box to Cover	3/8''x1''	3	
E2027	A792R	Fender to Pedestal	5/8"x3-1/4"	6	
X2119	A816R	Hex. Head Cap Screw, Power Lift Pump Body to	7/16''x2-1/2''	7	
1.070D	A 0 4 9 TD	Housing Fan Shaft Rear Bearing to Governor Case	3/8"x1"	3	
.670R	${f A842R} \ {f A902R}$	Crank Case Cover to Case	3/8"x1"	7	
1670R	A902R A909R	First Reduction Gear Cover to Case	7/16"x1-1/4"	7	
1676R	A909R	First Reduction Gear Cover to Case	7/16"x4-1/2"	2	1
A311 .683R	A927	Fan Shaft Support to Front End	$1/2'' \times 1 - 1/4''$	2	
.683R	A931	Water Elbow to Radiator	1/2''x1-1/4''	2	
A871	A944R	Speed Control Stop	5/16''x1-1/4''	2	
B568	A950R	Front End Support to Cylinder Block	5/8"x3-3/4"	2	
A951	A950R	Front End to Case	5/8"XZ"	4	
682R	A963	Left Dust Shield to Transmission Case	1/2"x1"	2	
D466	A989	Brake Housing Opening Cover to Case	1/2''x3/4''	4	
1668R	A1050R	Oil Filter Cover to Head	5/16"x1-1/2"	3	
E2027	A1084R	In Scraper Brackets	5/8''x3-3/4''	4	
E2027	A1085R	In Scraper Brackets	5/8"x3-3/4"	4	
1671R	A1150R	In Oil Pressure Adjusting Screw Clamp	1 3 /8''x1-1 /4''	1	
C806	A1152	Oil Filter Body to Head	5/16"x9/16"	3	
D474	A1220	Rear Lamp Bracket to Tractor	1/2''x1-3/4''	2	
A951	A1236R	In Front Wheel (AA847)	5/8"x2"	4	
B568	A1300R	Front End Support to Cylinder Block (AI)	5/8"x3-3/4"	2	
A951	A1363R	Brake Shoe Carrier to Rear Axle Housing	5/8''x2''	12	
A1419	A1412	Retainer Washer to Countershaft (Underdrive)	7/8''x1-3/4''	1	
1676R	A1445R	Hex. Head Cap Screw, Power Lift Rock Shaft Bear	-		
		ing to Housing	.   7/16''x1-1/4''	$\begin{array}{c c} 3 \\ 1 \end{array}$	
1670R	AA200	Carburetor to Manifold	3/8"x1" 3/8"x1-1/4"	$\frac{1}{2}$	- 1
1671R	AA201	Magneto to Governor Case	0/0 X1-1/4 9/9//v1//	$\begin{vmatrix} 2 \\ 2 \end{vmatrix}$	
1670R	AA227	Camshaft Bearing Housing to Case, L. H Clutch Driving Disk Washer to Crankshaft	3/8"x1" 5/8"x1-1/2"	1	
D475	AA232	I Cuitch Driving Disk Washer to Urankshait	. 1 0/0 XI-I/4	1 1	1

#### HARDWARE LIST FOR MODELS A, AN, AW, AR, AO, AND AI TRACTORS

Part Number	For Attaching	NAME AND DESCRIPTION	Size	Quan- tity Used	Plate No.
		CAP SCREWS—Continued			
A312	AA239	Right Main Bearing to Case (Drilled)	5/8"x1-1/2"		
D475	AA242	Left Main Bearing to Case (Diffied).	5/8"x1-1/2"	4	
1670R	AA286	Transmission Case Cover to Case	0/8"X1-1/2"	5	
D475	AA296	Front End to Case Cover to Case		6	
D475	AA296	Front End to Case Screws	5/8"x1-1/2"	4	
		Front End to Cylinder	5/8"x1-1/2"	2	
1669R	AA300	Muffler to Radiator Top Tank.	3/8"x3/4"	4	
D466	AA318	Platform to Rear Axle Housing.	1/2''x3/4''	2	
682R	AA318	Platform to Rear Axle Housing	1/2"x1"	$\overline{2}$	
A316	AA329	Dust Shield to Cover	5/16"x5/8"	$\frac{1}{4}$	
C834	AA329	Dust Shield to Cover (Drilled)	5/16"x9/16"	$\frac{1}{4}$	
4313	AA332	Rear Axle Housing to Case	5/8"x1-3/4"	$1\overline{2}$	
C1871	AA352	Brake Housing to Case	1/2''x1-7/8"	4	
0474	AA352	Brake Housing to Case.	1/2''x1-3/4''	4	
C1539	AA361	Air Cleaner to Bracket.	2 /2//w2 1 /2//		
670R	AA361	Air Cleaner to Dracket	3/8"x3-1/2"	1	
669R	AA362	Air Cleaner to Bracket.	3/8"x1"	3	
1675	AA401	Air Stack to Air Cleaner Bracket	3/8"x3/4"	4	
2025		Power Lift Housing to Rear Axle Housing		2	
	AA404	Power Lift Valve Housing to Power Lift Housing	1/2′′x3′′	3	
C529	AA404	Power Lift Valve Housing to Power Lift Housing	1/2''x3-1/2''	4	
683R	AA435	Cylinder Water Outlet to Cylinder	1/2''x1-1/4''	4	
669R	AA472	Muffler to Radiator Top Tank	3/8"x3/4"	$\frac{1}{4}$	
669R	AA474	Air Stack to Bracket	3/8''x3/4''	$\frac{1}{4}$	
$\zeta 2119$	AA498	Power Lift Pump Body to Housing	7/16"x2-1/2"	7	
676R	AA504	Rear Axle Housing Cover to Housing	7/16''x1-1/4''	16	
683R	AA565	Cylinder Water Outlet to Cylinder	$1/2'' \times 1 - 1/4''$		
670R	AA579	Carburetor to Inlet Elbow.	3/8"x1"	4	
670R	AA580	Carburetor to Manifold	0/8" XI"	2	
0474	AA582	Prole Housing to Cose (Francisco)	3/8"x1"	$\frac{1}{2}$	
0475	AA598	Brake Housing to Case (Emergency)	1/2"x1-3/4"	3	
682R		Platform to Rear Axle Housing	5/8′′x1-1/2′′	4	
004R	AA595	R. H. Dust Shield and Fender Reinforcement to			
2500		First Reduction Gear Cover	1/2''x1''	2	
0508	AA607	Drawbar to Transmission Case	3/4"x1-1/2"	4	
1313	AA616	Rear Axle Housing to Case	5/8"x1-3/4"	12	
683R	AA813	Governor Case to Transmission Case	1/2''x1-1/4''	5	
684R	AA813	Governor Case to Case	1/2"x1-1/2"	$\tilde{2}$	
669R	AA818	Front Fan Bearing Housing to Support.	$\frac{3}{8}$ $\frac{3}{8}$ $\frac{3}{4}$ $\frac{3}{4}$	$ $ $\frac{1}{2}$	
670R	AA823	Transmission Case Cover to Case	3/8"x1"	6	
670R	AA825	Generator Assembly to Front End.	3/8''x1''		
668R	AA934	Oil Filter Cover to Head		3	
871	AA934	Oil Filter Cover to Head	5/16''x1-1/2''	1	
684R		Oil Filter Cover to Head.	5/16''x1-1/4''	2	
	AA1046	Brake Shaft Bracket to Rear Axle Housing	1/2''x1- $1/2''$	4	
1871	AA1079	Brake Housing to Case	1/2''x1- $7/8''$	4	
.1448	AA1103	Hex. Head Cap Screw, Valve Housing to Power Lift	·		
	1	Housing	1/2"x5-1/2"	6	
.675	AA1111	Hex. Head Cap Screw, Power Lift Housing to Rear	. ,		• • •
		Axle Housing	7/16''x5-1/4''	1	
.1451	AA1111	Hex. Head Cap Screw, Power Lift Housing to Rear	·/ + O AO - 1/ =	1	
		Axle Housing	7/16''x5-1/2''	1	
372R	AB706	Magneto to Governor Case	1/10 AU-1/4 2/Q//v1 1/0//		
671R	AC119	Front Whool Hub Con to Front William	$\frac{3}{8}$ "x1-1/2"	$\frac{2}{a}$	
683R		Front Wheel Hub Cap to Front Wheel	3/8"x1-1/4"	6	
670R	B241R	Oil Pump to Case	1/2''x1-1/4''	3	
	B247	Oil Pump Cover to Body	3/8′′x1′′	4	
916	B253R	Oil Pump Drive Gear Bearing to Cam Follower			
0000	Danas	Support (Drilled)	3/8''x3/4''	2	
666R	B292R	Support Tube, Packing Retainer to Rear Fan Bear-			
		ing Housing	5/16''x3/4''	3	
871	B390R	Speed Control Stop	5/16''x1-1/4''	2	
685R	B639R	Brake Latch to Brake Housing.	1/2"x2"	1 1	
669R	C2326	Spindle Cap to Pedestal (Lower)			
583R	D1769R	On Steering Worm Housing	3/8"x3/4"	4	
669R	D1866	On Steering Worm Housing	1/2"x1-1/4"	4	
00016	D1000	Fan Bearing Cover to Housing	3/8"x3/4"	2	· · · ·
		CAD SCDEMS BILLIAMEDED TIES			
		CAP SCREWS—FILLISTERED HEAD			
492	A491R	Steering Spindle Adjusting Bushing Lock Screw			

#### HARDWARE LIST FOR MODELS A, AN, AW, AR, AO, AND AI TRACTORS

Order Part Number	For Attaching	NAME AND DESCRIPTION	Size	Quan- tity Used	Plate No.
		SET SCREWS—SQUARE HEAD—			
1776R A318 1791R 1791R	A42 R A497 A1266 AA701	CUP POINT In Governor Arm For Gear Shifter Shaft. Scraper Blade to Holder In Scraper Blade Holder	3/8"x1-1/4" 1/2"x3-1/4" 5/8"x2" 5/8"x2"	$\begin{array}{c} 1 \\ 1 \\ 1 \\ 2 \end{array}$	
A320 A320 A320 A320	A58R A80R A944R A947R	SET SCREWS—SQUARE HEAD— DOG POINT  In Speed Control Bracket. In Speed Control Lever. Speed Control Bracket. Speed Control Lever.	5/16"x3/4" 5/16"x3/4" 5/16"x3/4" 5/16"x3/4"	1 1 1 1	
B275 A1253	A1036R A1241R	SET SCREWS—CONICAL POINT In Governor Arm In Governor Arm	3/8"x1-3/8" 3/8"x1"	1	
E2063 E2064 E2064	A606R A235 AD1225	MACHINE SCREWS—ROUND HEAD Fulcrum Ball Socket to Cover Inside Governor Lever to Shaft. By-Pass Valve, Leaf Spring to Filter Head	1/4''-20x3/4'' 1/4''-20x1/2'' 1/4''-20x1/2''	4 2 2	
D454	A182	DRIVE SCREWS—FLAT HEAD In Radiator Curtain (Parker)	No. 7x3/8"	4	
A1217	AA826	DRIVE SCREWS—ROUND HEAD Generator Bottom to Body	No. 2 (.098)x1/4"	6	
A1229 C1647 C1647 C980 C1647 C980 C1647 C980 C1647 A1317 D1550 D1550 C1578	A1227 A1327 AA363 AA363 AA526 AA526 AA601 AA604 AA886 AA974 AD623 AD624 C2308	CARRIAGE BOLTS WITH HEX. NUTS Generator Bracket to Support Platform Brace to Platform Hood to Hood Clip Bracket Hood to Fuel Tank Rear Support Hood to Hood Clip Bracket Hood to Fuel Tank Rear Support Hood Clip to Hood Clip Bracket Hood Clip to Hood Clip Bracket Hood Clip to Hood Clip Bracket Fuel Tank, Rear Support Seat to Support Wheel Weight to Clamp (Front) Wheel Weight to Clamp (Front) Extension Rim to Wheel	7/16"x1" 3/8"x1-1/4" 3/8"x1-1/4" 3/8"x1-1/2" 3/8"x1-1/4" 3/8"x1-1/2" 3/8"x1-1/2" 3/8"x1-1/4" 3/8"x1-1/4" 5/8"x3" 5/8"x3" 1/4"x1-3/4"	2 4 2 2 2 2 4 4 2 2 6 6 6	
D585 D585 A317	D583 D584R D1796	CARRIAGE BOLTS WITHOUT NUTS Rim Clamp to Front Wheel Rim Clamp to Front Wheel Seat to Channel Support.	1/2''x3'' 1/2''x3'' 5/8''x2-1/2''	4 4 1	
1611R 1622R 1615R D597 A595 1637R 1634R D544	A52R A60R A115 A115R A192 A211 A212 A215	MACHINE BOLTS WITH SQUARE NUTS In Radiator Sides Seat Support Body to Platform In Overdrive Shifter Lever In Overdrive Shifter Lever In Radiator Straps Drawbar End and Support to Drawbar Rear Support to R. H. and L. H. Supports (Drawbar) Front Wheel Guide Band to Wheel	3/8"x1-3/4"   5/16"x7/8"   5/8"x2-1/4"   5/8"x1-3/4"   1/2"x1"	14 2 1 1 18 2 4 16	
A585 A585 1634R 1621R 1640R 1615R 1935R	A470 A506 A844 A893 A917 A942R	Spark Plug Cable Conduit to Fan Shaft Support Tube	1/4"x1-1/2" 1/4"x1-1/2" 5/8"x1-3/4" 1/2"x1-1/4" 5/8"x3" 3/8"x1-3/4"	1 1 2 2 4 1	
1614R	A1002	port Bracket R. H. and L. H. Fender Crown Sheets to Platform Cross Angles	3/8''x1''	$\begin{bmatrix} 1 \\ 6 \\ 2 \end{bmatrix}$	
1634R	A1020	Drawbar End to Drawbar	5/8"x1-3/4"	Z	

Order Part Number	For Attaching	NAME AND DESCRIPTION	Size	Quan- tity Used	Plate No.
		MACHINE BOLTS WITH SQUARE NUTS—Continued			
1613R	A1078	R. H. Fender Support to Citrus Fender	3/8′′x1-1/4′′	3	
1622R	A1078	Citrus Fender Front Support to Front End Support	$1/2'' \times 1 - 1/2''$	2	
1620R	A1080	R. H. Front Support to Citrus Fender	3/8''x1-1/2''	l ī	
1613R	A1081	Left Fender Support to Citrus Fender	3/8''x1- $1/4''$	$\frac{1}{2}$	
1622R	A1081	Citrus Fender Front Support to Front End Support	1/2"x1-1/2"	$\bar{2}$	
C983	A1105	Lamp Brackets to Tractor	5/16''x1-1/2''	$\bar{4}$	
B11	A1132	Guide Band to Front Wheel	7/16''x1''	8	
C983	A1219	Lamp Brackets to Tractor (Rear. AR and AO)	5/16''x1-1/2''	4	
C983	A1219	Front Lamp Bracket to Tractor	5/16''x1-1/2''	2	
A1224	A1223	Spring Bolt, Generator Base	5/16''x3-1/2''	1	
1611R	A1227	Bracket to Generator	5/16''x1-1/8''	4	1
1640R	A1307R	Drawbar Clevis to Drawbar R. H. Support.	5/8′′x3′′	2	
1625R 1625R	A1371R	Brake Cross Lever (Special Length Thread)	1/2''x2- $1/2''$	1	
M21	A1373R	In Brake Hand Lever (Special Length Thread)	1/2''x2- $1/2''$	1	
1622R	$\begin{array}{c}  \mathbf{AA268}  \\ \mathbf{AA272} \end{array}$	Fan Shroud to Radiator Sides.	3/8"x3/4"	6	
1614R	AA299	On Fuel Tank Rear Support to Governor Case.	1/2"x1-1/2"	2	
1614R	AA348	Exhaust Pipe Flange to Manifold	3/8"x1"	4	
D595	AA348	Tool Box to Front End.		2	
1613R	AA376	Tool Box to Front End Bolts.	5/16''x7/8''	2	
1623R	AA399	In Fuel Tank Strap Front Wheel Scraper to Double Knuckle	3/8''X1-1/4''	2	
1623R	AA467	R. H. Fender to Pedestal	$1/2'' \times 1 - 3/4''$	2	
1623R	AA468	L. H. Fender to Pedestal.	1/2"x1-3/4"	4	
1622R	AA587	Manifold to Exhaust Pipe	1/2"X1-3/4"	4	
1614R	AA591	Platform Support to Fender Braces, R. H.	3/8"x1"	$\begin{vmatrix} 2\\2 \end{vmatrix}$	
1614R	AA592	Platform Support to Fender Braces, L. H	3/8"x1"		
1613R	AA599	In Fuel Tank Strap	3/8''x1-1/4''	$\frac{2}{2}$	
1636R	AA633	Front Axle Bracket to Front End.	5/8"x2"	$\frac{4}{4}$	
1615R	AA755	In Front Wheel Yoke	3/8''x3-1/2''	$\frac{4}{2}$	
1614R	AA901	Fender Braces to Platform Support, R. H.	3/8"x1"	$\frac{2}{2}$	
1621R	AA901	R. H. Fender to Platform Support and Cross Angles	1/2"x1-1/4"	$\frac{2}{7}$	
1614R	AA902	Fender Braces to Platform Support, L. H.	3/8''x1''	2	
1621R	AA902	L. H. Fender to Platform Support and Cross Angles	1/2''x1-1/4''	$\frac{7}{7}$	
1614R	AA1021	Fender Braces to Platform Support, R. H.	3/8"x1"	$\dot{2}$	
1614R	AA1022	Fender Braces to Platform Support, L. H.	3/8"x1"	$\overline{2}$	
1621R	AA1022	L. H. Fender to Platform Support and Cross Angles	1/2''x1-1/4''	5	
1614R	AA1034	Fender Braces to Platform Support, R. H	3/8"x1"	2	
1621R	AA1034	R. H. Fender to Platform Support and Cross Angles	1/2''x1-1/4''	5	
1614R	AA1035	Fender Braces to Platform Support, L. H.	3/8"x1"	2	
$1621 m R \ 1620 m R$	AA1035	L. H. Fender to Platform Supports and Cross Angles	1/2''x1-1/4''	5	
1620R 1620R	B490R B491R	In Power Lift Pedals	3/8''x1-1/2''	2	
A324	D349	In Power Lift Pedals.	3/8"x1-1/2"	2	
D544	D1524		3/4"x4"	1	
DOTE	D1024	From wheel Guide Band to wheel	1/2′′x1′′	16	• • • •
		MACHINE BOLTS WITH HEX. NUTS	•		
1930R	A389	Steering Shaft Rear Support to Cover	1/2"x2-1/4"	1	
1892R	A646R	Power Lift Control Lever	5/16"x1-1/4"	-	
1935R	A943	Steering Shaft Rear Support to Clutch Lever	, ,	-	
		Bracket	1/2"x3-1/2"	1 1	
1620R	A1427R	In Power Lift Pedals	3/8''x1-1/2''	2	
1939R	AA249	Steering Shaft Bearing to Support.	1/2'' x 5''	1	
A821	AA299	Exhaust Pipe Flange to Manifold.	1/2''x1-1/4''		
A1108	AA724	Wheel Weight to Wheel	3/4''x3-3/4''	2	
1893R 1938R	AA1105 AB214	On Power Lift Control Lever. Steering Shaft Bearing to Steering Shaft Bearing	5/16''x1-1/2''	1	
		Bracket	1/2''x4-1/2''	1 1	
1932R	B389_	Steering Shaft Rear Support to Cover	1/2''x2- $3/4''$	$ \hat{2} $	
1930R	C264R	Scraper Blade Holder to Bracket	1/2''x2-1/4''	$\overline{4}$	
1932R	C264R	In Power Lift Pedals	3/8"x1-1/2"	$ \tilde{2} $	
D1767	D1766R	In Scraper Blade Holder, Rear Wheel Extension	, ,		
1620R	1428R		1/2''x2-3/4''	4	
	1144011	Dieering Worm Clamb	1/2"x3"	1 1	

Orde <b>r</b> Part Number	For Attaching	NAME AND DESCRIPTION	Size	Quan- tity Used	Plate No.
A734 D595 A326 A329 C981 A327 D616 D888 A1133 1971 R A327	A52R A192 A211 A618 AA246 AA381 AA605 AA632 AA756 AD984 AD1470	MACHINE BOLTS WITHOUT NUTS Sides and Rear Strap to Radiator Top Tank. In Radiator Straps In Drawbar Swivel to Clevis. Seat Spring. In Flywheel. Pedestal to Front End Drawbar to Drawbar Front Support Front End to Pedestal (AW only). Front End to Pedestal. Wheel Weight to Wheel Wheel Weight to Wheel	5/16"x7/8" 3/4"x2-1/4" 5/8"x8" 3/4"x5" 3/4"x4-3/4" 3/4"x2-3/4" 3/4"x5-1/2" 3/4"x6-3/4" 3/4"x6-3/4"	12 18 1 1 2 4 1 4 4 2 2	
A330 2394R A1053 2392R 2392R A1053 A	A257 A470 A963 A969 A996 A997 A997 A1359 AA431 AA591 AA592 AA595 AA596 AA595 AA596 AA596 AA596 AA596 AA596 AA596 AA596 AA596 AA5987 AA1021 AA1022 AA1034 AA1035 AB689 AB689 AB689 AB689 B465R C1400 C1401	STOVE BOLTS—ROUND HEAD—SQUARE NUTS  In Steering Gear Housing Cover.  Spark Plug Cable Clamp to Conduit Shield.  In L. H. Fender Side Sheet to L. H. Dust Shield.  Brake Dust Guard to Left Dust Shield.  Brake Dust Guard to Left Fender Side Sheet.  R. H. Fender Brace to R. H. Fender Crown Sheet.  In L. H. Fender Side Sheet to L. H. Fender Brace.  L. H. Fender Brace to L. H. Fender Crown Sheet.  L. H. Fender Side Sheet to L. H. Dust Shield.  Radiator Curtain Guard to Radiator Side.  R. H. Fender Side Sheet to Platform Support.  L. H. Fender Side Sheet to Platform Support.  R. H. Dust Shield to R. H. Dust Shield.  R. H. Fender Side Sheet to R. H. Dust Shield.  R. H. Fender Side Sheet to Platform Support.  L. H. Fender Side Sheet to Platform Support.  R. H. Fender Side Sheet to Platform Support.  L. H. Fender Side Sheet to Platform Support.  R. H. Fender Side Sheet to Platform Support.  R. H. Fender Side Sheet to Platform Support.  Spark Plug Cable Clamp to Conduit.  Tool Box Assembly to L. H. Fender Side Sheet.  Tool Box Assembly to L. H. Fender Side Sheet.  Tool Box Cover.  In Dust Cover.	5/16"x1/2" 1/4"x20x1-1/4" 5/16"x3/4" 1/4"x5/8" 5/16"x3/4"	$\begin{matrix} 6 & 1 & 4 & 2 & 1 & 3 & 1 & 3 & 4 & 4 & 2 & 5 & 5 & 2 & 2 & 1 & 5 & 1 & 1 & 2 & 2 & 3 & 2 & 2 & 2 & 3 & 2 & 1 & 2 & 2 & 2 & 3 & 2 & 1 & 2 & 2 & 2 & 2 & 3 & 2 & 1 & 2 & 2 & 2 & 2 & 3 & 2 & 1 & 2 & 2 & 2 & 2 & 3 & 2 & 1 & 2 & 2 & 2 & 2 & 3 & 2 & 1 & 2 & 2 & 2 & 2 & 3 & 2 & 1 & 2 & 2 & 2 & 2 & 3 & 2 & 1 & 2 & 2 & 2 & 2 & 2 & 2 & 2 & 2$	
1494R 1493R 1492R 1506R 1512R 1512R 1512R 1514R 1494R 1494R 1494R 1513R 1515R 1492R 1512R 1512R 1512R 1512R 1512R 1512R 1512R 1512R 1512R 1512R 1512R 1512R 1512R 1512R	A36R A42R A58R A60R A69R A89R A183 A546R A556R A6574 A684R A842 A871 A887 A909 A909R A929R A942R A937R A951 A1003R A1036R A1036R	Manifold. Governor Arm, Set Screw. Throttle Lever Stop. On Seat Support Body. Overdrive Right Bearing Cover. Brake Lever Pedals. Brake Lever Pedals. Clutch Operating Rod. Countershaft Right Bearing Housing to Case. First Reduction Gear Cover. Pump Body to Housing Studs. On Cast Lug Bolt. On Radius Rod Pivot Stud. On Throttle Lever Stop Screw. On Front Axle U-Bolt. On Clutch Operating Rod. First Reduction Gear Cover Stud. On Seat Support Body Stud. On Steering Gear Housing Stud. On Steering Gear Housing Stud. On Front Wheel Bolts. On Front Wheel Bolts. On Front Wheel Bolt (AA847) On Manifold Studs. On Governor Arm Set Screw. On Brake Lever Shaft (Left).	3/8" 5/16" 1/2" 3/8" 5/8" 5/8" 9/16" 7/16" 7/16" 7/16" 5/8" 5/8" 9/16" 5/8" 1/2" 5/8" 5/8" 1/2" 5/8" 5/8" 3/8"	4 1 2 4 2 2 2 2 1 4 1 1 1 2 2 3 2 4 4 4 4 4 1 1 2 2 4 4 4 4 4 4 4 4 4 4	

Order Part Number	For Attaching	NAME AND DESCRIPTION	Size	Quan- tity Used	Pla No
		HEXAGON NUTS—Continued			
512R	A1055R	On Brake Lever Shaft (Right)	5/8"	1	l
193R	A1056	On Brake Operating Rod	1 3 /8"	Î	
512R	m A1084R	On Cap Screw, in Scraper Bracket	5/8′′	$\tilde{2}$	
512R	A1085R	On Cap Screw, in Scraper Bracket.	5/8"	$\bar{2}$	
516R	A1101	On Front Axle Lock Bolt	1"	$\bar{2}$	
192R	A1189	On Speed Control Rod to End.	5/16''	1	
193R	A1225	Cable Clip to Hood Bolt	3/8′′	3	
1133 512R	A1228	On Generator Shaft	5/16"	1	
512R 512R	${f A1266} \ {f A1363R}$	Scraper Blade Holder Set Screw	5/8"	2	
506R	A1452	On Brake Shoe Carrier to Rear Axle Housing Screws		12	
506R	AA229	Power Lift Valve Housing to Power Lift Stud	1/2"	1	
506R	AA235	Tappet Lever CoverPulley Brake Adjusting Set Screw Nut	1/2'' 1/2''	2	
512R	AA242	Left Main Bearing to Case.	5/8"	1	
13R	AA246	Flywheel Bolts.	3/4"	$\frac{1}{2}$	
12R	AA296	Front End to Cylinder	5/8"	4	• •
13R	AA381	Pedestal Front End Bolts.	3/4''	4	
13R	AA381	Pedestal to Front End Stud.	3/4"	1	
12R	AA436	Cylinder Flange to Case	5/8"	6	
12R	AA437	Cylinder Flange to Case	5/8"	6	
07R	AA464	On Cylinder Head Stud.	5/8"	9	
13R	AA483	On Drive Wheel Support to Road Band Support	3/4''	6	
94R	AA498	Power Lift Pump Body	7/16''	9	
16R	AA569	On Radius Rod Ends	1"	$\frac{3}{2}$	
12R	AA701	On Set Screw, in Scraper Blade Holder	5/8"	$\frac{1}{2}$	
12R	AA794	On Clutch Lever Pivot Bolt.	5/8"	1	
12R	AA804	On Left Main Bearing Stud	5/8''	Î	
92R	AA827	Rotor Shaft	5/16''	$\bar{2}$	
13R	AA916_	On Rim Clamp Stud.	3/4''	6	
93R	AA1047	On Cam Shaft Gear Stud	3/8′′	1	
06R	AA1050	On Muffler and Spark Arrester Stud	1/2"	4	ļ
12R	AA1054	On Rim Clamp Stud	5/8′′	6	١
12R	AA1062	On Dual Wheel Rim Clamp Stud.	5/8′′	6	
12R 13R	AA1088	On Rim Clamp Stud.	5/8′′	8	
12R	${f B634R}$	On Road Band Support to Drive Wheel Bolts	3/4"	6	
92R	D156	On Demountable Rim Clamp Stud	5/8"	8	
13R	D233	On Tapered Spindle Pin Lock Bolt.	5/16"	2	
18R	D1673R	Spade Lug On Steering Arm Stud	3/4'' 5/8''	1	
18R	D1674R	On Steering Arm Stud.	5/8"	2	
94R	D2606	On Brake Pawl to Hand Lever Screw.	7/16"	2	
12R	$\overline{\mathrm{JD1217}}$	On Drive Wheel Bolts	5/8"	1 10	
1210	021211	On Drive wheel Bolts	0/0	12	
335	A135	HEXAGON NUTS—CASTELLATED	1 /0.11		
336	A191	On Clutch Operating Bolts.	1/2"	3	
336	A256	Main Bearing Bolts	5/8"	4	
104	A938		5/8"	4	
535	A976R	Brake Drum to Differential Shaft.	7/8'' 1''	1	
535	A1048	On Steering Spindle, Upper End (AW).	1"	1 1	
12	A1048	On Spindle Knuckle (AW)	3/4''x41/64''	$\begin{vmatrix} \frac{1}{2} \end{vmatrix}$	
35	AA295	On Steering Spindle, Upper End.	1"	1 1	٠.
535	AA353	Brake Shaft	1"	1	٠.
535	AA503	Countershaft, R. H. and L. H. Ends	1"	$\frac{1}{2}$	
35	AA755	On Steering Spindle	1''	1	
35	AA797	On Overdrive Gear and Shaft	1"	1 1	
535	AA807	On Brake Shaft	$\bar{1}^{\prime\prime}$	Î	
535	AB411	On Front Axle	ī''	î	
		HEX. JAM NUTS			
337	A105	Tappet Lever Adjusting Screw	3/8′′	4	
528	A118	On Throttle Rod to End	1/4''-20	1 1	
20R	A155	Piston Pin Lock Screw.	1/2"	$\begin{vmatrix} 1\\2 \end{vmatrix}$	
528	A181	On Speed Control Rod to End.	$\frac{1}{4}$ ''-20		
20R	A497	Gear Shifter Shaft Set Screw	1/2"	1 1	
20R	A601	On Tappet Lever Stud	1/2''	$\frac{1}{2}$	
85	A892	On Drag Link Rod	$\bar{7}/\bar{8}''$	$\begin{vmatrix} \frac{7}{4} \end{vmatrix}$	
	!	-	•		• •

Order Part Number	For Attaching	NAME AND DESCRIPTION	Size	Quan- tity Used	Plate No.
1521R C985 D528 1517R 1520R	A987R A956 A1188 A1449 B639R	HEX. JAM NUTS—Continued  Steering Gear Shaft Adjusting Set Screw	5/8" 7/8" 1/4"-20 3/8" 1/2"	$egin{array}{c} 1 \\ 2 \\ 1 \\ 1 \\ 1 \end{array}$	
A343 D432 D436 D432 D436 D437 D882 D436 D436 D479 A986 B372 B372 B372 B372 B372 B372 B372 B372	A150 A230 A239 A351 A532 A596 A808 A913 A981 A985 A985 A999 A1000 A1001 A1002 A1079 A1258 A1259 A1260 A1326 A1341 A1342 A1343 A1344 A1418 AA232 AA319 AA354 AA605 AA977 C1573 C2147 D2101	RIVETS—R. I. HEAD  In Differential Bevel Pinion Shaft. Hood Clip Bracket to Fan Shroud. Gear Shift Interlock to Transmission Case Cover. Clutch Dust Cover Spring to Pulley. Hood Clip Bracket to Fan Shroud. Yoke to Shifter, Second Speed (Underdrive). Support to Road Band. Gear Shift Interlock to Transmission Cover. In Emergency Brake Band End. In Brake Latch to Pedal. In Brake Pedal (Drilled). Platform Support and Cross Angles. Platform Support to Platform (R. H.). Platform Support to Platform (L. H.). Cross Angle to Platform. Plate to Citrus Fender Front Support Platform Support to Platform (R. H.). Support to Platform (L. H.). Fender Cross Angle to Platform. Platform to Supports and Cross Angles. Platform to Supports and Cross Angles. Platform Support to Platform. Platform Support to Platform (R. H.). Platform Support to Platform (R. H.). Platform Support to Platform (L. H.) Yoke to Underdrive Shifter In Clutch Driving Disk. Brake Latch Support to Platform. Clevis to Drawbar Channel. Clevis to Drawbar Channel Clevis to Drawbar Support In Tongue to Drawbar. In Brake Band. Hood Clips to Hood. In Road Band to Support. Baffle to Radiator Cap.	3/8"x1" 1/4"x1/2" 1/4"x1/2" 3/8"x1-1/2" 1/2"x1-1/2" 3/8"x1-1/8" 3/16"x5/8" 1/4"x3/4" 5/16"x1" 1/4"x3/4" 1/2"x1-7/8" 1/2"x1-7/8" 1/4"x3/4" 1/2"x1-7/8" 1/2"x1-7/8" 1/2"x1-7/8" 1/2"x1-7/8" 1/2"x1-7/8" 1/2"x1-7/8" 1/2"x1-1/2"	3 2 2 2 12 2 3 2 2 14 4 4 6 3 4 4 4 6 6 14 4 2 1 4 2 2 4 2 1 2 2 3 8 12 2 2 1	
D2309 D1520 D1592 D1520 D1520 D1520 D1592 D2593 D1592	A441 A442 A443 A982 A1013 A1014 A1368 D1932	RIVETS—BRASS Facing to Brake Shoe	9/64"x5/16" 9/64"x5/16" 9/64"x5/16" 9/64"x5/16" 9/64"x5/16" 3/16"x5/8"	8 4 3 10 4 4 16 6	
A488	A274	Tappet Lever Oil Trough to Tappet Lever Cover	8 lbs.	4	
D1416	A1375	RIVETS—C. S. HEAD  Latch Plate to Brake Shaft Bracket	3/8"x1-1/4"	2	

#### LOCK WASHERS

#### COTTER KEYS

Size	No.	Length			Diameter		
3/64''	C1320	Length	3/32''	1/8′′	3/16"	1/4"	3/8"
3/16"	D603	1/2"	1730R				
1/4′′	1729R	5/8"		1732R			
$5/16^{\prime\prime}$	1721R						
3/8"	1722R	3/4′′		1733R	D339		
7/16''	1723R	1′′	1731R	1735R	1741R		
$1/2^{\prime\prime}$	1724R	1-1/4′′			1742R		
5/8"	1726R						
3/4′′	1728R	1-1/2′′		1737R	1743R	1745R	
7/8′′	1881R	2''		1738R	2215R	1748R	
1''	1882R	3-1/2′′					

### CASTINGS SOLD ONLY AS ASSEMBLIES FOR MODELS A, AN, AW, AR, AO, AND AI TRACTORS

Casting Number	NAME AND DESCRIPTION	Order Part Number	Page No.	Plate No.
A10R	Differential, Complete	A A 345	16	
A10R	Differential, Complete	AA559	16	
A10R	Differential Gear with Shaft	AA331	$\tilde{16}$	12
A10R	Differential Gear with Shaft	AA661	16	$\frac{12}{12}$
A12R	Gear with Spider, First Reduction.	AA217	14	11
A17R	Belt Pulley with Sleeve Gear and Bushing.	AA231	12	10
A19R	Disk, Clutch Driving, with Rivet	AA232	13	10
A22R	Housing, R. H. Main Bearing with Cap	AA239	5	10
A23R	Housing, L. H. Main Bearing with Cap	AA242	5	
A29R	Flywheel with Bolts and Driving Pin.	AA246	5	1
A30R	Gear, Cam Shaft with Stud and Nut.	AA1047		1
A31R	Housing with Cup, L. H. Cam Shaft Bearing		6	2
A53R	Upper Water Pipe and Fan Support.	AA227	6	2
A54R	Cylinder with Upper Water Pipe and Fan Support	AA253	11	8
A57R	Posing Stoping Short Pos	AA436	6	
A68R	Bearing, Steering Shaft, Rear Cover with Oil Trough, Tappet Lever.	AA249	22	4
A72R	Cover Transmission	AA229	7	2
A79R	Cover, Transmission	AA286	5	1
A85R	Brake with Lining, Pulley	AA235	13	10
A102	Spacer, Flywheel with Cork Washer.	AA244	5	1
A107	Crankshaft with Gear and Inner Race	AA237	5	1
A489R	Connecting Rod, Complete	AA463	5	1
A508R	Pedestal with Stud and Stop Pin	AA381	13	27
	Housing with Bushing, Brake.	AA352	19	22
A570R	Cover, Rear Axle Housing with Filler Plug.	AA504	16	13
A587R	Cylinder Head with Valve Guides	AA464	6	2
A587R	Cylinder Head with Valves	AA465	6	<b>.</b>
A594R	Gear, Shift Fork	AA371	13	10
A595R	Shifter, Overdrive, with Yoke	AA792	14	11
A595R	Shifter, Overdrive, with Shaft and Yoke	AA757	13	10
A636R	Valve Housing with Guide and Plug.	AA404	30	38
A732R	Cylinder with Studs	AA437	6	2
A732R	Cylinder with Pistons and Gaskets	AA535	6	
A733R	Upper Water Pipe and Fan Support	AA435	11	8
A824R	Cover, Transmission Case	AA508	5	1
A828R	Rear Axle Housing with Studs	AA509	16	$1\overline{3}$
${ m A830R}$	Power Lift Housing with Oil Seal Bearing, P.L. 100–456	AA401	30	38
	P.L. 457-	AA488	31	38
A845R	Pipe, Upper Water, Complete	AA525	11	8
${f A845R}$	Upper water Pipe	AA565	11	8
A910R	Gear Shifter, Low and Reverse	AA553	$\overline{13}$	10
A911R	Shifter, Overdrive, with Yoke	AA793	14	11
A911R	Shifter, Overdrive, with Yoke and Shifter Shaft	AA758	13-14	10
A911R	Shifter, Underdrive, with Yoke	AA1124	14	11
A912R	Cover, Transmission Case with Gear Shift Interlock	AA823	5	1
A920R	Cover, Transmission Case with Gear Shift Interlock Case, Transmission, Main	AA618	5	
A921R	Housing with Cups and Oil Seal, Rear Axle	AA616	16	14
	2 2	1111010	10	7.7

## CASTINGS SOLD ONLY AS ASSEMBLIES FOR MODELS A, AN, AW, AR, AO, AND AI TRACTORS (Continued)

Casting Number	NAME AND DESCRIPTION	Order Part Number	Page No.	Pla No
A959R	Pipe and Elbow Inlet, Carburetor	AA579	28	34
A972R	Housing, Brake, with Lever Shaft	AA582	18	21
A984R	Pedal with Latch, Brake.	AA586	18-19	$\bar{21}$
A1006R	Exhaust Pipe with Flange.	AA587	7	- 3
11006R 11047R	Pedestal, with Bushing Stop Pin and Bearing Cups.	AA632	21	27
	Pivot Bracket, Front Axle with Bushing.	AA633	20	$\frac{21}{23}$
A1050R	Elbow with Studs, Muffler Inlet	AA702	7	40
A1066R	Elbow With Study, Muller Inlet.	AA729	20	23
A1100R	Housing, Front Axle with Pivot Pin.	AA741		
A1123R	Cover, Transmission Case with Gear Shift Interlock		5	$\frac{1}{27}$
A1128R	Pedestal with Stop Pin	AA756	22	2.0
A1141R	Case, Transmission, Main	AA843	5	;
A1146R	Housing, L. H. Main Bearing with Cap	AA804	5	1
A1161R	Brake Housing with Bushing and Oiler	AA1079	19	22
A1170R	Case, Governor, with Lever Shaft Bushing	AA813	7	3
A1198	Head with Stud, Radiator Filler Cap	AA796	11	8
A1198	Radiator Cap, Complete	AA795	11	8
A1272R	Wheel. Solid Cast. Rear. Low Pressure Rubber Tires	AA1087	17	19
A1272R	Wheel, Solid Cast, Rear with Demountable Rim, Low Pressure Rubber			
	Tires	AA933	17	18
A1277R	Cover with Bushing, Oil Filter Head	AA934	9	5
A1282R	Drive Wheel with Studs and Nuts	AA1088	17	19
A1289R	Knee, Front Axle, Complete	AA730	20	23
A1308R	Housing, Rear Axle with Bearing Cups and Oil Seals	AA1075	16	14
A1318R	Housing, Brake, with Pedal Pivot and Bearing Cup	AA976	19	21
A1324R	Drive Wheel with Studs and Nuts	AA1078	17	19
A1367R	Brake Shoe with Facing	AA1043	20	22
A1370R	Bracket, Left Brake Shaft, with Latch Plate	AA1046	20	22
A1378R	Drive Wheel with Studs and Nuts	AA1051	$\overline{17}$	20
A1381R	Dual Drive Wheel with Studs and Nuts	AA1052	17	$\bar{20}$
A1386R	Muffler, Complete	AA1050	7	$\ddot{3}$
A1387R	Muffler, Complete.	AA1050	7	3
A1417R	Shifter, Second Speed Gear with Yoke (Underdrive)	AA1123	13	10
A1425R	Power Lift Control Lever	AA1105	31	38
	Power Lift Cam Follower Assembly.	AA1104	31	38
A1426R	Valve Housing with Guide, Power Lift.	AA1103	31	38
A1430R A1442R	Housing, Power Lift, with Pump Shaft Bushing, Oil Seal Bearing and	AAIIU	31	90
A1442K		AA1111	31	38
DOAD	Pump Follower Gear Pin	AB214	$\frac{31}{22}$	4
836R	Bearing with Bushing, Steering Shaft, Upper			9
B290R	Housing, Front Fan Bearing with Support Tube	AA564	12	9
B290R	Housing, Front Fan Bearing with Support Tube	AA818	12	
B290R	Housing, Fan Bearing, with Support Tube	AA524	12	8
B290R	Housing, Fan Bearing, with Support Tube	AA817	12	9
C167R	Hub Cap with Oil Fitting, Front Wheel	AC119	21	25
C334R	Front Wheel with Bolts (Disk Type)	AC847	21	25
C391R	Front Wheel Hub with Races (Disk Type)	AC513	21	25
D1879	Front Wheel Knuckle with Bushing and Studs	AA612	20	23

### REPAIR PARTS FOR MODELS A, AN, AW, AR, AO, AND AI TRACTORS TRANSMISSION CASE

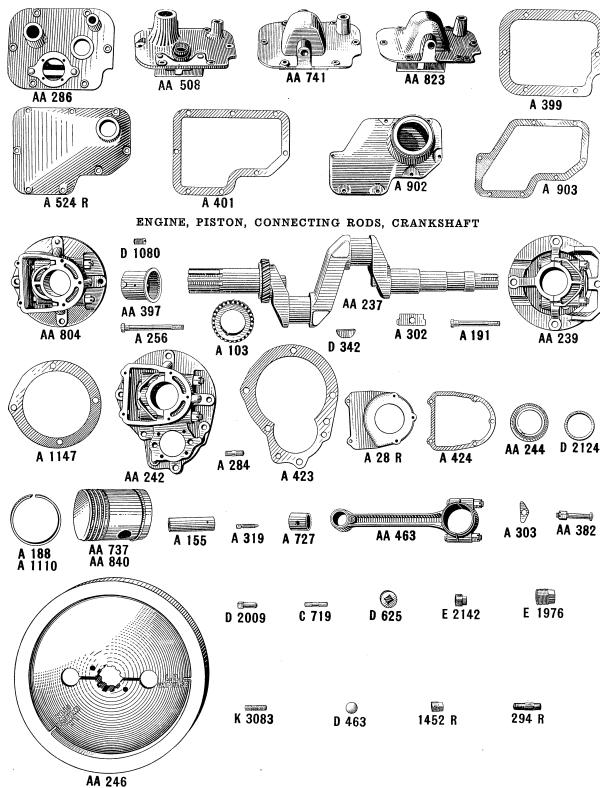
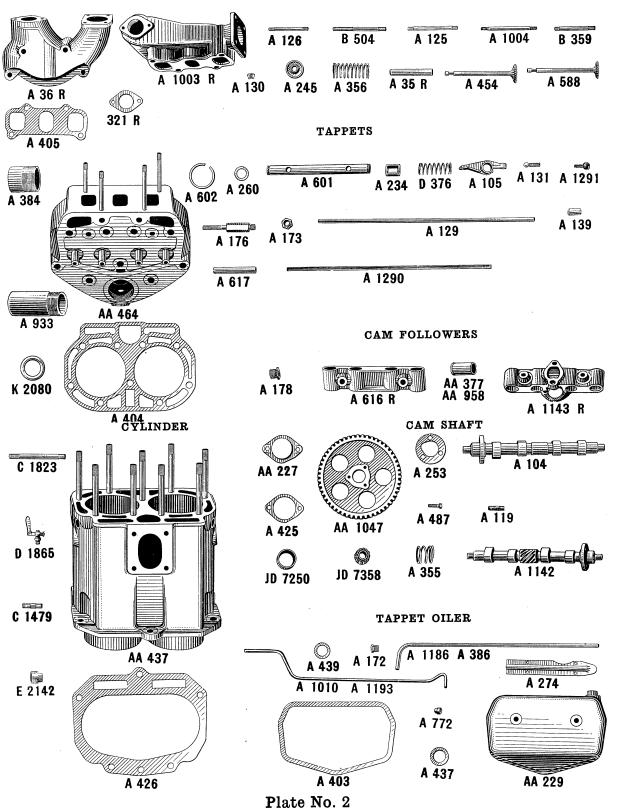
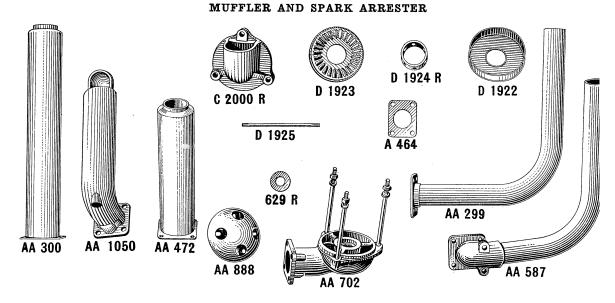


Plate No. 1

## REPAIR PARTS FOR MODELS A, AN, AW, AR, AO, AND AI TRACTORS CYLINDER HEAD, VALVES AND MANIFOLD



### REPAIR PARTS FOR MODELS A, AN, AW, AR, AO, AND AI TRACTORS



#### **GOVERNOR**

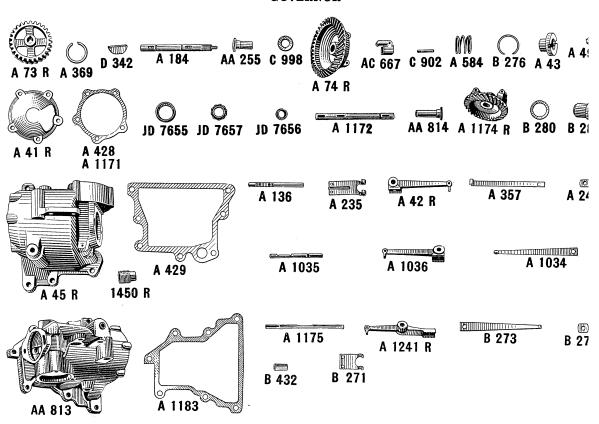
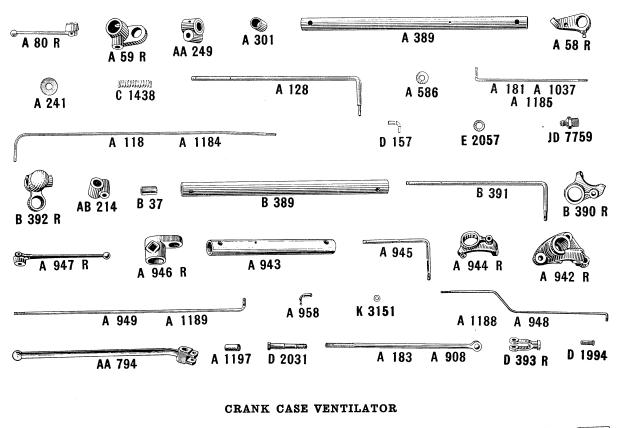
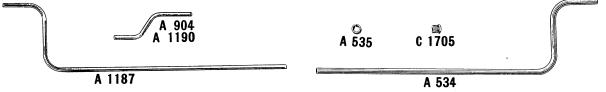


Plate No. 3

# REPAIR PARTS FOR MODELS A, AN, AW, AR, AO, AND AI TRACTORS CONTROLS





#### CRANK CASE BREATHER

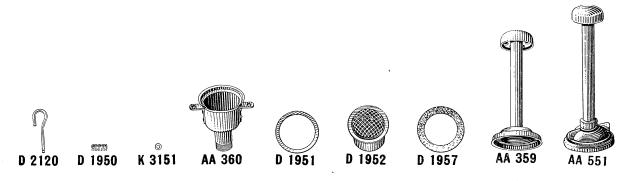


Plate No. 4

## REPAIR PARTS FOR MODELS A, AN, AW, AR, AO, AND AI TRACTORS LUBRICATING SYSTEM AND OIL PUMP

A 177	© D 465	D 453	A 354	A 140			<b>□</b> A 496	A 156
A 25 R	A 422	D 403	(S) A 495 R	M	A 27   88	A 408 A 46 R	© C 1490	<b>S</b> AC 445
B 241 R	B 244	E 2207	နိုင်ခဲ့ B 243	E 245	B 246	B 247	AB 284	B 251
D 241 N		A 1144	B 25	i0 B 25	52 B 2	53 R		- 201

#### OIL FILTER AND INDICATOR

Ø A 179	D 2428	D 2001	A 174			A 516	A	518
D 2427	A 354	A 1280	AA 824	A 1044 R A 1196	AA 670 A 1150 R	A 1278	AA 934	A 1151
B 438	AB 326	B 430	B 439	A 1148 R		1279 R	A 114	9
A 515		1152	AA 357	A 519	A 522	W.I A 523	© A 521	A 520
A 259	AA 28		380 A	B 292 A	1252	D 793	D 794	

#### OIL PIPES AND FITTINGS

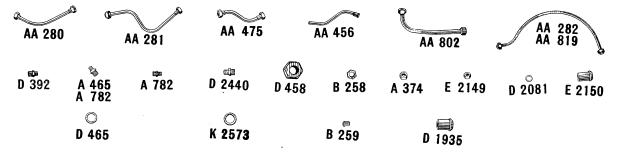


Plate No. 5

# REPAIR PARTS FOR MODELS A, AN, AW, AR, AO, AND AI TRACTORS FUEL SYSTEM

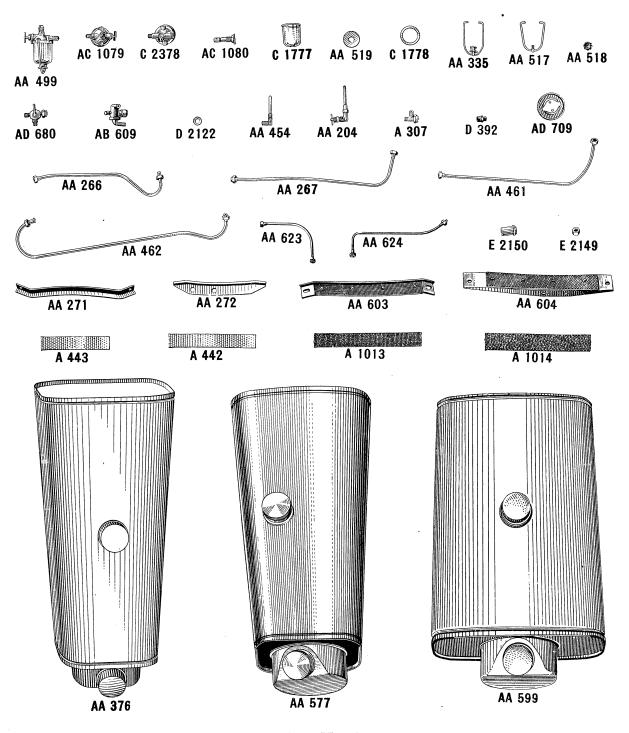


Plate No. 6

## REPAIR PARTS FOR MODELS A, AN, AW, AR, AO, AND AI TRACTORS HOOD

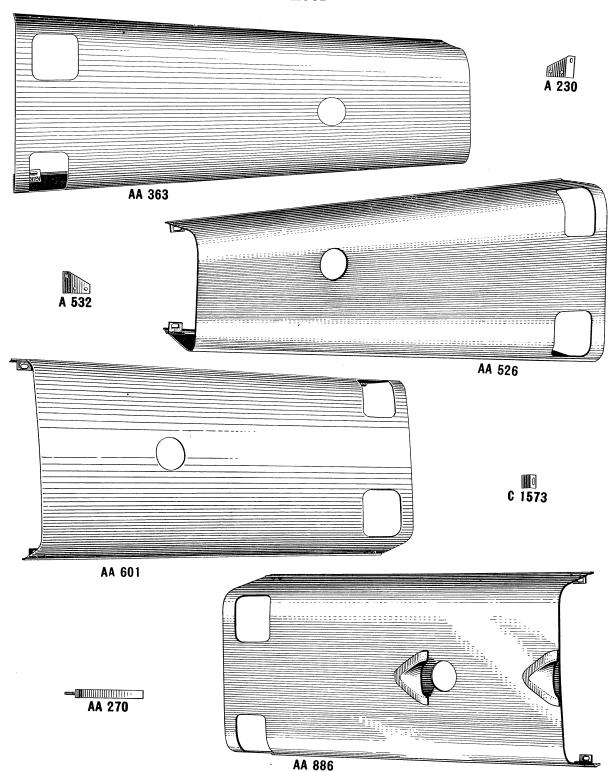


Plate No. 7

## REPAIR PARTS FOR MODELS A, AN, AW, AR, AO, AND AI TRACTORS COOLING SYSTEM


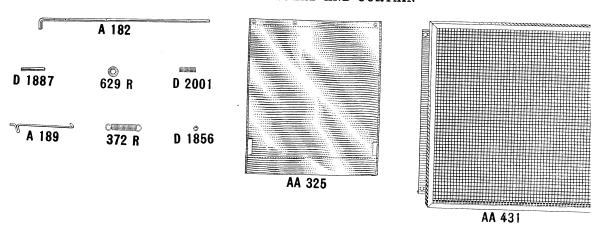


Plate No. 8

## REPAIR PARTS FOR MODELS A, AN, AW, AR, AO, AND AI TRACTORS RADIATOR GUARD AND CURTAIN



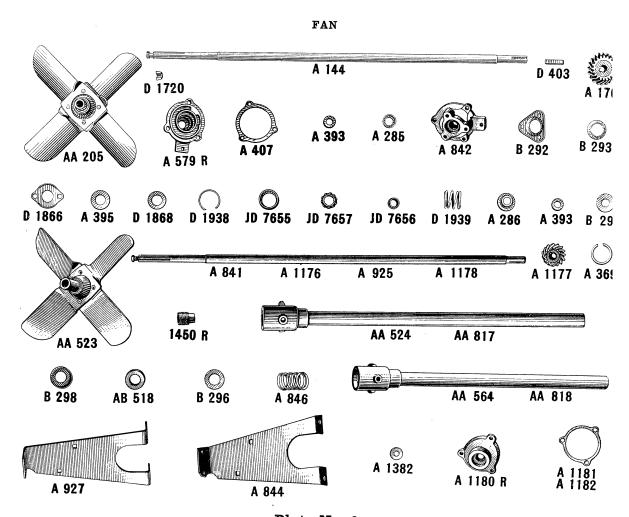
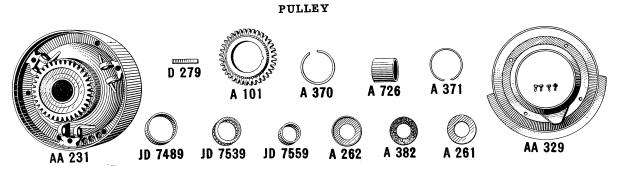
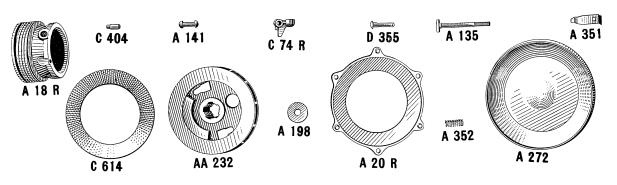


Plate No. 9

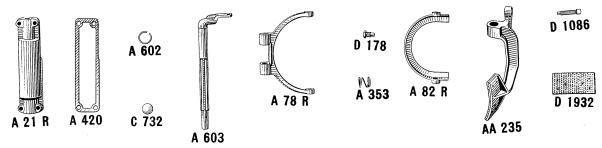
### REPAIR PARTS FOR MODELS A, AN, AW, AR, AO, AND AI TRACTORS



#### CLUTCH PARTS



### CLUTCH FORK BEARING AND PULLEY BRAKE



#### GEAR SHIFT

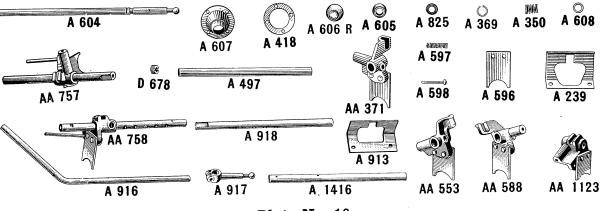
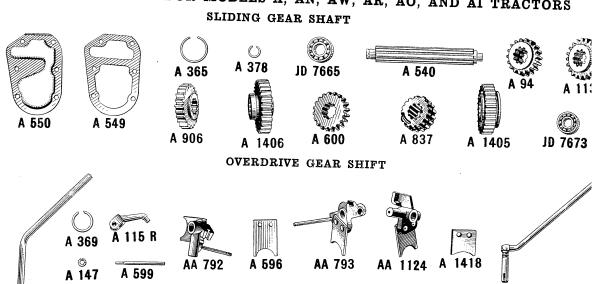


Plate No. 10

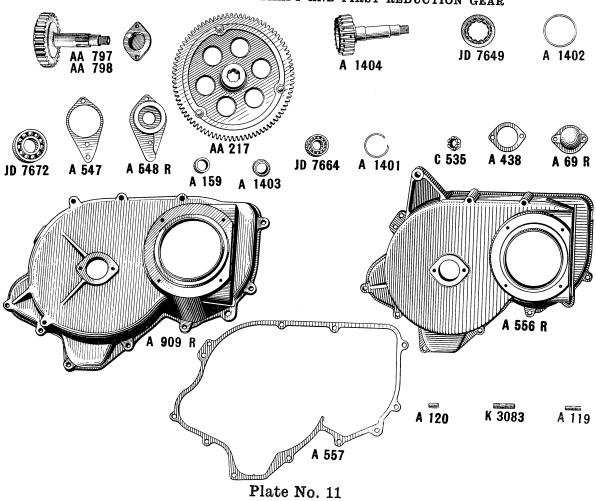
A 142

## REPAIR PARTS FOR MODELS A, AN, AW, AR, AO, AND AI TRACTORS



### OVERDRIVE GEAR AND SHAFT AND FIRST REDUCTION GEAR

AA 556



# REPAIR PARTS FOR MODELS A, AN, AW, AR, AO, AND AI TRACTORS OVERDRIVE IDLER GEAR AND COUNTERSHAFT

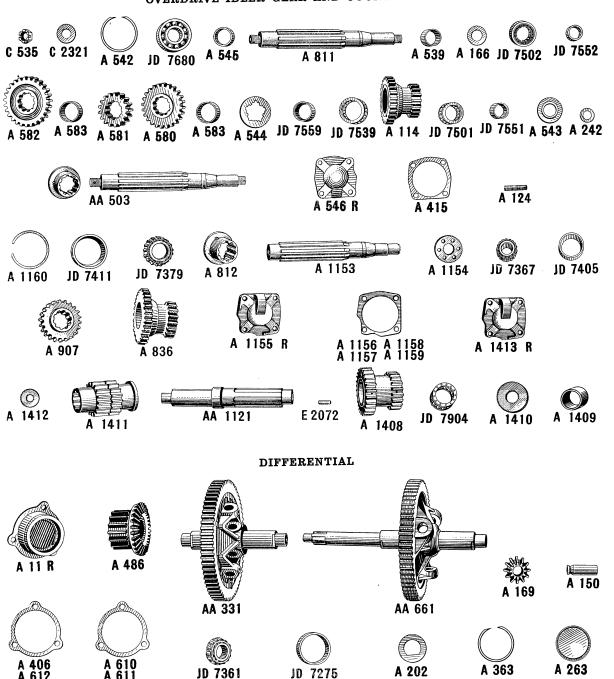


Plate No. 12

# REPAIR PARTS FOR MODELS A, AN, AW, AR, AO, AND AI TRACTORS FINAL DRIVE

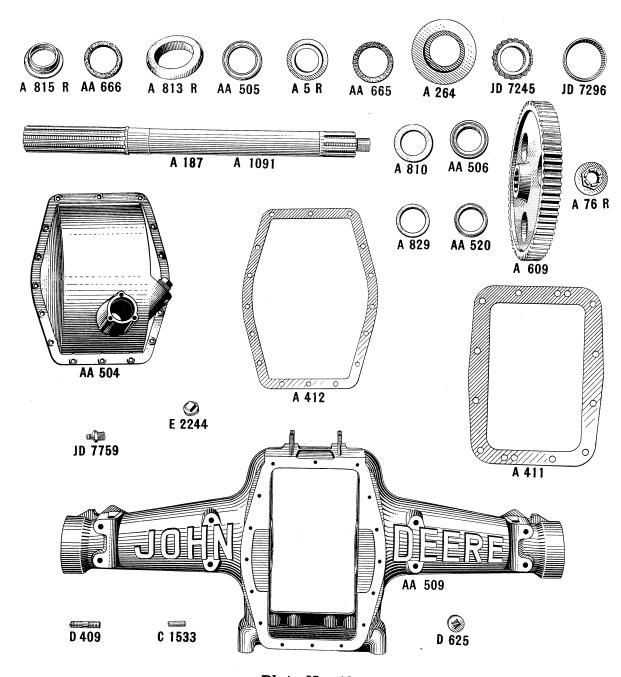
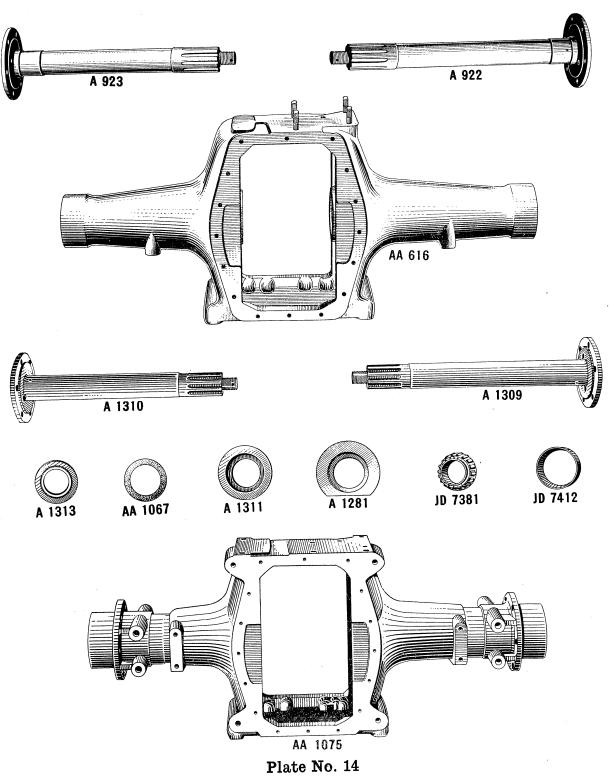


Plate No. 13

## REPAIR PARTS FOR MODELS A, AN, AW, AR, AO, AND AI TRACTORS FINAL DRIVE—Continued



# REPAIR PARTS FOR MODELS A, AN, AW, AR, AO, AND AI TRACTORS REAR WHEELS AND WHEEL EQUIPMENT

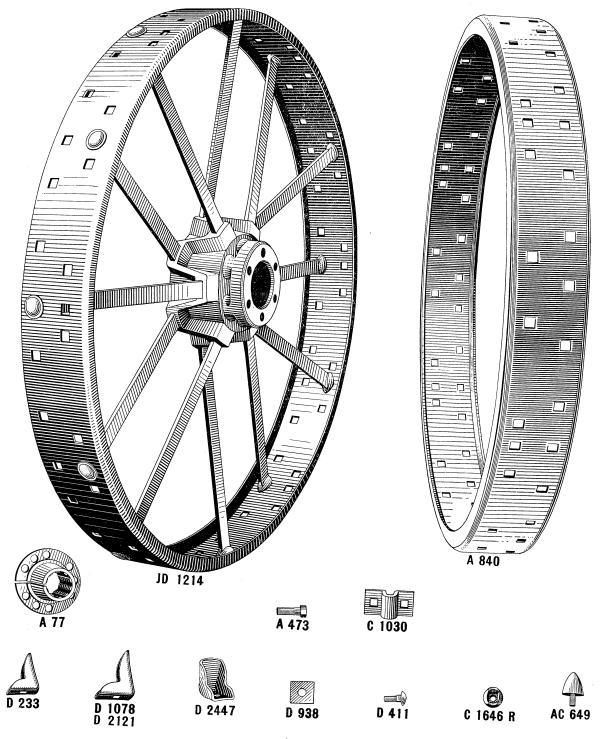


Plate No. 15

## REPAIR PARTS FOR MODELS A, AN, AW, AR, AO, AND AI TRACTORS REAR WHEELS AND WHEEL EQUIPMENT—Continued



Plate No. 16

## REPAIR PARTS FOR MODELS A, AN, AW, AR, AO, AND AI TRACTORS REAR WHEELS AND WHEEL EQUIPMENT—Continued

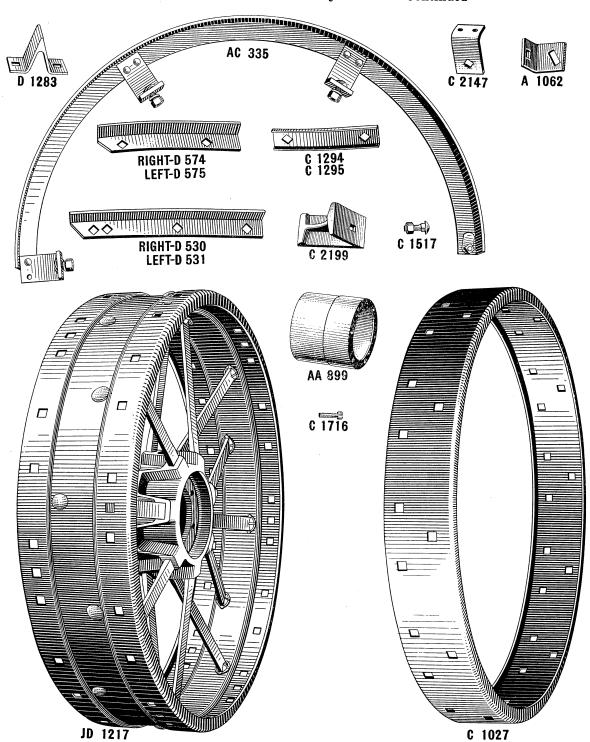


Plate No. 17

# REPAIR PARTS FOR MODELS A, AN, AW, AR, AO, AND AI TRACTORS REAR WHEELS AND WHEEL EQUIPMENT—Continued




Plate No. 18

# REPAIR PARTS FOR MODELS A, AN, AW, AR, AO, AND AI TRACTORS REAR WHEELS AND WHEEL EQUIPMENT—Continued


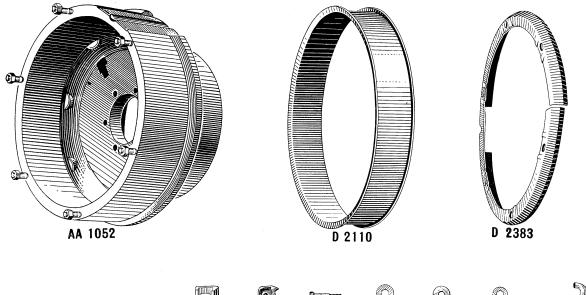


Plate No. 19

# REPAIR PARTS FOR MODELS A, AN, AW, AR, AO, AND AI TRACTORS REAR WHEELS AND WHEEL EQUIPMENT—Continued



C 719 C 1479 D 409 D 2526 R B 634 R A 1325 C 744 D 2186 D 2629 D 2184

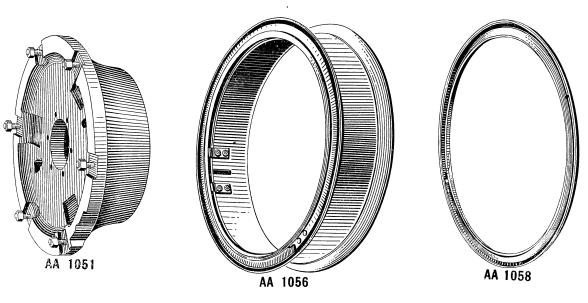


Plate No. 20

## REPAIR PARTS FOR MODELS A, AN, AW, AR, AO, AND AI TRACTORS

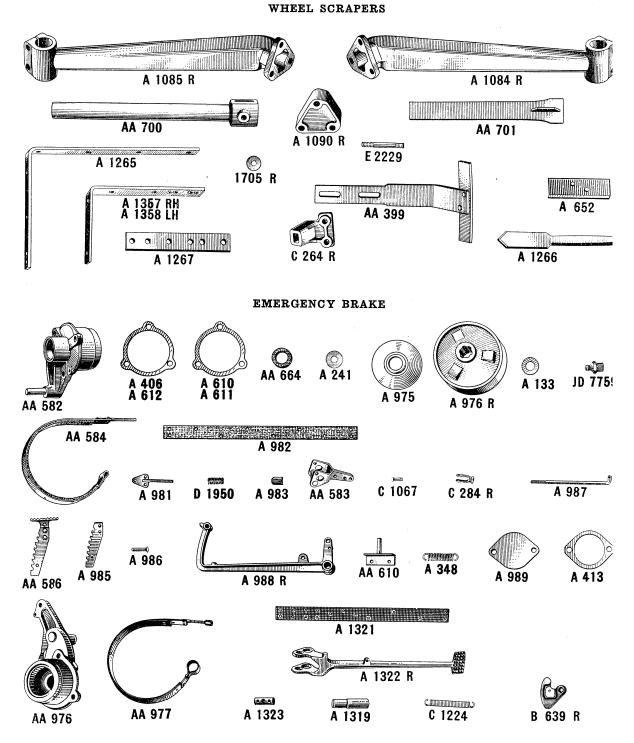


Plate No. 21

## REPAIR PARTS FOR MODELS A, AN, AW, AR, AO, AND AI TRACTORS DIFFERENTIAL BRAKES

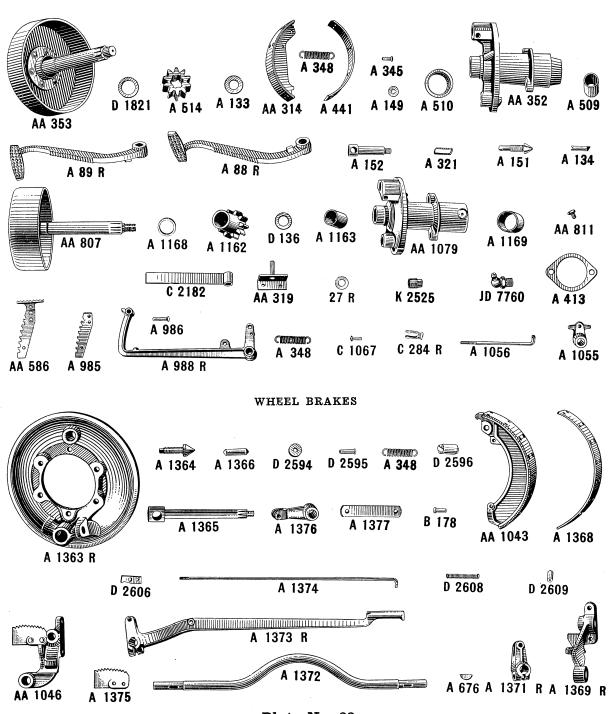


Plate No. 22

## REPAIR PARTS FOR MODELS A, AN, AW, AR, AO, AND AI TRACTORS FRONT AXLE AND FRONT END SUPPORT

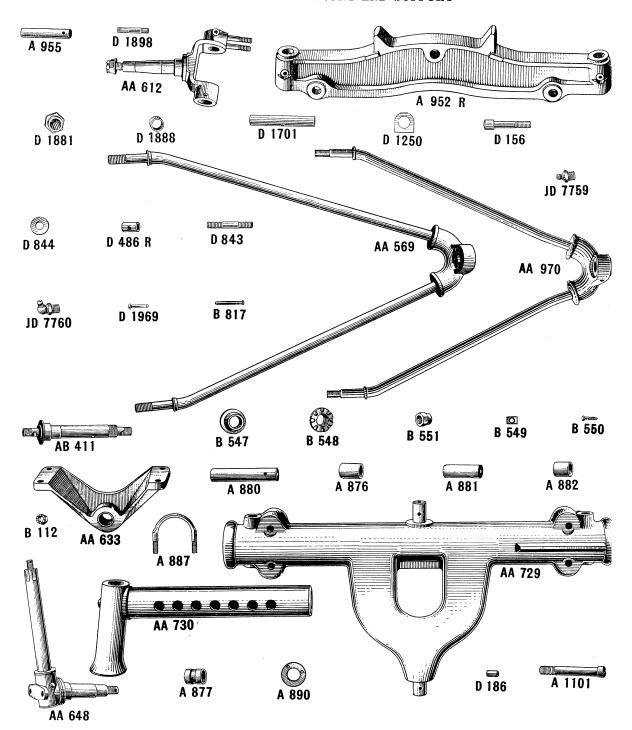


Plate No. 23

## REPAIR PARTS FOR MODELS A, AN, AW, AR, AO, AND AI TRACTORS FRONT AXLE AND FRONT END SUPPORT—Continued

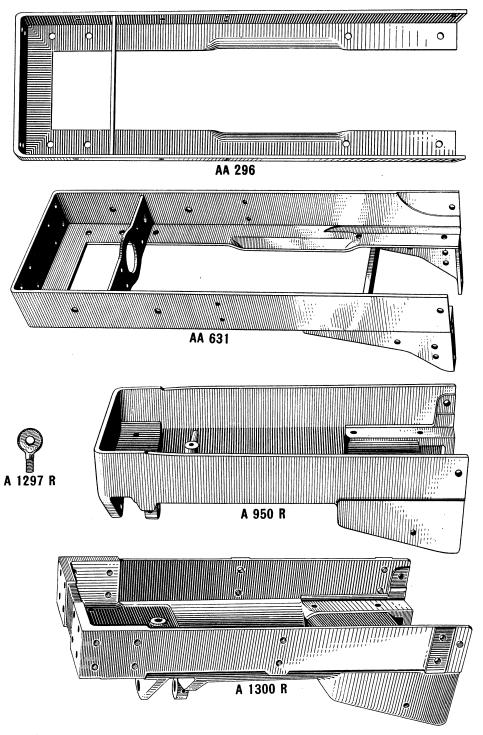
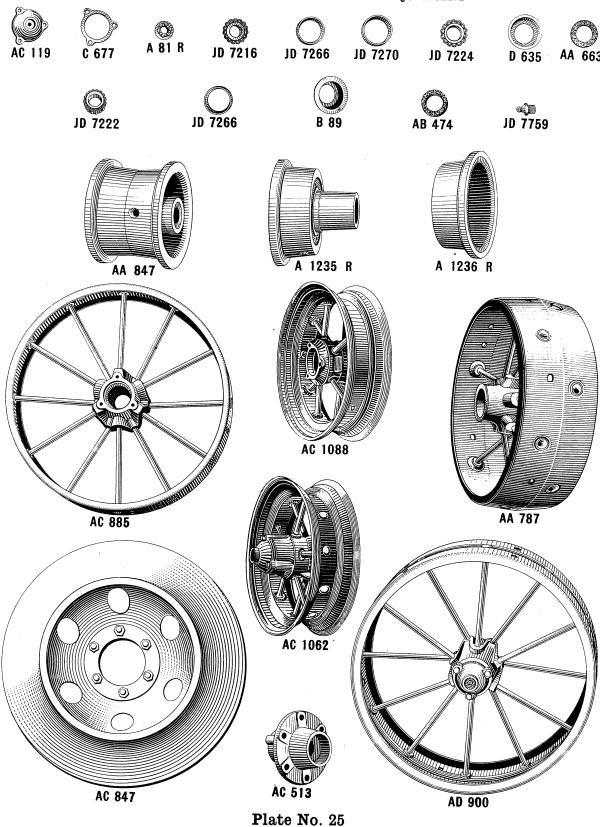
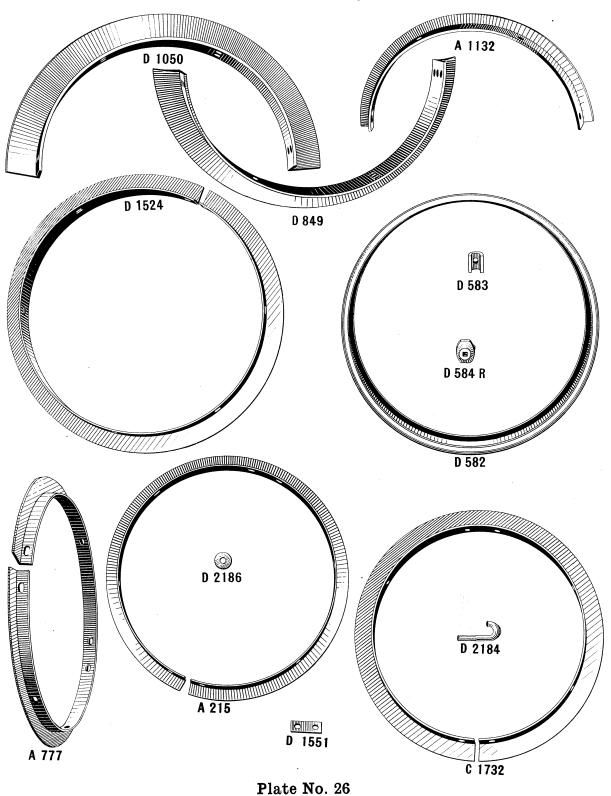


Plate No. 24


## REPAIR PARTS FOR MODELS A, AN, AW, AR, AO, AND AI TRACTORS FRONT WHEELS AND FRONT WHEEL EQUIPMENT



## REPAIR PARTS FOR MODELS A, AN, AW, AR, AO, AND AI TRACTORS FRONT WHEELS AND FRONT WHEEL EQUIPMENT—Continued



## REPAIR PARTS FOR MODELS A, AN, AW, AR, AO, AND AI TRACTORS PEDESTAL



## REPAIR PARTS FOR MODELS A, AN, AW, AR, AO, AND AI TRACTORS STEERING PARTS

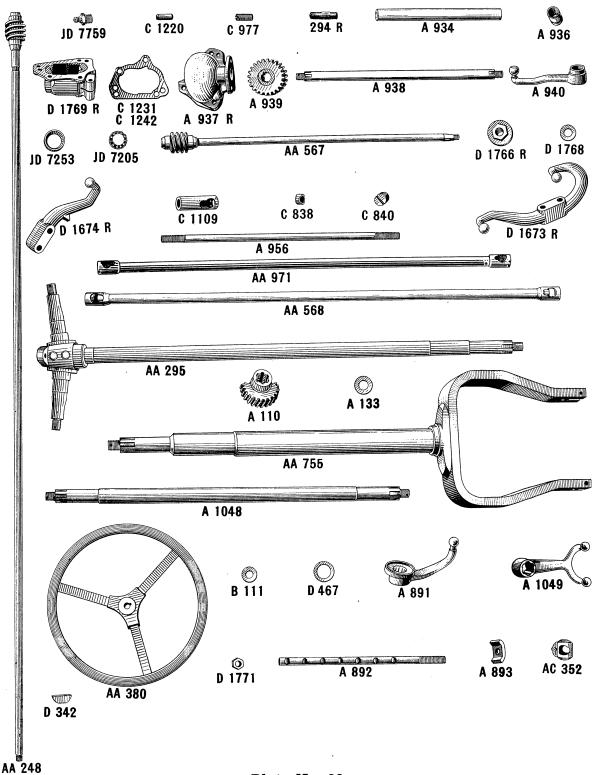
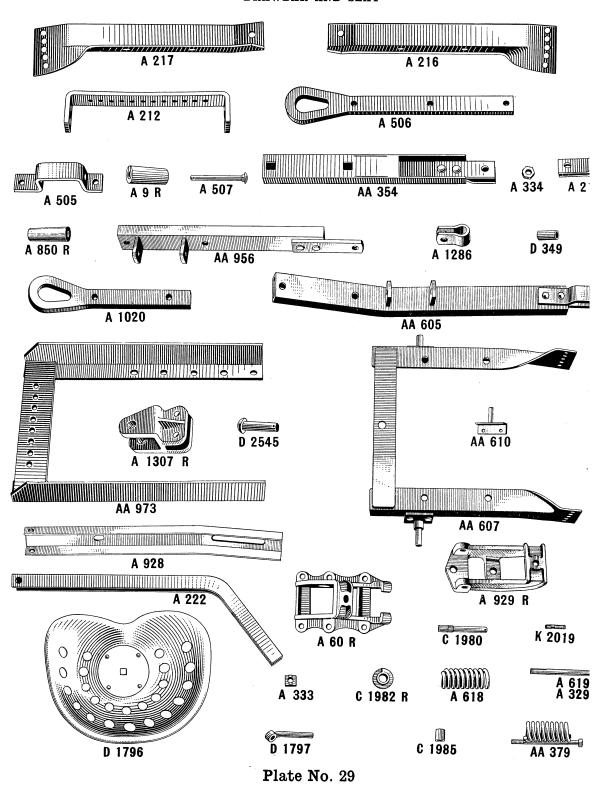


Plate No. 28

## REPAIR PARTS FOR MODELS A, AN, AW, AR, AO, AND AI TRACTORS DRAWBAR AND SEAT



### REPAIR PARTS FOR MODELS A, AN, AW, AR, AO, AND AI TRACTORS SEAT AND PLATFORM

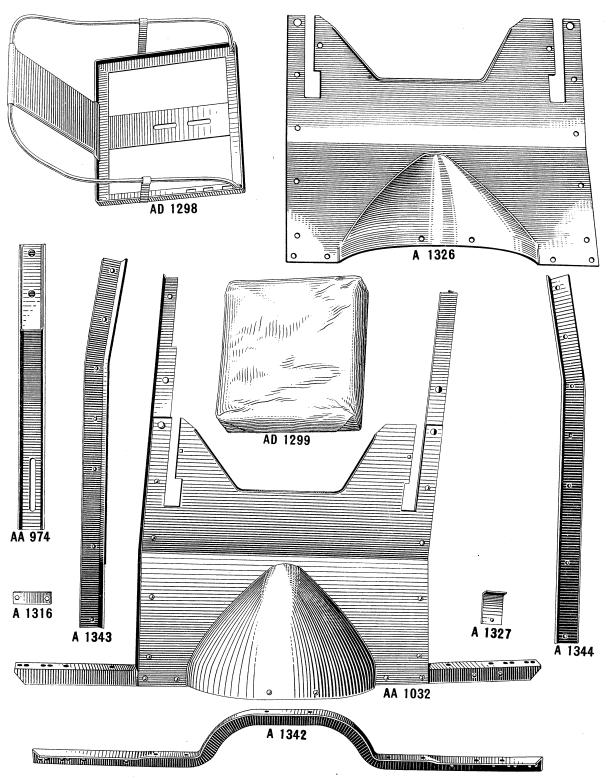


Plate No. 30

# REPAIR PARTS FOR MODELS A, AN, AW, AR, AO, AND AI TRACTORS PLATFORM—Continued

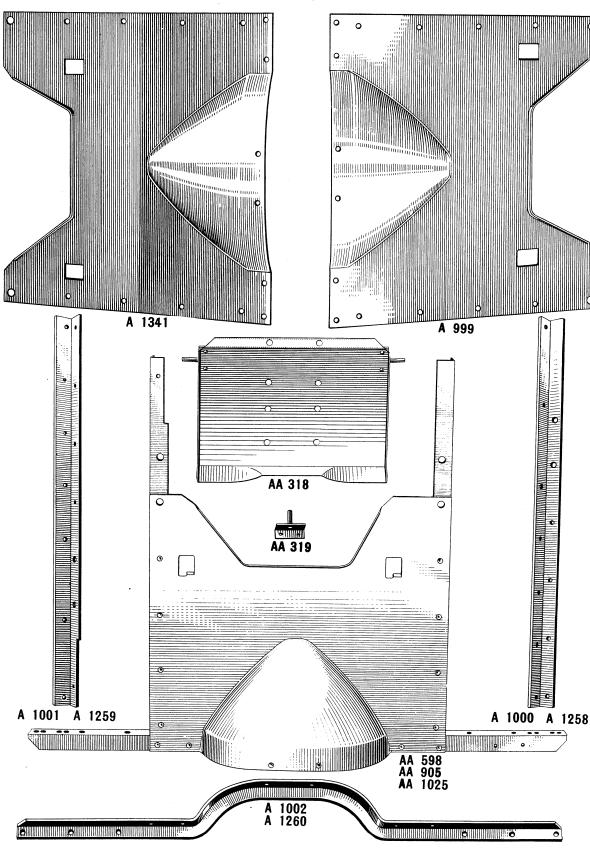


Plate No. 31

# REPAIR PARTS FOR MODELS A, AN, AW, AR, AO, AND AI TRACTORS FENDERS

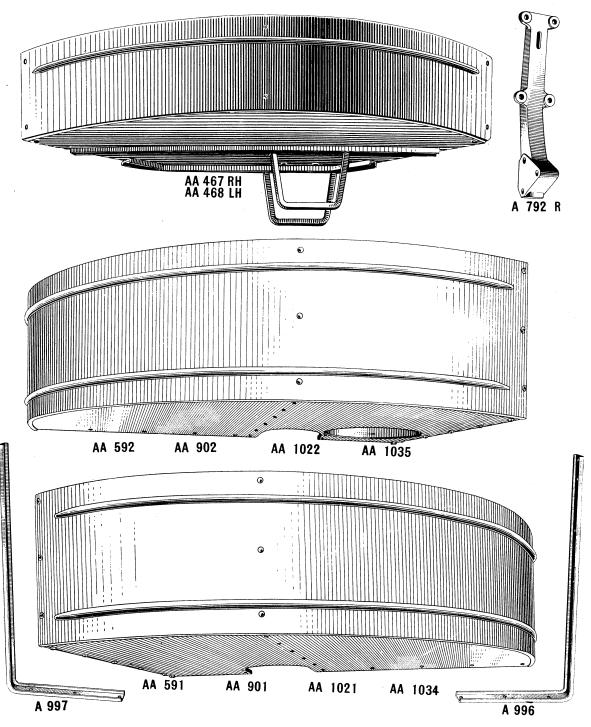


Plate No. 32

## REPAIR PARTS FOR MODELS A, AN, AW, AR, AO, AND AI TRACTORS

FENDERS -- Continued**AUGUEMEMHAMEMEN** A 1078 A 1079 A 1080 A 1081 A 968 **AA 987** AA 595 AA 596 AA 692 RH AA 693 LH AA 907 RH AA 908 LH AA 1027 RH AA 1028 LH A 969 A 1359 A 1057

Plate No. 33

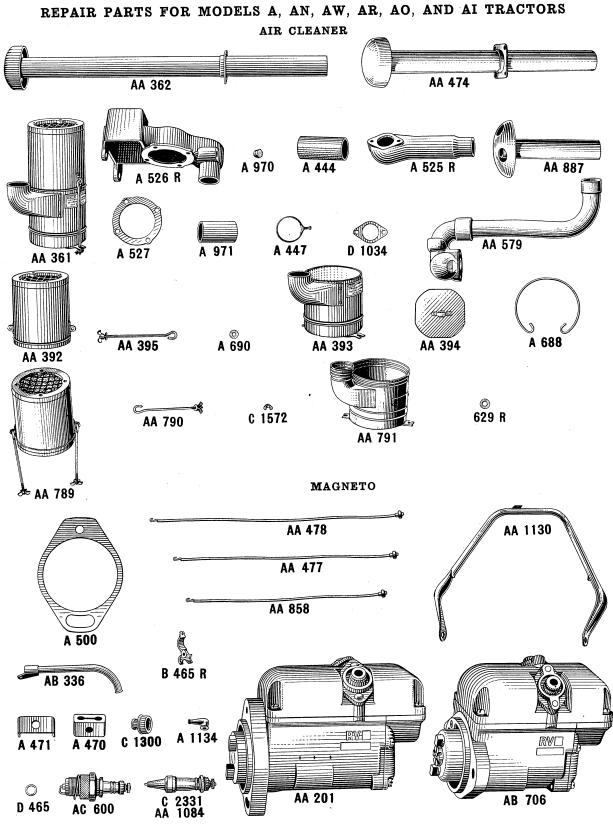
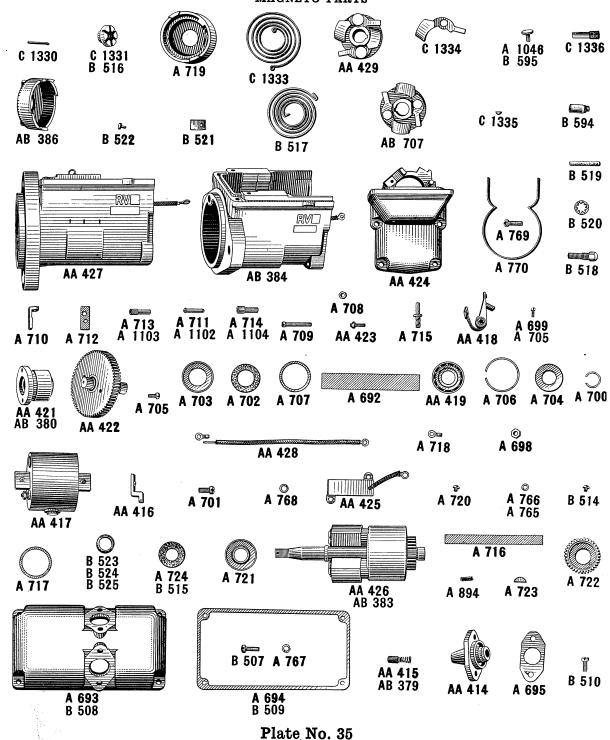


Plate No. 34

# REPAIR PARTS FOR MODELS A, AN, AW, AR, AO, AND AI TRACTORS MAGNETO PARTS



# REPAIR PARTS FOR MODELS A, AN, AW, AR, AO, AND AI TRACTORS CARBURETOR

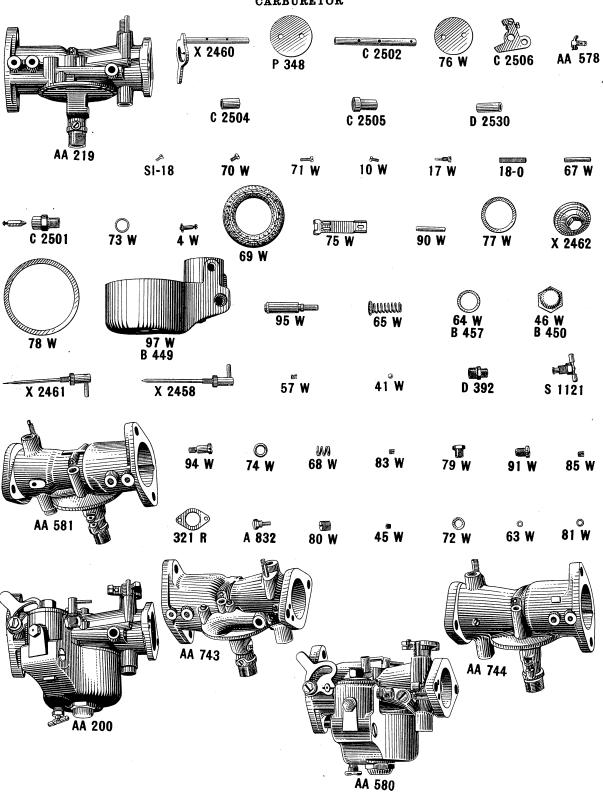
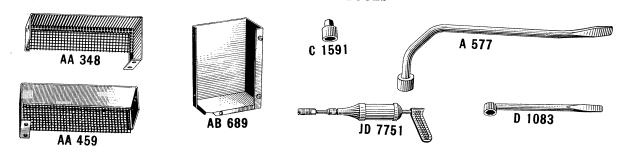
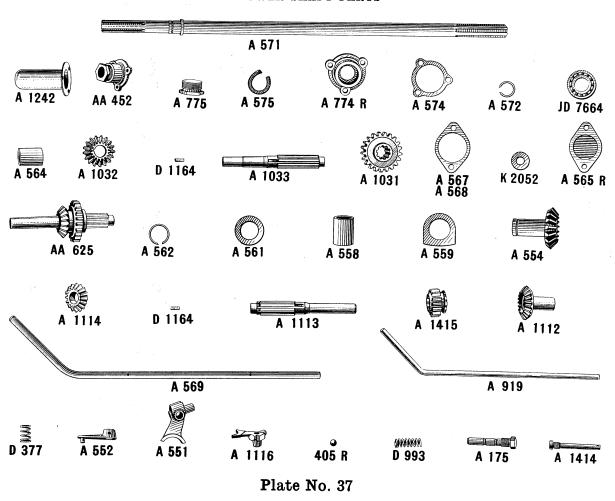


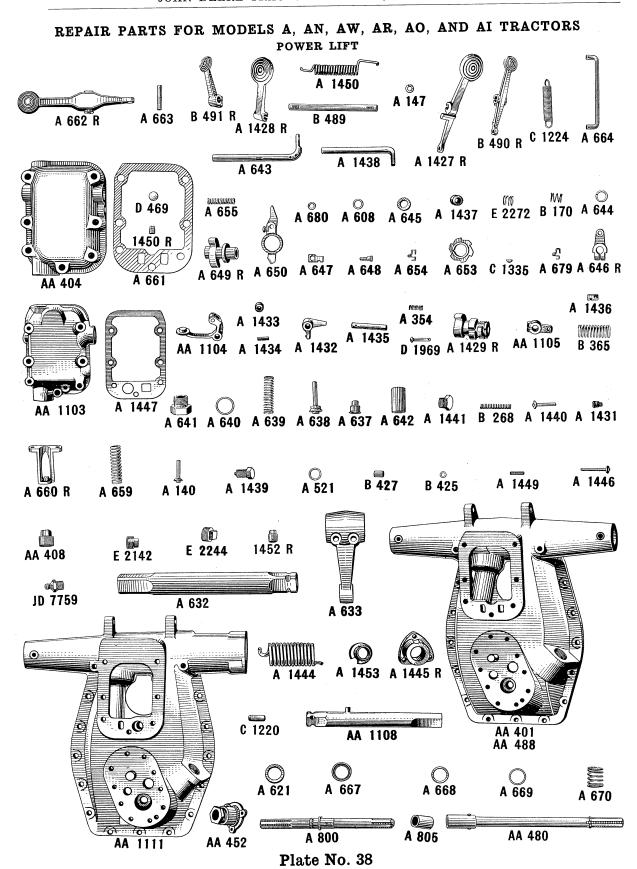
Plate No. 36

# REPAIR PARTS FOR MODELS A, AN, AW, AR, AO, AND AI TRACTORS TOOL BOX AND TOOLS




#### POWER SHAFT PARTS





# REPAIR PARTS FOR MODELS A, AN, AW, AR, AO, AND AI TRACTORS





AA 835



AA 829

A 1226

ि A 1225









Plate No. 39

# REPAIR PARTS FOR MODELS A, AN, AW, AR, AO, AND AI TRACTORS LIGHTING EQUIPMENT—Continued

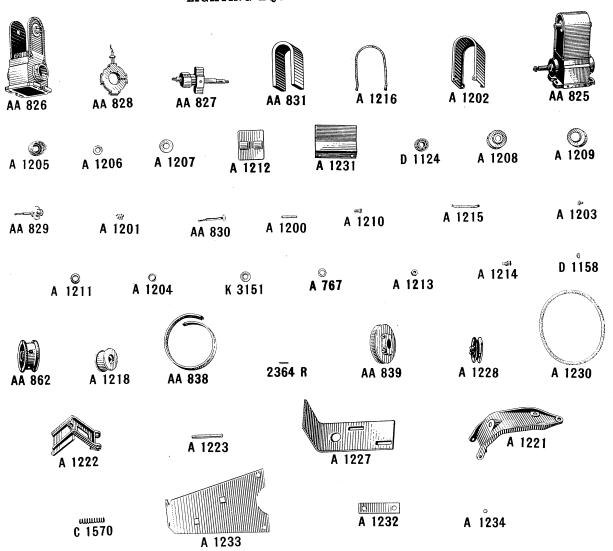


Plate No. 40

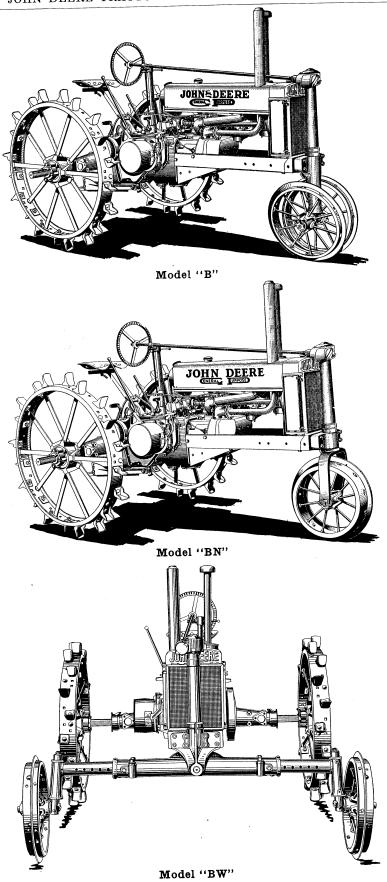
- -			
	•		
			•


# **INDEX**

# For Models B, BN, BW, BR, BO, and BI Tractors


SUBJECT	Page	SUBJECT	<b>Pa</b> ge
Air Cleaner	105	Hardware List	. 110
Brakes, Differential		Hood	90
Brake, Emergency		Illustrations of Parts	. 118
Breather, Crank Case		Lighting Equipment 108  Lubricating System and Oil Pump	
Cam Followers	86		
Cam Shaft	86	Magneto	
Carburetor		Magneto Parts	
Casting Numbers		Manifold	
Clutch Fork Bearing and Pulley Brake		Muffler and Exhaust Pipe	
Clutch Parts		Oil Filter and Indicator	
Connecting Rods		Oil Pipes and Fittings	
Controls		Oil Pressure Regulating Valve	89
Cooling System	90	Overdrive Gear and Shaft and Fi Reduction Gear	rst 93
Countershaft		Overdrive Idler Gear	93
Crankshaft	85	Pedestal	<b>9</b> 9
Cylinder	86	Pistons, Connecting Rods and Crar shaft	1k- 85
Cylinder Head, Manifold and Valv		Platform	
Differential	93	Power Lift Parts	
Drawbar	100	Power Shaft Parts	
Engine	85	Pulley	
Fan	90	Radiator Guard and Curtain	90
Fenders		Seat	101
Final Drive	94	Sliding Gear Shaft	
Front Axle and Front End Suppor	t97	Steering Parts	
Front Wheels and Front Wheel Equipment	98	Tappets	
Fuel System		Tool Box and Tools	
		Transmission Case	
Gears, Overdrive and First Reduct			
Gear Shift.		Valves	80
Gear Shift, Overdrive		Wheels and Equipment, Rear	04_0!
Generator		<del> </del>	
Governor	87	Wheel Scrapers	90

•





Model "BR"



JOHN DEERE ONDER

Model "BI"

	AND PROGRESSION	Serial N	umber	Pla
Part Number	NAME AND DESCRIPTION	B, BN, BW	BR, BO, BI	No
	TRANSMISSION CASE			
B520	Cover Transmission Case with Gear Shift Interlock.	B10527-		4
B614	Cover Transmission Case with Gear Shitt Interlock.		325000-	4
B639	Cogo B753B Transmission, Main	B1000-	325000-	4
359	Stud First Reduction Gear Cover to Case	B1000-10526	325000-	4
381R	Cover Transmission	B1000-10526 B1000-	325000-	4
393	Gasket, Transmission Case Cover.	B1000- B1000-	325000-	4
719	Stud, Cylinder to Case		325000-	4
1463	Welsh Plug, in Transmission Case Cover	B1000-	325000-	4
2142	Pipe Plug, Crank Case Drain	B1000-	325000-	4
2142	Dino Dlug Transmission ()1 Filler	B1000-	325000-	4
2244 D7759	Alemite Zerk Fitting, No. 1610, Steering Shaft, Lower			
D1108	Rushing		325000-	١
ζ2525	Bushing		005000	
2000	over Brake Openings		325000-	4
₹3083	Stud First Reduction Gear Cover to Case	B1000-	205000	4
452R	Pipe Plug, in Power Shaft Shifter Hole	${ m B1000-}$	325000-	1
	THE CLASS			
	ENGINE  THE PROPERTY OF THE	B1000-	325000-	4
B250	Main Bearing Housing, B124R, with Cap, L. H.	B1000- B1000-	325000-	1
B251	Spacer, Flywheel, with B130 Cork Washer	B1000-14037	325000-325600	
AB253	Flywheel, B133R, with Bolts and Driving Pin	B1000-11001	325000-	
B319	Bushing, Main Bearing (2 Halves) R. H.  Bushing, Main Bearing (2 Halves) L. H.	B1000-	325000-	1
AB320	Main Bearing Housing, B597R, with Cap, R. H., and	21000		
AB511	Oil Line Assembly	B1000-10168		1.
DE14	Main Bearing Housing, B597R, with Cap. R. H.	B10169-	325000-	1.
AB514 AB705	Flywheel, B660R, with Bolts and Driving Pin	B14038-	325601-	-
352R	Cover Crank Case	B1000-10168		
353	Gasket Crank Case Cover	B1000-10168		1
B118	Rolt R H Main Bearing	B1000-	325000-	
B119	Nut Main Rearing Bolts	B1000-	325000-	l
B120	Shim Main Bearing, Laminated	B1000-	325000-	
B122	Dowel Pin R H Main Bearing	· B1000-	325000-	
B123	Can Screw Main Bearing, R. H. to Case (Drilled)	B1000-	325000- 325000-	
B126	Rolt I. H. Main Bearing	B1000-	325000-	
B128	Gasket, L. H. Main Bearing Housing	B1000- B1000-	325000-	
$\mathrm{B}130_{-}$	Cork Washer, Flywheel Spacer	B1000-	325000-	1
B131R	Cover, L. H. Main Bearing	B1000-	325000-	
B132_	Gasket, L. H. Main Bearing Cover Cover, Crank Case	B10169-	325000-	ı
$_{ m B700R}$	Gasket, Crank Case Cover	B10169-	325000-	1
B701	Screw, Flywheel Locating	B1000-	325000-	-
D1080	Pin, Flywheel Spacer Driving	B1000-	325000-	
$\begin{array}{c} { m D2009} \\ { m E2142} \end{array}$	Pipe Plug in L. H. Main Bearing (2 used)	B1000-	325000-	ł
E2142 E2142	Pipe Plug, Crank Case Oil Drain	B1000-	325000-	
1144				
	PISTONS, CONNECTING RODS, CRANKSHAFT	D1000		
AB246	Crankshaft, B114, with Gear and Pulley Bearing Race	B1000-	325000-	
AB355	Connecting Pod R5 Complete	D1000-	323000-	
AB355	"Exchange" Connecting Rod, Complete. Old Con-			
	necting Rod must accompany order for new rou if	L į		
	order to get the benefit of difference in price between			
	a New Rod and an Exchange Rod. All orders re-			
	ceived for "Exchange" Rods that are not accom-	1		
	panied with old rod will be filled with New Rods and	•	į	
1 DOF 2	billed at full price. Connecting Rod Bolt with Nut and Cotter	B1000-	325000-	-
AB356	Piston, with Rings, 4-1/4", .030" Oversize	B1000-	325000-	
AB517	Piston, with Rings, 4-1/4, .000 Oversize	B1000-	325000-	
AB543	Piston, with Rings, 4-1/4", Standard		325000-	
AB592	Din Digton	. DIUUU	325000-	
B2	Snan Ring Piston Pin (4 used)	B1000-	325000-	
B3	Ring Piston 4 per Piston, 4-1/4" (Standard)	.  B1000-	325000-	
B4	Shim, Connecting Rod, Laminated	B1000-	325000-	
B7	Goar Crankshaft	.   D1000-	325000-	
B115 B413	Desching Diston Din	B1000-	325000-	
B601	Ring Piston 4 per Piston, 4-1/4", .030" Oversize	. D1000-	325000-	
	Key in Crankshaft Gear	B1000-	325000-	- 1

Part Number	NAME AND DESCRIPTION	Seria	l Number	– Pla
Number		B, BN, BW	BR, BO, BI	No
	CYLINDER			
AB468	Cylinder Block with Pistons and Gaskets	B1000-	325000-	
AB476	Uylinder, B354R, with Stude	T01000	325000-	41
B355	Stud, Cylinder Head (9 jised)	Diagon	325000-	42
B356	Trasket. Cylinder to Caso	TD 4 0 0 0	325000-	41
C719	Stud, Cylinder to Case	B1000-	325000-	41
C1031	Stud, Cylinder to Case. Stud, Front End Support to Cylinder.	B1000-3043		
	CYLINDER HEAD, MANIFOLD, VALVES			
A126	5tud, Manifold, Short, 7/16"x4-3/8" (2 used)	B1000-	325000-	40
AB310	UVIIIIQET Head, B357 R. with Valves and Springs	D1000	325000-	42
AB311	Cylinder Head, B357R, with Valve Guides	B1000_	325000-	42
B73R	Manifold	D1000	020000-	42
B74	Gasket, Manifold	D1000	325000-	42
B358R			325000-	42
B359	+ Stud. Manifold, Long. $7/16''y4-3/4''$ (2 used)	D1000	325000-	42
$egin{array}{c}  ext{B362} \  ext{B363} \end{array}$			325000-	42
D303 B364	valve, Exnaust	D1000	325000-	42
B365	washer, valve Spring, Centering	D1000	325000-	42
B366	Spring, Valve	D1000	325000-	42
ваоо В367	Lab. Valve Shring	D 1 000	325000-	42
3368	LUCK Washer (Hall) valve Stem	TD 1 0 0 0	325000-	42
3369	Gasket, Cylinder Head	B1000-	325000-	$\overline{42}$
3415	Lead Washer, Cylinder Head Stud (9 used)	B1000-	325000-	42
3772R	Sleeve, Push Rod, in Cylinder Head	B1000-	325000-	42
2251	Manifold		325000-	42
E2142	Pipe, Cylinder Head, Water Inlet	B1000-	325000-	42
321R	Plug, Cylinder Head Drain Gasket, Carburetor to Manifold	B1000-	325000-	42
	dashed, Carburetor to Mannold	B1000-	325000-	42
110	CAM SHAFT			
119	Stud, Cam Shaft Bearing, L. H. (2 used)	B1000	325000-	40
487	Cap Screw, Cam Shaft Gear (3 used)	B1000-	325000-	42
3195R	Gear, Cam Shait	B1000-	325000-	42
3196	Flate, Cam Shaft Gear, Locking	B1000-	325000-	42
3198R 3199R	Dearing, Cam Shatt, R. H.	B1000-	325000-	42
3200	Dearing, Cam Shait, L. H.	B1000-	325000-	42
3200 3217	Gasket, Calli Shall, L. H. Rearing (Thick)	B1000-	325000-	42
3567	Cam Shaft	B1000-	325000-	42
0459	Gasket, Cam Shait, L. H. Bearing (Thin)	B1000-	325000-	42
7400	Cap Screw, Cam Shaft Bearing, R. H. to Case (Drilled) (2 used)			
		${ m B1000-}$	325000-	42
.178	CAM FOLLOWERS			
B271	Support, Cam Follower Guide	B1000-	325000-	42
201R	Cam Follower	${ m B1000-}$	325000-	42
,2011	Guide, Cam Follower	${ m B1000-}$	325000-	42
	TAPPETS			
172	Nut, Tappet Oiler Pipe Packing (2 used)	B1000-	325000-	42
B273	Cover, B211R, Tappet Lever with Oil Trough	B1000-	325000- 325000-	42
204	rou, rappet	B1000-	325000-	42
205	Lever, Tappet	B1000-	325000-	42
206	Shart, Tapper Lever	B1000-	325000-	42
207 208	Suring, Labber Lever Spacer	B1000-	325000-	42
209R	AUTUSLING SCIEW Trannat Lawar	B1000-	325000-	42
209K 210	Bracket, Tappet Lever Shaft Snap Ring, Tappet Lever Shaft (2 used)	B1000-	325000-	42
212	Snap Ring, Tappet Lever Shaft (2 used)	B1000-13467	325000-	$\frac{12}{42}$
212	Gasket, Tabbet Lever Cover	B1000-	325000-	42
214	LIOUVIL INDICT LAWAY ON	B1000-	325000-	42
214	washer, Tabbet Lever Cover Stud (Coppor)	B1000-	325000-	$\frac{12}{42}$
216	Tipe, Tappet Lever Offer	B1000-	325000-	$\frac{12}{42}$
495	Tacking Washer Tanner (liler Pine (9 used)	B1000-	325000-	$\frac{12}{42}$
504	Washer, Tappet Lever Shaft	B1000-	325000-	$\overline{42}$
505	Stud, Tappet Lever Shaft Bracket Nut, Acorn, Tappet Lever Cover Stud	B1000-	325000-	42
		B1000-	325000-	42
B209	MUFFLER AND EXHAUST PIPE	7.00		
B322	Exhaust Pipe with Flange			41
		B1000-		41

	AND DESCRIPTION	Serial N		Pla
Part Number	NAME AND DESCRIPTION	B, BN, BW	BR, BO, BI	No
	MUFFLER AND EXHAUST PIPE—Continued			
D 404	M	B1000-		4
B484	Muffler		325000-	4
B599	Withiter			
	GOVERNOR	D1000	325000-	4:
369	Snap Ring, Governor Shaft (2 used)	B1000-	325000-	4
584	Chaina Covernor Regring	B1000- B1000-	325000-	4
B294	Corronnon Shaff	B1000- B1000-	325000-	4
B295	Weight, Governor. Case, Governor, B269R, with Governor Lever Shaft	D1000-	020000	1
B325	Case, Governor, B269R, with Governor Lever Shart	B1000-	325000-	4
	Develois or	B1000-	325000-	4
270	Shaft, Governor Lever Lever, Inside Governor	B1000-	325000-	4
271	Arm, Governor	B1000-	325000-	4
272R	daram Dina Covernor Rearing	B1000-	325000-	4
276	Shoft Covernor	B1000-	325000-	4
277 270 D	Coon Fon Drive Revel	${ m B1000-}$	325000-	4
279R 280	Titalian Corresponde Regring Spring	B1000-	325000-	4
$\frac{280}{281}$	Flance Magneto Drive	B1000-	325000-	4
282R	Coom Covernor Drive	B1000-	325000-	4
283R	TI T U Covernor Rearing	B1000-	325000- 325000-	4
284	Coglect I. H. Governor Bearing Housing, Inick	B1000-	325000-	4
301	Carlant Corromon (1989	B1000-	325000-	1
432	Dushing Covernor Lever Shatt	B1000- B1000-	325000-	4
569	Carlest T U Corrernor Rearing Housing, Illin	B1000- B1000-	325000-	4
902	Pin, Governor Weight	B1000- B1000-	325000-	4
998	Bearing, Governor Thrust	B1000- B1000-	325000-	4
2175	Stud, Magneto Flange to Governor Case (1 used)	B1000-	325000-	4
342	Key, in Governor Drive Gear	B1000-	325000-	4
342	Key, In Governor Drive Gear  Key, Fan Drive Bevel Gear  Key, Magneto Drive Flange	B1000-	325000-	4
0342	Cup, Governor Shaft Bearing	B1000-	325000-	1
D7655	Cone, Governor Shaft Bearing	B1000-	325000-	1
D7656	Balls and Retainer, Governor Shaft Bearing	B1000-	325000-	
D7657	Washer, Magneto to Governor Case Screws	B1000-	325000-	1.
329R				
	CONTROLS	701000	325000-	
A80R	Lever, Speed Control, Hand	B1000-	325000-	
1241	TTT 1 Control Shott Linner	1 1)1000-	325000-	
1586	W-t Chood Control Shaft Lower	D1000-		
1942R	Descript Clutch LOVOr	1	• •	
1944R	Bracket, Speed Control Shaft			
<b>1958</b>	End, Speed Control Rod			
11197	Bushing, Clutch Lever Pivot. Lever, with Bushing, Clutch Operating, Hand.		325000-	-
$\Lambda A794$	Lever, with Bushing, Clutch Operating, Hand	B1000-	`	
AB264	Rod, Speed Control	B1000-		
338	Rod, Speed Control Rod, Clutch Operating	B1000-		
3174	Yoke, Clutch Operating Rod	B1000-		
3175R	Durching Clutch Lever PIVOL	DIUUU-		
3177	Dim Clutch Operating Rod Yoke	I DIUUU-		
3178	Dia Classic Operating Hand Lever to Dout.	B1000-		
3178 3180	D.14 Clastob Operating Hand Lever Plv0b	. D1000-		
3273	Chaina Chood Change HIST	. Divou	325000- 325000-	
B274	Clamp Speed Change Spring	. DI000-	325000-	
B302	Dod Corburator Throttle	.   DIUUU-	323000-	
3390R	Design Prod Control Shaft	.   DIUUU-		
B391	Gl-ft Grand Control	.   D1000-		
3752	D. J. Olistala Oparating			
3790	C1 (4 Canad Control		. 00000	
	D. J. Croed Control		.   0=000	
	Yoke, Clutch Operating Rod	.		
$\mathrm{B791}_{-}$				- 1
$_{ m B843R}^{ m R91}$	Pin, Clutch Operating Rod Yoke.			
B791 B843R B844 C719	Ctud Clutch Lover Bracket to Real Axie Housing		325000-	
B791 B843R B844 C719 C1438	Stud, Clutch Lever Bracket to Rear Axie Housing	B1000-	325000- 325000-	
B791 B843R B844 C719 C1438 D157	Stud, Clutch Lever Bracket to Rear Axie Housing  Spring, Speed Control Shaft	B1000- B1000-	325000-	
B791 B843R B844 C719 C1438 D157 D157	Stud, Clutch Lever Bracket to Rear Axie Housing  Spring, Speed Control Shaft  End, Throttle Rod.	B1000- B1000- B1000-	325000-	
B791 B843R B844 C719	Stud, Clutch Lever Bracket to Rear Axie Housing  Spring, Speed Control Shaft	B1000- B1000- B1000-	325000-	

Part	NAME AND DESCRIPTION	Seria	l Number	
Number	DEBONIT HOLY	B, BN, BW	BR, BO, BI	Plat No.
B005-	CONTROLS—Continued			
E2057 K3151	Washer on Throttle Rod	. B1000-	325000-	43
K3131	Washer on Speed Control Rod		. 325000-	43
	CRANK CASE BREATHER			
AB232	Breather Cover, B55R, with Stack Complete	B1000-	225000	40
AB233 B54	Core, Breatner Filter	D1000	325000- 325000-	$\begin{array}{ c c }\hline 43\\ 43\\ \end{array}$
504	Gasket, Filter Core	B1000-	325000-	43
	CRANK CASE VENTILATOR			1.0
359	Pipe. Ventilator	B1000-		40
360			325000-	43
3761 C1705	Pipe, Ventilator Packing Nut, Ventilator Pipe		325000-	43
1100	racking Nut, ventilator Pipe	B1000-	325000-	43
	LUBRICATING SYSTEM AND OIL PUMP			
AB284	Strainer, Complete, Oil Pump	B1000-	325000-	1.1
3241R 3242	DOUV. UII Piimn		325000-	44
3242 3243	Shait, Oil Filmb Drive	TO # O O O	325000-	44
244			325000-	44
245	Shaft, Oil Pump Idler Gear. Gear, Oil Pump Idler.	B1000-	325000-	44
3246	Gasket, Ull Filmh Covor	T	325000-	44
8247	Cover, Oil Pump Coupling, Oil Pump Drive Shaft	B1000-	325000-	44
3250	Coupling, Oil Pump Drive Shaft	B1000- B1000-	325000-	44
3251			325000- 325000-	44
8252 8253R	Gear. Oil Fumb Drive. Ton	D1000	325000-	44
2207			325000-	44
	Key, Oil Pump Drive Shaft.	B1000-	325000-	44
	OIL FILTER AND INDICATOR			
.519	(iasket ()il Filter Rottom	B1000-	207000	1
.520	Nut, Oil Filter, Bottom	B1000- B1000-	325000- 325000-	44
.521 .522	Nut, Oil Filter, Bottom Gasket, Oil Filter, Bottom Nut Bottom, Oil Filter	B1000- B1000-	325000-	44
522 523			325000-	44
A357	1 Spring, On Piller Bollom	DIAMA	325000-	44
B292	Oil Filter Element Gauge, Complete, Oil Indicator	B1000-	325000-	44
B326	Leal Suring With Centering Ruffon Oil Filton	B1000-	325000-	44
254	Gasket, Oil Filter Head		325000-	44
255R	nead. Oil Filter	B1000- B1000-	$egin{array}{c} 325000-\ 325000- \end{array}$	44
430	Ducton, On Finter Leaf Shring	B1000-	325000-	44
$433 \\ 434$	Body, Oli Filter	B1000-	325000-	44
435R	I Bluu. On Finer	70 4 0 0 0	325000-	44
436	Cover, Oil Filter Head Gasket, Oil Filter Head Cover Clip Oil Filter Leaf Cover	B1000-	325000-	44
438	Chb. On rimer Lear Sorme	T) + 0 0 0	325000-	44
439	Spring. On riner Con	B1000-	325000-	44
186	Dowel rin. Oil Filter Body	${}^{ m B1000-}_{ m B1000-}$	$egin{array}{c} 325000-\ 325000- \end{array}$	44
793		B1000- B1000-	325000- 325000-	44
794	Fluy, Urank Case Oil Lovel Cook	B1000-	325000 <del>-</del> 325000-	44
2573	Washer, Oil Filter Bottom Nut	B1000-	325000-	44
	OIL PIPES AND FITTINGS			
B286	Oll Line, Pump Discharge	D1000	225000	
B287	Ou Line, R. H. Main Rearing	B1000-	325000-	44
B288	On Line, Lett Main Bearing	B1000-10168 B1000-	325000-	44
B289	On Line, to indicator and Cam Shaff Rearings	B1000-	325000-	44
B290 B291	Oll Line, Cam Shatt Bearing	B1000-	325000-	44
B515	Oil Line Indicator Gauge	B1000-	325000-	44
258	Oil Line, Right Main Bearing Nut, Solder Bushing, Indicator and Cam Shaft Bear-	B10169-	325000-	44.
	ing. Oil Line	D1000	905000	
258	Nut. Solder Bushing, Oil Pump Discharge Line	B1000-	325000-	44
59	Gland, Solder Bushing, Oil Pumn Discharge Line	B1000- B1000-	325000-	44
59	Gland, Solder Bushing 1/2" Oil Indicator and Camb	D1000-	325000-	44
064	Shall Dearing Oil Line	B1000-	325000-	
264	Blow, Side Oddet. Of Indicator and Cam Shaft Off		320000-	
162	Line Body, Solder Bushing Indicator Oil Line to Governor	B1000	325000-	44
_	Case	D1000		
		B1000-	325000-	44

Part	NAME AND DESCRIPTION	Serial N		Pla
Number	NAME AND DESCRIPTION	B, BN, BW	BR, BO, BI	No
	OIL PIPES AND FITTINGS—Continued			
D392	Body, Solder Bushing, R. H. and L. H. Main Bearing Oil Lines to Filter Head	B1000-	325000-	4
D392	Body, Solder Bushing, L. H. Main Bearing Oil Line to Main Bearing	B1000-	325000-	4.
D392	Body, Solder Bushing, R. H. Main Bearing Oil Line to	B10169-	325000-	4
D417	R. H. Main Bearing Housing Elbow, R. H. Main Bearing Oil Line to Case	B1000-10168		4
$\begin{array}{c} { m D2440} \\ { m D2440} \end{array}$	Body, Solder Bushing, Oil Pump Discharge Line Body, Solder Bushing, Oil Indicator and Cam Shaft	B1000-	325000-	4
	Oil Line to Filter Head  Body, Solder Bushing, Cam Shaft Oil Line	B1000- B1000-	325000- 325000-	4
E1994 E2149	Nut, Solder Bushing, Main Bearing Oil Line, R. H.		325000-	4
E2149	and L. H. Nut, Solder Bushing, R. H. and L. H. Main Bearing Oil	B1000-		
E0150	Line to Oil Filter HeadGland, Solder Bushing, 5/16", Main Bearing Oil Lines.	B1000- B1000-	325000- 325000-	4
${f E2150} \ {f E2157}$	Nut, Solder Bushing, 1/4", Cam Shaft Bearing Oil Line Gland, Solder Bushing, 1/4", Cam Shaft Bearing Oil	B1000-	325000-	4
E2158	Gland, Solder Bushing, 1/4", Cam Shaft Bearing Oil	B1000-	325000-	4
	OIL PRESSURE REGULATING VALVE			
AB323	Regulating Valve, Complete, Oil PressureValve Spring with Centering Button, Oil Pressure	B1000-	325000-	4
AB324	Regulating Valve	B1000-	325000-	4
B421 B422	Shield, Oil Pressure Regulating Valve	B1000- B1000-	325000- 325000-	4
B422 B423	Spring, Oil Pressure Adjusting (Coil)	B1000-	325000-	4
B424 B425	Screw, Oil Pressure Adjusting	B1000-	325000-	4
	(Copper) (2 used)	B1000-	325000- 325000-	4
B427 B428R	Cap Nut, Oil Pressure Adjusting Screw	B1000- B1000-	325000-	4
B420K B430	Bracket, Oil Pressure Regulating Valve Button, Oil Pressure Regulating Valve Leaf Spring	B1000-	325000-	4
B431 C528	Clip, Oil Pressure Regulating Valve Spring	B1000-	325000-	4
	Valve Bracket to Governor Case, Long	B1000-	325000-	1
D459	Cap Screw (Drilled Head) Oil Pressure Regulating Valve Bracket to Governor Case, Short	B1000-	325000-	4
	FUEL SYSTEM	7.000	007000	
A442	Cushion, Fuel Tank Front Support Cushion, Fuel Tank Rear Support	B1000-	325000- 325000-	1:
A442 AA270	Strap Fuel Tank	B1000-	325000-	.
AA454	Gasoline Strainer, Complete	B1000- B1000-	325000- 325000-	
AA499 AA517	Filter, Fuel. Bowl Clamp, Fuel Filter.	B1944-	325000-	
AA518	Nut with Washer, Fuel Filter Bowl Clamp	B1944-	325000- 325000-	
AA519	Screen, Fuel Filter. Clamp, Fuel Filter, Adjusting	B1000- B1000-1943	325000-	1
AA335 AB225	Support Fuel Tank Front, with Cushion			
AB226	Support, Fuel Tank Rear, with Cushion	B1000-		
AB227	Gasoline Line	B1000-11621 B1000-11621		
AB228 AB357	Fuel Line	B1000-11021 B1000-1509		- 1
AB419	Fuel Tank	B1510-		
AB606	Tank, Fuel, with Caps			
AB609	Three-Way Cock	B11622-	325000- 325000-	
AB611 AB612	Support, Fuel Tank, Rear, with Cushion		. 525000-	
AB613	Gasoline Line	B11622-	325000-	
AB643	Fuel Line	B11622-	325000- 325000-	
AC1079	Body and Shut-Off Valve, Fuel FilterValve, Fuel Filter	B1000- B1000-	325000-	
AC1080 AD680	Three-Way Fuel Cock	B1000-11621		
AD709	Can Easy-On Filler	B1000-	325000-	
B44	Cushion, Fuel Tank Rear Support	B1000-	325000-	
B797	Plate, Fuel Tank Rear Support Bowl, Fuel Filter, Glass	B1000-	325000-	
C1777				

Part	NAME AND DESCRIPTION	Seria	l Number	   Di
Number	NAME AND DESCRIPTION	B, BN, BW	BR, BO, BI	Plat No.
	FUEL SYSTEM—Continued			
C2378	Body, Fuel Filter	B1000-	325000-	44
D2122	Packing Washer, for AB609 Three-Way Cock	B11622_	325000-	44
E2149	Nut, Solder Bushing, on Gasoline and Fuel Lines	B1000-	325000-	44
E2150	Gland, Solder Bushing, on Gasoline and Fuel Lines	B1000-	325000-	44
	HOOD			
A230	Bracket, Hood Clip, R. H.	B1000-	325000-	45
A532	Bracket, Hood Clip, L. H	B1000_	325000-	45
AB230	Hood, Complete	B1000_1509		45
AB403	Hood, Complete	B1510-		45
${ m AB544} \ { m AB610}$	Hood, Complete (Used on BO)		. 325000-	45
C1573	Hood, Complete (Used on BR)	B1000-	$\begin{array}{c c} 325000- \\ 325000- \end{array}$	45 45
		B1000=	323000-	45
A1247	COOLING SYSTEM Bracket, Heat Indicator	B12743-	325366-	46
A1248	Bushing, Heat Indicator Tube	B12743_	325366-	46
A1284	Bracket, Heat Indicator	B1000_12749	325000-325365	
AA795	Radiator Cap, Complete	B1000-	325000-	$\overline{46}$
AA796	Head with Stud, Radiator Filler Cap	B1000_	325000-	46
AA883 AA952	Heat Indicator, Complete	B12743-	325366	46
AB318	Heat Indicator.	B1000-12742	325000-325365	46
AB354	Pipe, B403R, Water Outlet with Upper Pipe			46
AB590	Core, RadiatorPipe, B403R, Water Outlet with Upper Pipe	B1000-	325000-	46
B394R	Tank, Radiator Top	B1000-	. 325000-	46
B395R	Tank, Radiator Bottom	B1000- B1000-	325000-	46
B396R	Side, Radiator	B1000- B1000-	325000-	$\frac{46}{46}$
B397	Gasket, Radiator Core Top and Bottom	B1000- B1000-	325000-	46
B398	Strap, Radiator (4 used)	B1000-	325000-	46
B400	Inlet, Radiator Water	B1000-		$\overline{46}$
B401	Pipe, Lower Water	${ m B1000-}$		$\overline{46}$
B402	Hose, Lower Water Pipe	B1000-	325000-	46
B404 B406	Gasket, Cylinder Water Pipe Outlet	B1000-	325000-	46
B758R	Hose, Upper Water Pipe Tank, Radiator Top		325000-	46
B760	Pipe, Lower Water			46
C251R	Pipe, Radiator Bottom Outlet	B1000-	325000-	$^{46}_{46}$
C251R	Pipe, Radiator Bottom Outlet and Inlet	B1000- B1000-	325000-	$\frac{46}{46}$
C251R	Pipe, Cylinder Head Inlet	B1000- B1000-	325000-	46
D126_	Baffle, Radiator Cap	B1000-	325000-	$\frac{16}{46}$
D319R	Cap, Radiator Filler	B1000-	325000-	$\overline{46}$
D362	Clamp Bar, Radiator Filler Cap	B1000-	325000-	46
D473 D488	Gasket, Radiator Filler Cap	${ m B1000-}$	325000-	46
D400 D1138	Stud, Air Cleaner Bracket to Radiator Top Tank.	B1000-	325000-	46
D2304	Nut, Heat Indicator Stud	B1000-	325000-	46
D2304	Clamp, Upper Water Pipe Hose	B1000-	325000-	46
1452R	Pipe Plug, Upper Water Pipe	B1000- B1000-	$egin{array}{c} 325000-\ 325000- \end{array}$	46
		D1000	525000-	40
AB221	RADIATOR GUARD AND CURTAIN Curtain, Radiator	D1000	227000	4.0
AB417	Guard, Radiator	B1000-	325000-	46
B40	Clip, Radiator Curtain	B1000-	325000-	46
B41	Roller, Radiator Curtain	B1000- B1000-	325000-	46
B423	Spring, Radiator Curtain Roller.	B1000- B1000-	325000- 325000-	$\begin{array}{c} 46 \\ 46 \end{array}$
D1856	Spacer, Guard to Radiator	B1000- B1000-	325000-	46
372R	Spring, Radiator Curtain	B1000-	325000-	$\frac{16}{46}$
629R	Washer, Radiator Curtain Roller	B1000-	325000-	46
1000	FAN			
A286	Retainer, Front Fan Bearing Packing, Rear	B1000-	325000-	43
A369	Snap Ring, Fan Shaft, Rear End	B1000-	325000-	43
A393	Packing Washer, Rear of Front Fan Bearing (Cork)	B1000-	325000-	43
A1382	Washer, Fan Shaft Support (1-1/2" Outside Diameter,	D100=0		4.0
AB229	17/32" Inside Diameter) Shroud, Fan	B19070-	326053-	43
AB296	Housing with Fan Shaft Support Tube, Front Fan	B1000-	325000-	46
	Bearing.	B1000 91990		40
AB297	Fan Blades with Hub, Complete	$ m B1000-21230 \\  m B1000-$	325000-	$\begin{array}{c} 43 \\ 43 \end{array}$
	<u> </u>	-1000	020000	40

D	NAME AND DESCRIPTION	Serial N		P
Part Number	NAME AND DESCRIPTION	B, BN, BW	BR, BO, BI	N
	FAN—Continued			
B518	Felt Washer, Front Fan Bearing	B1000-	325000-	4
B573	Felt Washer, Front Fan Bearing		005000 906104	4
	Tubo	D01001	325000-326194	4
B748	Housing, Front Fan Bearing with Support Tube Housing, with Fan Shaft Support Tube, Front Fan	B21231-		'
B750	Bearing		326195 -	4
279R	Gear Fan Drive Bevel	B1000-	325000-	4
286	Shaff Fan	B1000-	325000-326194	4
287R	Housing Fan Shaft Rear Bearing	B1000-21230	325000-326194 325000-	1
289	Pinion, Fan Drive Bevel	B1000 B100021230	325000-326194	
292 293	Packing Ring, Rear of Fan Shaft Tube, Rubber	B1000-21260	325000-	1
294	Retainer Washer, Front Fan Bearing Grease, Rear	B1000-	325000-	
295	Spring Fan Bearing Take-Up	B1000-	325000-	
296	Retainer Washer for Fan Bearing Felt Washer	B1000-	325000- 325000-	
298	Retainer, Front Fan Bearing Felt Washer	B1000- B1000-3043	329000-	
300 571	Support, Fan Shaft, Front	B1000-3045 B1000-		١.
650	Support Fan Shaft	B3043-	325000-	
724	Shaft Fan		325000-	
870R	Housing, Fan Shaft Rear Bearing	B21231-	$egin{array}{c} 326195-\ 325000- \end{array}$	
342	Key, Fan Drive Bevel Gear	B1000-	325000- 325000-	
0403	Key, Fan Drive Bevel Pinion	B1000- B1000-	325000-	
D720 D7655	Cup, Front and Rear Bearing.	B1000-	325000-	
D7656	Cone Front and Rear Bearing	B1000-	325000-	
D7657	Rall Assembly, Front and Rear Bearing	B1000-	325000-	
450R	Pipe Plug, in Fan Bearing Housing	B1000-	325000-	
	PULLEY			
AB256	Belt Pulley, B136R, with Bushing, Gear and Sleeve	B1000-		
AB259	Dust Shield Pulley	B1000-		
AB583	Belt Pulley B734R, with Bushing, Gear and Sleeve.		$325000 - \ 325000 -$	
3139	Snap Ring, Belt Pulley Gear	B1000- B1000-	325000-	
3140	Gear, Belt Pulley	B1000-	325000-	
B142 B143	Retainer, Belt Pulley Bearing	B1000-	325000-	
B412	Bushing, Belt Pulley	B1000-	325000-	
B749	Shield Pulley, Dust	B1000-	325000-	
D403	Key, Belt Pulley Gear	B1000-	$egin{array}{c} 325000-\ 325000- \end{array}$	
1D7502	Roller Assembly and Outer Race, Pulley Bearing Inner Race, Pulley Bearing	B1000- B1000-	325000-	
1D7552	Inner Race, Pulley Bearing	Diooo		
	CLUTCH PARTS	704000	325000-	
AA794	Lever, Clutch with Bushing	$egin{array}{c} { m B1000-} \\ { m B1000-} \end{array}$	323000-	
AB260 AB594	Disk, B169R, with Rivet, Clutch Driving	D1000-	325000-	1
B137R	Sleeve Clutch Operating	B1000-		.
B141	Spring Clutch Dust Cover	B1000-	325000-	
B144	Toggle Clutch Dog	B1000-		
B145R	Dog Clutch	B1000- B1000-		
B146	Pin, Clutch Dog.  Bolt, Clutch Operating.			
B147 B158	Facing, Clutch	B1000-	325000-	
B160	Washer, Clutch Driving Disk	B1000-	325000-	
B161	Spring, Clutch Release	i B1000-	005000	
${ m B162R}$	Disk. Clutch Adjusting	B1000-	$egin{array}{c} 325000-\ 325000- \end{array}$	
B164	Cover, Clutch, Dust	B1000-	205000	
B423	Spring, Clutch Release.  Drive Pin, Clutch Operating Sleeve.	B1000-		
B426 B735 <b>R</b>	Sleeve Clutch Operating		325000-	
B736	Drive Pin Clutch Operating Sleeve		. 323000-	
B737	Rolt Clutch Operating	1	323000-	1
B738	Pin Clutch Operating Bolt		323000-	İ
B739	Pin, Clutch Operating Link			
B740R	Cam, Clutch Operating			ì
$ m B741 \\  m B752$	Rod Clutch Operating		325000-	
	Bolt, Clutch Lever Pivot		325000-	

Part Number	NAME AND DESCRIPTION		Serial Number	- ,
Number		B, BN, B	W BR, BO, BI	_
	CLUTCH FORK BEARING AND PULLEY BRAKE			
B262	Brake, B165R, with Lining, Pulley	D1000	,	
$.\mathbf{B585}$	Brake, B757R, with Lining.	B1000-	325000-	
166	Lining, Pulley Brake	B1000-		
167R	Bearing, Clutch Fork	B1000- B1000-	325000-	
168	Shaft, Clutch Fork	B1000-	$egin{array}{c} 325000-\ 325000- \end{array}$	
3169	Snap Ring, Clutch Fork Shaft	B1000-	325000-	
3170	Spring, Clutch Fork	B1000-	325000-	
171R	Fork, Clutch	D1000		
172R	Collar, Clutch (Bronze)	R1000		
3173	Gasket, Clutch Fork Bearing	T21000	225000	
744R	Fork. Clutch		225000	
746R	Conar, Clutch (Bronze)		325000-	
178	Pivot, Clutch Fork (2 used)	B1000-	325000-	1
	GEAR SHIFT			
350	Spring, Gear Shift Lever	B1000-		
369	Snap Ring, Gear Shift Lever	B1000_		
605	Ball, Fulcrum	B1000-105		
607	Cover, Fulcrum Ball Socket	B1000-		
608	Washer, Gear Shift Lever Spring Retainer	R1000		
825 D010	Ball, Fulcrum	P10597		
B312	Gear Shift Fork, B370R, Complete with Yoke	D1000		
B565	Shifter, B713R, Low and Reverse Gear with Yoke		225000	
$_{271}^{B566}$	Sillier, B714R, Second Gear, with Yoke		325000-	i
$\frac{371}{374}$	1 oke, Gear Shifter	B1000-	325000-	.
375	Spring, Gear Shifter Pawl	B1000-	325000-	.
378	Pawl, Gear Shifter	${ m B1000-}$	325000-	1
380	Shaft, Shifter	B1000-	325000-	4
382R	Screw, Gear Shift, Adjusting.	${ m B1000-}$	325000-	1
383	Socket, Fulcrum Ball.	B1000-105		
384	Gasket, Fulcrum Ball Socket	B1000-105		
385	Interlock, Gear Shift	B1000-		
408	Lever, Gear Shift.	$\mathbf{B1000}-$		4
<b>1</b> 00	Bolt (Drilled) Interlock Plate and Fulcrum Ball Socket			
708	to Cover	B1000-105	26	
710	Interlock, Gear Shift		325000-	4
711	Lever, Gear Shift.	<b></b>	325000-	4
38R	Arm, Gear Shift. Pin, Gear Shift Lever Oil Control (Rivet)		325000-	4
	1 m, dear Smit Level On Control (Rivet)		325000-	· ·
B338	SLIDING GEAR SHAFT			
D000	Gear, Countershaft, Second Speed and Second Speed			
330	Sliding Pinion.	B1000-203	5	4
	Gasket, Sliding Gear and Countershaft L. H. Bearing Cover	TD 1 0 0 0	007000	
331R	Cover, Sliding Gear Shaft L. H. Bearing	B1000-	325000-	4
334	Snap Ring, Sliding Gear Shaft L. H. Bearing (2 used)	B1000-	325000-	4
338	Shaft, Sliding Gear Shaft L. H. Bearing (2 used)	B1000-	325000-	4
341	Pinion, First Speed Sliding	B1000-	325000-	4
343	Pinion, Sliding Gear Shaft Drive	B1000- B1000-	$ullet{325000-}{325000-}$	4
532	Pinion, Second Speed Sliding	B2036-	040000-	4
706	Pinion, Second Speed Sliding	D2030-	325000-	4
535	Nut, Sliding Gear Shaft, L. H. End	B1000-	325000-	4
7664	Bearing, Sliding Gear Shaft, L. H	B1000- B1000-	325000-	4
7678	Bearing, Sliding Gear Shaft, R. H.	B1000-	325000-	4
				7
47	OVERDRIVE GEAR SHIFT Key Washer, Overdrive Shifter	D1000	205000	4
3313	Shifter, Overdrive, B376R, with Yoke and Reverse	B1000-	325000-	4
	Lockout Pin	D1000	225000	
371	1 oke. Overdrive Shifter	B1000 B1000	325000-	4
74	Spring, Overdrive Shifter Pawl	B1000- B1000-	$egin{array}{c} 325000-\ 325000- \end{array}$	4
75	Pawl, Overdrive Gear Shifter	B1000- B1000-	325000-	4
377	Pin. Reverse Lockout.	B1000- B1000-	325000-	4
86	Handle, Overdrive Shifter	B1000- B1000-	040000-	
87_	Shab King, Overdrive Shifter Handle	B1000- B1000-	325000-	$\frac{4}{4}$
88R	Lever, Overdrive Shifter	T21000	225000	4
09	Handle, Overdrive Shifter	D1000-	325000-	44
,				

Part	NAME AND DESCRIPTION	Serial N		Pla
Number	NAME AND DESCRIPTION	B, BN, BW	BR, BO, BI	- No
	OVERDRIVE GEAR AND SHAFT AND			
	FIRST REDUCTION GEAR			
310	Cap Screw, Overdrive Gear and Shaft Bearing, L. H.		995000	48
	Cover to Case (Drilled)	B1000-	325000- 325000-	48
B546	Cover, Overdrive Gear and Shaft, L. H. Bearing Overdrive Gear and Shaft with Oil Drive Collar and	D1000-	323000-	1
1B690	R. H. Bearing Cover	B1000-	325000-	48
148R	Cover, First Reduction Gear.	B1000-		. 48
152	Snap Ring, First Reduction Gear (2 used)	B1000-	325000-	48
153	Dowel Pin, First Reduction Gear Cover (2 used)	B1000	325000-	4
3154	Gasket, First Reduction Gear Cover	B1000-	325000- 325000-	4
156	Gasket, Overdrive, R. H. Bearing Cover	B1000- B1000-	325000-	4
$157 \\ 240$	Cover, Overdrive, R. H. Bearing	B1000-	325000-	4
334	Snap Ring, Overdrive Gear and Shaft, Inside Bearing	B1000-	325000-	4
335	Gasket, Overdrive Gear and Shaft, L. H. Bearing Cover	B1000-	325000-	4
344	Spacer, First Reduction Gear	B1000-	325000-	4
359	Stud, First Reduction Gear Cover to Case (1 used)	D1000	325000-	$\begin{vmatrix} 4\\4 \end{vmatrix}$
611	Collar, Sliding Gear Shaft Drive Gear	B1000-	325000-	1 *
3620	Retainer, Overdrive Gear and Shaft, L. H. Bearing	B1000-	325000-	4
748R	Cover, First Reduction Gear		325000-	4
2072	Nut Overdrive Gear Shaft, R. H. End	B1000-	325000-	4
D7538	Bearing. Overdrive Gear and Shaft, L. H. End	B1000-	325000-	4
D7677	Bearing, Overdrive Gear and Shaft, R. H. End	B1000-	325000-	4
3083	Stud, First Reduction Gear Cover to Case (1 used)	B1000- B1000-	$oxed{325000-325000-}$	4
226R	Washer, Overdrive Gear and Shaft End	D1000-	323000-	"
	OVERDRIVE IDLER GEAR			
322	Gear, Countershaft Idler	B1000-	325000-	4
323	Washer, Idler Gear Thrust, R. H	B1000-	325000-	4
3324	Washer, Idler Gear Thrust, L. H	B1000-	325000-	4
D7527	Roller Assembly, Overdrive Idler, L. H. Bearing	B1000- B1000-	$egin{array}{c} 325000-\ 325000- \end{array}$	1 4
D7528	Roller Assembly, Overdrive Idler, R. H. Bearing	D1000-	323000	1 1
	COUNTERSHAFT			
A310	Cap Screw, Countershaft, R. H. Bearing Housing to	D1000	005000	4
	Case (Drilled)	B1000- B1000-	325000- 325000-	4
A365	Snap Ring, Countershaft, L. H. Bearing	D1000	323000	1
AB338	Sliding Pinion	B1000-2035		. 4
3239	Pinion, Differential Driving.	B1000-	325000-	4
3321	Countershaft	B1000-	325000-	4
3322	Gear, Countershaft Idler	B1000-	325000-	4
3325	Spacer, Second Speed Gear	B1000-	325000-	4
3327	Spacer, Differential Drive Pinion	${}^{ m B1000-}_{ m B1000-}$	325000- 325000-	
3328	Spacer, First Speed Gear	B1000- B1000-	325000-	1
3329 3331 R	Cover, L. H. Countershaft Bearing	B1000-	325000-	4
3332	Gasket, Countershaft, R. H. Bearing Housing, Thin	B1000-	325000-	4
3333R	Housing, Countershaft, R. H. Bearing	B1000-	325000-	4
3339	Gasket, Countershaft, R. H. Bearing Housing, Thick	B1000-	325000-	-   -
3340	Shim, Countershaft, R. H. Bearing Housing (Steel)	B1000-	325000-	
3531	Gear, Second Speed Countershaft	$\mathbf{B2036}-$	325000-	
3705	Gear, Second Speed Countershaft	B1000-	325000-	
D7356 D7367	Cone with Rollers, Countershaft, L. H. Bearing	B1000-	325000-	
D7404	Cup, Countershaft, R. H. Bearing	B1000-	325000-	
D7405	Cup, Countershaft, L. H. Bearing	B1000-	325000-	
Doce	DIFFERENTIAL Differential, Complete (Used on Tractors with Differ-			
AB265	ential Brakes)	B1000-	325000-	١.
AB360	Differential Gear with Shaft (Used on Tractors with			
17000	Differential Brakes)	B1000-	325000-	
$\Lambda B560$	Differential, Complete (BR and BI only)		. 325000-	-
${ m AB636}$	Differential Gear with Shaft (BR and BI only)		. 325000-	
3160	Washer, on Differential Shaft (BR and BI only)	B1000-	$egin{array}{c} 325000-\ 325000- \end{array}$	
B184 B185	Pinion, Differential BevelShaft, Differential Bevel Pinion	B1000- B1000-	325000-	
	Dilait. Dilletellulai Devel I IIIIUII		,	1

Part	NAME AND DESCRIPTION		Number	- Pl
Number		B, BN, BW	BR, BO, BI	N
	DIFFERENTIAL—Continued			1
B187	Pinion, Differential Bevel Gear and Spur	B1000-	325000-	4
B188	Washer, Differential Thrust	B1000-	325000-	4
B189	Cover, Differential Shaft, R. H. Bearing	B1000-	325000-	4
B190	Snap Ring, Differential Shaft, R. H. Bearing	B1000-	325000-	4
B191R	Quill, Differential Bearing (Used on Tractors with		020000	1
	Differential Brakes)	B1000-	325000-	4
B192	Gasket, Differential Bearing Quill (Thin)	B1000-	325000-	$\frac{1}{4}$
3193	Gasket, Differential Bearing Quill (Thick)	B1000	325000-	$\frac{1}{4}$
B194	Shim, Differential Bearing Quill (Steel)	B1000-	325000-	$\frac{1}{4}$
D488	Stud, Differential Bearing Quill to Case	B1000-	325000-	4
D7246	Cone, Differential Bearing	${ m B1000-}$	325000-	4
D7408	Cup, Differential Bearing	${ m B1000-}$	325000-	4
66R	Key, Emergency Brake Drum to Differential Shaft			
	(BR and BI only)		325000-	4
	HIMAI DOWN			
AA666	FINAL DRIVE Felt Washer, Rear Axle Oil Seal (BI only)		325000-	5
AB361	Rear Axle Housing, B345, with Bearing Cups.	B1000	323000-	4
AB475	Felt Washer, Rear Axle (B, BN, BW, BR and BO only)	D1000-	325000-	4
AB635	Rear Axle Housing, B729R, with Bearing Cups (BR		323000-	4
	and BO only)		325000-	5
B718	Oil Seal, Rear Axle, Inner Bearing	B1000_	325000-	4
1B806	Housing, Rear Axle (BI only)	D1000-	325000-	5
3179	Gear, Final Drive	B1000-	325000-	4
3306R	Cover, Rear Axle Housing, Rear	B1000- B1000-		4
3308	Gasket, Rear Axle Cover to Housing	B1000-	325000-	4
3346	Shaft, Rear Axle	B1000-11505		4
3347R	Spacer, Rear Axle Bearing (BR and BO only)		325000-	4
3349	Retainer, Rear Axle Felt	B1000-		$\frac{1}{4}$
3350R	Nut, Rear Axle Shaft	B1000-	325000-	$\frac{1}{4}$
3351	Gasket, Rear Axle Housing to Case	B1000-	325000-	$ \hat{4} $
3409	Washer, Rear Axle Oil Seal (Steel)	B1000-	325000-	4
3593	Axle, Rear	R11506_		4
3670	Shaft, Rear Axle, R. H. (BI only)		325000-	5
3671	Snait, Rear Axle, L. H. (Bl only)		325000-	5
3672 3674 D	Retainer, Rear Axle Felt (BI only)		325000-	5
8674R	Spacer, Rear Axle Bearing (BI only)		325000-	5
3730	Shaft, Rear Axle, R. H. (BR and BO only)		325000-	5
$3731 \\ 3733$	Shaft, Rear Axle, L. H. (BR and BO only)		325000-	5
769R	Retainer, Rear Axle Felt (BR and BO only)		325000-	5
719 719	Cover, Rear Axle Housing, Rear (BR and BO only)	· · · · · · · · · · · · · · · · · · ·	325000-	4
1220	Stud, Clutch Lever Bracket to Rear Axle Housing		325000-	5
1220	Dowel Pin, Rear Axle Housing to Transmission Case (2 used)	D1000	005000	١.
<b>1</b> 488	Stud, Rear Axle Housing to Main Case (2 used)	B1000-	325000-	4
625	Pipe Plug, Rear Axle Housing Drain	B1000-	325000-	4
2244	Pipe Plug, Rear Axle Housing Cover Oil Filler	B1000-	325000-	4
D7242	Concernith Dollows Doom Anda Danning Out of DI 1 1	B1000-	325000- 325000	4
D7272		D1000	325000-	5
D7292	Cup, Rear Axle Bearing, Outer (BI only)	B1000-	325000-	4
D7365	Cone with Rollers, Rear Axle Bearing, Inner	B1000-	325000-	5
D7366	Cone with Rollers, Rear Axle Bearing, Outer (B, BN,	D1000-	325000-	4
	BW, BR and BO)	B1000-	325000-	4
D7759	Alemite Zerk Fitting No. 1610	B1000- B1000-	$325000-\ 325000-$	4
	3	D1000	020000	•
1005	REAR WHEELS			
1325	Bolt, Rear Wheel (BI only)		325000-	5
A917	Rim, Demountable Drop Center. For 11.25x24, Low			
A 1 0 5 1	Pressure Rubber Tires	B1000-	325000-	5.
A1051	Drive Wheel, A1378R, Solid Cast with Stude and Nuts.			
	For 8.25 and 9.00x24, High Pressure Rubber Tires			
A 105C	(BI only)		325000-	5
A1056	Rim, Demountable with Side Ring and Lock Ring. For			
	A1378R Wheel, 8.25 and 9.00x24, High Pressure			i
A 1059	Rubber Tires (BI only)		325000-	5
A1058	Side Ring and Lock Ring. For 8.25 and 9.00x24, High Pressure Rubber Tires (BI only)			i
			325000-	5

Part	NAME AND DESCRIPTION	Serial I	Number	P
Number	NAME AND DESCRIPTION	B, BN, BW	BR, BO, BI	N
	REAR WHEELS—Continued			
B375	Drive Wheel with Rim Strip. (For Tires Size 7.50x36)			
2010	or 9.00x36)	B1000-		1
B667	Rim, Demountable Drop Center. For B633R and B679R		005000	١.
Dogg	Wheels, 9.00x28 Low Pressure Rubber Tires		325000-	1
.B823	Drive Wheel, B694R, Solid Cast with Studs and Nuts. For 11,25x24, Low Pressure Rubber Tires (BR and			
	BO only)		325000-	١.
B834	Drive Wheel, B694R, with Demountable Rim. For			
	11.25x24, Low Pressure Rubber Tires (BR and BO)		225000	
G + 0 = 0	only)		325000-	
.C1070	Drive Wheel with Rim Strip. For 11.25x24, Low Pressure Rubber Tires (BR and BO only)		325000-	
25R	Clamp, Drive Wheel Hub	B1000-	020000	١.
633R	Drive Wheel Solid Cast. For 9.00x28, Low Pressure			
00021	Rubber Tires (BR and BO only)		325000-	
634R	Clamp, Drive Wheel Rim. For B679R and B633R		995000	
405	Wheels Bir For Development Bessel		325000-	
635	Bolt, Rim Clamp to Rim. For B679R and B633R Wheels		325000-	
679R	Drive Wheel, Solid Cast Drive, For 9.00x28, Low			İ
	Pressure Rubber Tires (BI only)		325000-	
1479			005000	
4 5 4 6	only)		$egin{array}{c} 325000-\ 325000- \end{array}$	
1716	Bolt, Rear Wheel (BR and BO only)Stud, Rim Clamp to Drive Wheel (3/4"x3-1/2")	· · · · · · · · · · · · · · · · · · ·	325000-	
$0409 \\ 02106$	Rim Clamp. For A1378R Cast Wheel (BI only)		325000-	
2526R	Rim Clamp. For B694R Cast Wheel		325000-	
D1215	Rim Clamp. For B694R Cast Wheel	B1000-		
D1221	Drive Wheel, 48"x5-1/4", Flat Tire		325000-	
D1224	Wheel, Skeleton, Rear	B1000-		
	REAR WHEEL EQUIPMENT			
1685	Spacer, Skeleton Wheel Cast Lug	B1000-		
4686	Bolt, Skeleton Wheel Cast Lug	B1000-		
$1687 \\ 1298$	Lock Washer, Skeleton Wheel Cast Lug (Special) Spud Lug	${ m B1000-}\ { m B1000-}$	325000-	
B473	Road Band with Supports	B1000-		
C649	Cone Lug	B1000-	325000-	
3496R	Cast Lug Skeleton Rear Wheel	B1000-		
3500	Extension Rim, Rear Wheel, 5-1/4"	B1000-		
$8578 \\ 8658$	Support, Road Band (For AB473) Extension Rim, 7-1/2" Wide, Rear Wheels	B1000-	325000-	
5000 2744	Washer, on Drive Wheel Support to Road Band Support	B1000-		
21030	Clip, Rear Wheel Extension Rim	B1000-	325000-	
1517	Bolt, Sand Lug	B1000-	325000-	
C1646R	Button Lug	B1000-	325000-	
C2148 C21 <b>99R</b>	Support, Drive Wheel (For Road Band)	B1000- B1000-	325000-	
)2199K )233	Lug, Spade, 4" High	B1000- B1000-	325000-	
0411	Bolt, Spade Lug	B1000-	325000-	
0827	Washer, on Wheel Weight Hook Bolt, 1-17/32" Out-	774000	995000	
2000	side Diameter x11/16" Inside Diameter	B1000-	325000- 325000-	
D <b>93</b> 8 D1078	Washer, Spade Lug	B1000- B1000-	325000-	
D1078 D1283	Spade Lug, 5" High Lug, "A" Shaped, 2-Bolt, 5" High	B1000-	325000-	
02121	Spade Lug, Heavy Duty, 5" High	B1000-	325000-	
02184	Hook Bolt, Wheel Weight to Wheel	B1000-	325000-	
02186	Washer, Wheel Weight Hook Bolt (2" O.D.x25/32"	D1000	325000-	
02447	I.D.)	B1000- B1000-	325000-	
02629	Washer, Wheel Weight Bolt (1-7/16" O.D. x25/32"	D1000-	02000	
	I.D.)	B1000-	325000-	
1100/D	WHEEL SCRAPERS	B1000-		
A1084R A1085R	Bracket, R. H. Drive Wheel Scraper Bracket, L. H. Drive Wheel Scraper	B1000- B1000-		- 1
A1090R	Spacer, Drive Wheel Scraper Brackets	B1000-		
AA700	Holder, Drive Wheel Scraper Blade	B1000-		
AA701	Scraper Blade Assembly (Rear Wheel)	B1000-	1	.

Part	NAME AND DESCRIPTION		Number
Number		B, BN, BW	BR, BO, BI
	WHEEL SCRAPERS—Continued		
B549	Scraper, Front Wheel (B only)	D1000	
8657	Blade Front Wheel Coroner (P. only)	D1000-	
8866	Blade, Front Wheel Scraper (B only)	B1000-	
8867	Bar, Drive Wheel Scraper		326009-
	Blade, Drive Wheel Scraper		326009-
3868 3864 B	Bar, Drive Wheel Extension Rim Scraper		326009-
2264R	Holder, Drive Wheel Scraper Blade		326009-
2229	Stud, Drive Wheel Scraper Bracket	B1000-	
705R	Stud, Drive Wheel Scraper Bracket. Washer, Front Wheel Scraper to Knuckle.	B1000-	
	EMERGENCY BRAKE		
.348	Spring Brake Lever (BR only)		325000-
.981	End, Brake Band Adjusting		325000-
.983	Nut, Brake Band Adjusting		325000-
.985	Latch, Brake (BR only)		325000-
986	Pin, Brake Pedal (BR only)		325000-
.988R	Lever, Brake		325000-
1319	Pin, Brake Pedal Pivot (BI only)		325000-
1323	Pin, Brake Pedal (BI only)		325000-
A586	Pedal with Latch, Brake (BR only)		325000-
B567	Housing, with Lever Shaft, Brake (BR, only)		325000-
B568	Brake Band with Lining (BR only)		325000- 325000-
B570	Lever, Brake Band	• • • • • • • • • • • • • • • • • • • •	325000- 325000-
B632	Felt Washer Brake Housing		325000 325000
B777	Felt Washer, Brake Housing. Housing, with Pedal Pivot and Differential Bearing		323000-
2	Cup (BI only)		997000
B778	Band with Lining, Brake (BI only)	• • • • • • • • • • • • • • • •	
192	Coalest Differential Decrine Orill (Thin)		325000-
	Gasket, Differential Bearing Quill (Thin)		325000-
193	Gasket, Differential Bearing Quill (Thick)		325000-
194	Shim, Differential Bearing Quill (Steel).		325000-
238	Gasket, Brake Housing Opening Cover		325000-
639R	Latch, Brake (BI only)		325000
678R	Pedal, Brake (BI only)		325000-
715	Cover, Brake Housing Opening		325000
717	Shaft, Brake Band Anchor Lever		325000-
718	Retainer, Brake Housing, Felt		325000-
719R	Drum, Brake		325000-
721	Lining, Brake Band		325000-
723	Rod. Brake Operating		325000-
764	Pin, Brake Lever Pivot (BR only)		325000-
284R	Yoke, Brake Operating		325000-
1067	Pin, Brake Rod Yoke		325000-
1224	Spring, Brake Pedal (BI only)		
960	Spacer, Brake Lever Pivot.		325000-
1950	Spring, Brake Band Adjusting End		325000-
D7759	Alemite Zerle Fitting No. 1610		325000-
フロリオ	Alemite Zerk Fitting, No. 1610	• • • • • • • • • • • • • • • • • • • •	325000-
	DIFFERENTIAL BRAKES	_	
$151 \\ 321$	Screw, Brake Adjusting	B1000- B1000-	325000-
B277	Brake Housing, B218R, with Bushing	B1000- B1000-	325000-
B279	Brake Shee with Lining		
B282	Brake Shoe with Lining	B1000-	325000-
B330	Shaft and Drum, Brake	B1000-	
	Support, Brake Latch	B1000-	325000-
B676	Brake Housing, B636R, with Bushing, R. H.		325000-
B677	Brake Housing, B637R, with Bushing, L. H.		325000-
B678	Shaft and Drum, Brake, R. H.	<b></b>	325000-
B679	Shaft and Drum, Brake, L. H.	<u> </u>	325000-
219	Bushing, Brake Shaft (Inner)	B1000-	325000-
220	Guard, Brake Shaft Dust (Outer)	B1000-	325000-
223	Lining, Brake Shoe	B1000-	325000-
224	Roller, Brake Shoe	B1000-	325000-
225	Pin, Brake Shoe Roller	B1000-	325000-
226	Shaft, Brake Lever	B1000-	325000-
227	Pin, Brake Adjusting	B1000-	325000-
228	Spring, Brake Shoe	B1000-	325000-
231	Guard, Brake Shaft Dust (Inner)	B1000-	325000-
233	Washer, Brake Shaft Pinion.	B1000-	325000-
234	Pinion, Brake Shaft	${ m B1000-}$	325000-

	NAME AND DESCRIPTION	Serial N	lumber
Part Number	NAME AND DESCRIPTION	B, BN, BW	BR, BO, BI
•	DIFFERENTIAL BRAKES—Continued		
236R	Brake Pedal, R. H	B1000-	
237R	Brake Pedal L. H.	B1000-	
238	Gasket, Brake Housing to Transmission Case, L. H.		
	(R RN RW)	B1000-	
238	Gasket, Brake Housing to Transmission Case, R. H	B1000-	325000-
305	Latch, Brake	B1000-	007000
638	Bushing, Brake Shaft (Outer)	• • • • • • • • • • • • • •	325000-
639R	Latch, Brake		325000- 325000-
642R	Brake Pedal, R. H. Brake Pedal, L. H. Brake Pedal		325000-
643R 651	Gasket, Brake Housing to Transmission Case, L. H.		020000
391	(BO)		325000-
488	Stud, Brake Housing to Case	B1000-	325000 -
77759	Alemite Zerk Fitting No. 1610	B1000-	
2525	Pine Plug in Brake Housing, 1/8" Square Head		325000-
R	Washer, Brake Latch and Brake Lever Shaft	B1000-	325000-
	REAR WHEEL BRAKES-BI ONLY		
348	Spring, Brake Shoe		325000-
376	Key, Woodruff, in Brake Cross Shaft $(1/4''x1'')$		325000-
1363R	Carrier, Brake Shoe		325000-
1364	Screw. Brake Adjusting		325000-
1366	Pin. Brake Adjusting		325000-
1368	Facing, Brake Shoe		325000-
1371R	Lever, Brake Cross Shaft		325000-
1373R	Lever, Brake Hand	• • • • • • • • • • • • • • • • • • • •	325000- 325000-
1374	Rod, Hand Lever Pawl Latch Plate		325000-
1375 1376	Laten Plate Lever, Brake Cam		325000-
A1043	Brake Shoe with Facing		325000-
B805	Bracket, Brake Shaft with Latch Plate, L. H.		325000-
178	Pin. Brake Control Link		325000-
686	Cam Shaft, Rear Wheel Brake		325000-
687R	Bracket, Brake Shaft, R. H		325000-
689	Cross Shaft		325000-
690	Link, Control		325000- 325000-
2594	Roller, Brake Shoe		325000-
2595	Pin, Brake Shoe Roller Cam, Brake		325000-
$2596 \\ 2606$	Paul Hand Laver	· · · · · · · · · · · · · · · · · · ·	
2608	Pawl, Hand Lever		325000-
2609	Button, Hand Lever Pawl Rod		325000-
077 <i>C</i>	FRONT AXLE AND FRONT END SUPPORT Bushing, Front Axle Pivot Pin (Front) (BW only)	B1000-	
.876 .877	Bushing, Knuckle Pin (4 used) (BW only)	B1000-	
880	Pin, Front Axle Pivot (Front) (BW only)	B1000-	
881	Pin. Front Axle Pivot (Rear) (BW only)	${ m B1000-}$	
882	Bushing, Front Axle Pivot Pin (Rear) (BW only)	B1000-	
886	Lock Screw, Tapered (BW only)	B1000-8974	
.887	U-Bolt, Front Axle (BW only)	B1000-	
.890	Washer, Front Wheel Knuckle Thrust (BW only)	B1000-	
1101	Bolt, Front Axle Lock (BW only)	${ m B1000-}$	326225-
.1297R		B1000-	520225-
A648	Knuckle with Spindle (BW only)	B1000- B1000-8973	
A649 A650	Axle, Front, with Bushings (BW only)	B1000-8973	
A729	Housing, Front Axle, with Pivot Pins (BW only)	B8974-	
A730	Knee, with Bushing and Pin, Front Axle (BW only)	B8974-	
B244	Support, Complete, Front End (B only)	B1000-3042	
B411	Axle, Front, with Bearing Spacer (BN only)	B1804-	
B429	Axle, Front, with Bearing Spacer (BN only)	B1000-1803	
B437	Support, Front End, with Studs	B3043-	
B452	Bracket, Front Axle Pivot with Bushing (BW only)	B1000-	225000
B618	Radius Rod, with Pivot (BR and BO only)		325000- 325000-
B641	Front Wheel Knuckle with Bushings and Studs		
38771 $3112$	Radius Rod with Pivot (BI only)	B1000-	525000-
	Nuc, Front Axie Knuckie Spindle (BW only)		
3547	Spacer, Front Axle Bearing (BN only)	${f B1804}-$	

Part	NAME AND DESCRIPTION	Serial	Number	_[.
Number	WIME AND DESCRIPTION	B, BN, BW	BR, BO, BI	_   ]
	FRONT AXLE AND FRONT END			
	SUPPORT—Continued			
548R	Nut, Front Axle Bearing, Adjusting (BN only)	B1804-		
549	Lock Plate, Front Axle Nut (BN only)	B1000_		
550	Screw, Front Axle Lock Plate (BN only)	B1000_		.
551 565	Nut, Front Axle (BN only)	B1000-		.
661R	Stud, Pedestal to Front End (4 used)	B3043-		
809	Support, Front End (BI only) Spindle Pin	• • • • • • • • • • • • • • • • •	325000-	
810	Washer, Spindle Pin	• • • • • • • • • • • • • • • • • • • •	325000- 325000-	
311R	Front Axle		325000-	
313R	Support, Front End (BR and BO only)		325000_	
314	Stud, Radius Rod Pivot		325000_	
815	Busning, Radius Rod Pivot		325000-	İ
316 317	Pin, Front Axle Pivot		325000-	
318	Pin, Front Axle Pivot Pin (Drilled)		325000-	
342	Taper Bolt, Spindle Pin Bushing, Front Wheel Knuckle (4 used)		325000-	1
535	Nut, Hex., Castellated, on Front Axle (BN only)	R1000		1
186	Pin, Thrust Washer Anchor (BW only)	B8971_		1
1881	Dust Cap. Knuckle		325000-	
2189	wasner, Radius Rod Pivot		325000-	
7759	Alemite Zerk Fitting, No. 1610, Front Axle and Knuckles			
7759	(5 used)		325000-	
71100	Alemite Zerk Fitting, No. 1610, in Front Axle Pivot	T04.000		
7759	Pin (BW only) Alember Zerk Fitting, No. 1610, in Front Axle Knee	$\rm B1000-$		
	(BW only).	B1000-		
7760	Alemite Zerk Fitting, No. 1612, Radius Rod Pivot	D1000-	325000-	
2198	Stud, Pedestal to Front End (4 used)	B3043-		
	FRONT WHEELS AND FRONT WHEEL EQUIPMENT			
31R	Nut Front Whool Versille (DW 1)	B1000-		ĺ
15	Guide Band, Front Wheel, 1-1/2" High (BW, BO and	D1000-		İ
	BR only)	B1000-	325000-	
77	Guide Band, Front Wheel, 2" High (BW only)	$\overline{\mathrm{B1000}}-$		
$235\mathrm{R} \ 236\mathrm{R}$	Hub, Front Wheel (Part of AA847) (BN only)	${ m B}13820-$		
230K 1663	Flange, Front Wheel (Part of AA847) (BN only)	${ m B}13820-$		
847	Washer, Front Wheel, Felt (BW only). Wheel, Front, with Bearing Cups (Tire Sizes, 7.50x10)	${ m B1000-}$		
.011	and 9.00x10 (BN only)	D1000		
3241	Hub Cap, B88R, with Oil Fitting, Front Wheel (B and	B1000-		l
	BN)	B1000-		
3358	Front Wheel, with Bearing Cups, less Hub Cap (B only)	B1000-		
378	Wheel, Front, with Bearing Cups and Rim Strip (Tire)			
115	Size, 5.00x15) (B only)	B1000-		
3415 $3427$	Size, 5.00x15) (B only)	B1000-		1
8474	Front Wheel with Races (BN only) Felt Washer, Front Wheel	B1000-	997000	
642	Front Wheel with Bearing Cups.	B1000-	325000-	
8688	i wheel, riolit, with bearing thing and Rim Strin Fort		325000-	
	5.25 and 5.50x16 Low Pressure Rubber Tires (BI			
1440	only)		325000-	
119	Hub Cap with Zerk Fitting (BW, BR, BO and BI only)	B1000-	325000-	
885	wheel, Front, with Bearing Races (BW only)	B1000-		
1088	Wheel, Front, with Bearing Races and Rim Strip	70.000		
0	(5.25x16 or 5.50x16) (BW only). Band, Front Wheel Guide (B only).	B1000-	· · · · · · · · · · · · · · · · · · ·	
9	Felt Retainer, Front Wheel	B1000-	995000	
02	Gasket, Front Wheel Hub Cap (B and BN only)	B1000- B1000-	325000-	
03R	Nut, Front Wheel Bearing (B. BN. BI, BO, BR. only)	B1000- B1000-	325000-	
52	Guide Band, I-1/2" High (RN only)	B1000-	020000-	
57	Guide Band, 2" High (Bonly)	B1000-		
59	HOOK Bolt, for Attaching Front Wheel Weights in			Ì
	Assembly AB426 (Bonly)	B1000-		
	Extension Rim (R only)	B1000-		
75R 05				
75R 05 77	Guide Band (2-1/2" High) (B only). Gasket, Front Wheel Hub Cap (BW, BI, BO and BR	B1000- B1000-	325000-	

Part	NAME AND DESCRIPTION		Number	P
Number		B, BN, BW	BR, BO, BI	1
	FRONT WHEELS AND FRONT WHEEL			
	EQUIPMENT—Continued			
722	Extension Rim, 5" Wide		325000-	1
1732	Guide Band, 2-1/2" High (BW only)	B1000-		1
2309	Clip, Front Wheel Extension Rim	B1000-		1
335	Retainer, Front Wheel, Felt (BW only)	B1000-		
2184	Hook Bolt, without Nut, for Front Wheel Weights	DIOOO		1
	(BW only)	B1000-		
2186	Washer, Plain, Hook Bolt (BW only)	B1000-		
7216	Cone with Rollers, Front Wheel, Outside Bearing	DIOOO		
	(RW only)	${ m B1000-}$		
7222	Cone with Rollers, Front Wheel, Inside Bearing (B,	131000		
	BL BO and BR)	${ m B1000-}$	325000-	
07222	Cone with Rollers, Front Wheel, R. H. and L. H.			
	Bearings (BN)	B1000-		
7224	Cone with Rollers, Front Wheel, Inside Bearing (BW)			
	only)	B1000-		
7266	Cup, Front Wheel, Inside Bearing (B, BI, BO and BR)	B1000-	325000-	
7266	Cup, Front Wheel, R. H. and L. H. Bearings (BN)	B1000-		
7266	Cup, Front Wheel, Outside Bearing (BW)	B1000-		
7270	Cup, Front Wheel, Inside Bearing (BW only)	B1000-		
7356	Cone with Rollers, Front Wheel, Outside Bearing (B,			
	BI, BO and BR only)	${ m B1000-}$	325000-	
07402	Cup, Front Wheel, Outside Bearing (B, BI, BO and			
	BR only)	B1000-	325000-	
7759	Alemite Zerk Fitting, No. 1610, Front Wheel Hub Cap			
	(B, BW, BI, BO and BR only)	${ m B1000-}$	325000-	
7759	Alemite Zerk Fitting, No. 1610 (BN only)	${ m B1000-}$		
	PEDESTAL			
76	Stop Pin, Steering Sector (B and BN)	${ m B1000-}$		1
875	Stop Pin, Steering Sector (BW only)	B1000-		
377	Bushing, Pedestal, Lower (1 used) (BW only)	B1000-		
3213	Housing, Steering Worm, Front, with Bearing Cup	${ m B1000-}$		
3410	Pedestal, with Bushing and Stop Pin (BN only)	${f B1804}-$		
3428	Pedestal, with Bolts (BN only)	B1000-1803		.
3451	Pedestal, with Bushing, Stop Pin, and Bearing Cups			
	(BW only)	B1000-		
3496	Pedestal, B100R, with Stud and Stop Pin (B only)	B1000-		
9	Gasket, Steering Worm Housing, (Thin)	B1000-		
30	Gasket, Steering Worm Housing, (Medium)	B1000-		
31	Gasket, Steering Worm Housing, (Thick)	B1000-		- 1
$\frac{12}{12}$	Packing, Steering Shaft, (3 used)	B1000-		
33	Nut, Steering Shaft Packing	B1000-		
14	Gasket, Steering Gear Housing Cover	B1000-		- 1
5	Cover, Steering Gear Housing	B1000-		- 1
.01	Bushing, Pedestal, Lower (Bonly)	B1000-		
$\begin{array}{c} 06 \\ 07 \end{array}$	Packing, Spindle Eccentric Bushing	B1000-		
08R		B1000-		
.00K 645	Eccentric Bushing, Steering Spindle	B1000-		
665	Stud, Pedestal to Front End	B1000-		
479	Stud, Pedestal to Front End	B3043-		
.479 )7759	Alemite Zerk Fitting, Upper and Lower Pedestal Bear-	B1000-3043		
71100	ings, No. 1610	TD:1000		1
2198	Stud, Pedestal to Front End.	B1000-		
2525	Pipe Plug, Steering Gear Housing Drain	B3043-		
	Tipo Trug, Decering Gent Housing Diam	m B1000-		1
	STEERING PARTS			
391	Arm, Steering (BW only)	D1000		
392	Rod, Drag Link (BW only)	B1000-		
392 393	Clamp Half, Drag Link (8 used) (BW only)	B1000-		
946R	Bracket, Steering Shaft Bearing	${ m B1000-}$		
A567	Steering Shaft with Worm.			
B214	Bearing with Bushing, Steering Shaft (Upper).	D1000	325000-	-
B214 B212	Steering Shaft and Worm	B1000-		1
B212 B218	Steering Share and Worm	B1000-	225000	
B243	Steering Wheel Double Knuckle with Spindle (B only)	B1000-	325000-	-
B408	Yoke and Spindle, Front Wheel (BN only)	B1000-8000		
<b>₽</b> ₹00	Tone and opinite, Front wheel (DN only)	B1000-		٠.

Part	NAME AND DESCRIPTION	Serial	1
Number		B, BN, BW	BR, BO, BI
	STEERING PARTS—Continued		
B486	Double Knuckle with Spindle (B only)	B8001-	
B644	Drag Link, Complete (BR and BO only)		325000-
B770	Drag Link, Complete (BI only)		
C352	Cover, Drag Link, Dust (BW only)	B1000-	
37	Bushing, Steering Shaft, Upper Bearing	B1000-	325000-
104	Pivot Plate, Double Knuckle, Lower (B and BN only)	B1000-	
105	Washer, Steering Spindle, Lower Thrust (B and BN		
110	only)	B1000-	
111	Sector, Steering	B1000- B1000-	
111	Washer, Steering Sector	B1000- B1000-	
389	Support, Steering Shaft, Rear	B1000-	
392R	Bracket, Steering Shaft Bearing	B1000-	
573	Spindle, Steering (BW only)	B1000-	
754	Tube, Vertical Steering Shaft		325000-
780	Shaft, Steering Gear, Vertical	1	325000-
781	Wheel, Steering Worm		325000
782R	Housing, Steering Gear Ball Stud Bearings, Drag Link and Tie Rod		325000-
786 787	Ball Stud Bearings, Drag Link and Tie Rod		325000-
187 788	Screw Plug, Drag Link and Tie Rod		325000-
78 <b>9</b>	Arm, Steering Gear. Support, Steering Shaft, Rear.		325000- 325000-
803	Steering Arm, R. H.		325000-
304	Steering Arm, L. H.		325000-
305	Stud, Steering Arm to Knuckle (4 used)		325000-
307 ·	Tie Rod		325000-
308	End, Tie Rod		325000-
312_	Bushing, Steering Gear Shaft, Vertical (Lower)		325000-
329R	Arm, Steering Gear (BW only)	B1000-	
838	Bearing, Ball Stud (BW only) Screw, Drag Link End Plug (BW only)	B1000-	
840 977	Screw, Drag Link End Plug (BW only)	B1000-	
1109	Adjusting Screw, Steering Gear Shaft	D1000	325000-
1220	Dowel Pin, Steering Housing	B1000-	325000-
1231	Gasket, Steering Worm Housing (Thick)		325000-
1242	Gasket, Steering Worm Housing (Thin)		325000-
342	Key, Steering Wheel	B1000-	325000-
467	Key, Steering Wheel Washer, Steering Arm Shim (BW only)	B1000-	
1766R	Adjusting Nut, Steering Worm		325000-
1768	Washer, Oil Seal and Steering Worm Adjusting Nut		325000-
1769R	Housing, Steering Worm		325000-
1771 1771	Nut, Steering Wheel to Shaft		325000-
07205	Nut, on Tie Rod Ends Roller Assembly, Steering Worm		325000-
07253	Cup, Steering Worm Bearing		$egin{array}{c} 325000-\ 325000- \end{array}$
7264	Cup, Steering Shaft Worm Bearing	B1000-	323000-
7364	Cone, with Rollers, Steering Shaft Worm	B1000-	
7759	Oil Fitting Alemite Hydraulic, No. 1610, Steering Worm	21000	
	Housing		325000-
27759	Alemite Zerk Fitting, No. 1610, Drag Link and Tie Rod		325000-
07759	Alemite Zerk Fitting, No. 1610, in Drag Link Rod End	B1000-	
07759	Alemite Zerk Fitting, No. 1610, Steering Shaft Lower		007000
4R	BushingStud, Steering Housing to Case, 1/2"x1-11/16"		325000-
71V	blud, bleering flousing to Case, 1/2"XI-II/10"		325000-
	DRAWBAR		-
333		B1000-	
334	Nut, Drawbar Clevis, (Special)	21000	
	BO only)		325000-
506	End. Drawbar	B1000-	
507	Pin, Drawbar Roller (BR and BO only) Roller, Drawbar (BR and BO only)		325000-
350R	Roller, Drawbar (BR and BO only)		325000-
1020	End, Drawbar (BR and BO only)		325000-
1307R B235	Cievis, Drawbar (BI only)	D1000	325000-
B233 B579	Clevis, Drawbar (BI only) Swinging Drawbar Swinging Drawbar (BR and BO only) Drawbar Support with Brake Lever Pivots (BR and BO	D1000-	225000
B580	Drawbar Support with Rrake Lover Pivots (RR and RO		325000-
	only)		325000-
			J

Part	NAME AND DESCRIPTION		Number
Number		B, BN, BW	BR, BO, BI
	DRAWBAR—Continued		
Dee 4			325000-
B774	Drawbar Assembly (BI only)	TD1000	
66R	Roller, Drawbar	B1000-	325000-
67	Pin, Drawbar Roller	B1000-	
68	Clevis, Drawbar	B1000-	
70	Support, Drawbar, R. H	${ m B1000-}$	
71	Support, Drawbar, L. H.	B1000-	
72	Support Drawbar Rear (B. BN, BW, BR and BO)	B1000-	
765	Support, Drawbar, Front (BR and BO only)		325000-
349	Spacer, Drawbar Support (B, BN, BW, BR and BO)	B1000-	325000-
2545	Pin, Drawbar Clevis (Drilled) (BI only)		325000-
1010			
PAD	SEAT	B1000-	
30R	Body, Seat Support		
222	Channel, Seat Support Bolt, Seat to Channel Support (B, BN, BW, BR, BO)	B1000-	007000
317	Bolt, Seat to Channel Support (B, BN, BW, BR, BO)	B1000-	325000-
333	Nut, Seat Spring Bolt, Special (B, BN, BW, BR, BO)	B1000-	325000-
618	Spring Seat (B. BN, BW, BR and BO)	${ m B1000-}$	325000-
319	Bolt. Seat Spring, 9" Long (B. BN, BW, BR and BO)	B1000-	325000-
316	Spacer, Seat Bolt (BI only)		325000-
1974	Support, Seat (BI only)		325000-
D1298	Frame, Trailer Patrol Seat (BI only)		325000-
01299	Cushion, Trailer Patrol Seat (BI only)		325000-
312 <i>33</i> 341	Channel, Seat Support (BR and BO only)		325000-
345	Strap, Seat Channel Stop (BR and BO only)		325000-
	Strap, Seat Channel Stop (Dit and DO only)		
347	Strap, Seat Spring Bolt (BR and BO only)		
.980	Pin, Channel Seat Support (BR and BO only)		
982R	Washer, Seat Spring (B, BN, BW, BR and BO)	B1000-	325000-
.985	Spacer, Seat Clamp (B, BN, BW, BR and BO)	B1000-	325000-
L796	Seat (B, BN, BW, BR and BO)	B1000-	325000-
1797	Nut. Seat Clamp (B. BN, BW, BR and BO)	B1000- B1000-	325000-
2266	Stud, Seat Support to Rear Axle Housing (BI only)		325000-
2019	Stud, Seat Support Body	B1000-	
-010	State Support Body		
D000	PLATFORM	D1000	
B299	Platform, with Brake Latch Supports	B1000-	
B330	Support, Brake Latch	B1000-	
B552	Platform, with Support and Cross Angle (BR and BO		
	only)		325000-326008
B740	Platform, with Support and Cross Angle (BR and BC		200000
	only)		326009-
B782	Platform, with Supports and Cross Angles (BI only)		325000-
680	Platform (BI only)		325000-
683	Platform Brace (Flat) (BI only)		325000-
819	Platform (BR and BO only)		325000-
820	Support, Platform, R. H. (BR and BO only)		325000-326008
821	Support, Platform, L. H. (BR and BO only)		325000-326008
822	Cross Angle, Platform, 53-5/8" Long (BR and BO only)		325000-326008
860	Cross Angle, Platform, 52-1/4" Long		326009-
861	Support, Platform, R. H.		326009-
862	Support, Platform, L. H.		326009-
J <b>U</b> 4	Support, Hattorin, 12. II		
	FENDERS	701000	
792R	Bracket, Fender, R. H. and L. H.	B1000-	
$\mathbf{A467}$	Fender, Complete, R. H	B1000-	
$\mathbf{A468}$	Fender, Complete, L. H	B1000-	
B624	Fender, R. H. (BR and BO only)		325000-326008
m B625	Fender, L. H. (BR and BO only)		325000-326008
B628	Guard, Pulley		325000-
B655	Citrus Fender, R. H.		325000-326008
	Citrus Fender, L. H.		325000-326008
B656	Character City Rev. Jan. D. H. Event		
$_{ m B559}$	Support, Citrus Fender, R. H., Front		325000-
B736	Fender, R. H. (BR and BO only)		326009-
B737	Fender, L. H. (BR and BO only)		326009-
.B742	Citrus Fender, R. H.		326009-
B743	Citrus Fender, L. H.		326009-
B784	Fender, R. H. (BI only)		325000-
	Fender, L. H. (BI only)		325000-
D (AA			325000-
	Duct (Luard Brake (RI only)		
.B785 .B788 3732	Dust Guard, Brake (BI only)		325704-

	VIII IND DESCRIPTION	Serial 1	Number	
Part Number	NAME AND DESCRIPTION	B, BN, BW	BR, BO, BI	Plate No.
B630 B644 B835 B836 B837 B838 B839 B840	FENDERS—Continued Support, Citrus Fender, L. H., Front. Dust Shield Extension, L. H. (BO only) Dust Shield, R. H. Dust Shield, L. H. Dust Shield Extension, R. H. Dust Guard, Brake (BR and BO only) Brace, Fender, R. H., Front Brace, Fender, L. H., Front		325000- 325000- 325000- 325000- 325000-325703 325000-	68 68 68 68 68 68 67
A470 A471 A500 A1134 AA1084 AB210 AB336 AB706 AB819 AB820 AB827 AB828 AC600 B281 B465R C1300 C2175 C2331 D465	MAGNETO Clamp, Spark Plug Cable, Rubber Clip, Spark Plug Cable Gasket, Magneto to Governor Case Insulator, Spark Plug, Rubber Porcelain, for AC600, No. 2 Spark Plug only Magneto Conduit, Spark Plug Cable Magneto Cable, Spark Plug, Complete, R. H. Cable, Spark Plug, Complete, L. H. Snield, Spark Plug Shield and Cable Conduit Tube, Spark Plug Spark Plug, No. 2 Flange, Magneto Drive Clamp, Spark Plug Cable, Rubber Stud, Magneto to Governor Case (One used) Porcelain for AC600 Spark Plug, C4 and 3X only Gasket, Spark Plug	B1000- B1000- B1000- B1000- B1000- B1000- B1000- B1000- B1000- B1000- B1000- B1000- B1000- B1000- B1000- B1000- B1000- B1000- B1000-	325000- 325000- 325000- 325000- 325000- 325000- 325000- 325000- 325000- 325000- 325000- 325000- 325000- 325000- 325000- 325000- 325000-	69 69 69

Part Number	NAME AND DESCRIPTION	Magneto Serial Number	Plate No.
	MAGNETO PARTS (For AB210 Magnetos for Tractors B1000-14037 325000-325600)		
A692	Insulating Strip, Distributor	5124-	70
A695	Gasket, Brush Holder, Cork.	5124-	70
A698	Nut, Brass, Primary Lead Wire	5124-	70
A698	Nut, Brass, Stationary Contact Screw.	5124-	70
A700	Snap Ring, Distributor Shaft		70
A701	Screw, Bridge Clamp, Cadmium Plated, Fillister Head Machine	5124-	70
A702	Washer, Cork, Distributor Bearing Oil Seal.	5124-	70
A702	Washer, Cork, Rotor Shaft	5124-	70
A703	Retainer, Distributor Bearing Oil Seal Washer	5124-	70
A704	Washer, Flat, Distributor Bearing.	5124-	70
A705	Screw, Distributor Rotor, Cadmium Plated, Fillister Head Machine	5124-	70
A705	Screw, Breaker Bar Clip, Cadmium Plated, Fillister Head Machine	5124-	70
A706	Snap Ring, Distributor Bearing Cup.	5124-	70
A707	Spacer, Distributor Bearing Cup.	5124-	70
A708	Lock Nut, Stationary Contact Point Screw.	$5\overline{124}-$	70
A709	Screw, Stationary Contact Support	5124-	70
A710	Support, Stationary Contact	5124-	70
A712	Insulator, Stationary Contact Support.	$5\overline{124}-$	70
A715	Pin, Breaker Bar Fulcrum	5124-	70
A716	Insulating Strip, Rotor Bearing.	5124-	70
A717	Insulating Washer, Rotor Bearing	5124-	70
A718	Terminal, Primary Lead Wire	5124-	70
A721	Retainer, Cork Washer, Rotor Shaft Bearing	5124-	70
A722	Rotor Gear	5124-	70
A723	Key, Woodruff, Distributor Shaft	5124-	70
A766	Lock Washer, Stationary Contact Support Screw, Cadmium Plated	5124-	70
A766	Lock Washer, Breaker Bar Clip Screw, Cadmium Plated	5124-	70
A766	Lock Washer, Primary Lead Nut, Cadmium Plated	5124-	70
A766	Lock Washer, Distributor Rotor Screws, Cadmium Plated	5124-	70

Part Number	NAME AND DESCRIPTION	Magneto Serial Number	Pl N
	MAGNETO PARTS—Continued		
	(For AB210 Magneto for Tractors B1000-14037)		
<b>5</b> 00	325000-325600)	E104	7
766	Lock Washer, Condenser Screws, Cadmium Plated	$5124-\ 5124-$	1 7
767 767	Lock Washer, Frame Cover Screws, Cadmium PlatedLock Washer, Brush Holder Screws, Cadmium Plated	5124- 5124-	1
767 768	Lock Washer, Bridge Clamp Screw, Cadmium Plated	5124-	1
768	Lock Washer, End Cap Screw, Cadmium Plated	$51\overline{24}-$	,
769	Screw, End Cap, Cadmium Plated, Fillister Head Machine	5124-	
770	Gasket, End Cap	5124-	1
394	Pin, Rotor Gear	5124-	
1102	Rivet, Stationary Contact Support	$5124-\ 5124-$	
$1103 \\ 1104$	Insulator, Stationary Contact Support Rivet	5124- 5124-	
A414	Brush Holder with Screws	5124 -	
A415	Distributor Brush with Spring.	5124-	
A416	Bridge Clamp with Rivet	5124-	
A417	Coil Complete	5124-	
<b>A</b> 418	Breaker Bar with Contact Point	5124-	
A419	Bearing, Distributor	5124-	
A419	Bearing, Rotor Shaft. Distributor Shaft with Gear.	5124- 5124-	
A422 A423	Screw, with Point and Nut, Stationary Contact	5124- 5124-	
A423 A424	End Cap Assembly	5124-	
A425	Condenser with Lead Wire.	5124-	
A428	Primary Lead Wire with Terminals	5124-	-
B379	Collector Brush with Spring	5124-	
B380	Distributor, Complete	5124-	
B383	Rotor with Gear without Bearing	5124-	
B384 B385	Frame with Lead Wire	$5124-\ 5124-$	
рэоэ B386	Shell, Impulse Coupling with Spring Clip	5124-	
507	Screw, Frame Cover	5124-	
508	Cover, Frame Top	5124-	
509	Gasket, Frame Top Cover (Cork)	5124-	
510	Screw, Brush Holder, Cadmium Plated	5124-	
514	Screw, Condenser, Cadmium Plated, Round Head Machine	5124-	
515 516	Oil Seal, Frame (Cork)	$5124-\ 5124-$	
516 517	Spring, Impulse Coupling.	5124-	
518	Holder, Oil Wick	5124-	
519	Oil Wick.	5124-	
520	Lock Washer, Cam Wick Holder	5124-	-
521	Clip Impulse Coupling Spring	5124-	
522	Rivet, Impulse Coupling  Shim, Copper, Rotor Bearing (.002", Thin)  Shim, Copper, Rotor Bearing (.004", Medium)  Shim, Copper, Rotor Bearing (.006", Thick)	5124-	
523	Shim, Copper, Rotor Bearing (.002", Thin)	$5124-\ 5124-$	
$524 \\ 525$	Shim, Copper, Rotor Bearing (1994), Medium)	5124-	
594	Screw, Impulse Stop	5124-	
595	Rivet. Impulse Stop	5124-	
1330	Lock Wire, Armature Shaft Nut	5124-	
1334	Pawl. Impulse Drive Member	5124-	
1335	Key, Woodruff, Impulse Coupling	5124-	
	(For AB706 Magneto for Tractors B14038-)		
eno	325601-)	56577-	
392 . $395$	Insulating Strip, Distributor Bearing	56577-	
698	Nut, Hex., Primary Lead, Cadmium Plated	56577-	
698	Nut. Hex Stationary Contact Screw	56577-	
700	Snan Ring Distributor Shaft	56577-	
701	Screw, Bridge Clamp, Cadmium Plated, Fillister Head Machine	56577-	
702	Cork Washer, Distributor Bearing Oil Seal	56577-	
702	Cork Washer, Rotor Shaft	56577-	
$703 \\ 704$	Retainer, Distributor Bearing Oil Seal Washer. Washer, Flat, Distributor Bearing.	56577- 56577-	
$704 \\ 705$	Screw, Distributor Rotor, Cadmium Plated, Fillister Head Machine.	56577-	
705	Screw. Breaker Bar Clip. Cadmium Plated, Fillister Head Machine	56577-	
706	Snap Ring, Distributor Bearing Cup	56577-	

Part Number	NAME AND DESCRIPTION	Magneto Serial Number	Pla No
	MAGNETO PARTS—Continued		
	(For AB706 Magneto for Tractors B14038-)		
1707	Spacer, Distributor Bearing Cup	56577-	70
708	Lock Nut, Stationary Contact Screw and Point	56577-	70
709	Screw, Stationary Contact Support	56577-	70
710	Support, Stationary Contact	56577 -	7
712 715	Insulator, Stationary Contact Support Pin, Breaker Bar Fulcrum	56577- 56577-	7
716	Insulating Strip, Rotor Bearing	56577-	$\begin{vmatrix} 7 \\ 7 \end{vmatrix}$
$7\overline{17}$	Insulating Washer, Rotor Bearing.	56577-	7
718	Terminal Connection, Primary Lead Wire	56577-	7
.721 .722	Retainer, Rotor Shaft Bearing Cork Washer	56577-	7
723	Gear, Rotor. Key, Woodruff, Distributor Shaft.	56577- 56577-	$\frac{7}{7}$
766	Lock Washer, Stationary Contact Support Screw, Cadmium Plated	56577-	17
766	Lock Washer, Breaker Bar Clip Screw, Cadmium Plated	56577-	7
766	Lock Washer, Lead Wire Nut, Cadmium Plated	56577-	7
.766 .766	Lock Washer, Distributor Rotor Screws, Cadmium Plated  Lock Washer, Condenser Screws, Cadmium Plated	56577-	7
.767	Lock Washer, Frame Cover Screws, Cadmium Plated	56577 56577	$\begin{array}{ c c c c c c c c c c c c c c c c c c c$
767	Lock Washer, Brush Holder Screws, Cadmium Plated	56577-	17
768	Lock Washer, Bridge Clamp Screws, Cadmium Plated	56577-	7
768	Lock Washer, End Cap Screw, Cadmium Plated	56577-	7
.769 .770	Screw, End Cap, Cadmium Plated, Fillister Head Machine	56577-	7
.894	Gasket, End Cap Pin, Rotor Gear	56577 56577	$\frac{7}{7}$
1102	Rivet, Stationary Contact Support	56577-	7
1103	Insulator, Stationary Contact Support Rivet	56577-	7
1104	Insulator, Stationary Contact Support Screw	56577-	7
A414 A415	Brush Holder with Screws (less Brush)	56577-	7
A416	Distributor Brush with Spring	56577 56577	$\begin{vmatrix} 7 \\ 7 \end{vmatrix}$
A417	Coil. Complete	56577-	17
A418	Coil, CompleteBreaker Bar Assembly with Contact Point	56577-	7
A419	Bearing, Distributor	56577-	7
A419 $A422$	Bearing, Rotor Shaft.	56577-	7
A423	Distributor Shaft with Gear	56577- 56577-	$\begin{vmatrix} 7\\7 \end{vmatrix}$
A424	End Cap Assembly	56577-	7
A425	Condenser with Lead Wire	56577-	7
A428	Lead Wire, Primary, with Terminals	56577-	7
B379 B380	Collector Brush with Spring. Distributor Rotor (Complete).	56577-	7
B383	Rotor Assembly with Gear (less Bearings).	56577- 56577-	1 7
B384	Frame with Lead Wire	56577-	17
$\mathbf{B386}$	Impulse Coupling Shell with Spring Clip	56577-	7
B707 $507$	Impulse Drive Member with Pawls	56577-	7
508	Screw, Frame Cover Cover, Frame Top	56577— 56577—	$\begin{vmatrix} 7 \\ 7 \end{vmatrix}$
509	Gasket, Frame Top Cover	56577-	17
510	Screw, Brush Holder	56577-	7
514	Screw, Condenser	56577-	7
515 516	Oil Seal, Frame (Cork)	56577-	7
517	Nut, Impulse Coupling. Spring, Impulse Coupling.	56577 56577	$\begin{array}{ c c c c c c c c c c c c c c c c c c c$
518	Holder, Oil Wick.	56577-	17
519	Oil Wick	56577-	7
520	Lock Washer, Cam Wick Holder	56577-	7
521 522	Spring Clip, Impulse Coupling	56577-	7
522 523	Rivet, Impulse Coupling Spring Clip. Shim, Copper, Rotor Bearing (.002", Thin) Shim, Copper, Rotor Bearing (.004", Medium) Shim, Copper, Rotor Bearing (.006", Thick)	56577- 56577-	$\begin{vmatrix} 7\\7 \end{vmatrix}$
524	Shim, Copper, Rotor Bearing (.004", Medium)	56577— 56577—	1 7
525	Shim, Copper, Rotor Bearing (.006", Thick)	56577-	7
594	Screw, Impulse Stop	56577-	7
595	Rivet. Impulse Pawl	56577-	7
31330 $31334$	Lock Wire, Armature Shaft Nut. Pawl, Impulse Drive Member	56577— 56577—	$\begin{array}{ c c c c c c c c c c c c c c c c c c c$
1335	Woodruff Key, Impulse Coupling.	56577-	7

	NAME AND DESCRIPTION	Serial N	Number	P
Part Number	NAME AND DESCRIPTION	B, BN, BW	BR, BO, BI	N
	CARBURETOR			
B237	Carburetor, Complete	B1000-	325000-	7
B331	Body, Carburetor	B1000-	325000-	7
B332	Throttle Lever Assembly	B1000-	325000-	7
149	Bowl Casting	B1000-	325000-	7
150	Nut, Bowl Retaining	B1000-	325000-	7
151	Plug, Economizer	B1000-15984	325000 - 325560	7
152	Disk, Throttle	B1000-	325000-	7
.53	Choker Disk, Air Valve	B1000-	325000-	7
:56	Nozzle	B1000-	325000-	7
.57	Gasket, Bowl Nut	B1000-	325000-	7
.59	Bushing, Throttle Shaft, Upper	B1000-	325000- 325000-	,
60	Bushing, Throttle Shaft, Lower	B1000- B15985-	325561-	
555	Plug, EconomizerFloat Valve and Seat Assembly	B1000-	325000-	-
$501 \\ 502$		B1000- B1000-	325000-	-
304 392	Shaft, ThrottleBushing, Fuel Line	B1000- B1000-	325000-	-
121	Drain Cock	B1000-	325000-	7
-18	Screws, Choker Disk.	B1000-	325000-	-
2458	Load Needle	B1000-	325000-	,
2460	Choker Lever and Shaft Assembly	B1000-	325000-	,
2461	Idle Needle	B1000-	325000-	,
2462	Strainer, Complete	B1000-	325000-	,
-0	Spring, Throttle Stop	B1000-	325000-	'
-O V	Screw and Washer, Float	B1000-	325000-	. 1
w	Clamp Screw, Throttle Lever Adjusting Screw	B1000-	325000-	′
w	Screw, Throttle Lever	B1000-	325000-	,
ŵ	Friction Ball, Needle Valve	B1000-	325000-	′
	Plug Screw for Drilled Holes	B1000-	325000-	'
W	Spring, Friction Ball	B1000-	325000 -	′
$\ddot{\mathrm{W}}$	Lock Washers, Choker Disk Screw	B1000-	325000 -	,
$\dot{ extbf{w}}$	Spring, Nozzle Retaining	B1000-	325000 -	, ,
$\dot{\mathbf{w}}$	Stop Pin. Throttle Lever	B1000-	325000-	′
Ŵ	Spring, Choke Lever Friction	B1000-	325000 -	'
W	Cork, Float	B1000-	325000-	'
W	Screws, Throttle Disk	B1000-	325000-	1
$\mathbf{W}$	Adjusting Screw, Throttle Lever	B1000-	325000-	. '
W	Washer, Choke Lever Friction Spring	B1000-	32 <b>5</b> 000–	١ '
$\mathbf{W}$	Gasket, Float Valve Seat	B1000-	325000-	ļ '
W	Washer, Choke Friction	${ m B1000-}$	325000-	Ľ
W	Lever, Float	${ m B1000-}$	325000-	Ľ
$\mathbf{W}$	Gasket, Strainer	B1000-	325000-	Ľ
$\mathbf{w}$	Gasket, Bowl	B1000-	325000-	
$\mathbf{W}$	Pipe Plug, Hex. Head	${ m B1000-}$	325000-	
W	Pipe Plug, Headless	B1000-	325000-	
W	Lock Washer, Throttle Disk Screws	B1000-	325000-	
$\mathbf{W}$	Drill Plug (7/32"-32)	B1000-	325000-	
W	Drill Plug (1/4"-28)	B1000-	325000-	
W	Pin, Float Pivot	B1000-	325000-	
W	Screw, Float Bearing	B1000-	325000-	
W	Screw, Choker Friction Spring	B1000-	325000- 325000-	,
1R	Gasket, Carburetor to Manifold	B1000-	343000-	
	AIR CLEANER			
B238	Air Cleaner, Complete	B1000-	325000-	
3239	Stack, Air Cleaner Intake	B1000-		
3327	Bracket with Fin, Air Cleaner	B1000-		
3388	Rody Air Cleaner	B1000-	325000-	
3389	Cup, Air Cleaner with Bottom Strap and Retaining			
	Bolts	B1000-	325000-	
3390	Bolt. Cup Retaining with Nut and Washer	B1000-21887	325000-326217	
3545	Stack, Air Cleaner Intake (BR and BO only)		325000-	Ì
3616			325000-	
B649	Stack, Air Cleaner Intake (Low)	B1000-		
B649	Stack, Air Cleaner Intake (used on BR)		325000-	
B775	Stack, Air Cleaner Intake (BI only)		325000-	
B822	Bolt with Nut, Cup Retaining	B21888-	326218-	
76R	Elbow, Carburetor Air Intake	B1000-		
77	Hose, Air Cleaner Elbow to Carburetor	B1000-	325000-	
	Clamp, Air Cleaner Elbow Hose	B1000-	325000-	1

Part	NAME AND DESCRIPTION	Serial Number			
Number	NAME AND DESCRIPTION	B, BN, BW	BR, BO, BI	Pla No	
	AIR CLEANER—Continued				
B80	Gasket, Air Cleaner to Bracket	B1000-	325000-	69	
B778R	Elbow, Carburetor Air Intake	D1000-		69	
C1572	Wing Nut, Cup Retaining Bolt	D1000	325000-		
D488	Stud, Air Cleaner Bracket to Radiator Top Tank	B1000-	325000-	69	
D1034	Coalest Elbers to Conference of Radiator Top Tank		325000-	69	
K3151	Gasket, Elbow to Carburetor	B1000-	325000-	69	
Z9191	Washer, Cup Retaining Bolt	B1000-	325000-	69	
	TOOL BOX AND TOOLS				
AA459	Tool Box	B1000-3042		69	
AB689	Tool Box		325000-	69	
B353	Socket Wrench for Spade Lug and Flywheel Bolt Nuts.	B1000-	325000-	6	
B563	Tool Box	3043-			
B596	Socket Wrench for Connecting Rod Bolt and Cylinder	0010	• • • • • • • • • • • • • • • • • • • •	1	
	Head Nuts.	B1000-	325000-	69	
JD7751	Grease Gun, No. 6556	B1000-	325000-	69	
K3151	Washer, Tool Box Bolts.	B1000-		69	
.10101	Washer, 1001 Box Boltos.	D1000-		0.5	
	POWER SHAFT PARTS				
A552	Arm, Power Shaft Shifter	B1000-	325000-	78	
$\mathbf{A558}$	Bushing, Power Shaft Bevel Gear (Bronze)	B1000-	325000-	73	
A559	Washer, Power Shaft Bevel Gear Thrust	B1000-	325000-	73	
$\mathbf{A572}$	Snap Ring, Power Shaft Rear End	B1000-	325000-	7	
A574	Gasket, Power Shaft Stuffing Box	B1000-	325000-	7	
A575	Packing, Power Shaft Rear End (3 used)	B1000-	325000-	7	
A774R	Stuffing Box. Power Shaft Rear End	B1000-	325000-	73	
A775R	Gland, Power Shaft Rear End Packing	B1000-	325000-	78	
A1242	Guard, Power Shaft End	B1000-	325000-	78	
AB519	Power Shaft Drive Shaft with Gear and Pinion	B1000-9095	02000	7	
B307	Shaft, Power	B1000-	325000-	7	
B310	Gear, Power Shaft, Sliding.	B1000-9095	020000	78	
B313	Bushing, Power Shaft Drive Shaft	B1000-3033	325000-	7	
3314R	Cover Power Shaft R. H. Bearing	B1000-	325000-	7	
B315	Cover, Power Shaft, R. H. Bearing	B1000-	325000-	7	
B316	Gasket, Power Shaft, R. H. Bearing Cover (Medium)	B1000-	325000-	7	
B317	Gasket, Power Shaft, R. H. Bearing Cover (Thick)	B1000-	325000-	7	
B320	Lever, Power Shaft Shifter Hand	B1000- B1000-	325000- 325000-	7	
B419	Shaft, Power Shaft Shifter	B1000- B1000-		73	
3420R	Shifter, Power Shaft Gear	B1000- B1000-	325000-		
3586	Bevel Gear on Power Shaft		325000-	73	
3587	Pinion, Power Shaft Bevel Drive	B9096-	325000-	73	
3588	Shoft Down Shoft Drive	B9096-	325000-	73	
3 <b>5</b> 99	Shaft, Power Shaft Drive	B9096-	325000-	7	
0377	Gear, Power Shaft, Sliding.	B9096-	325000-	73	
D459	Spring, Power Shaft Shifter, Hand Lever	B1000-	325000-	7	
ノせひひ	Cap Screw, Power Shaft Drive Shaft, R. H. Bearing	D1000	905000	, n	
D993	Cover to Case (Drilled)	B1000-	325000-	7	
D7664	Spring, Power Shaft Shifter Yoke	B1000-	325000-	7	
	Bearing, Power Shaft, Rear	B1000-	325000-	7	
D7678	Bearing, Power Shaft Drive Shaft, R. H.	B1000-	325000-	7	
X2052	Lead Washer, Power Shaft Drive Shaft, R. H. Bearing	774000			
077	Cover Cap Screw (2 used)	B1000-	325000	7	
07R	Key, Woodrun, Power Shalt Drive Shalt to Bevel	77.4000	225000	_	
AFD	Pinion	B1000-	325000-	73	
105R	Ball, Power Shaft Shifter	B1000-	325000	78	
1452R	Pipe Plug, in Power Shaft Shifter Hole	B1000-	325000-	73	

D	NAME AND DESCRIPTION	Serial Number	P
Part Number	NAME AND DESCRIPTION	B, BN, BW	N -
	POWER LIFT PARTS		
140	Valve, Relief	P.L. B100-	1
147	Key Washer, Foot Trip Pedals to Shaft	P.L. B100-	1
354	Spring, Cam Trip Lever	P.L. B30000-	
521	Gasket Relief Valve Spring Nut (Copper)	P.L. B30000-	1
608	Washer, Control Shaft (Steel)	P.L. B30000- P.L. B100-	
621	Bearing, Oil Seal, Pump Shaft Shaft, Rock, L. H.	P.L. B30000-	
$632 \\ 637$	Guide, Valve	P.L. B100-29999	
638	Valve Check	P.L. B100-29999	1
339	Spring Chock Valve	P.L. B100-29999	
340	Gasket, Check Valve Spring Plug (Copper Asbestos)	P.L. B30000-	'
341	Plug. Check Valve Spring	P.L. B100-29999	
642	Valve, By-Pass	P.L. B100– P.L. B100–29999	
643	Shaft, Control	P.L. B100-29999 P.L. B100-29999	
644	Washer, on Control Shaft	P.L. B100-29999	
645	Lever, Control	P.L. B100-29999	
$646 \\ 647$	Pawl, Trip Lever.	P.L. B100-29999	1
647	Pawl Control Lever	P.L. B100–29999	
648	Pin. Trip Lever Pawl	P.L. B100-29999	ì
648	Pin. Control Lever Pawl	P.L. B30000-	
$649\mathrm{R}$	Cam	P.L. B100-29999	
650	Lever, Trip	P.L. B100-29999 P.L. B100-29999	
653	Ratchet	P.L. B100-29999	
654	Spring, Trip Lever Pawl. Spring, Trip Lever.	P.L. B100-29999	
655	Spring, Relief Valve	P.L. B100-	
$659 \ 660 \mathbf{R}$	Retainer, Relief Valve Spring.	P.L. B100-29999	
661	Gasket, Valve Housing	P.L. B100-29999	
667	Cap. Oil Seal. Pump Shaft	P.L. B100-	
668	Packing Pump Shaft, Oil Seal (2 used)	P.L. B100-	
669	Washer, Pump Shaft, Oil Seal (Steel)	P.L. B100-	
670 <sup>.</sup>	Spring, Pump Shaft, Oil Seal	P.L. B100-	
679	Spring, Control Lever Pawl	P.L. B100- P.L. B100-	
680	Key Washer, Control Lever Bushing, Pump Drive Shaft	P.L. B100-	1
805	Cover, Pump Body	P.L. B100-	
$817\mathrm{R} \ 1427\mathrm{R}$	Pedal, Foot Trip, R. H.	P.L. B30000-	
1427R 1428R	Pedal Foot Trip. L. H	P.L. B30000-	
1429R	Cam	P.L. B30000-	
1431	Guide, Valve	P.L. B30000-	
1432	Lever Cam Trip	P.L. B30000-	
1433	Roller, Cam Follower	P.L. B30000-	
1434	Pin, Cam Follower Roller	P.L. B30000- P.L. B30000-	
1435	Shaft, Cam Follower and Trip Lever.	P.L. B30000-	-
1436	Pawi, Control Lever. Packing, Control Shaft (Cork)	P.L. B30000-	
$1437 \\ 1438$	Shaft, Control.	P.L. B30000-	
1439	Screw, Relief Valve Spring	P.L. B30000-	İ
1440	Valve Check	P.L. B30000-	1
1441	Plug Check Valve Spring	P.L. B30000-	
1444	Spring, Rock Shaft Return	P.L. B30000-	
1445R	Bearing, Rock Shaft	P.L. B30000- P.L. B30000-	
1446	Valve, Throttle	P.L. B30000-	
1447	Gasket, Valve Housing Screw, Throttle Valve Adjusting	P.L. B30000-	
1449	Spring Podel Return	P.L. B30000-	
$1450 \\ 1452$	Stud, Valve Housing to Power Lift Housing	P.L. B30000-	Ì
1453	Shield Rock Shaft Return Spring	. P.L. B30000-	
A404	Housing Valve, A636R, with Guide and Plug	P.L. B100-2999	9
A408	Vent Plug	.  P.L. B100-2999;	9
A1103	Housing A1430R. Valve with Guide	.  P.L. B30000-	
A1104	Cam Follower Assembly	.  P.L. B30000-	
A1105	Lever Control	.  P.L. B30000-	
A1108	Shaft, Rock, with Dowel Pin (R. H.).	P.L. B30000- P.L. B100-29999	ا و
B339	Housing, B463R, with Oil Seal Bearing	P.L. B100-2999.	٦
B344	Connecting Rod	P.L. B100-	
B345	Shaft with Counling, Power Lift Drive	P.L. B100-	
AB345 AB347	Shaft with Coupling, Power Lift Drive	P.L. B100-	

Part Number	NAME AND DESCRIPTION		l N
		B, BN, BW	IN .
	POWER LIFT PARTS—Continued		ļ.
B846	Housing with Pump Shaft Bushing, Oil Seal Bearing, and Pump Follower		
	Gear Pin	P.L. B30000-	7
3153	Dowel Pin, Pump Body to Cover (1" Long)	P.L. B100-	7
3170	Spring, Control Shaft	P.L. B30000-	1 7
3268	Spring, Check Valve	P.L. B30000-	1
268	Spring, Throttle Valve	P.L. B30000-	,
365	Spring, Cam Follower	P.L. B30000-	,
425	Washer, Throttle Valve Adjusting Screw (Copper)	P.L. B30000-	,
$\frac{120}{427}$	Cap Nut, Throttle Valve Adjusting Screw	P.L. B30000-	
$\overline{464}$ R	Cylinder	P.L. B100-	
466	Stud, Pedal Spring.	P.L. B100-29999	
467	Gasket, Cylinder	P.L. B100-25555 P.L. B100-	Ϊ.
468R	Piston	P.L. B100-	
469	Cup, Piston (Leather)		i
470R	Retainer, Piston Cup.	P.L. B100– P.L. B100–	
471	Lock Plate, Piston Cup Retainer		
473	Pin, Piston	P.L. B100-	
474	Snap Ring, Piston Pin	P.L. B100-	İ
475		P.L. B100-29999	
476	Shaft, Rock	P.L. B100-29999	
477	Arm, Crank	P.L. B100–29999	
	Pin, Crank	P.L. B100-	1
479	Pin, Pump Follower Gear	P.L. B100-	1
482	Gear, Pump Drive	P.L. B100-	
483R	Body, Pump.	P.L. B100-	
484	Dowel Pin, Pump Body to Cover (1-3/4" Long)	P.L. B100-	
48 <b>5</b>	Stud, Pump Body to Housing	P.L. B100-	1
487	Shaft, Pump Drive	P.L. B100-	
489	Shaft, Pedal	$P.L. \ B100-$	
490R	Pedal, Foot Trip, R. H.	P.L. B100–29999	
491R	Pedal, Foot Trip, L. H	P.L. B100–29999	
192	Rod, Control	P.L. B100-	
494	Bushing, Pump Follower Gear	P.L. B100-	
876	Arm, Crank	P.L. B30000-	١.
1220	Dowel Pin, R. H., Rock Shaft	P.L. B30000-	1
1224	Spring, Pedal	P.L. B100-29999	4
1335	Key (Woodruff) Ratchet and Cam	P.L. B100-29999	1
2239	Stud, Housing to Rear Axle Housing	P.L. B100–29999	,
469	Welsh Plug, Valve Housing	P.L. B100–29999	1
1969	Pin, Cam Trip	P.L. B30000-	,
2142	Pipe Plug, Oil Level Test	P.L. B30000-	,
2244	Pipe Plug, Oil Filler in Valve Housing	P.L. B30000-	,
2244	Pipe Plug, Transmission Filler and Level in Power Lift Housing	P.L. B100-	,
2272	Spring, Control Shaft	P.L. B100-29999	,
7759	Alemite Zerk Fitting, No. 1610, in Rock Shaft Bearings	P.L. B100-	,
7R	Key (Woodruff) Pump Drive Gear	P.L. B100-	,
50R	Pipe Plug, Oil Level Test.	P.L. B100-29999	,
52R	Pipe Plug, Drain, Power Lift Housing.	P.L. B30000-	7

Part	NAME AND DESCRIPTION	Serial I	Number	
Number	NAME AND DESCRIPTION	B, BN, BW	BR, BO, BI	Plate No.
	AA642 K. W. LIGHTING OUTFIT Lamp			
A1105	Front Lamp Bracket		325000-	74
A1219	Rear Lamp Bracket (BI, BO and BR only)	·	325000-	74
A1219	Bracket, Lamp (Front) (B, BN and BW only)	B1000-	 	74
$\mathbf{A}1220$	Bracket, Lamp (Rear)	${ m B1000-}$		74
A1225	Clip, Cable	B1000-	325000-	74
AA832	Lamp, Complete	B1000-	325000-	74
AA834	Plug, Single Contact	B1000-	325000-	74
AA835	Plug, Double Contact. Cable, Complete with Contacts.	B1000-	325000-	74
AA836	Cable, Complete with Contacts		325000-	$7\overline{4}$
AA837	Cable, Complete	B1000-		$7\overline{4}$
AA839	Drive Pulley, Fan Shaft, Complete	B1000-		74
B300	Support, Fan Shaft	B1000-3042		74

		Serial Number		
Part Number	NAME AND DESCRIPTION	B, BN, BW	BR, BO, BI	Pla
	AA642 K. W. LIGHTING OUTFIT			
	—Continued			
71500	Nut, Lamp Supporting Bolt	B1000-	325000-	74
C1592	Bulb, 27 Candle Power, Direct Current, 9 Volts	B1000-	325000-	74
01108	Screw, Fan Shaft Drive Pulley, Fillister Head, Machine			1
01114	Screw (5/16"x1-1/4")	B1000-		
201.41	Moulding or Lens Retainer	B1000-	325000-	7
2141	Reflector, Complete	B1000-	325000-	7
2142	Reflector, Complete	B1000-	325000-	7
2143	Wiring for Lamp, Complete	B1000-	325000-	7
02144	Body, Lamp.	B1000-	325000-	7
2145	Clip, Lens Holder	B1000-	325000-	7
2146	Gasket, Lens (Cork)	B1000- B1000-	325000-	7
2147	Lens		325000-	7
2148	Spring, Lens Retainer	B1000-	325000-	1 7
2149	Screw, Moulding or Lens Retainer	B1000-	325000-	$\perp i$
2569	Washer, Lamp Supporting Bolt Bearing	B1000-	343000-	'
	Generator			
767	Lock Washer, Cadmium Plated, on Generator Cover			
.707	Screws	B1000-	325000-	7
1000	Pin, Rotor Shaft (Tapered)	B1000-	325000-	7
1200	Spring, Contact Plug Socket	B1000-	325000-	1 7
1201	Spring, Contact Flug Bocket	B1000-	325000-	1 7
1202	Cover, Generator	131000		
1203	Screw, Generator Cover, Finister Head Wachine, Cad-	B1000-	325000-	,
	mium Plated	B1000-	325000-	1
.1204	Spacer, Rotor	B1000-	325000-	1
.1205	Housing, Bearing (Brass)	B1000- B1000-	325000-	1
.1206	Washer, Bearing Housing (Brass)		325000-	1
.1207	Washer, Felt, Bearing Dust Cap, Pulley End	B1000-	325000-	1
.1208	Dust Cap, Bearing, Pulley End	B1000-	325000-	
.1209	Dust Can Rearing	${ m B1000-}$	323000-	
.1210	Screw, Bearing Housing, Fillister Head Machine, Cad-	704 000	207000	١,
	mium Dlated	${ m B1000-}$	325000-	7
1211	Lock Washer, on Bearing Housing Oiler, Cadmium		225222	١,
	Plated	B1000-	325000-	'
.1211	Lock Washer, on Bearing Housing Screws, Cadmium			١.
11411	Plated	${ m B1000-}$	325000-	1
1212	Bottom, Generator Body (Brass)	${ m B1000-}$	325000-	1
.1212	Nut, Winding Side Spacer (Brass)	B1000-	325000-	1
1213 $1214$	Oiler, Bearing Housing, 1/4"	B1000-	325000-	- 1
1214 $1215$	Packing Cover (Short)	B1000-	325000-	
	Packing Cover (Long)	B1000-	325000-	-   '
.1216	Screws, Generator Body, Bottom	B1000-	325000-	١.
.1217	Bracket, Generator	B1000-	325000-	
1227	Pulley, Generator	B1000-	325000-	
1228	Belt, Generator, "Vee"	B1000-	325000-	
.1230	Heat Shield, Generator (Sheet Steel)	B1000-	325000-	
1231	neat Shield, Generator (Sheet Steet)	B1000-	325000-	1
A825	Generator, less Pulley	B1000-	325000-	
A826	Body, Generator	B1000-	325000-	
A827	Rotor Shaft, Complete	B1000- B1000-	325000-	
A828	Winding, Complete	B1000- B1000-	325000-	
A829	Socket, Contact Plug with Wire		325000-	
A830	Wire, Contact Plug Socket		325000-	
A831	Magnet, with Keeper	B1000-	325000-	
A839	Drive Pulley, Fan Shaft (Complete)	BI000-		
01124	Bearing, Rotor Shaft	B1000-	325000- 325000-	
D1158	Key, Rotor Shaft (Woodruff)	B1000-		
492R	Nut, Rotor Shaft	B1000-		.

Order Part Number	For Attaching	NAME AND DESCRIPTION	Size	Quan- tity Used	Plate No.
		CAP SCREWS			
$1666\mathrm{R} \ 1670\mathrm{R}$	${}^{ m A660R}_{ m A774R}$	Spring Retainer to Valve Housing	5/16''x3/4''	2	ļ
E2027	A792R	Cover	3/8′′x1′′	3	
A871	A944R	Fender Bracket to Rear Axle Housing Speed Control Lever Stop Bracket (full length		3	
A951	A1236R	Thread). In Front Wheel.	5/16"x1-1/4" 5/8"x2"	$\begin{vmatrix} 2\\4 \end{vmatrix}$	
1676R	A1445R	Rock Shaft Bearing to Housing	7/16''x1-1/4''	3	
E2025	AA404	Power Lift Valve Housing to Power Lift Housing	1/2"x3"	3	
$\begin{array}{c} C529 \\ A1448 \end{array}$	AA404	Power Lift Valve Housing to Power Lift Housing	1/2''x3-1/2''	4	
1671R	$\begin{array}{c} \mathrm{AA1103} \\ \mathrm{AB209} \end{array}$	Valve Housing to Power Lift Housing	1/2"x5-1/2"	6	
1672R	AB210	Muffler to Radiator Top Tank	3/8"x1-1/2" 3/8"x1-1/2"	$\begin{array}{c c} 3 \\ 1 \end{array}$	• • • •
1677R	AB213	Steering Worm Housing to Pedestal	7/16"x1-1/4"	$\frac{1}{2}$	
1670R	AB237	Carubretor to Manifold	3/8"x1"	$\frac{1}{2}$	::::
$egin{array}{c}  ext{D2317} \  ext{B440} \end{array}$	AB238	Air Cleaner to Bracket	3/8"x3-1/4"	3	
1669R	$egin{array}{c} AB238 \ AB239 \end{array}$	Air Cleaner to Bracket	3/8"x3-3/4"	3	
1666R	AB241	Front Wheel Hub Cap to Front Wheel	3/8''x3/4'' 5/16''x3/4''	3 3	
D475	AB244	Front End to Cylinder	5/8''x1-1/2"	4	
D475	AB244	Front End to Case	5/8"x1-1/2"	$\frac{1}{4}$	
A313 A313	AB244	Front End Support to Cylinder (Rear)	5/8''x1-3/4''	2	
A313	AB244 AB244	Front End Support to Cylinder		2	
B135	AB250	L. H. Main Bearing to Case	5/8''x1-3/4'' 9/16''x1-1/4''	4 4	
C806	AB259	Dust Shield to Cover	5/16"×9/16"	4	
1674R	AB262	Pulley Brake Adjusting Screw (full length Thread)	3/8"x1-3/4"	1	
$1684\mathrm{R} \ 1670\mathrm{R}$	$egin{array}{c} AB277 \ AB296 \ \end{array}$	Brake Housing to Case	1/2''x1-1/2''	$\bar{2}$	
14007	I Date	Support	3/8′′x1′′	2	
1683R	AB318	Upper Water Pipe Assembly to Cylinder	1/2′′x1-1/4′′	4	
$1676{ m R} \ 1684{ m R}$	AB325 AB327	Governor Case to Transmission Case	7/16"x1-1/4"	5	
1670R	AB339	Power Lift Housing to Rear Axle Housing	1/2"x1-1/2" 3/8"x1"	$\begin{vmatrix} 2\\14 \end{vmatrix}$	
1684R	AB361	Rear Axle Housing to Case	1/2''x1-1/2''	12	
1688R	AB452	Front Axle Pivot Bracket to Front End Support.	3/4''x1- $3/4''$	2	
B562 B123	AB476 AB511	Cylinder Block to Front End Support	5/8"x2-3/4"	2	
A310	AB546	R. H. Main Bearing to Case (Drilled) Overdrive and Shaft, L. H. Bearing Cover to Case	9/16''x1-1/4''	4	• • • •
D475	AB552	(Drilled)	7/16"x1-1/4" 5/8"x1-1/2"		
1684R	AB567	Brake Housing to Transmission Case (Emergency)	1/2''x1-1/2"		• • • •
1670R	AB573	Front Fan Bearing Housing and Support Tube to Support.	3/8"x1"		
D475	AB580	Drawbar to Rear Axle Housing	5/8"x1-1/2"		
1674R	AB585	Pulley Brake Adjusting Screw (full length Thread)	3/8''x1- $3/4''$	1 - 1	
1683R D2317	AB590	Upper Water Pipe to Cylinder Block	1/2"x1-1/4"	4	
1670R	AB614 AB614	Transmission Case Cover to Case	3/8"x3-1/4"		
1684R	AB635	Rear Axle Housing to Transmission Case	3/8"x1"	$\begin{vmatrix} 6 \\ 12 \end{vmatrix}$	• • • •
1669R	AB649	Air Stack to Air Cleaner Bracket	$\frac{3}{8}$ "x3/4"	3	• • • •
1684R	AB676	Brake Housing to Transmission Case, R. H	1/2"x1-1/2"	2	
1684R	AB677	Brake Housing to Transmission Case, L. H	1/2''x1- $1/2''$	3	
1672R $1670R$	AB706 AB748	Magneto to Governor Case Front Fan Bearing Housing and Support Tube to	3/8"x1-1/2"	1	
1670R	AB750	Fan Shaft SupportFront Fan Bearing Housing and Support Tube to	3/8′′x1′′	2	
169AD	A Dogge	Support	3/8"x1"	2	
1684R 1671R	AB777 AC119	Emergency Brake Housing to Transmission Case	1/2"x1-1/2"	1 1	
B568	B25	Front Wheel Hub Cap to Wheel (BR, BO, BI, BW) Drive Wheel Clamp to Wheel	3/8"x1-1/4" 5/8"x3-3/4"	$\begin{bmatrix} 6 \\ 4 \end{bmatrix}$	• • • •
1670R	B52R	Crank Case Cover to Case	3/8"x1"	6	• • • •
D475	B70	Drawbar Supports to Rear Axle Housing	5/8"x1-1/2"	2	
D475	B71	Drawbar Supports to Rear Axle Housing	5/8"x1-1/2"	2	
1670R A309	B76R B119	Carburetor Intake Elbow to Carburetor	3/8′′x1′′	3	
11009	פווע	L. H. Main Bearing Cover to L. H. Main Bearing Housing	5/16"x1-3/4"	,	
1667R	B119	L. H. Main Bearing Cover to L. H. Main Bearing	•		
	1	Housing	5/16"x1"	2	

Order Part Number	For Attaching	NAME AND DESCRIPTION	Size	Quan- tity Used	Plat No.
		CAP SCREWS—Continued			
1309	B131R	L. H. Main Bearing Cover to L. H. Main Bearing			
1000	51011	Housing	5/16''x1-3/4''	3	
676R	B148R	First Reduction Gear Cover to Case	7/16''x1-1/4''	7	
3155	B148R	First Reduction Gear Cover to Case	7/16''x4-1/4''	2	
2806	B157	Overdrive Gear and Shaft, R. H. Bearing Cover to	F 13 011 0 13 011		1
		First Reduction Gear Cover	5/16''x9/16''	2	
674R	$ \mathrm{B}167\mathrm{R} $	Clutch Fork Bearing to Gear Cover (full length	9/0//1 9/4//	4	
		Thread)	3/8''x1-3/4''	4	
$.684\mathrm{R}$	$ \mathrm{B}191\mathrm{R} $	Differential Bearing Quill to Transmission Case,	1/2"x1-1/2"	2	
2450	D100D	L. H. Cam Shaft, R. H. Bearing Housing to Case (Drilled)	3/8"x1"	2	:::
0459	$egin{array}{c} \mathrm{B198R} \\ \mathrm{B201R} \end{array}$	Cam Follower Guide Support	1/2''x1-3/4''	$\bar{3}$	
D474 .683R	B241R	Oil Pump Body to Transmission Case	1/2''x1-1/4''	3	I
670R	B247	Oil Pump Cover to Body	3/8"x1"	4	
01016	B253R	Oil Pump Drive Gear Bearing to Cam Follower	•		
7910	D20010	Support (Drilled)	3/8''x3/4''	2	
.670R	B283R	Governor L. H. Bearing Housing to Governor Case.	3/8"x1"	4	
670R	B287R	Fan Shaft Rear Bearing Housing to Governor Case	3/8"x1"	3	
666R	B292R	Fan Shaft Support Tube Packing Retainer to Rear			
		Fan Bearing Housing	5/16''x3/4''	3	
670R	B306R	Rear Axle Housing Cover to Housing	3/8"x1"	14	
0459	B314R	Power Shaft Bearing Cover to Case (Drilled)	3/8"x1"	2	
.671R	B331R	Sliding Gear Shaft and Countershaft, L. H. Bearing	0.1011.1.1.1411		
		Cover to Case	3/8"x1-1/4"	4	· · ·
4310	B333R	Countershaft R. H. Bearing Housing to Case	7/16//-1 1/4//	2	
		(Drilled)	7/16''x1-1/4'' 5/16''x1''	1	
667R	B378	In Gear Shifter Shaft End and Adjusting Screw	3/8"x1"	6	1:::
.670R	B381R	Transmission Case Cover to Case Interlock Plate to Cover	5/16"x1"	l i	:::
667R	B384	Throttle Lever Stop	5/16''x1-3/4''	$\tilde{2}$	
A309	B390R	Throttle Lever Stop Screw	5/16''x1-1/4''	$\overline{2}$	
A871	$ m B390R \ B395R$	Radiator Bottom Tank to Front End	5/8"x1-1/2"	2	
D475 A313	B395R	Radiator to Front End Support	5/8"x1-3/4"	$\bar{2}$	1
A309	B433	Oil Filter Body to Oil Filter Head	5/16"x1-3/4"	1	
D2067	B433	Oil Filter Body to Head	5/16"x2-1/4"	2	
C1096	B464R	Cylinder to Power Lift Housing (Drilled)	1/2''x1-1/4''	4	
1667R	B470R	Piston Cup Retainer to Piston	5/16"x1"	2	
1679R	B483R	Power Lift Pump Body to Housing	7/16''x2''	6	
1685R	B639R	Brake Latch to Housing, R. H. and L. H	1/2"x2"	2	
1683R	B650	Fan Shaft Support to Front End Support	1/2"x1-1/4"	2	
A313	B661R	Rear of Front End Support to Cylinder Block	5/8"x1-3/4"	2	
A313	B661R	Side of Front End Support to Cylinder Block	5/8"x1-3/4"	$\begin{vmatrix} 2\\2 \end{vmatrix}$	
A313	B661R	Front End Support to Transmission Case	5/8"x1-3/4"	Z	
$1684\mathrm{R}$	${ m B687R}$	R. H. Wheel Brake Shaft Bracket to Rear Axle	1 /0//1 1 /0//	2	
		Housing Arla Danalat to Boom Arla	1/2"x1-1/2"		
1684R	$ {f B688R} $	L. H. Wheel Brake Shaft Bracket to Rear Axle	1/2"x1-1/2"	2	
4.50D	DECOR	Housing Crank Case Cover to Case		6	1::
1670R	B700R	First Reduction Gear Cover to Transmission Case		7	1
1676R	B748R	First Reduction Gear Cover to Case		$\dot{2}$	
B155	B748R	Rear Axle Housing Cover to Rear Axle Housing	3/8"x1"	14	
1670R	${}^{ m B769R}_{ m B778R}$	Carburetor Air Intake Elbow to Carburetor	3/8"x1"	1	
L670R A313	B813R	Front End Support to Transmission Case	5/8"x1-3/4"	2	
A313	B813R	Rear of Front End Support to Cylinder Block	5/8"x1-3/4"	2	١.,
A313	B813R	Side of Front End Support to Cylinder Block	.  5/8''X1-3/4''	2	
1683R	B835	Dust Shield, R. H. to Transmission Case	.  1/2''x1-1/4''	1	.
1682R	B836	Dust Shield, L. H. to Transmission Case	. 1/2''x1''	1	
A634	B876	In Crank Arm (Drilled)	. \ 7/16''X2''	2	
1683R	D1769R	Steering Worm Housing to Steering Gear Housing.	. 1/2"x1-1/4"	4	-
		CAP SCREWS—FILLISTERED HEAD			
B109	B108R	Steering Spindle Adjusting Bushing Lock Screw	5/16"x1/2"	1	
		SET SCREWS—SQUARE HEAD—CUP POINT	1		
1791R	AA700	In Scraper Blade Holder	. 5/8"x2"	2	
	B378	For Gear Shifter Shaft	1.7/16''x3-3/4''	1	
B379				2	

Order Part Number	For Attaching	NAME AND DESCRIPTION	Size	Quan- tity Used	Plat No.
		SET SCREWS—SQUARE HEAD—			
Dogr	Dozon	CONICAL POINT			
B275	B272R	Governor Arm to Governor Lever Shaft	3/8′′x1-3/8′′	1	ļ
<b>A</b> 000	1.000	SET SCREWS—SQUARE HEAD—DOG POINT			
A320 A320	${}^{ m A80R}_{ m A944R}$	In Speed Control Lever	5/16''x3/4''	1	
A320	B390R	In Speed Control Bracket In Speed Control Bracket	5/16''x3/4''   5/16''x3/4''	1 1	
		MACHINE SCREWS—ROUND HEAD	., , _	1	
E2064	A1247	Head Indicator Bracket to Governor Case	1/4''-20x1/2''	2	
E2064 E2064	AB326	Uil Filter By-Pass Valve Leaf Spring to Filter Body	1/4''-20x1/2''	2	
£2004	B271	Inside Governor Lever to Control Shaft	1/4''-20x1/2''	2	
D454	B41	DRIVE SCREWS	37		
D404	D41	In Radiator Curtain	No. 7x3/8"	4	
A1229	AA825	CARRIAGE BOLTS WITH HEX. NUTS	<b>=</b> (2.011.2.11		
C980	AB230	Generator Assembly to Fan Support Hood to Fuel Tank, Rear Support	7/16"x1" 3/8"x1-1/2"	$\frac{2}{2}$	
C1647	AB230	Hood to Hood Clip Bracket	$\frac{3}{8}$ $\frac{x_1-1}{2}$ $\frac{x_1}{3}$	$\frac{2}{4}$	 
C1647	AB403	Hood Clip to Fuel Tank Rear Support	3/8''x1-1/4''	2	
C1647 A1317	AB544 AD1298	Hood Clip to Fuel Tank Rear Support	3/8"x1-1/4"	4	
B576	B575R	Seat, to Support	1/2''x1-1/4''	2	<u> </u>
C1647	B683	Wheel Platform Brace to Platform	7/16"x2"	24	
01041	1000		3/8''x1-1/4''	2	
1588R	C1573	CARRIAGE BOLTS WITH SQUARE NUTS Hood Clip to Hood Support Bracket on Fan Shroud	3/8"x2-1"/2"	9	
	020.0		5/6 X2-1/2	2	
1622R	A60R	MACHINE BOLTS WITH SQUARE NUTS Seat Support Body to Platform	1 /9//1 1 /9//		
D <b>544</b>	A215	Guide Bands to Front Wheels	1/2"x1-1/2" 1/2"x1"	$\frac{2}{16}$	
636R	A506	Drawbar End and Support to Drawbar	5/8"\x2"	2	
.623R .640R	A792R	Fender Bracket to Fender	$1/2'' \times 1 - 3/4''$	4	
634R	A893 A1020	In Drag Link Clamp Half (BW) Drawbar End to Drawbar	5/8"x3"	4	
640R	A1307R	Ulevis to Drawbar Rear Support	5/8"x1-3/4" 5/8"x3"	$\frac{2}{2}$	
0595	AA459	1 Tool Box to Front End Bolts	5/16''x7/8''	$\frac{2}{2}$	
622R #21	AB226	On Fuel Tank Rear Support to Governor Case	1/2′′x1-1/2′′	$\frac{1}{2}$	
619R	AB229 AB408	Fan Shroud to Radiator Side. In Front Wheel Yoke	3/8"x3/4"	4	
623R	AB549	Front Wheel Scraper to Knuckle.	3/8''x3-1/2'' 1/2''x1-3/4''	2 2	
0544	AB612	Fuel Tank Rear Support Plate to Rear Support	$1/2'' \times 1''$	$\begin{vmatrix} 2\\2 \end{vmatrix}$	
622R	AB612	Fuel Tank Rear Support to Governor Case	1 /2"x1_1 /2"	$\perp$ 2	
$614\mathrm{R} \\ 614\mathrm{R}$	${ m AB624} \ { m AB624}$	R. H. Fender Braces to Platform Support R. H. Fender Crown Sheet to Platform Cross Angle	3/8"x1"	2	
614R	AB625	R. H. Fender Braces to Platform Support	3/8''X1'' 2/8''x1''	4	
614R	AB625	L. H. Fender Crown Sheet to Platform Cross Angle	3/8"x1"	$\begin{vmatrix} 2\\4 \end{vmatrix}$	
$_{622\mathrm{R}}^{613\mathrm{R}}$	${ m AB659} \ { m AB659}$	Front Support to R. H. Citrus Fender	3/8''x1-1/4''	4	
	AD009	R. H. Citrus Fender Front Support to Front End Support.	1/2"x1-1/2"	1	
0544	AB736	R. H. Fender to Platform Support and Cross Angle	1/2"x1"	7	
614R 0544	${ m AB736} \ { m AB737}$	R. H. Fender Braces to Platform Support	3/8"x1"	2	
614R	AB737	L. H. Fender to Platform Support and Cross Angle L. H. Fender Braces to Platform Support		7	
544	AB784	R. H. Fender to Platform Support and Cross Angle	3/8"x1" 1/2"x1"	$\begin{bmatrix} 2 \\ 7 \end{bmatrix}$	• • • •
614R	AB784	R. H. Fender Braces to Platform Support	3/8"v1"	2	• • • •
0544 C14D	AB785	L. H. Fender to Platform Support and Cross Angle	1/2"x1"	$  \overline{7}  $	
614R 811	${ m AB785} \ { m B10}$	L. H. Fender Braces to Platform Support	3/8′′x1′′	2	
636R	B68		7/16''x1'' 5/8''x2''	8	
622R	m B72	Drawbar Rear Support to R. H. and L. H. Supports	0/0 A4 1/2"x1-1/2"	$\begin{vmatrix} 1 \\ 4 \end{vmatrix}$	٠٠;٠٠
621R	B300	Fan Shaft Front Support to Front End	1/2''x1-1/4''	2	
620R 611R	B388R	In Overdrive Shifter Lever	3/8''x1-1/2''	1	
0595	B396R B398	Radiator Sides to Top and Bottom Tanks	5/16"x1-1/8"	16	
620R	B490R	Foot Trip Pedal to Pin	5/16''x7/8'' 3/8''x1-1/2''	1 - 1	
620R	B491R	Foot Trip Pedal to Pin	U/U AI-I/4	1 1	

Order Part Number	For Attaching	NAME AND DESCRIPTION	Size	Quan- tity Used	Plate No.
		MACHINE BOLTS WITH SQUARE NUTS			
		—Continued			İ
.622R	B630	L. H. Citrus Fender Front Support to Front End			
02210	13000	Cupport	1/2''x1-1/2'' 3/8''x1-1/4''	$\begin{vmatrix} 1\\4 \end{vmatrix}$	
613R	B630	Front Support to L. H. Citrus Fender	3/8''x1-1/2''	1	
620R	B710	Gest Channel Ston Strap to Rear Ayle Housing Cover	5/8''x4-3/4''	1	
3846 3848	B845 B847	Soot Spring Rolt Strap to Rear Axle Housing Cover	5/8"x3-1/4"	1	
622R	C1646R	Rutton Lug to Drive Wheel	1/2''x1-1/2'' 3/4''x4''	1 1	
4324	D349	Through Drawbar Spacer and Support	0/4 A4	1	
	. [	MACHINE BOLTS WITH HEX. NUTS			
18 <b>9</b> 2R	A646R	Dower Lift Control Lever	5/16''x1-1/4 <b>'</b> '	1	
1939R	AB214	Steering Shaft Bearing to Steering Shaft Bearing Bracket	1/2''x4-1/4''	1	
LOGOD	AB322	E-bougt Pine to Manifold	1/2"x1-3/4"	2	
1 <b>928R</b> B777	AB599	Exhaust Muffler to Manifold	3/8"x1-1/4"	4	
1971R	AD984	Whool Weights to Wheel	3/4"x6" 1/2"x2-1/2"	$\frac{1}{2}$	
1931R	B389	Steering Shaft Poor Support to Cover	1/2''x2-3/4''	î	
1922R B584	B389 B583	Front Whool Pilot Half to Half	3/4"x6-1/4"	4	
1935R	B789	Steering Shaft Rear Support to Clutch Lever	1 /0// 1 /0//	1	
		Bracket	1/2''x3-1/2'' 1/2''x2-1/4''	4	:::
1930R	$ar{ ext{C264R}}$	Scraper Blade Holder to Extension Scraper Bar	1/2''x2-3/4''	4	
1932R D1767	D1769R	Steering Worm Adjusting Nut Clamp Bolt	1/2′′x3′′	1	
		MACHINE BOLTS WITHOUT NUTS			
D110	AB253	Flywheel to Crankshaft	5/8"x4"	2	\
B113 B553	AB410	Front End to Pedestal	5/8''x5-3/4''	`4	
B113	AB496	Podestal to Front End	5/8"x4" 3/4"x2-3/4"	$\begin{array}{ c c } & 4 \\ & 1 \end{array}$	1
D616	AB579	Wheel Weight to Wheel	3/4''x4-3/4''	$\frac{1}{2}$	
$egin{array}{c} A327 \ A734 \end{array}$	m B396R	Radiator Straps to Top and Bottom Tank	5/16''x7/8''	14	
		STOVE BOLTS-ROUND HEAD-			
		SOUARE NUT	1/4''-20x1-1/4''	1	
2394R	AB336	Spark Plug Cable Clamp to Conduit Shield	$\frac{1}{4}$ -20x1-1/4 $\frac{5}{16}$ 'x1''	4	1::
2334R	${^{ m AB417}_{ m AB624}}$	Radiator Guard to Radiator Side	$5/16'' \times 3/4''$	10	
A1053 A1053	AB625	I. H. Fender Side Sheet to Platform Support	$5/16^{\prime\prime}$ x $3/4^{\prime\prime}$	10	
2392R	AB689	Tool Box to L. H. Fender Front Dust Shield and	1/4''-20x5/8''	5	
	4 D706	Fender Side Sheet	$5/16'' \times 3/4''$	7	::
A1053 A1053	${ m AB736} \ { m AB737}$	I. H. Fender Side Sheet to Platform Support	5/16''x3/4''	7	
A1053	AB784	R H Fender Side Sheet to Platform Support	5/16''x3/4''	7	
A1053	AB785	L. H. Fender Side Sheet to Platform Support	5/16''x3/4'' 5/16''x3/4''		
A1053	AB788	Brake Dust Guard to L. H. Dust Shield and Fenders In Steering Gear Housing Cover to Pedestal	5/16''x1/2''	$\frac{1}{4}$	
A330 B497	$ m B35 \ B465R$	Spark Plug Cable Conduit Clamp to Fan Shaft			
Divi	220021	Tube	0/10 X1-0/4	1 1	
2568R	B465R	Spark Plug Cable Conduit Clamp to Conduit Tool Box to Front End Support	5/16"x1"	$\frac{1}{2}$	
2324 2334R	$ m B563 \ B683$	Platform Brace to Platform Support	5/16''x1''	2	
D466	B715	Brake Housing Opening Cover to Case (Full Length	1/2''x3/4''	6	
	D/700	Thread)Brake Dust Guard to L. H. Dust Shield and Fender	1 1/4 AU/T	3	
A1053 A1053	$ hootbar{B732}{B835}$	R. H. Dust Shield to Pulley Guard and Dust Shield			
WI099	1000	Extension	3/10 X3/4	$\frac{3}{3}$	
A1053	B838	Broke Dust Guard to L. H. Dust Shield and Fender	5/16''x3/4'' 5/16''x3/4''	4	
A1053	B839	R. H. Fender Front Brace to Fender Crown Sheet. L. H. Fender Front Brace to Fender Crown Sheet.	5/16"x3/4"	4	
$rac{A1053}{2326 ext{R}}$	$_{1400\mathrm{R}}^{\mathrm{B840}}$	In Dust Cover		4	
-		HEXAGON NUTS			
	1	On Soat Support Rody	1/2"	4	
1506R	A60R				١.
1506R 1493R	A60R $A119$	On Cam Shaft Left Bearing Housing Stud	. [ 3/0	$\frac{2}{2}$	
	i i i i i i i i i i i i i i i i i i i	On Cam Shaft Left Bearing Housing Stud On Wheel Weight Bolt On Cast Lug_Bolt	$\begin{pmatrix} 3/6 \\ 3/4'' \end{pmatrix}$	$\begin{vmatrix} 2\\2\\40 \end{vmatrix}$	

HEXAGON NUTS—Continued   5/8"	4 3 4 2 1 8 1 4 2 1	
1512R	3 4 2 1 8 1 4 2 1	
1512R	4 2 1 8 1 4 2 1 1	
1513R	2 1 8 1 4 2 1 1	
1512R	1 8 1 4 2 1	
D1771	8 1 4 2 1	
Steering Wheel to Shaft	$egin{array}{cccc} 1 & & \ 2 & & \ 1 & & \ 1 & & \ \end{array}$	
Tront End to Cylinder   5/8"   1512R   AB253   On Flywheel Bolts   5/8"   1493R   AB262   Pulley Brake Adjusting Set Screw Nut   3/8"   1514R   AB264   On Clutch Lever Pivot Bolt   9/16"   1514R   AB311   On Cylinder Head Stud   9/16"   16"	4 2 1 1	
AB262	2 1 1	
1514R AB311 On Cylinder Head Stud. 9/16"	1 1	
About On Cylinder Head Stud		
10121t   C1419   Fedestal, Front End Bolts   F/0//	$\begin{array}{c c} 9 \\ 1 \end{array}$	• • • •
TOTAL ADATO   On Cylinder Flance Stude	6	
redestal, Front End Bolts	4	
1515R AB618 On Radius Rod Ends	2	
ADITI On Radius Rod Ends 7/0"	$\begin{bmatrix} 2 \\ 2 \end{bmatrix}$	• • • •
10101t AC049 On Cast Cone Lug	- 1	• • • • .
1494R B148R First Bodystin Co., G.,	4	
1506R B174 Clutch, Operating Rod 1/16"	-	
1011 OII CIUICH LEVER PIVOT BOIL		• • • •
Drake Lever Pedal to Brake Shaft 1/9//	7 1	
10001 D237R   Brake Lever Pedal to Brake Shaft   1/9//	1	
1493R , B272R   On Governor Arm Set Screw		
1 informe Lever Stop.	0	
Lock Nut on Oil Pressure Regulating Screw   2/9//	4	
The state of the s	4	
1512R B559 On Front Wheel Weight Hook Bolts		
1900k D042k   On R. H. Brake Pedal Shaft   1/9//	- I	 
1000t   D045tt   On L. H. Brake Pedal Shaft   1/2"	- I	· · · ·
110010 Drake Operating Rod 19/0//	1 .	
1506R B752 On Clutch Operating Rod	4	
Ditz   On Manifold Studs   7/16"	$\begin{bmatrix} 1 \\ 4 \end{bmatrix}$	• • • •
Diozit   On Steering Gear Housing to Case Stud   1/9//	0	
1511R R803 On Steering Arm to Vice 11 G	1 .	
101110   DOUT   Un Steering Arm to Knitokio Stud I II   Oliver	$\frac{2}{9}$ .	
Diffi   Dovi   The Rod to Ends   9/4//	0	
1900t   Dol4   On Radius Rod Pivot Stud	ī  :	
1512R   C264R   On Springer Plant Hold   G.   5/16"		
On Sand Lug Bolt		• • •
14001   O2110   OII Mayneto to Governor Casa Stud	i  :	• • •
1900N   C4239   On Power Lift Housing to Rear Avia Housing Stud   1/0//	-	
1513R D411 On Spade Lug Bolt	1 .	
	5 .	
Differential Bearing Will to Case Stud 1/9"	ĭ	
On Brake Housing to Case 1/9"	1 .	
1512R. D2106 On Rim Clamp Stude to Case Stud		
101010 Drive wheel Rim Clamb Stilds   3/4"   16	0	• • •
10121t   01 Drive Wheel Bolts (L. H. 6 · R. H. 6)   5/9"   16	a 1	
1493R   1674R   On Pulley Brake Adjusting Screw	<b>4</b>	
HEXAGON NUTS—CASTELLATED		
B112 AB243 On Steering Spindle, Upper End	1 .	
R235 AR282 Project Like Origina to St. of Charleshaft	1  .	
B9 AB356 Connecting Rod Bolt Nut.		
Differential Shart, L. H. Find (RR and RI)   7/0//	. 1	• • •
C1104 AB594 Clutch Driving Disk to Crankshaft	.	

Order Part Number	For Attaching	NAME AND DESCRIPTION	Size	Quan- tity Used	Plat No.
C2072 3163 3163 3112	AB690 B147 B162R B788 B829	HEXAGON NUTS—CASTELLATED —Continued Overdrive Gear and Shaft, R. H. End Clutch Operating Bolts On Clutch Operating Bolt Steering Gear Vertical Shaft, Lower End On Steering Spindle, Lower End	3/4"	1 3 3 1 1	
215R 2985 215R 2528 3837 2528 517R 520R 520R 5215R	A886 A892 A1364 B38 B208 B302 B424 B639R B639R B686 C977	HEX. JAM NUTS  On (BW) Lock Screw On Drag Link Rod (BW) On Wheel Brake Adjusting Screw Speed Control Rod Tappet Lever Adjusting Screw On Throttle Rod On Oil Pressure Regulating Valve Adjusting Screw Brake Latch to Brake Housing On Brake Latch Cap Screw On Cam Shaft, Wheel Brakes On Steering Gear Shaft Adjusting Set Screw	3/4" 7/8" 3/4" 1/4"-20 3/8" 1/4"-20 3/8" 1/2" 1/2"	2 4 2 1 4 1 1 2 2 2	
D432 D432 D430 D479 D443 D434 D479 D432 D431 B372 D432 D430 C544 B232 B372 B373 A341 C542 D882 D436 D436 B372 B372 B372 B372 B372 B372 B372 B372	A230 A532 A981 A985 AB235 AB324 AB330 AB568 AB570 AB659 B141 B159R B185 B231 B371 B371 B371 B371 B371 B371 B378 B421 B578 B768 B768 B768 B768 B768 B765 B768 B765 B768 B765 B768 B765 B768 B768 B765 B768 B765 B768 B765 B768 B765 B768 B765 B768 B765 B768 B768 B768 B768 B768 B768 B768 B768	RIVETS—R. I. HEAD  Hood Clip Bracket to Fan Shroud. Hood Clip Bracket to Fan Shroud. Brake Band End to Brake Band. Brake Latch to Pedal. Tongue to Drawbar Channel. Oil Pressure Regulating Valve Spring to Bracket Brake Latch Support to Platform. In Brake Band Loop End In Brake Band Lever Assembly. Citrus Fender Front Support Plate to Support Clutch Dust Cover Spring to Pulley. In Clutch Driving Disk. Differential Bevel Pinion Shaft. Inner Brake Dust Guard to Brake Shaft and Hub. Overdrive Shifter Yoke to Overdrive Shifter. Gear Shifter Yoke to Shifter. Transmission Cover to Gear Shift Interlock. Oil Pressure Regulating Valve Shield to Bracket. In Support to Road Band. Gear Shifter Interlock to Transmission Cover. Drawbar Front Support to Support Angles In Clutch Driving Disk Hub. Platform to Supports and Cross Angles. Platform Support to Platform, R. H. Platform Cross Angle to Platform. Platform Cross Angle to Platform. Platform Support to Platform, R. H. Platform Support to Platform, R. H.	1/4"x1/2"   3/16"x5/8"   1/4"x3/4"   1/2"x1-7/8"   1/4"x3/4"   1/4"x3/4"   1/4"x3/4"   1/4"x1/2"   3/16"x3/4"   5/16"x1"   1/4"x1-1/2"   5/16"x1-1/8"   5/16"x1-1/4"   5/16"x1-1/4"   1/2"x1-1/4"   1/2"x1-1/8"   3/16"x5/8"   1/4"x1-1/8"   1/2"x1-1/8"   1/2"x1-7/8"   3/16"x5/8"   5/16"x1"    3 3 2 2 2 2 2 3 3 3 1 1 2 6 6 2 4 2 2 2 1 1 1 4 4 4 4 6 6 6 6 6 6 6 6 8 8 8 8 8 8 8 8		
D1520 D1520 D2593 D1520 D1592 D2309 D1520	A442 A442 A1368 B44 B166 B223 B721	RIVETS—BRASS  Cushion to Fuel Tank Front Support (B, BN, BW Cushions, Fuel Tank, Front and Rear Supports (BI BO, BR)  Facing to Brake Shoe  Cushion to Fuel Tank Rear Support (B, BN, BW)  Pulley Brake Lining to Brake  Facing to Brake Shoe  In Brake Band Lining	9/64"x5/16" . 3/16"x5/8" . 9/64"x5/16" . 9/64"x7/16" . 3/16"x5/16"	3 • 6 16 3 6 8	
A488	B213	RIVETS—TINNERS' Tappet Oiler Trough to Cover (Flat Head)		2	:
D1416 D1416	A1375 AB805	RIVETS—C. S. HEAD  Latch Plate to Brake Shaft Bracket  Brake Latch Plate to Bracket, L. H	3/8"x1-1/4" 3/8"x1-1/4"	2	

LOCK W	VASHERS			COTTER	KEYS		
Size	No.				Diameter		
$3/64^{\prime\prime}$	C1320	Length	3/32"	1/8"	3/16"	1/4/	
3/16''	D603		0,02	1/6	3/10	1/4′′	3/8′′
1/4"	1729R	$1/2^{\prime\prime}$	1730R				
$5/16^{\prime\prime}$	1721R	5/8′′		1732R			
3/8′′	1722R						
7/16''	1723R	3/4′′		1733R	D339		
1/2"	$1724\mathrm{R}$	1′′	1731R	1735R	1741R		
9/16''	1725R	1-1/4′′			1742R		
5/8′′	1726R						
3/4′′	1728R	1-1/2′′		1737R	1743R	1745R	
7/8"	1881R	2′′		1738R	2215R	1748R	
1''	1882R	3-1/2′′					M23
							11140

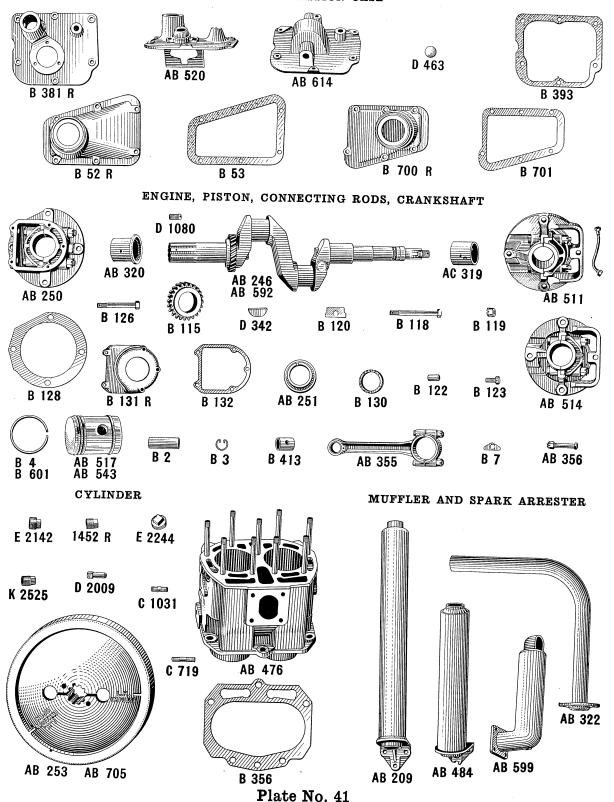
# CASTINGS SOLD ONLY AS ASSEMBLIES FOR MODELS B, BN, BW, BR, BO, AND BI TRACTORS

Casting Number	NAME AND DESCRIPTION	Order Part Number	Page No.	Plate No.
A636R	Valve Housing with Guide and Plug	4.4.04	105	
A879R	Housing with Pivot Pins, Front Axle		107	72
A984R	Pedal with Latch, Brake	AA649	97	<b>5</b> 8
A1100R	Housing with Pivot Pins, Front Axle	AA586	96	56
A1198R	Head with Stud, Radiator Filler	AA729	97	<b>5</b> 8
A1289R	Knee with Pin and Bushing, Front Axle	AA796	90	46
A1378R	Drive Wheel with Stude and Nets Calif	AA730	97	<b>5</b> 8
B5R	Drive Wheel with Studs and Nuts, Solid	AA1051	94	55
B17R	Connecting Rod, Complete	${ m AB355}$	85	41
B36R	Muffler, Complete Bearing with Bushing, Steering Shaft, Upper Breather Cover with Steek	$\mathbf{AB484}$	87	41
B55R	Bearing with Busning, Steering Shaft, Upper.	AB214	99	43
B88R		AB232	88	43
B100R	Front wheel hub Cap with Oil Fitting	AB241	98	60
	Pedestal with Stud and Stop Pin	AB496	99	$\tilde{62}$
B114	Cranksnait with Gear	AB246	85	41
B124R	nousing, with Cab. L. H. Main Rearing	$\overline{\mathrm{AB250}}$	85	$\hat{41}$
B129R	Spacer, Flywheel with Cork Washer	AB251	85	41
B133R	+ Flywheel with Bolts and Driving Pin	AB253	85	41
B136R	Delt Fulley with Bushing, Cone and Gear	AB256	91	$\frac{1}{47}$
B159R	Clutch Driving Disk	AB260	91	$\frac{47}{47}$
B165R	Lunev Brake with Lining	AB262	$\frac{91}{92}$	47
B211R	Uover with On Trough, Tanner Lever	AB273	86	42
B218R	Drake nousing with Bushing	AB277		
${ m B269R}$	LOASE, GOVERNOR WILD GOVERNOR LOVER Shott Bucking		96	57
B290R	1 HOUSING Front Fan Bearing with Fan Shaft Support Tube (Coe man 01)	AB325	87	42
B290R	for Serial Numbers). Housing, Front Fan Bearing with Support Tube (See page 91, for Serial	AB573	91	43
B290R	Trumpers/	AB750	91	43
B290R B290R		AB296	90	$\overline{43}$
	Housing with Support Tube, Front Fan Rearing	AB748	91	$\overline{43}$
B345R	Rear Axie Housing with Studs	AB361	94	$\overline{49}$
B354R	Cylinder with Studs	AB476	86	41
$_{ m B357R}$	Cynnuer nead with valve (fillnes	AB311	86	42
$_{ m B357R}$	CVIIIUEL HEAD WILL CHILDES AND VALVAG	AB310	0.0	
B370R	Gear Shift Fork with Yoke	AB312	92	47
${ m B376R}$	Diffice, Overunive with Take and Reverse Lackage Pin	AB313	92	48
${ m B403R}$	Water Outlet Pine with Unner Pine	AB318	90	46
${ m B403R}$	Fibe. Water Utitlet with Unper Pipe	AB590		
${ m B463R}$	Fower Lift Housing With Oil Seal Rearing		90	46
B533R	DISK I VDE Front Wheel with Races		107	72
B543R	Pedestal with Bushing and Stop Pin.	AB415	98	60
B572R	Pedestal with Bushing, Stop Pin and Cup.	AB410	99	62
B574R	Dracket with Blishing Front Ayla Pivot	AB451	99	62
B597R	Housing with Cap, R. H. Main Bearing	AB452	97	<b>5</b> 8
B603R	Cover with Gear Shift Interlock, Transmission Case	AB514	85	41
B610R	Support with Stude Front End	AB520		41
B619R	Support with Studs, Front End	AB437	97	59
	cover, overdrive dear and shart, L. H. Bearing	AB546	93	<b>4</b> 8

# CASTINGS SOLD ONLY AS ASSEMBLIES FOR MODELS B, BN, BW, BR, BO, AND BI TRACTORS

Casting Number	NAME AND DESCRIPTION	Order Part Number	Page No.	Plate No.
DanaD	Housing with Bushing, R. H. Brake	AB676	96	57
B636R	Housing with Bushing, L. H. Brake		96	57
B637R	Flywheel with Bolts and Driving Pin	1 7 7 7	85	41
$_{\rm B660R}$	Housing with Bearing Cups, Rear Axle	AB806	94	50
B669R	Housing, Brake with Pedal Pivot and Differential Bearing Cup.	$\overline{\mathrm{AB777}}$	96	56
B676R	Bracket, Brake Shaft with Latch Plate	AB805	97	57
$_{ m B688R}$	Drive Wheel, Solid Cast	AB823	95	54
B694R	Cover, Transmission with Gear Shift Interlock	AB614	85	41
B707R	Shifter, Low and Reverse Gear, with Yoke		92	47
B713R	Shifter, Second Gear, with Yoke		92	47
B714R	Shifter, Second Gear, With Toke	ADFOR	96	56
B716R	Housing with Lever Shaft, Brake		94	50
B729R	Housing with Bearing Cups, Near Axie	1.70.500	91	47
B734R	Belt Pulley with Bushing, Gear and Sleeve	A TO 000	85	1
B753R	Case, Transmission, Main	1.70	92	47
m B757R	Brake with Lining, Pulley	1 D F00	85	41
m B767R	Crankshaft with Gear and Bearing Race	ADFOA	91	47
B768R	Disk with Rivet, Clutch Driving	1 70 700	87	41
B773R	Muffler, Complete	1.70.00	87	41
$\mathrm{B776R}$	Muffler, Complete	ADOLO	105	
m B798R	Bracket with Fin, Air Cleaner		97	58
$\rm B801\_$	Knuckle with Bushings and Studs, Front Wheel	1.0110	98	60
C167R	Hub Cap, Front Wheel	110110	1 00	30

# REPAIR PARTS FOR MODELS B, BN, BW, BR, BO, AND BI TRACTORS TRANSMISSION CASE



# REPAIR PARTS FOR MODELS B, BN, BW, BR, BO, AND BI TRACTORS CYLINDER HEAD, VALVES AND MANIFOLD

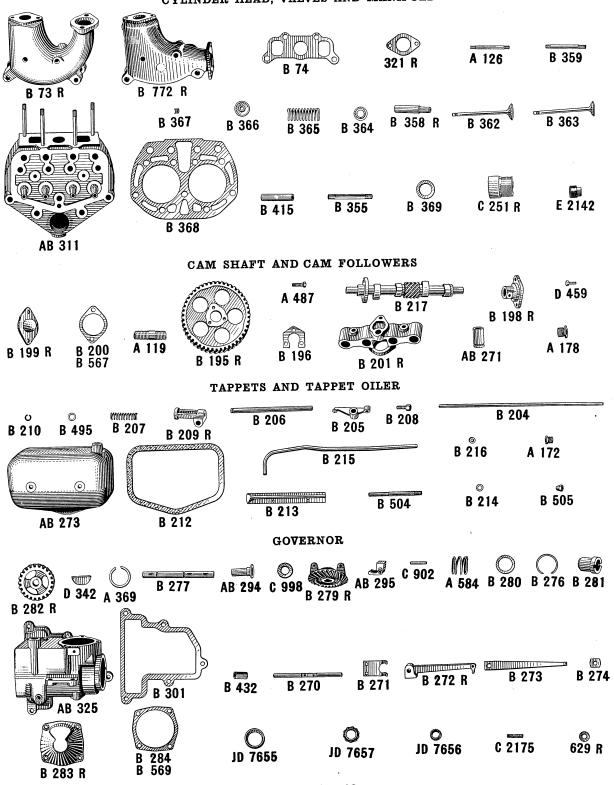
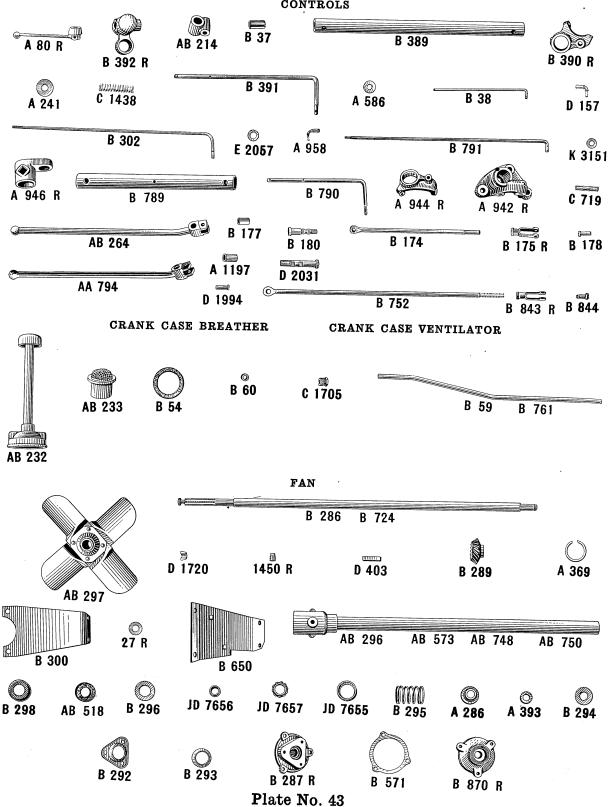
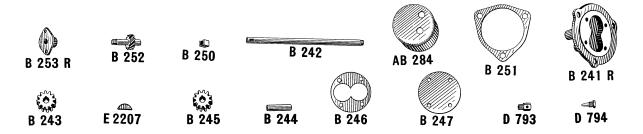


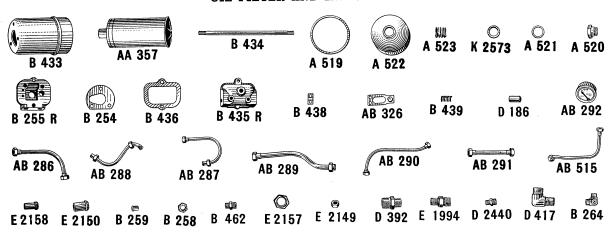
Plate No. 42



# REPAIR PARTS FOR MODELS B, BN, BW, BR, BO, AND BI TRACTORS LUBRICATING SYSTEM AND OIL PUMP



#### OIL FILTER AND INDICATOR



#### OIL PRESSURE REGULATING VALVE

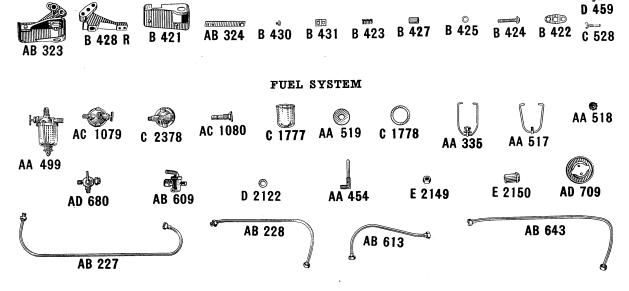
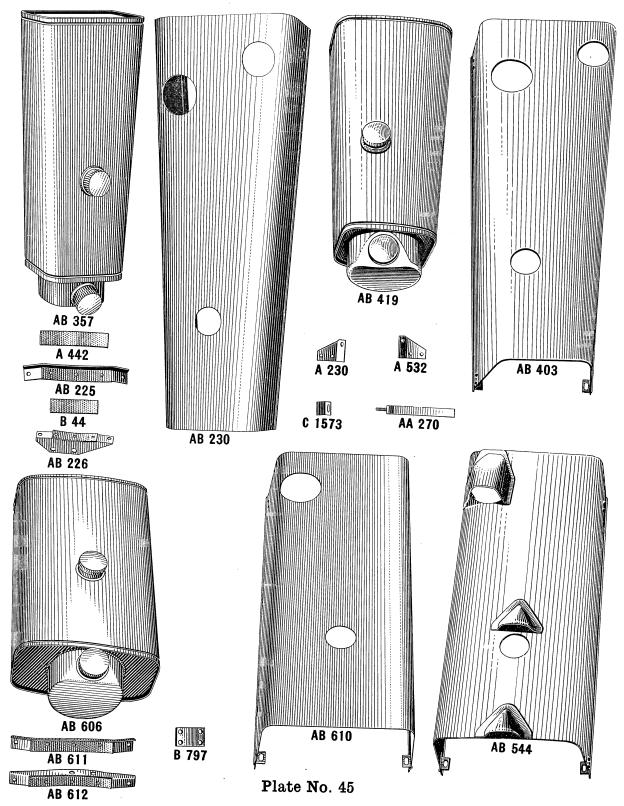


Plate No. 44



# RADIATOR GUARD AND CURTAIN B 41 629 R D 1856 AB 221 AB 417 COOLING SYSTEM

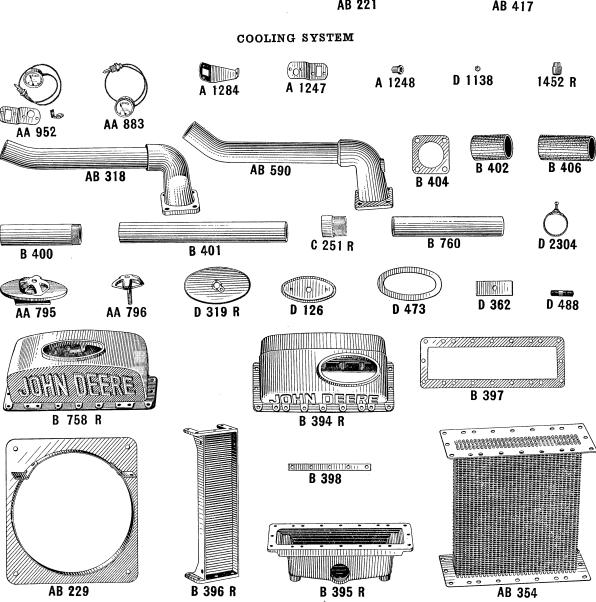
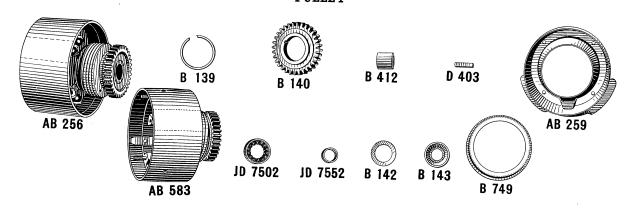
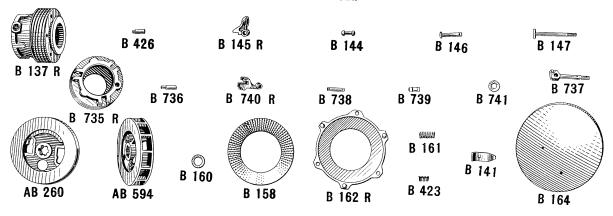


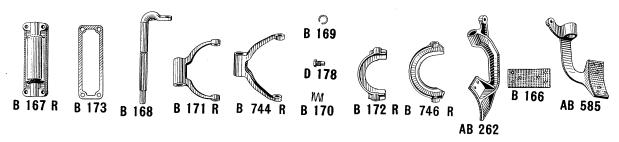
Plate No. 46



#### CLUTCH PARTS



#### CLUTCH FORK BEARING AND PULLEY BRAKE



#### GEAR SHIFT

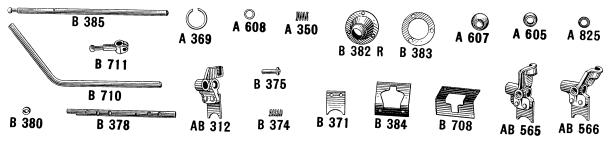


Plate No. 47

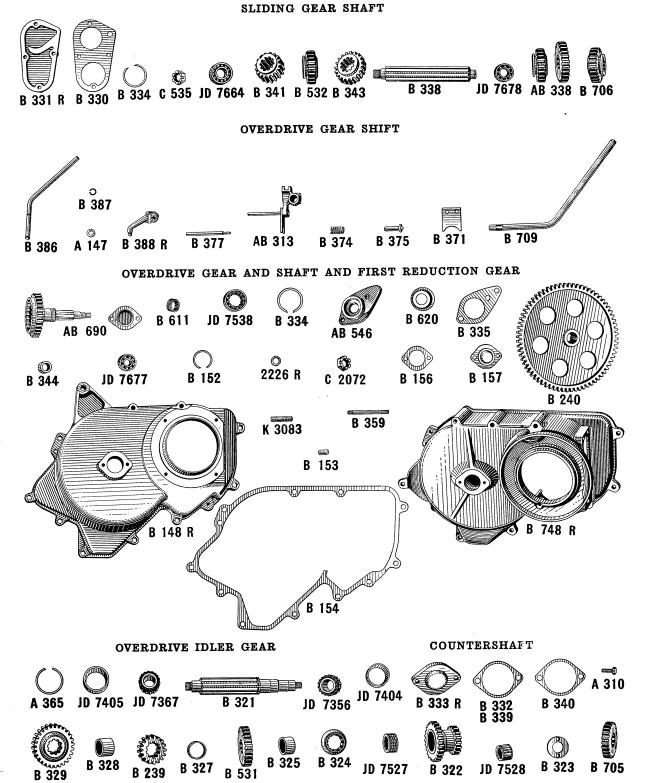


Plate No. 48

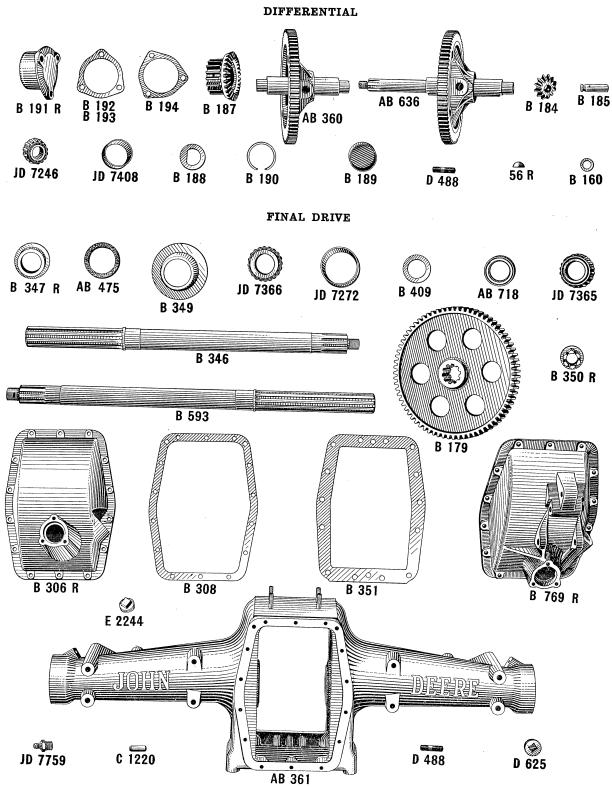


Plate No. 49

#### FINAL DRIVE—Continued

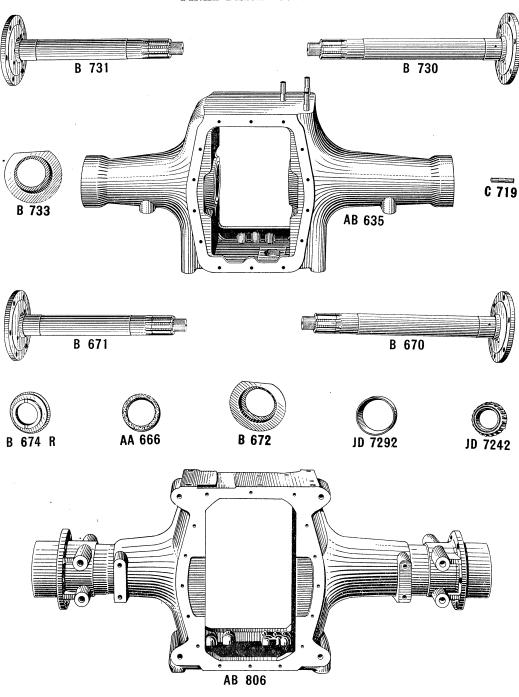


Plate No. 50

# REPAIR PARTS FOR MODELS B, BN, BW, BR, BO, AND BI TRACTORS REAR WHEELS AND WHEEL EQUIPMENT

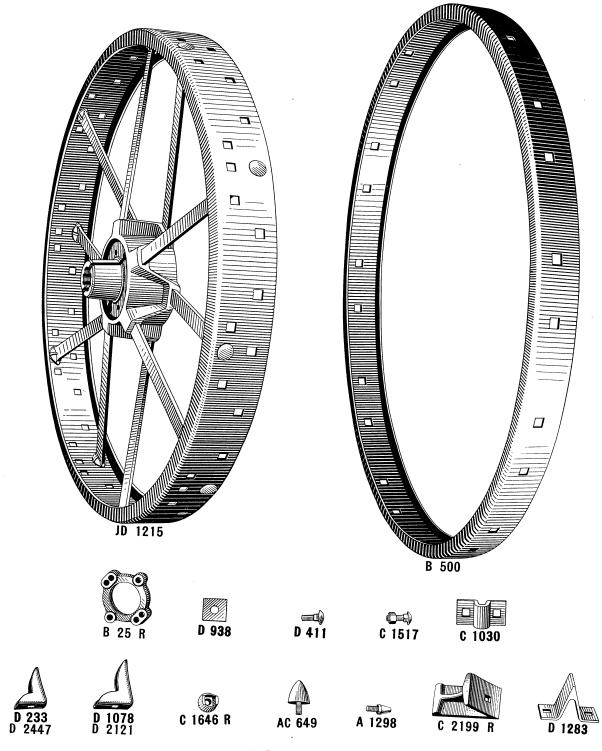
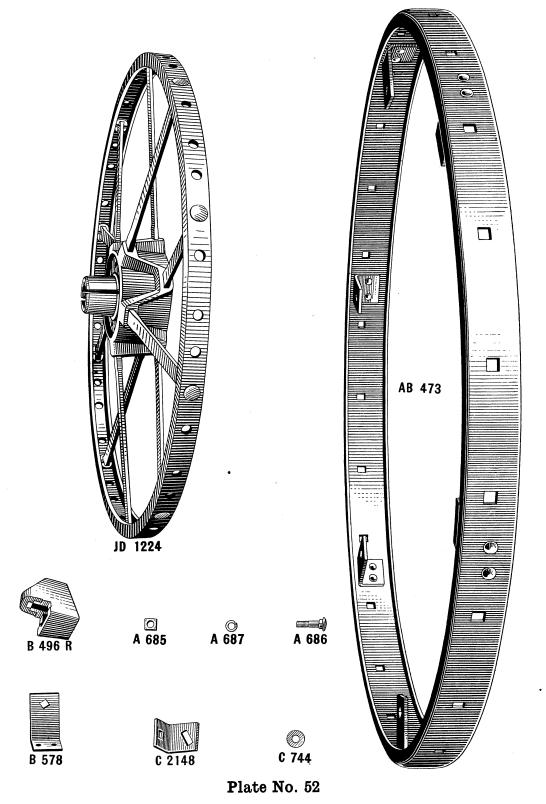
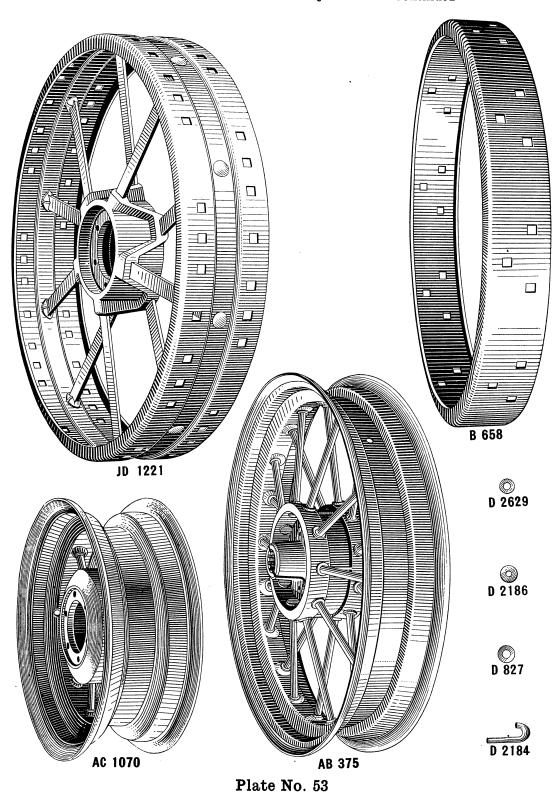


Plate No. 51

# REPAIR PARTS FOR MODELS B, BN, BW, BR, BO, AND BI TRACTORS REAR WHEELS AND WHEEL EQUIPMENT—Continued



# REPAIR PARTS FOR MODELS B, BN, BW, BR, BO, AND BI TRACTORS REAR WHEELS AND WHEEL EQUIPMENT—Continued



#### REAR WHEELS AND WHEEL EQUIPMENT—Continued



Plate No. 54

# REPAIR PARTS FOR MODELS B, BN, BW, BR, BO, AND BI TRACTORS REAR WHEELS AND WHEEL EQUIPMENT—Continued


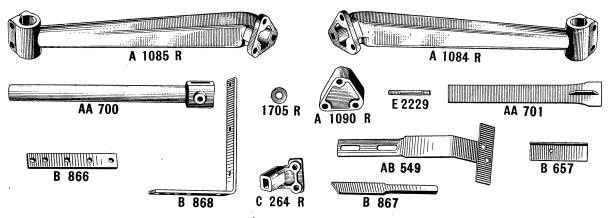


Plate No. 55

#### WHEEL SCRAPERS



#### EMERGENCY BRAKE

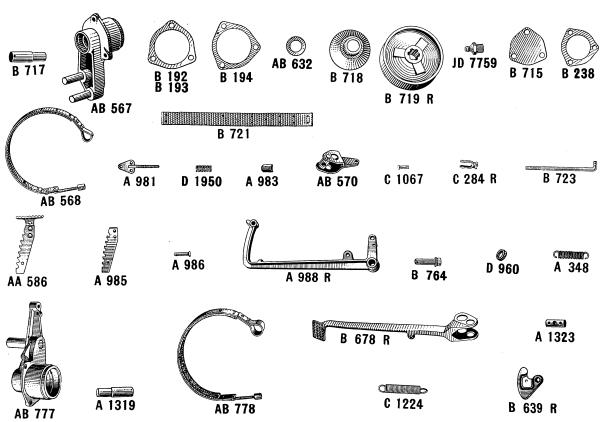



Plate No. 56



#### REAR WHEEL BRAKES

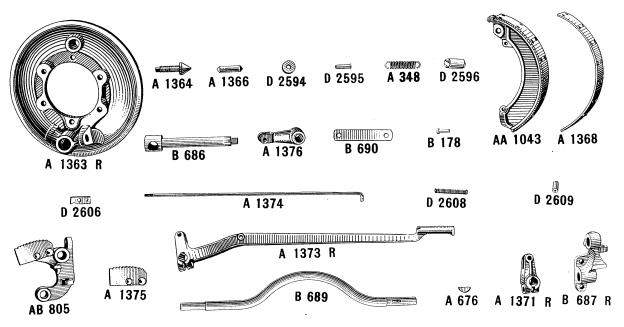


Plate No. 57

# REPAIR PARTS FOR MODELS B, BN, BW, BR, BO, AND BI TRACTORS FRONT AXLE AND FRONT END SUPPORT

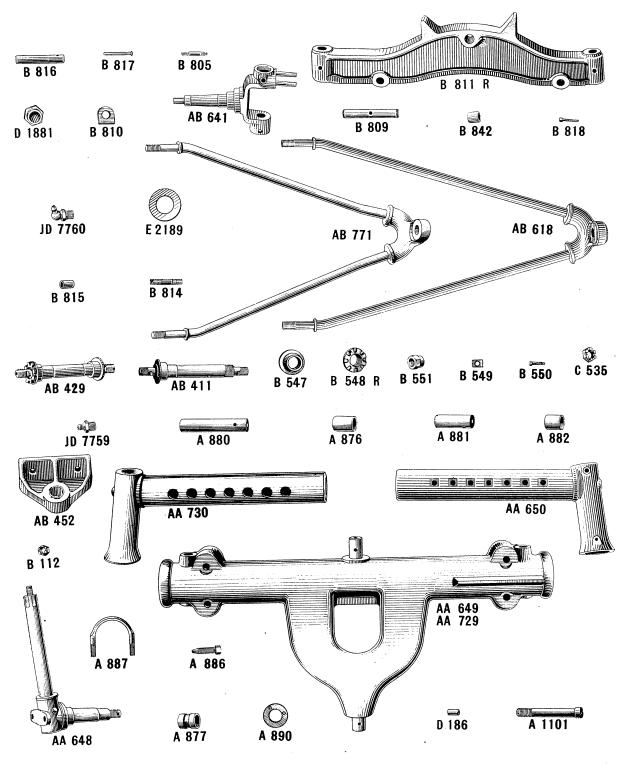


Plate No. 58

# REPAIR PARTS FOR MODELS B, BN, BW, BR, BO, AND BI TRACTORS FRONT AXLE AND FRONT END SUPPORT—Continued

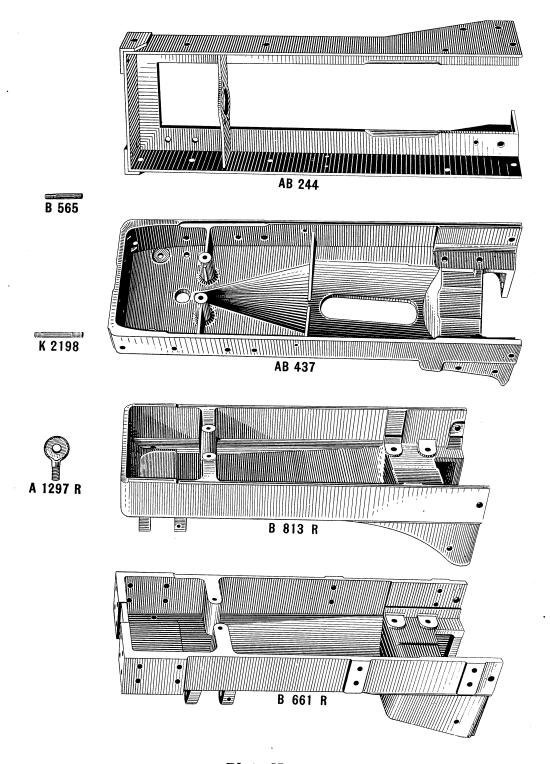


Plate No. 59

#### FRONT WHEELS AND FRONT WHEEL EQUIPMENT



REPAIR PARTS FOR MODELS B, BN, BW, BR, BO, AND BI TRACTORS FRONT WHEELS AND FRONT WHEEL EQUIPMENT—Continued




Plate No. 61




Plate No. 62

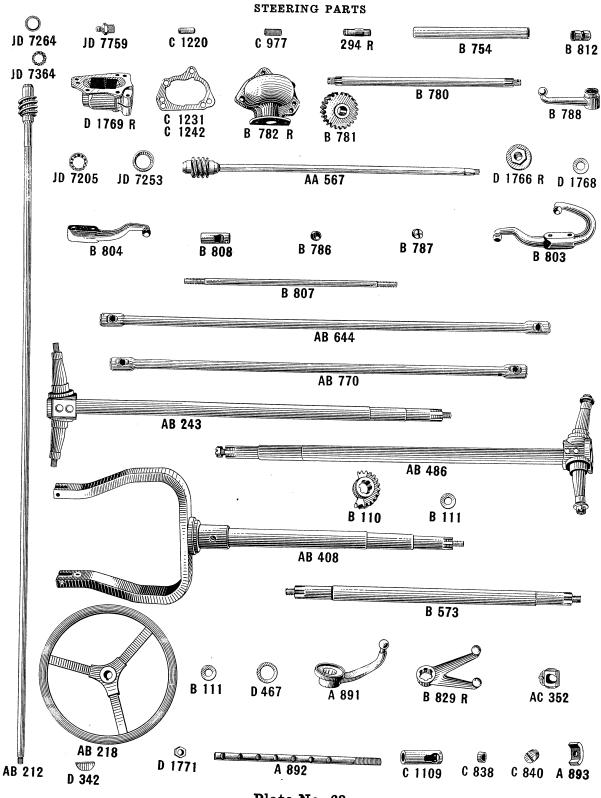
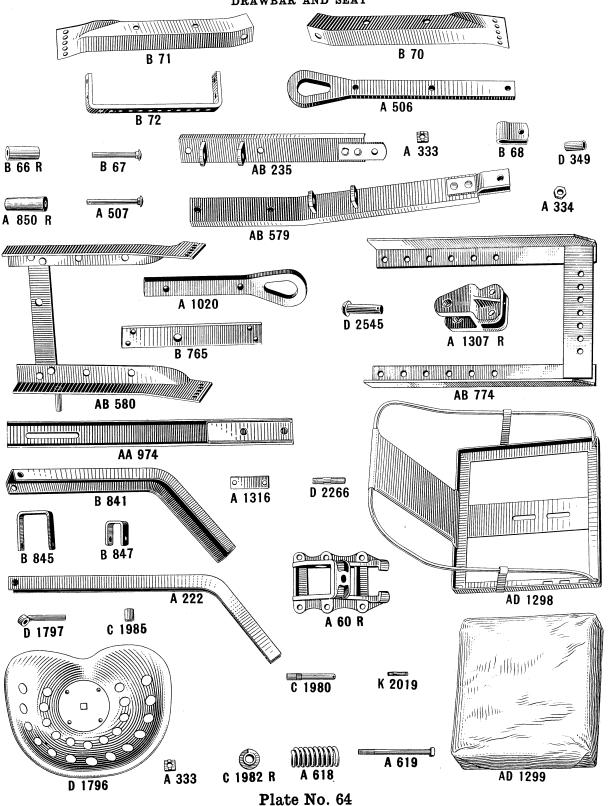


Plate No. 63

## REPAIR PARTS FOR MODELS B, BN, BW, BR, BO, AND BI TRACTORS DRAWBAR AND SEAT



### REPAIR PARTS FOR MODELS B, BN, BW, BR, BO, AND BI TRACTORS

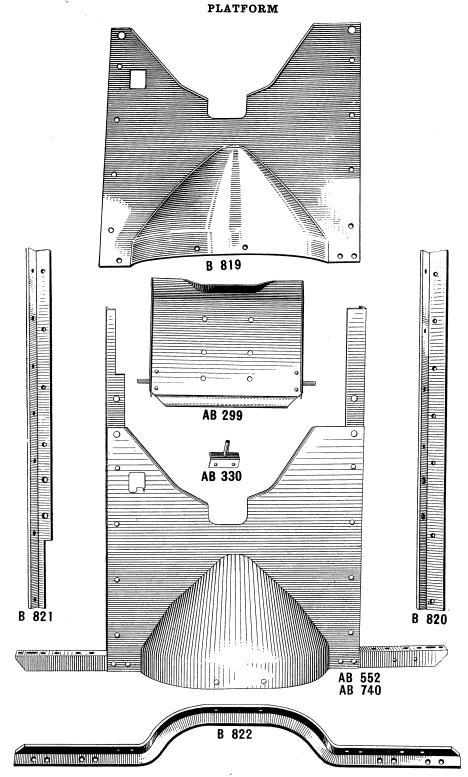


Plate No. 65

#### REPAIR PARTS FOR MODELS B, BN, BW, BR, BO, AND BI TRACTORS

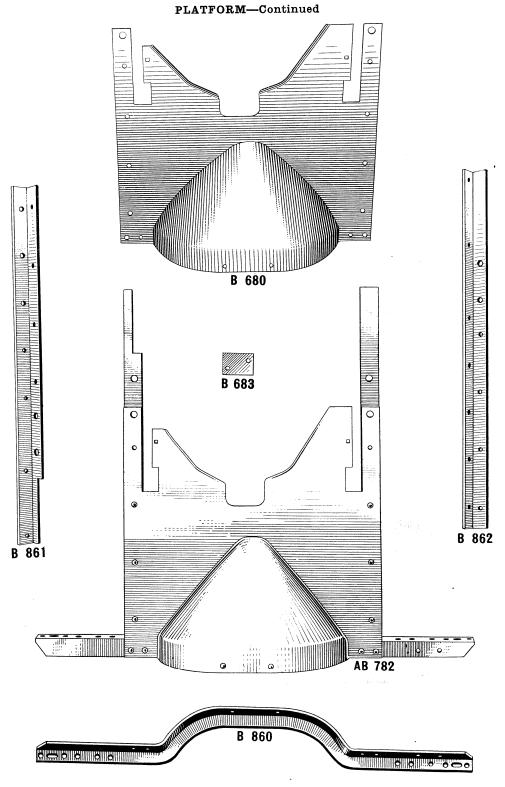



Plate No. 66

# REPAIR PARTS FOR MODELS B, BN, BW, BR, BO, AND BI TRACTORS FENDERS



#### REPAIR PARTS FOR MODELS B, BN, BW, BR, BO, AND BI TRACTORS

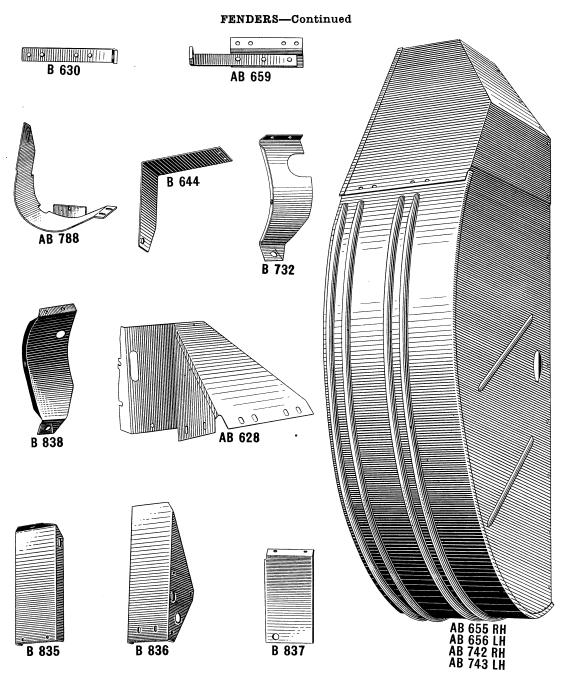


Plate No. 68

#### REPAIR PARTS FOR MODELS B, BN, BW, BR, BO, AND BI TRACTORS

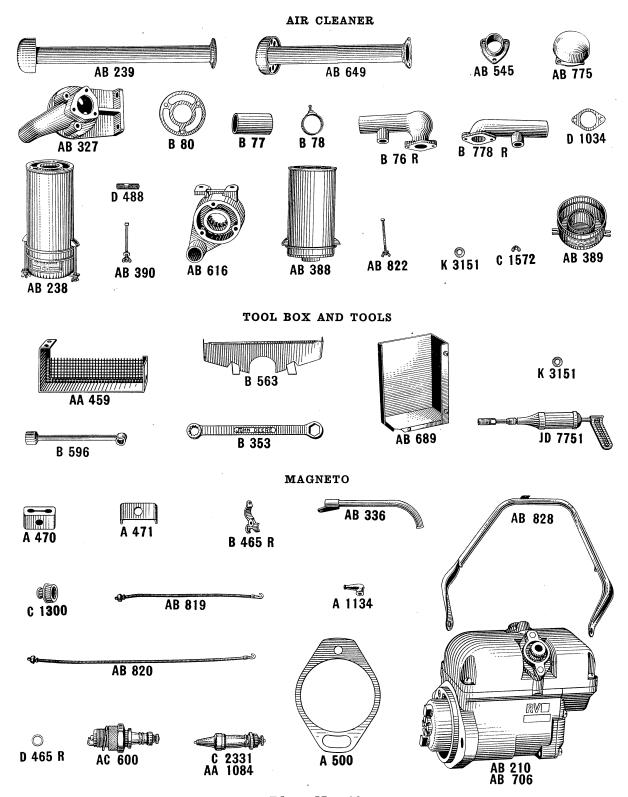


Plate No. 69

## REPAIR PARTS FOR MODELS B, BN, BW, BR, BO, AND BI TRACTORS MAGNETO PARTS

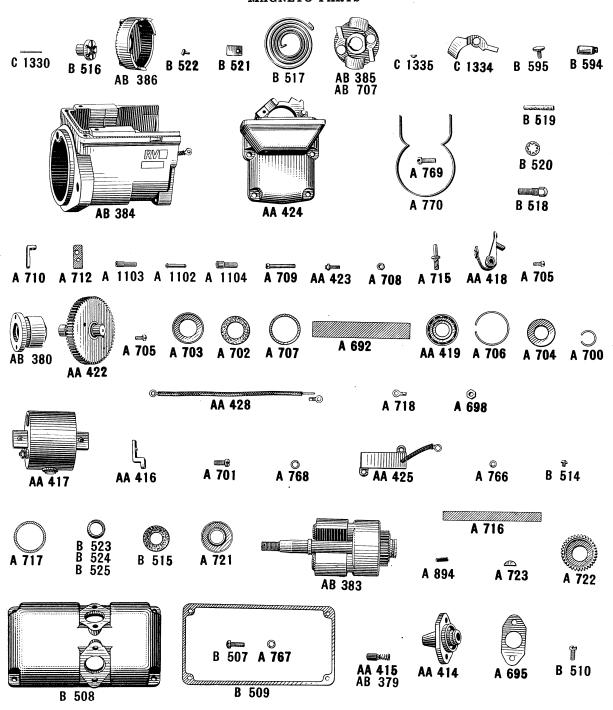


Plate No. 70

# REPAIR PARTS FOR MODELS B, BN, BW, BR, BO, AND BI TRACTORS CARBURETOR


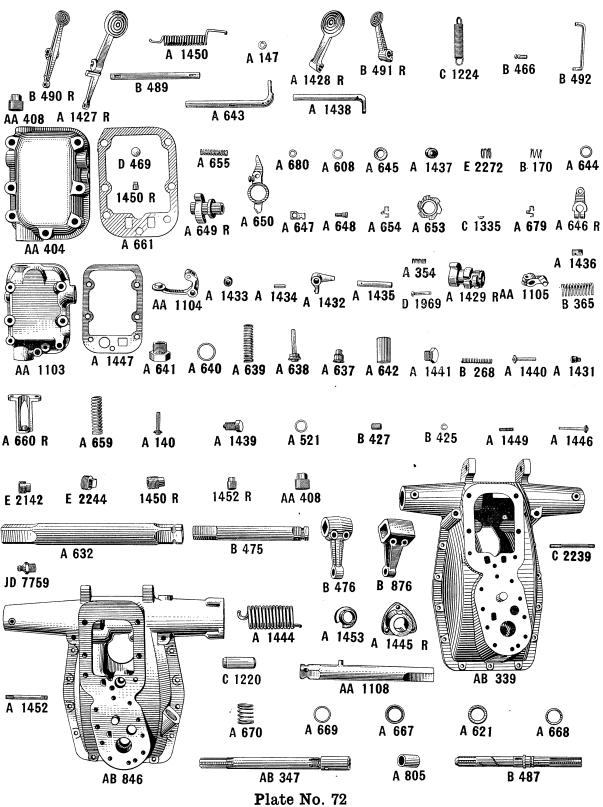


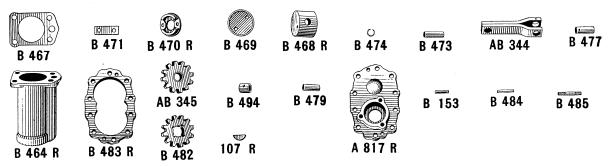
Plate No. 71

### REPAIR PARTS FOR MODELS B, BN, BW, BR, BO, AND BI TRACTORS POWER LIFT

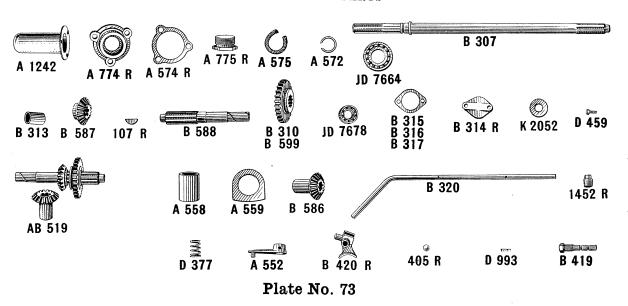


#### REPAIR PARTS FOR MODELS B, BN, BW, BR, BO, AND BI TRACTORS

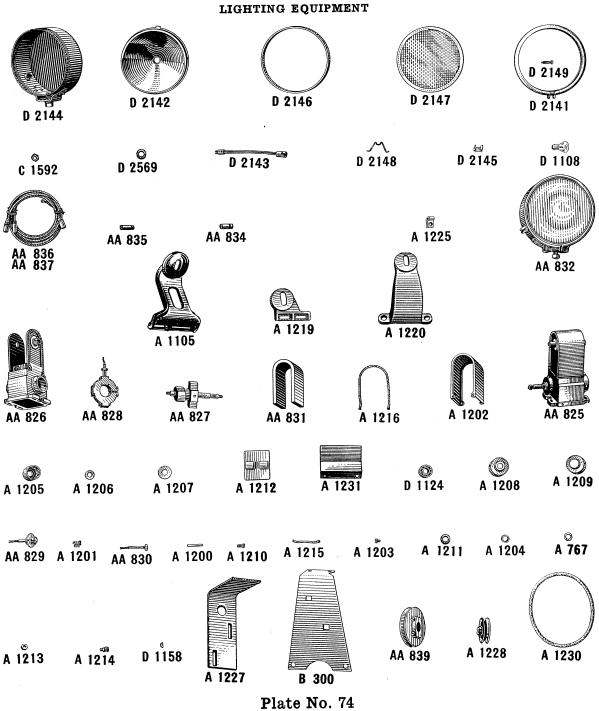
#### POWER LIFT—Continued



#### POWER SHAFT PARTS



### REPAIR PARTS FOR MODELS B, BN, BW, BR, BO, AND BI TRACTORS

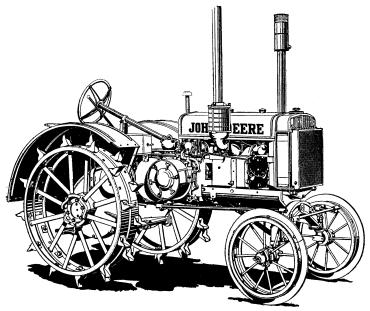


•					
				`	
	4				
·					
	·			-	.* .*.
		•			

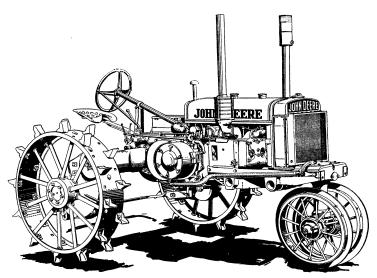
#### **INDEX**

# General Purpose, Wide Tread and Orchard Tractors


Subject	$\mathbf{Page}$	Subject	Page
Air Cleaner	187	Illustrations of Repair Par	rts202
Auxiliary Air Cleaner and Stac	ck189		
•		Lighting Equipment	191
Brakes	172	Lubricating System and C	Oil Pump161
Breather, Crank Case	<b>. 160</b>		
·	4 ** 0	Magneto	
Cam Followers		Magneto Parts	
Cam Shaft		<b>M</b> anifold	<b>. 156</b>
Carburetors		Muffler and Spark Arreste	r
Casting Numbers			
Clutch		Oil Filter and Indicator	
Connecting Rods		Oil Pipes and Fittings	162
Controls			484
Cooling System		Pedestal	
Crank Case Ventilator		Pistons, Connecting Rods Crankshafts	, and
Crankshaft		Platform	
Cylinder Head		Plow Shifter	
Cylinders, Valves and Manifol	ds156	Power Lift Parts	
Differential	169	Power Shaft Parts	
Drawbar		Pulley and Clutch	
Drawbar		Fulley and Oldton	
Engine	<b>. 154</b>	Radiator Guard and Curt	ain 164
Fan	165	Reverse Shaft	
Fenders			
Final Drive		Seat	
		Spline Shaft	166
Front Axle and Front End Su		Steering Parts	
Front Wheels		Swing Seat	
Front Wheels and Front Whee Equipment			
Fuel System		Tool Box and Tools	
r der system		Transmission Case	<b>. 154</b>
Gear Shift	167		
Generator	192	Valves	156
Governor	<b>. 158</b>	777 - 4 771 A	4 6 0
		Water Feed	
Hardware List		Wheels and Equipment, l	
Hood	<b>. 163</b>	Wheel Scrapers	



John Deere General Purpose Standard Tread Tractor



John Deere General Purpose Wide Tread Tractor



John Deere Orchard and Field Tractor

Part	NAME AND DESCRIPTION		Serial Number		Plat
Number	THIRD IN DESCRIPTION	General Purpose	Wide Tread	Orchard	No
	TDANGMICCION CACH				
AC166	Gasket, Complete, Rear Cover	200111-	400000	0 15000	75
AC255	Case, C300R, Transmission, Main	200111-224099	400000-	0-15000-	75
AC652	Case, C1733R, Transmission, Main	224100-		0-15000-	
AC934	Breather Body and Crank Case Cover		404810-		75
AC1021	Case, C2310R, Transmission, Main.	· · · · · · · · · · · · · · · · · · ·			
C598	Gasket, Power Shaft Housing Cover				
	to Case	200111-202557			75
C698	Cover, Power Shaft Opening	200111-202557			75
C719	Stud, Differential Quill to Case	200111-	400000-	0-15000-	75
C783	Stud, Cylinder to Case, Long	200111 -	400000-	0-15000-	75
C826	Stud, Cylinder to Case, Short	200111-	400000-	0 - 15000 -	75
C826	Stud, Front End to Case	200111-	400000-	0 - 15000 -	75
C960	Cover, Front	200111-223802	400000-402444		75
C961 C1001	Cover, Rear	200111-			75
C1001 C1019	Gasket, Complete, Front Cover	200111-	400000-	0-15000-	75
C1019 C1038	Stud, Control Quadrant to Case	200111-	400000-	0-15000-	75
C1244	Washer, Cover, Cap Screw	200111-	400000-	0-15000-	75
C1245	Gasket, Power Shaft Housing Cover	202558-		0–15000–	75
01240	to Case	202558-		0-15000-	75
C1493	Cover, Rear.		400000-	0-15000-	75
C1808R	Cover, Front	223803-	402445-	0-15000-	75
D625	Pipe Plug, Transmission Filler and	220000-	402440-	0-10000-	10
2020	Oil Drain	200111-	400000	0-15000-	75
D625	Pipe Plug, Crank Case Drain	200111-	400000-	0-15000-	75
E1976	Plug, Oil Sump Drain and Trans-	200111	100000	0 10000	
	mission Case Oil Level	200111 -	400000	0-15000-	75
m JD7759	Alemite Zerk Fitting, Alemite Mod-		100000	0 10000	
	el 1610, Steering Shaft Lower				
	Bushing, 1/8" (Purchase Locally)	223538-	402169-	0-15000-	78
294R	Stud, Steering Gear Housing to Case	200111-	400000-404809	0-15000-	75
629R	Washer, Rear Cover Screw	223803-	402445-	0-15000-	75
A C105	ENGINE				
AC125	Flywheel C241R, with Bolts and	200444	10000		
AC161	Dowel Pin	200111-	400000-	0-15000-	75
AC101	Main Bearing Housing, C33R, with	000111 004000	400000		77
AC162	Cap, L. H	20 <b>0</b> 111–224099	400000-		75
AC102	Cap, R. H	900111 994000	400000		75
AC457	Bushing, Main Bearing (2 Halves)	$200111 - 224099 \ 200111 - 224099$	400000- 400000-		75
AC645	Main Bearing Housing, C1740R,	200111-224099	400000-		13
110010	with Cap, R. H.	224100-		0-15000-	
AC646	Main Donning Housing C1741D	24100-			75
				0 10000	75
	with Can. L. H.	224100-			
AC653	Main Bearing Housing, C1741R, with Cap, L. H			0-15000-	75
AC653 C35R	Bushing, Main Bearing (2 Halves)	224100-		0-15000- 0-15000-	75 75
	Bushing, Main Bearing (2 Halves)		400000-	0-15000- 0-15000-	75 75 75
C35R	Bushing, Main Bearing (2 Halves) Cover, L. H., Main Bearing Collar, Flywheel Spacing Gasket, L. H., Main Bearing Cover.	$224100 - 200111 - 224099 \ 200111 -$	400000- 400000-	0-15000- 0-15000- 0-15000-	75 75
C35R C138R	Bushing, Main Bearing (2 Halves) Cover, L. H., Main Bearing Collar, Flywheel Spacing Gasket, L. H., Main Bearing Cover.	224100 - 200111 - 224099	400000- 400000- 400000-	0-15000- 0-15000-	75 75 75 75
C35R C138R C602	Bushing, Main Bearing (2 Halves) Cover, L. H., Main Bearing Collar, Flywheel Spacing	$\begin{array}{c} 22\overline{4100} - \\ 200111 - 224099 \\ 200111 - \\ 200111 - 224099 \end{array}$	400000- 400000- 400000-	0-15000- 0-15000- 0-15000-	75 75 75 75 75
C35R C138R C602 C618 C673	Bushing, Main Bearing (2 Halves) Cover, L. H., Main Bearing Collar, Flywheel Spacing Gasket, L. H., Main Bearing Cover. Adjusting Screw, L. H., Main Bearing Gasket, L. H., Main Bearing Housing to Case	$\begin{array}{c} 22\overline{4100} - \\ 200111 - 224099 \\ 200111 - \\ 200111 - 224099 \end{array}$	400000- 400000- 400000-	0-15000- 0-15000- 0-15000-	75 75 75 75 75
C35R C138R C602 C618 C673	Bushing, Main Bearing (2 Halves) Cover, L. H., Main Bearing Collar, Flywheel Spacing. Gasket, L. H., Main Bearing Cover. Adjusting Screw, L. H., Main Bearing Gasket, L. H., Main Bearing Housing to Case. Bolt, Flywheel.	224100- 200111-224099 200111- 200111-224099 200111-224099	400000- 400000- 400000- 400000-	0-15000- 0-15000- 0-15000-	75 75 75 75 75 75
C35R C138R C602 C618 C673	Bushing, Main Bearing (2 Halves) Cover, L. H., Main Bearing Collar, Flywheel Spacing Gasket, L. H., Main Bearing Cover. Adjusting Screw, L. H., Main Bearing Gasket, L. H., Main Bearing Housing to Case Bolt, Flywheel Cap Screw. Main Bearing. 1/2/x	224100- 200111-224099 200111- 200111-224099 200111-224099 200111- 200111-	400000- 400000- 400000- 400000- 400000-	0-15000- 0-15000- 0-15000- 0-15000-	75 75 75 75 75 75 75
C35R C138R C602 C618 C673 C981 C1096	Bushing, Main Bearing (2 Halves) Cover, L. H., Main Bearing Collar, Flywheel Spacing Gasket, L. H., Main Bearing Cover. Adjusting Screw, L. H., Main Bearing Gasket, L. H., Main Bearing Housing to Case Bolt, Flywheel Cap Screw, Main Bearing, 1/2"x 1-1/4" (Drilled)	224100- 200111-224099 200111- 200111-224099 200111-224099 200111- 200111- 224100-	400000- 400000- 400000- 400000- 400000-	0-15000- 0-15000- 0-15000- 0-15000- 0-15000- 0-15000-	75 75 75 75 75 75 75 75
C35R C138R C602 C618 C673 C981 C1096	Bushing, Main Bearing (2 Halves) Cover, L. H., Main Bearing Collar, Flywheel Spacing Gasket, L. H., Main Bearing Cover. Adjusting Screw, L. H., Main Bearing Gasket, L. H., Main Bearing Housing to Case Bolt, Flywheel Cap Screw, Main Bearing, 1/2"x 1-1/4" (Drilled) Cover, L. H., Main Bearing	224100- 200111-224099 200111- 200111-224099 200111-224099 200111- 200111- 224100- 224100-	400000- 400000- 400000- 400000- 400000- 400000-	0-15000- 0-15000- 0-15000- 0-15000- 0-15000- 0-15000- 0-15000-	75 75 75 75 75 75 75 75 75
C35R C138R C602 C618 C673 C981 C1096 C1743R C1745	Bushing, Main Bearing (2 Halves) Cover, L. H., Main Bearing Collar, Flywheel Spacing. Gasket, L. H., Main Bearing Cover. Adjusting Screw, L. H., Main Bearing Gasket, L. H., Main Bearing Housing to Case Bolt, Flywheel Cap Screw, Main Bearing, 1/2"x 1-1/4" (Drilled) Cover, L. H., Main Bearing Gasket, L. H., Main Bearing	224100- 200111-224099 200111- 200111-224099 200111-224099 200111- 200111- 224100-	400000- 400000- 400000- 400000- 400000- 400000-	0-15000- 0-15000- 0-15000- 0-15000- 0-15000- 0-15000-	75 75 75 75 75 75 75 75
C35R C138R C602 C618 C673 C981 C1096	Bushing, Main Bearing (2 Halves) Cover, L. H., Main Bearing Collar, Flywheel Spacing. Gasket, L. H., Main Bearing Cover. Adjusting Screw, L. H., Main Bearing Gasket, L. H., Main Bearing Housing to Case Bolt, Flywheel Cap Screw, Main Bearing, 1/2"x 1-1/4" (Drilled) Cover, L. H., Main Bearing Gasket, L. H., Main Bearing Cover Cap Screw, Main Bearing Cover	224100- 200111-224099 200111- 200111-224099 200111-224099 200111- 200111- 224100- 224100- 224100-	400000- 400000- 400000- 400000- 400000- 400000-	0-15000- 0-15000- 0-15000- 0-15000- 0-15000- 0-15000- 0-15000- 0-15000-	75 75 75 75 75 75 75 75 75
C35R C138R C602 C618 C673 C981 C1096 C1743R C1745 C1748	Bushing, Main Bearing (2 Halves) Cover, L. H., Main Bearing Collar, Flywheel Spacing. Gasket, L. H., Main Bearing Cover. Adjusting Screw, L. H., Main Bearing Gasket, L. H., Main Bearing Housing to Case Bolt, Flywheel Cap Screw, Main Bearing, 1/2"x 1-1/4" (Drilled) Cover, L. H., Main Bearing. Gasket, L. H., Main Bearing Cover Cap Screw, Main Bearing Cover Cap Screw, Main Bearing Cap, 5/8"x 2-1/2" (Drilled).	224100- 200111-224099 200111- 200111-224099 200111-224099 200111- 200111- 224100- 224100- 224100- 224100-	400000- 400000- 400000- 400000- 400000- 400000-	0-15000- 0-15000- 0-15000- 0-15000- 0-15000- 0-15000- 0-15000- 0-15000- 0-15000-	75 75 75 75 75 75 75 75 75 75 75
C35R C138R C602 C618 C673 C981 C1096 C1743R C1745 C1748	Bushing, Main Bearing (2 Halves) Cover, L. H., Main Bearing Collar, Flywheel Spacing Gasket, L. H., Main Bearing Cover. Adjusting Screw, L. H., Main Bearing Gasket, L. H., Main Bearing Housing to Case Bolt, Flywheel Cap Screw, Main Bearing, 1/2"x 1-1/4" (Drilled) Cover, L. H., Main Bearing Gasket, L. H., Main Bearing Cover Cap Screw, Main Bearing Cover Cap Screw, Main Bearing Cap, 5/8"x 2-1/2" (Drilled). Shim, Main Bearing, Laminated	224100- 200111-224099 200111- 200111-224099 200111-224099 200111- 200111- 224100- 224100- 224100- 224100- 224100- 224100- 224100-	400000- 400000- 400000- 400000- 400000- 400000-	0-15000- 0-15000- 0-15000- 0-15000- 0-15000- 0-15000- 0-15000- 0-15000- 0-15000- 0-15000-	75 75 75 75 75 75 75 75 75 75 75
C35R C138R C602 C618 C673 C981 C1096 C1743R C1745 C1748 C1793 C1955	Bushing, Main Bearing (2 Halves) Cover, L. H., Main Bearing Collar, Flywheel Spacing. Gasket, L. H., Main Bearing Cover. Adjusting Screw, L. H., Main Bearing Gasket, L. H., Main Bearing Housing to Case. Bolt, Flywheel Cap Screw, Main Bearing, 1/2"x 1-1/4" (Drilled) Cover, L. H., Main Bearing Gasket, L. H., Main Bearing Cover Cap Screw, Main Bearing Cover Cap Screw, Main Bearing Cap, 5/8"x 2-1/2" (Drilled). Shim, Main Bearing, Laminated	224100- 200111-224099 200111- 200111-224099 200111-224099 200111- 200111- 224100- 224100- 224100- 224100- 224100- 224100- 20111-224099	400000- 400000- 400000- 400000- 400000- 400000-	0-15000- 0-15000- 0-15000- 0-15000- 0-15000- 0-15000- 0-15000- 0-15000- 0-15000-	75 75 75 75 75 75 75 75 75 75 75 75
C35R C138R C602 C618 C673 C981 C1096 C1743R C1745 C1748 C1793 C1955 D174	Bushing, Main Bearing (2 Halves) Cover, L. H., Main Bearing Collar, Flywheel Spacing. Gasket, L. H., Main Bearing Cover. Adjusting Screw, L. H., Main Bearing Gasket, L. H., Main Bearing Housing to Case. Bolt, Flywheel Cap Screw, Main Bearing, 1/2"x 1-1/4" (Drilled) Cover, L. H., Main Bearing Gasket, L. H., Main Bearing Cover Cap Screw, Main Bearing Cover Cap Screw, Main Bearing Cover Cap Screw, Main Bearing Cap, 5/8"x 2-1/2" (Drilled). Shim, Main Bearing, Laminated Shim, Main Bearing, Laminated Adjusting Screw, R. H., Main Bearing	224100- 200111-224099 200111- 200111-224099 200111-224099 200111- 200111- 224100- 224100- 224100- 224100- 224100- 224100- 224100-	400000- 400000- 400000- 400000- 400000- 400000-	0-15000- 0-15000- 0-15000- 0-15000- 0-15000- 0-15000- 0-15000- 0-15000- 0-15000- 0-15000-	75 75 75 75 75 75 75 75 75 75 75
C35R C138R C602 C618 C673 C981 C1096 C1743R C1745 C1748 C1793 C1955 D174	Bushing, Main Bearing (2 Halves). Cover, L. H., Main Bearing. Collar, Flywheel Spacing. Gasket, L. H., Main Bearing Cover. Adjusting Screw, L. H., Main Bearing Gasket, L. H., Main Bearing Housing to Case. Bolt, Flywheel. Cap Screw, Main Bearing, 1/2"x 1-1/4" (Drilled). Cover, L. H., Main Bearing. Gasket, L. H., Main Bearing Cover Cap Screw, Main Bearing Cover Cap Screw, Main Bearing Cover Cap Screw, Main Bearing Cover Cap Screw, Main Bearing Cover Cap Screw, Main Bearing Cap, 5/8"x 2-1/2" (Drilled) Shim, Main Bearing, Laminated Shim, Main Bearing, Laminated Adjusting Screw, R. H., Main Bearing Dowel Pin, Flywheel, 1/4"x1/2"	224100- 200111- 200111- 200111- 200111- 200111- 200111- 200111- 224100- 224100- 224100- 224100- 224100- 224100- 20111-224099 200111-224099	400000- 400000- 400000- 400000- 400000- 400000- 400000- 400000-	0-15000- 0-15000- 0-15000- 0-15000- 0-15000- 0-15000- 0-15000- 0-15000- 0-15000- 0-15000-	75 75 75 75 75 75 75 75 75 75 75 75 75 7
C35R C138R C602 C618 C673 C981 C1096 C1743R C1745 C1748 C1793 C1955 D174 D186	Bushing, Main Bearing (2 Halves) Cover, L. H., Main Bearing Collar, Flywheel Spacing. Gasket, L. H., Main Bearing Cover. Adjusting Screw, L. H., Main Bearing Gasket, L. H., Main Bearing Housing to Case Bolt, Flywheel Cap Screw, Main Bearing, 1/2"x 1-1/4" (Drilled) Cover, L. H., Main Bearing Gasket, L. H., Main Bearing Cover Cap Screw, Main Bearing Cover Cap Screw, Main Bearing Cap, 5/8"x 2-1/2" (Drilled). Shim, Main Bearing, Laminated. Shim, Main Bearing, Laminated. Adjusting Screw, R. H., Main Bearing Dowel Pin, Flywheel, 1/4"x1/2" Round.	224100- 200111-224099 200111- 200111-224099 200111-224099 200111- 200111- 224100- 224100- 224100- 224100- 224100- 224100- 20111-224099	400000- 400000- 400000- 400000- 400000- 400000- 400000- 400000-	0-15000- 0-15000- 0-15000- 0-15000- 0-15000- 0-15000- 0-15000- 0-15000- 0-15000-	75 75 75 75 75 75 75 75 75 75 75 75
C35R C138R C602 C618 C673 C981 C1096 C1743R C1745 C1748 C1793 C1955 D174 D186 D463	Bushing, Main Bearing (2 Halves) Cover, L. H., Main Bearing Collar, Flywheel Spacing. Gasket, L. H., Main Bearing Cover. Adjusting Screw, L. H., Main Bearing Gasket, L. H., Main Bearing Housing to Case. Bolt, Flywheel Cap Screw, Main Bearing, 1/2"x 1-1/4" (Drilled) Cover, L. H., Main Bearing Cover Cap Screw, Main Bearing Cover Cap Screw, Main Bearing Cover Cap Screw, Main Bearing Cap, 5/8"x 2-1/2" (Drilled). Shim, Main Bearing, Laminated. Shim, Main Bearing, Laminated. Adjusting Screw, R. H., Main Bearing Dowel Pin, Flywheel, 1/4"x1/2" Round. Welsh Plug, L. H., Main Bearing Housing.	224100- 200111- 200111- 200111- 200111- 200111- 200111- 200111- 224100- 224100- 224100- 224100- 224100- 224100- 20111-224099 200111-224099	400000- 400000- 400000- 400000- 400000- 400000- 400000- 400000-	0-15000- 0-15000- 0-15000- 0-15000- 0-15000- 0-15000- 0-15000- 0-15000- 0-15000- 0-15000-	75 75 75 75 75 75 75 75 75 75 75 75 75 7
C35R C138R C602 C618 C673 C981 C1096 C1743R C1745 C1748 C1793 C1955 D174 D186	Bushing, Main Bearing (2 Halves) Cover, L. H., Main Bearing Collar, Flywheel Spacing. Gasket, L. H., Main Bearing Cover. Adjusting Screw, L. H., Main Bearing Gasket, L. H., Main Bearing Housing to Case Bolt, Flywheel Cap Screw, Main Bearing, 1/2"x 1-1/4" (Drilled) Cover, L. H., Main Bearing Gasket, L. H., Main Bearing Cover Cap Screw, Main Bearing Cover Cap Screw, Main Bearing Cap, 5/8"x 2-1/2" (Drilled). Shim, Main Bearing, Laminated. Shim, Main Bearing, Laminated. Adjusting Screw, R. H., Main Bearing Dowel Pin, Flywheel, 1/4"x1/2" Round.	224100- 200111-224099 200111- 200111-224099 200111-224099 200111- 200111- 224100- 224100- 224100- 224100- 20111-224099 200111-224099 200111-226599	400000- 400000- 400000- 400000- 400000- 400000- 400000- 400000-	0-15000- 0-15000- 0-15000- 0-15000- 0-15000- 0-15000- 0-15000- 0-15000- 0-15000-	75 75 75 75 75 75 75 75 75 75 75 75 75 7

		Serial Number			
Part Number	NAME AND DESCRIPTION	General Purpose	Wide Tread	Orchard	Plat No.
	ENGINE Continued				
	ENGINE—Continued			0.15000	75
${^{ m D2009}_{ m 1215R}}$	Dowel Pin, Flywheel, 1/4" Square Nut, Main Bearing Adjusting Screw.	226600 - 200111 - 224099	404053- 400000-	0-15000-	75
1219 <b>K</b>		200111 224000	400000		
	PISTONS, CONNECTING RODS, AND CRANKSHAFTS				
AC177	Crankshaft, C225R, with Gear	200111-224099	400000-		
AC193 AC194	Connecting Rod, C226R, Complete. Connecting Rod, C226R, and Cap	200111-226401	400000-403960		
	with Piston Pin Bushing	200111-226401	400000-403960	0-15000-	76 76
AC456 AC639	Bushing, Connecting Rod (2 Halves) Crankshaft, C1734R, with Gear	$200111-\ 224100-$	400000-	0-15000-	75
AC763	Connecting Rod, C1922R, Complete	226402-	403961-	0-15000-	
AC764	Connecting Rod, C1922R, with Piston Pin Bushing	226402-	403961-	0-15000-	76
AC1112	Piston with Rings, 5-3/4"	200111-223802	400000-402039		76
AC1113	Piston with Rings, 5-3/4", .045" Oversize	200111-223802	400000 - 402039		76
AC1114	Piston with Rings, 5-3/4", .090" Oversize	200111-223802	400000-402039		76
AC1115	Piston with Rings, 6"	226402-	403961-		76
AC1116	Piston with Rings, 6", .045" Over-	226402-	403961-	0-15000-	76
AC1117	sizePiston with Rings, 6"	223803 - 226401	402040-403960		76
AC1118	Piston with Rings, 6", .045" Over-	223803-226401	402040-403960		76
AD102	sizeBolt with Nut and Cotter, Connect-	·		0-15000-	76
C150	ing RodGear, Crankshaft	$oxed{200111-200111-200111-}$	400000- 400000-	0-15000-	75
C921	Pin, Piston (Two Flat Spots for Set	200111-223768	400000_402039		76
C1015	Screws D334)	200111-223708	400000-402039		76
C1099	Rushing Piston Pin	200111-	400000-	0-15000-	76
C1404	Ring, Oil Control, 5-3/4", .045" Oversize (1 used per Piston)	200111-223802	400000-402039		76
C1405	Ring, Oil Control, 5-3/4", .090" Oversize (1 used per Piston)	200111-223802	400000-402039		76
C1480	Pin, Piston, .005" Oversize (Two Flat Spots for Set Screws, D334).	200111 220002			
C1707	Flat Spots for Set Screws, D334). Pin, Piston (Two Flat Spots for Set	200111-223768			1
	Screws, D334)	223803-226401	402040-403960		76
C1720	Ring, Piston, 1/4"x6" (3 used on each 4 Ring Piston; 5 used on each 5				
01501	Ring Piston)	223803-	402040-	0-15000-	76
C1721	Ring, 1/4"x6", Piston, Oil Drain (1 used per Piston)	223803-226401	402040-403960		. 70
C1761	Ring, 3/16"x5-3/4", Piston (5 used	200111-223802	400000-402039		70
C1763	per Piston) Pin, Piston (One Taper Hole for Set				
	Screw, C1764) Set Screw, Piston Pin (Taper Type)	200111-223802	400000-402039 $400000-402039$	)	$\begin{vmatrix} 70 \\ 70 \end{vmatrix}$
$\begin{array}{c} C1764 \\ C1772 \end{array}$	Ring, Piston, 5-3/4", .045" Oversize Ring, Piston, 5-3/4", .090" Oversize	200111-223802	400000-402039	)	$\cdot \mid \frac{7}{7}$
C1774 C1794	Ring, Piston, 5-3/4", .090" Oversized Shim, Connecting Rod, Laminated.	$ullet 200111-223802 \ 200111-$	400000-402039 400000-	0-15000-	$\begin{vmatrix} 7 \\ 7 \end{vmatrix}$
C1924	Pin, Piston, 6" (1 Taper Hole for Set				7
C1925	Screw, C1925)	226402-	403961	0-15000-	
	Type)	226402-	403961-	0-15000- 0-15000-	7
C2144 C2390	Ring, Piston, 6", .045" Oversize Piston Pin, .005" Oversize	$oxed{223803-226402-}$	$oxed{402040-\ 403961-}$	0-15000-	7
C2417	Piston Pin005" Oversize (1 Taper	•	400000-402039		7
D186	Hole for Set Screw, C1764) Dowel Pin, Crankshaft, 1/4"x1/2"	200111-225802	400000	0-15000-	7
D334	Set Screw, Piston Pin	$\left\{egin{array}{l} 200111-223768 \ 223803-226401 \end{array} ight.$		)	. 7
D342	Key, Gear to Crankshaft		400000-	0-15000-	7

Part	NAME AND DESCRIPTION		Serial Number		- Pla
Number		General Purpose	Wide Tread	Orchard	No
	CAM SHAFT				
AC80	Bearing, C178R, Cam Shaft, R. H., with Cup.	900111	400000		
AC81	Bearing, C179R, Cam Shaft, L. H.	200111-	400000-	0-15000-	77
AC276	with Cup	200111-	400000-	0-15000-	77
	with Governor Drive Gear	200211-	400000-404809	0-15000-	77
AC564	Cam Shaft, C397R, with Woodruff Key	200211-	400000	0-15000-	77
C305 C528	Clamp Ring, Cam Gear	200211 -	400000-	0-15000-	77
	Cap Screw, Cam Gear, 3/8"x1-1/2" (Drilled Head)	200111-	400000-	0-15000-	77
C759 C784	Gasket, Cam Shaft, Bearing, L. H. Spring, Cam Shaft Thrust	200111 - 200111 -	400000-	0-15000-	77
2207	Gear, Cam Shaft		$400000-\ 404810-$	0-15000-	$\begin{vmatrix} 77\\77 \end{vmatrix}$
)659 )1164	Key, Cam Gear to Shaft Key, Cam Shaft Gear	200111-215717	400000-400804		77
D7250	Cup, Cam Shaft Bearing	$215718 - \ 200111 -$	400805 400000	$0-15000-\ 0-15000-$	77
D7358	Cone, with Rollers, Cam Shaft Bear-				
	ing	200111-	400000-	0 - 15000 -	77
C37R	CAM FOLLOWER Guide, Cam Follower	000111	40000		
2420	Adjusting Screw, Cam Follower	$200111-\ 200111-$	$400000-\ 400000-$	$0-15000-\ 0-15000-$	77
$2624 \\ 21592$	Cam Follower	200111-	400000-	0-15000-	77
1034	Lock Nut, Cam Follower Adjusting Screw	200111-	400000-	0-15000-	
			100000	0-10000-	
	CYLINDERS, VALVES AND MANIFOLDS				
C251	Manifold, C295R, Intake and Ex-	200111 222222			
C256	haust with Exhaust Elbow Studs. Cylinder, 5-3/4", C301R, Complete	200111-223802	400000-402039	• • • • • • • • • • • • • • • • • • • •	76
	with Studs, Valve Guides, Valves	200444 22222			
C257	and Springs	200111-223802	400000-402039	· · · · · · · · · · · · · · · · · · ·	
.C566	with Studs and Valve Guides	200111-223802	400000-402039		76
	Cap, Valve Spring, C1604, with Lock	200111-210795	400000-400084		76
.C567	Cap, Valve Spring, C1604, with Lock Washers				
C619	Cylinder, 6", C1700R, Complete	210796-216011	400085-400718	• • • • • • • • • • • • • • • • • • • •	76
.C620	with Studs and Guides	223803-	402040-	0-15000-	76
	with Studs. Guides and Valves	223803-	402040-	0-15000-	
C694 C886	Manifold with Exhaust Elbow Cylinder, AC257, with Pistons, Rings		402040-402444		76
	and Gaskets	200111-223802	400000-402039	· · · · · · · · · · · · · · · · · · ·	
C887	Cylinder, AC619, with Pistons, Rings and Gaskets.	223803-226401			
C888	Cylinder, AC619, with Pistons, Rings			· · · · · · · · · · · · · · · · · · ·	
C901	and GasketsValve Spring, Cap and Centering	226402-	403961-	0-15000-	
$246\mathrm{R}$	Washer	200111-	400000-	0-15000-	
248R	Guide, Valve	$200111 - \\ 200111 - 223802$	400000 - 400000 - 402039	0-15000-	$\frac{76}{76}$
882	Cap Screw. Front End to Cylinder		400000-402039		10
1002	(Drilled Head)	$egin{array}{cccccccccccccccccccccccccccccccccccc$	400000-	0-15000-	76
1003	Gasket, Cylinder to Case	200111-	400000- 400000-	$0-15000-\ 0-15000-$	$\frac{76}{76}$
$1006 \\ 1009$	Gasket, Manifold to Cylinder	200111-223802	400000-402039		76
$1009 \\ 1012$	Cover, Valve	200111- 200111-	400000-	0-15000-	76
1174	Stud, Manifold to Cylinder	200211-223802	$400000-\ 400000-402039$	0-15000-	$\begin{array}{c} 76 \\ 76 \end{array}$
1604	Cap, Valve Spring	216012 - 229835	400719-	0-15000-0-15503	76
1605	Lock Washer, Valve Stem (One-Half)	216012-	400719-	0-15000-	76
$1606 \ 1627  m{R}$	Washer, Valve Spring, Centering Manifold (used in AC576 Assembly).	216012-229835	400719-	0-15000-0-15503	76
1628R	Choke Sleeve (used in AC576 As-				• • • •
	11)				

D	NAME AND DESCRIPTION	Serial Number			
Part Number	NAME AND DESCRIPTION	General Purpose	Wide Tread	Orchard	Pla No
	CYLINDERS, VALVES AND			·	
C1723	MANIFOLDS—Continued Gasket, Manifold	223802-	402040-404809	0-15000-	76
C1791R	Manifold	223802-226401			76
C1823	Stud. Cylinder Head, Long, 5/8"x				
~	6-3/8" (2 used)	223803-	402445-	0-15000-	$\begin{vmatrix} 76\\76 \end{vmatrix}$
C1908R C2109	Manifold	$226402 - \\ 229836 -$	403961-404809		76
C2109	Valve Spring Centering Washer, Valve Spring				76
C2299	Manifold		404810-		76
C2300	Gasket, Manifold. Stud, Manifold, 1/2"x2". Pipe Plug, 1-1/2", Cylinder Block		404810-		$\begin{array}{ c c c c c c c c c c c c c c c c c c c$
D488	Stud, Manifold, 1/2"x2"	225024-	$404810-\ 402035-$	0-15000-	7
D625 D1721	Cap, Valve Spring	229836-	402000-	0-15504-	7
D1865	Compression Relief Cock	200111-	400000-	0-15000-	70
K2198	Stud, for Cylinder Head, Short, 5/8"		40000	0 45000	7.
TEOFOE	x5-7/8'' (14 used)	200111-	$400000-\ 400000-$	$oxed{0-15000-} 0-15000-$	$\begin{array}{ c c c c c c c c c c c c c c c c c c c$
K2525 14R	Plug, Valve Oil Drain, Cylinder Stud, Manifold to Cylinder	$egin{array}{c} 200111-\ 223803- \end{array}$	402040-404809		76
294R	Stud. Exhaust Elbow to Manifold	200111-223802	400000-402039		76
321R	Gasket, Carburetor to Manifold	200111-	400000-	0-15000-	70
	THAMED EDED				
AC181	WATER FEED Water Valve, Complete	200111-223802	400000-402039	 	l
AC274	Water Feed Pipe	200211-223802	400000-402039		7
C299	Body, Water Feed Valve	200211-223802	400000-402039		7
C663	Check, Water Valve	200211-223802	400000-402039		$\begin{array}{ c c c c c c c c c c c c c c c c c c c$
C975 C1181	Elbow, Water Feed Pipe to Cylinder Nozzle, Water Valve	200211-223802 200211-223802			1
C1225	Washer, Lead, Water Valve Nozzle	200211-223802	400000-402039		7
D410	Packing Nut, Needle Valve	200211-223802	400000-402039		7
D449	Packing Nut, Water Feed	200211-223802	400000-402039		$\begin{array}{ c c c c c c c c c c c c c c c c c c c$
D451 E2149	Needle Valve, Water Feed	200211-223802	400000-402039		1 '
12143	Pipe, 5/16"	200211-223802	400000-402039		7
E2150	Gland, Solder Bushing, Water Feed	200211-223802			١ _
	Pipe, 5/16"	200211-225002	400000-402035		'
	MUFFLER AND SPARK ARRESTER				_
AC970	Muffler, Complete		404810-		
AC971	Elbow with Flange, Exhaust	223803-	404810-	0-15000-	7
AD829 AD894	Lower Elbow, D1919R, with Studs Muffler, Stack and Flange		$oxed{402445} \ 402442-$	0-19000-	
C1280R	Elbow, Muffler and Spark Arrester,				
	Lower		400000-402029		7
C2000R	Flange Casting		400000 40000	0-15000-	$\begin{array}{ c c c c c c c c c c c c c c c c c c c$
D1440 D1441	Pipe, Muffler and Spark Arrester Finned Section, Muffler and Spark	200111-223802	400000-402028		՝ ՝
D1411	Arrester		400000-402029		7
D1442	Cap, Muffler and Spark Arrester	200111-223802			. 7
D1443R	Elbow, Muffler and Spark Arrester.	200111-223802		0-15000-	$\begin{vmatrix} 7 \\ 7 \end{vmatrix}$
$\begin{array}{c} { m D1922} \\ { m D1923} \end{array}$	Cap   Finned Section		402445- 402445-	0-15000-	7
D1924R	Spacing Collar	223803-	402445-	0-15000-	7
D1925	Stud, 1/2"x9-1/8"	223803-	402445-	0-15000-	7
	CYLINDER HEAD				
AC600	Spark Plug		402040-	0-15000-	1
C250R	Cylinder Head	200111-223802	400000-402039	)	$\cdot \mid \frac{7}{2}$
C251R	Water Inlet Pipe, Cylinder Head		400000-	0-15000-	$\begin{vmatrix} 7 \\ 7 \end{vmatrix}$
C1005 C1600	Gasket, Head to Cylinder				1 -
VILUUU	Cylinder Head			)	. 7
	Cylinder Head	223803-	402040-	0-15000-	7
		1 000000	402040-	0-15000-	1 7
C1626R C1701R C1709	Gasket. Head to Cylinder	223803-		0 15000	1
C1626R $C1701R$		223803-	402040-	0-15000-	$\begin{vmatrix} 1\\7 \end{vmatrix}$

Part	NAME AND DESCRIPTION	Serial Number			
Number		General Purpose	Wide Tread	Orchard	P
	GOVERNOR				
AC201	Weight, Governor (Replaced by				
AC276	AČ669)				
10276	Gear, Governor Drive with Cam Shaft Gear	200211-	400000 404000	0 15000	,
AC283	Sleeve, Governor Shaft	200211-228220	$oxed{400000-404809}\ 400000-404557$		1
C344	Case, Governor, C306R, with Plug	200211-228220			,
C438	Shaft, Governor, C1193, with Gov-		100000 404001	0 10000 0 10112	
	ernor Gear, C1195	200111-209462			
C441	Shaft, Governor, C1193, with Mag-	200444 200402			
.C657	neto Drive Flange, C363R	$200111 - 209462 \ 200211 - 223802$	400000		
C667	Governor Weight (Repairs for AC669)	200211-223802	$400000-\ 400000-$	0-15000-	
C669	Governor Weights (Replaces 2 AC201)	200111 - 2	40000-402200		
C851	Shaft, Inside Governor Fork with	200111 220100	400000 402200		
~~~	Screws	200111-	400000 -	0-15000-	
.C854	Sleeve, Governor	228221-	404558-	0-15173	
308 $311R$	Gear, Fan Drive Bevel	200211-	400000-404809	0-15000-	Ľ
363R	Housing, R. H., Governor Bearing Flange, Magneto Drive	200211-228220	400000-404557	0-15000-0-15172	
609	Gasket, Governor Case to Main Case	$209463 – 228220 \ 200111 – 228220$	400000 - 404557 $400000 - 404557$	0-15000-0-15172	
902	Pin, Governor, Weight to Gear	200111-	400000-404557	0-15000-0-13112	
950	Fork, Governor, Inside	200111-	400000-	0-15000-	
998	Thrust Bearing, Complete	200111-	400000-	0 - 15000 -	
1193	Shaft, Governor (see AC438)	209463-228220	400000 - 404557	0-15000-0-15172	
1195 1196	Gear, Governor (see AC438) Snap Ring, L. H., Governor Bearing	209463-228220	400000-404557	0-15000-0-15172	ľ
$1190 \\ 1197$	Felt Washer, R. H., Governor Bearing	$200211 - 228220 \ 200211 - 228220$	400000 - 404557 $400000 - 404557$	0-15000-0-15172	
1200	Nut, Slotted, Governor and Fan	200211-220220	400000-404007	0-15000-0-15172	
	Shaft (See C1783)	200211-228220	400000-404557	0-15000-0-15172	
1201	Lock Nut. Fan Drive Bevel Gear	200211-228220	400000-404557	0-15000-0-15172	
1202	Lock Washer, Fan Drive Bevel Gear	200211-228220	400000 - 404557	0-15000-0-15172	
$1209 \\ 1364$	Elbow, Oil Filler	200111 - 203035			
1904	Spring, Governor Weight (Replaced by AC669)				
1783	Nut, Governor and Fan Shaft (.005)				
	Undersize Threads)	200211-228220	400000-404557	0-15000-0-15172	
2053R	Case, Governor	228221-	404558-404809	0-15173-	'
$2054 \\ 2055$	Shaft, Governor	228221-	404558-404809	0-15173-	
$2057\mathrm{R}$	Gear, Governor, Drive	$egin{array}{c} 228221-\ 228221- \end{array}$	404558-404809	0-15173-	j
2058	Felt Retainer, R. H., Governor Bear-	220221-	404558-	0-15173-	
	ing	228221-	404558	0-15173-	,
2059	Washer, R. H., Governor Bearing,		101000	0 10110	
OOCOD.	Felt Retainer (Steel)	228221-	404558-404809	0-15173-	′
2060R 2061	Housing, R. H., Governor Bearing	228221-	404558-404809	0-15173-	
2064	Washer, L. H., Bearing, Retaining Spacer, R. H., Governor Bearing	$egin{array}{c} 228221-\ 228221- \end{array}$	404558-	0-15173-	,
2067	Gasket, Governor Case to Main Case	228221- 228221-	$404558 - 404809 \ 404558 -$	$0-15173-\ 0-15173-$	,
2068	Felt Washer, R. H., Governor Bear-		101000	0 10110	
	ing	228221-	404558-	0-15173-	-
2069	Gasket, R. H., Governor Bearing	222224			
2070	Housing (Thin)	228221-	404558-404809	0-15173-	7
2010	Gasket, R. H., Governor Bearing Housing (Medium)	228221-	404558-404809	0-15173-	7
2071	Gasket, R. H., Governor Bearing	220221-	404000-404009	0-19119-	
	Housing (Thick)	228221-	404558-404809	0 - 15173 -	7
2072	Nut, 5/8", Governor Shaft Ends	228221-	404558-	0-15173-	
2130	Reducer Bushing, Governor Case	223293-228220			7
2200 $2201$	Case, Governor				7
2201 2202	Shaft, Governor				7
2203	Arm, Governor.		404810- 404810-		7
2204	Gear, Governor, Bevel				7
2206	Spacer, Governor, R. H., Bearing				7
2208	Gear, Magneto Drive				7
2209	Shaft, Magneto Drive		404810-		7
$\frac{2211}{2212}$	Quill, Magneto Drive Shaft				7
	Our, magneto Drive Shait Quill		404810-		7

_	THE AND PROGRAMMON		Serial Number		Plate
Part Number	NAME AND DESCRIPTION	General Purpose	Wide Tread	Orchard	No.
	GOWEDNOD Continued				
C2213	GOVERNOR—Continued Shim (Thick) Magneto Drive Shaft				
	Quill Shim (Thin) Magneto Drive Shaft		404810-		78
C2214	Shim (Thin) Magneto Drive Shaft Quill		404810-		78
C2216	Housing, Governor, R. H., Bearing.		404810-		78
C2219	Shaft, Governor Lever		404810- 400000-	0-15000-0-15172	78   78
D297 $D403$	Gaskets, Governor Bearings Key. Fan Drive Bevel Gear	200111-	400000-	0-15000-0 15112	78
D403	Key, Governor Drive Gear	228221-	404558	0-15173-	78   78
D414	Pipe Plug, Governor Case		404810- 400000-402039		10
$\begin{array}{c} \mathrm{D426} \\ \mathrm{D625} \end{array}$	Plug. Governor Case, Top	223803-228220	402445-404557	0 4 2 0 0 0 0 4 2 4 2 0	78
D1828	Spacer, Magneto Drive Shaft		404810-		78   78
D1828 E2244	Spacer, Governor Shaft, Right End Pipe Plug, Improvement Governor		404810-		'
132244	Case	200111-223802			78
JD7250	Cup, Magneto Drive Shaft Bearing Cup, R. H., Governor Bearing	200211-228220	404810- 400000-404557	0-15000-0-15172	
JD7250 JD7354	Cone, with Rollers, R. H., Governor		400000 404001		
	Bearing		404810-		78
JD7356	Cone, with Rollers, L. H., Governor Bearing	200211-	400000-	0-15000-	78
JD7356	Cone, with Rollers, R. H., Governor			0 15170	78
TTORONG	Bearing	228221-	404558-	0-15173-	10
JD7358	Bearing	200211-228220	400000-404557	0-15000-0-15172	78
JD7358	Cone, with Rollers, Magneto Drive		101010		78
JD7401	Shaft Bearing		404810- 404810-		78
JD7401 $JD7402$	Cup. L. H., Governor Bearing	200211-	400000-	0-15000-	78
JD7402	Cup, R. H., Governor Bearing Washer, Governor Shaft, Ends	$oxed{228221-228221-}$	404558 404558	$egin{array}{c} 0-15173 \ 0-15173 \end{array}$	78   78
$ m K2069 \\ 1454R$	Plug, 1", Inspection Hole	203036-223802	400000-402039	)	78
1483R	Elbow, Improvement Governor Case	200111-223803	400000-402040	1	78
1705R	Washer, Governor Shaft, Ends	200111-228220	400000-404557	0-13000-0-13172	'
	CONTROLS	200111	400000 404000	0-15000-	79
AC226 AC520	Speed Change Lever and Trunnion. Quadrant, Control, C1596R, with	200111-	400000-404809	0-13000-	"
AC020	Clutch Lever Pivot Bolt (Repairs			0 15000	70
A CC11	for C253R, C1596R, and 1676R)	$oxed{200111-223803-228220}$	$oxed{400000-404809} \ 402040-404557$		$\begin{vmatrix} 79\\79 \end{vmatrix}$
AC611 AC623	Ball Joint, Throttle Rod Ball Joint, Throttle Rod	221921-223802			79
AC625	Throttle Rod and Ball Joint	200111-221920		)	
${ m AC959} \ { m C247R}$	Tube with Support, Control Rod Trunnion, Governor Speed Control		404810-		
	Lever	200111-	400000-	$\left  egin{array}{ll} 0-15000-\ 0-15000-0-15172 \end{array} \right $	$\begin{vmatrix} 79 \\ 2 \end{vmatrix} = 79$
${f C261R} \ {f C440}$	Arm, Governor Speed Control Clip, Clutch, Operating Rod	$\begin{smallmatrix} 200111-228220 \\ 200111-224099 \end{smallmatrix}$	400000-404557	)	
	Lever, Clutch, Operating	£200111-216370	400000-401238	3	79
C447		(210000 210021			79
C900 C906	Lever, Water Feed		400000-40203	0-15000-	79
C912	Bushing, Control Quadrant Stud	200111-	400000-	$egin{array}{c} 0-15000- \ 0-15000- \end{array}$	$\begin{array}{ c c c c c c c c c c c c c c c c c c c$
C916 C924	Sleeve, Speed Change Spring Rod, Spark Control	200111- 200111-	400000- 400000-404809	-   ^	79
C925	Rod, Speed Control	200111-	400000-40480	9 0-15000-	79
C927	Rod. Clutch, Operating	200111-	400000-40480		$\frac{79}{79}$
C954 C955	Bracket, Speed Control Crank Clip, Water Feed Lever, Front	$oxed{200111-200111-223802}$	400000-404809 400000-402039	9	. 79
C956	Clip, Water Feed Lever, Rear	200111-223802	400000-40203	9	7.0
C957 C994	Clip, Control Rod Tube Spring, Governor Speed Change				2 79
C1018	Tube, Control Rod	200111-224099	400000-40480	9	. 79
C1019	Stud, Control Quadrant to Case	200111-	400000-404809 400000-404809		79
C1091 C1595	Bolt, Governor Control Fork Bolt, Clutch Lever Pivot	216822-	401329-40480	9 0-15000-	79
		221921-223802			79

Part	NAME AND DESCRIPTION		Serial Number		_
Number	MAME AND DESCRIPTION	General Purpose	Wide Tread	Orchard	P
	CONTROLS Continued				-
C1677	CONTROLS—Continued Clip, Control Rods, Spark and Speed	994100		0 4 5 0 0 0	١.
C1679	Lover Clutch Operation	224100-		0-15000-	Ľ
21013	Lever, Clutch, Operating	$\begin{cases} 216371 - 216799 \\ 916999 \end{cases}$	401329-404809		'
C1706	Rod, Throttle	216822	100010 101555	0 45000 0 45450	١.
21749	Clip, Clutch, Operating Rod	$223803-228220 \ 224100-$			
22017	Lever, Clutch, Operating Rod	224100-		0-15000-	
2056R	Arm Governor Speed Control	900001	404550 404000	0-15000-	1
2063	Arm, Governor Speed Control Rod, Throttle Spring, Governor Speed Change Lever, Speed Change	448441- 999991	404558-404809	0-15173-	Ι΄.
22073	Spring Governor Speed Change	228221-	404558-404809	0-15173-	1
2226	Lever Speed Change	440441	404558-	0-15173-	Ι΄,
2227	Pilot, Speed Change		404810-		1
2228	Rod, Carburetor Throttle		404810-		,
2229	Lever, Magneto, Operating.		404810-	• • • • • • • • • • • • • • • • • • • •	
22245	Link Spark Control		404810-	• • • • • • • • • • • • • • • • • • • •	1
C2246R	Arm, Spark Control. Shaft, Spark Control.		404810-		1
22247	Shaft Spark Control		404810-		
2278	Lever, Clutch		404810-	• • • • • • • • • • • • • • • • • • • •	
2279	Rod, Clutch, Operating.		404810-		
2280	Quadrant, Clutch Lever.		404810-		
2282	Lever Spark and Throttle Control			• • • • • • • • • • • • • • • • • • •	1
2283R	Quadrant, Control Bracket, Control Quadrant		404810-		Ι.
2284	Bracket Control Quadrant		404810-	• • • • • • • • • • • • • • • •	Ι΄,
2285	Rod, Magneto Control.		404810-		
2286	Rod Throttle Control		404810-		Ι΄.
2379	Link, Clutch Lever Spring Lever, Spark and Speed Control		404810-	0 4 5 4 4 0	Ι,
87R	Lever Spark and Speed Control	900111		0-15413	
157	End, Carburetor Spark and Speed	200111-	400000-404809	0-15000-	,
101	Control Rods	200111-	400000	0.15000	١.
330	Bolt, Clutch, Operating Lever		400000-	0-15000-	
393R	Yoke, Clutch, Operating Rod	200111-216821	400000-401328		
453	Washer, Speed Change Lever	200111-	400000-	0-15000-	Ľ
1994	Clutch Rod, Yoke Pin	200111-	400000-	0-15000-	ľ
2031	Bolt, Clutch Lever Pivot	200111-	400000-	0-15000-	Ľ
		(000111 001000	404810-		<i>'</i>
2057	Washer on Throttle Rod	[200111-221920]	400000-402039	0-15173-	,
D7759	Alemite Zerk Fitting, Control Quad-	\228221-	\404558-	0 10110	
01100	rant, Alemite Model 1610	000111	400000		١.
2172	Spring, Control Lever Friction	200111-	400000-	0-15000-	- 1
29R	Wegher Speed Charge Laver Delt	200111-	400000-	0-15000-	1
226R	Washer, Speed Change Lever Bolt.	200111-	400000-	0-15000-	
22016	Washer, Speed Change Lever Shaft.	<b>.</b>	404810-		′
	CRANK CASE BREATHER				
A359		000000	100115		i .
C612	Broother Complete	223803-	100010 100111		′
C762	Breather, Complete		402040-402444		ı '
C102 C934	Stack, Breather			0-15000-	'
C934 D918	Breather Body and Crank Case Cover	000000	404810-		,
1949	Breather Body, Complete	223803-	402442-	0-15000-	
1949 1950	Clamp, Stack, Breather	223803-	402445-	0-15000-	
1950 1951	Spring, Stack Clamp, Breather	223803-	402445-	0-15000-	
	Gasket, Breather Filter	223803-	402445-	0-15000-	
$\frac{1952}{1957}$	Core, Breather Filter	223803-	402445-	0-15000-	
1957	Gasket, Breather Cover	223803-	402445-	0-15000-	
2119	Clip, Breather Body	223803-	402442-	0-15000-	
2120	Clamp, Breather Stack	223803-	402442-	0-15000-	
2594	Nipple, Breather		402040 - 402444		
3151	Washer, Breather Stack Clamp	223803-	402445	0-15000-	
	CDANK GAGE TENTER AND				
705	CRANK CASE VENTILATOR				
1705	Gland, Ventilator Packing	223803-	402040-404809	0-15000-	-
1708	Pipe, Ventilator		402040-402444		- 1
1828	Tube, Ventilator	223803-229215	402445-404809	0-15000-0-15411	-
1829	Pipe, Ventilator	223803-230513	402445-404809	0-15000-0-15588	
1833	Reducing Bushing, Ventilator	223803-228220	402445 - 404557	0-15000-0-15172	,
1988	Pipe, Ventilator	200111 - 223802	400000 - 402039		,
2062	Reducing Bushing, Ventilator	228221-	404558-404809	0-15173-	,
2266	Pipe, Ventilator				,
2267	Elbow, Ventilator				1

			Serial Number		Pla
Part Number	NAME AND DESCRIPTION	General Purpose	Wide Tread	Orchard	No
	CRANK CASE VENTILATOR				
	-Continued		404010		7'
2268	Packing Nut, Ventilator Pipe				7'
2269	Packing Gland, Ventilator Pipe		404810-		
2270	Packing Washer, Ventilator Pipe		404810-	0–15589–	7
2421	Packing Washer, Ventilator Pipe Pipe, Ventilator Nut, Ventilator Pipe Packing	230514-		0-10009-	7
179	Nut, Ventilator Pipe Packing		402040-402444		7
401R	Fillow, Ventilator Pipe		402040-402444		'
2049	Bushing (Reducing) Elbow to Gov-				7
	ernor Case		402040-402444		'
	LUBRICATING SYSTEM AND OIL PUMP				
.C445	Oil Strainer, Complete	$\left\{ egin{array}{l} 213695 - 218448 \ 219333 - \end{array}  ight.$	400719-	0-15000-	8
		(219333-			
.C451	Oil Strainer, AC445, Complete, with Pipe	∫200111-213694	400000-400718		8
	_	(218449 - 219332)		0 15000	8
168R	Gear, Oil Pump Drive	200111-	400000-	0-15000-	8
169R	Rody Oil Pump	200111-	400000-	0-15000-	8
	Pipe, Oil Strainer	<b>                   </b>	400719-	0-15000-	C
366R			100000	0.15000	8
401	Pin, Oil Pump Cover	200111-	400000-	0-15000-	8
604	Gasket, Oil Pump Body to Case	200111-	400000-	0-15000-	18
CTA	Gasket, Strainer Flange	<b>                                    </b>	400000-400718		1
674	Gasket, Stramer Frange	218449-219332		0.15000	8
725	Oil Pump Drive Shaft and Gear	200111-	400000-	0-15000-	1 8
726	Oil Pump Idler Shaft and Gear	200111-	400000-	0-15000-	8
1115	Screen, Strainer	200211-	400000-	0-15000- 0-15000-	1 8
1490	Gasket, Oil Pump Strainer Body	[213695-218448]	400719-	0-15000-	1
1490			100000 10011		1 8
29R	Cover, Oil Pump Gear	200111-223802	400000-402445	0.15000	1
162	Relief Valve, Oil Pump Cover	200111-	400000-	0-15000-	
180	Nut. Relief Valve	200111	400000-	0-15000-	1
302	Gasket, Oil Pump Cover, .015"		400000	0-15000-	١,
	(Thick)	200111-	400000-		
379	Spring, Relief Valve	200111-223802	400000-402444		٠ ا ١
<b>1453</b>	Washer, Relief Valve, Pressure (3			0 15000	
	used)	200111-	400000-	0-15000-	
0456R	Elbow, Discharge Pipe, 3/8"	200111-	400000-	0-15000- 0-15000-	
<b>1465</b>	Gasket, Relief Valve Nut	200111-	400000-		
793	Body, Oil Level Test Cock	200111-	400000-	0-15000-	
794	Plug, Oil Level Test Cock	200111-	400000-	0-15000-	
1995	Spring, Relief Valve	223803-	402445-	0-15000- 0-15000-	
2065R	Cover, Oil Pump Gear	223803-	402445-	0-15000-	
2081	Packing Washer, Oil Pump Dis-			0-15000-	
	charge Pipe	223803-	402445		
2207	Key, Drive Gear to Shaft, Oil Pump	200111-	400000-	0-15000-	
	OIL FILTER AND INDICATOR				
AC434	Body, Oil Indicator, D815R, with	200111-211675	400000 40000		
	Tee			0-15000-	
AC954	Body with Bolts, Oil Filter	223803-	402445-	0-15000-	
AD290	Piston with Rod, Oil Indicator	200111-	400000-	0-13000	
$\Lambda D833$	Element, Oil Filter with Plunger		402445-	0-15000-	
	and Handle		402445-	0-15000-	
D883	Base, D2056R, Oil Filter with Plugs				
1818	Outlet, Oil Filter		404810-		
22172	Adapter, Oil-Filter Body to Base.		404810-		
C2173	Gasket, Oil Filter Adapter to Base.				- 1
C2175	Stud, Oil Filter Adapter to Body	• • • • • • • •	402445-	0-15000-	
D162 .	Valve, Oil Filter By-Pass		402445-	0-15000-	
D180	Nut, Oil Filter By-Pass Valve				
D310	Gasket, Oil Indicator Body	200111-223802		0-15000-	.
D380	Spring, Oil Indicator	200111-	400000-	0-15000-	
D458	Packing Nut, Discharge Pipe	200111-	400000- 402445-	0-15000-	
$D465_{-}$	Gasket, Oil Filter By-Pass Valve Nu	t 223803-			
D815R	Body, Oil Indicator	. 211676–223802		0-15000-	
D1987R	Body, Oil Filter	223803-	402445-	1 0-15000-	

D /	NAME AND THE PROPERTY OF THE PROPERTY OF THE PROPERTY OF THE PROPERTY OF THE PROPERTY OF THE PROPERTY OF THE PROPERTY OF THE PROPERTY OF THE PROPERTY OF THE PROPERTY OF THE PROPERTY OF THE PROPERTY OF THE PROPERTY OF THE PROPERTY OF THE PROPERTY OF THE PROPERTY OF THE PROPERTY OF THE PROPERTY OF THE PROPERTY OF THE PROPERTY OF THE PROPERTY OF THE PROPERTY OF THE PROPERTY OF THE PROPERTY OF THE PROPERTY OF THE PROPERTY OF THE PROPERTY OF THE PROPERTY OF THE PROPERTY OF THE PROPERTY OF THE PROPERTY OF THE PROPERTY OF THE PROPERTY OF THE PROPERTY OF THE PROPERTY OF THE PROPERTY OF THE PROPERTY OF THE PROPERTY OF THE PROPERTY OF THE PROPERTY OF THE PROPERTY OF THE PROPERTY OF THE PROPERTY OF THE PROPERTY OF THE PROPERTY OF THE PROPERTY OF THE PROPERTY OF THE PROPERTY OF THE PROPERTY OF THE PROPERTY OF THE PROPERTY OF THE PROPERTY OF THE PROPERTY OF THE PROPERTY OF THE PROPERTY OF THE PROPERTY OF THE PROPERTY OF THE PROPERTY OF THE PROPERTY OF THE PROPERTY OF THE PROPERTY OF THE PROPERTY OF THE PROPERTY OF THE PROPERTY OF THE PROPERTY OF THE PROPERTY OF THE PROPERTY OF THE PROPERTY OF THE PROPERTY OF THE PROPERTY OF THE PROPERTY OF THE PROPERTY OF THE PROPERTY OF THE PROPERTY OF THE PROPERTY OF THE PROPERTY OF THE PROPERTY OF THE PROPERTY OF THE PROPERTY OF THE PROPERTY OF THE PROPERTY OF THE PROPERTY OF THE PROPERTY OF THE PROPERTY OF THE PROPERTY OF THE PROPERTY OF THE PROPERTY OF THE PROPERTY OF THE PROPERTY OF THE PROPERTY OF THE PROPERTY OF THE PROPERTY OF THE PROPERTY OF THE PROPERTY OF THE PROPERTY OF THE PROPERTY OF THE PROPERTY OF THE PROPERTY OF THE PROPERTY OF THE PROPERTY OF THE PROPERTY OF THE PROPERTY OF THE PROPERTY OF THE PROPERTY OF THE PROPERTY OF THE PROPERTY OF THE PROPERTY OF THE PROPERTY OF THE PROPERTY OF THE PROPERTY OF THE PROPERTY OF THE PROPERTY OF THE PROPERTY OF THE PROPERTY OF THE PROPERTY OF THE PROPERTY OF THE PROPERTY OF THE PROPERTY OF THE PROPERTY OF THE PROPERTY OF THE PROPERTY OF THE PROPERTY OF THE PROPERTY OF THE PROPERTY OF THE PROPERTY OF THE PROPERTY OF THE PROPERTY OF THE P	Serial Number			
Part Number	NAME AND DESCRIPTION	General Purpose	Wide Tread	Orchard	Plate No.
	OH HILMED AND				-
	OIL FILTER AND INDICATOR—Continued				
D1989R	Head, Oil Filter	223803-	402445-	0-15000-	80
D1991	Gasket, Oil Filter Base to Case	223803-	402445-	0-15000-	80
D1992	Gasket, Oil Filter Head	223803-	402445-	0-15000-	80
D1993	Gasket, Oil Filter Body to Base	223803-	402445-404809		80
D2001	Spring, Oil Filter Relief	223803-	402445-	0-15000-	80
$\begin{array}{c} D2002 \\ D2004 \end{array}$	Handle, Oil Filter Element Plunger.	223803-	402445-	0-15000-	80
D2004	Gasket, Oil Filter Element Plunger Handle	223803-	400445	0 15000	0.0
E1976	Drain Plug, Oil Filter Base, 3/8"	223803- 223803-	402445 402445	$egin{array}{c} 0-15000-\ 0-15000- \end{array}$	80
K2525	Plug, Oil Filter Body and Oil Filter	220000-	402440-	0-15000-	80
	Rase 1/8"	223803-	402445-	0-15000-	80
1450R	Plug, Oil Filter Head, 1/4"	223803-	402445-	0-15000-	80
1452R	Plug, Oil Filter Head, 1/2"	223803-	402445-	0-15000-	80
	OII DIDEC AND EIGENACE				
A259	OIL PIPES AND FITTINGS Bushing, Oil Filter Outlet	227406-	404906	0.15000	00
A374	Nut, Solder Bushing, 3/8"	223803-	404386-	0-15000-	80
AC227	Oil Pipe, Governor	200111-211675	$oxed{ egin{array}{c} 402445-\ 400000-400329 \end{array} }$	0-15000-	80
AC431	Oil Pipe, R. H., Main Bearing	200111-211075	400000-400329	0-15000-	80
AC431	Oil Pipe, Governor	211676-	400330-	0-15000-	80
AC731	Pipe, Oil Pump Discharge	223803-	402445-	0-15000-	80
AD44	Oil Pipe, L. H., Main Bearing	200111-223802	400000-402444		80
C629	Discharge Pipe, Pump to Indicator.	200111-223802	400000-402444		80
C972	Oil Jet, Governor Case	200111-	400000-	0-15000-	80
C1468	Tee, Oil Indicator Body	211676 - 223802	400330-402444		
D392	Body, Solder Bushing, 5/16"	200111-	400000-	0-15000-	80
D417 D456R	Elbow, Solder Bushing, 5/16"	223803-	402445-	0-15000-	80
D818	Elbow, Discharge Pipe, Ends Bushing, Discharge Pipe to Indicator	200111-	400000-	$0\!-\!15000-$	80
D010	D. I.	200111-223802	100000 100444		00
D1935	Gland, Solder Bushing, 3/8"	223803-	$400000 - 402444 \ 402445 -$	0-15000-	80 80
E2149	Nut, Solder Bushing, 5/16"	200111-	400000-	0-15000-	80
E2150	Gland, Solder Bushing, 5/16"	200111 -	400000-	0-15000-	80
A A 90"	FUEL SYSTEM				
AA335 AA499	Adjusting Clamp, Fuel Filter	200111-230642	400000 - 402200	0-15000-0-15656	
AA517	Filter, Fuel	223769-	402201-	0-15000-	81
AA518	Bail, Fuel Filter	$230643-\ 230643-$	402201 -	0-15657-	81
AA519	Screen, Fuel Filter	200111-	$402201-\ 400000-$	$\begin{array}{c} 0 - 15657 - \ 0 - 15000 - \end{array}$	81 81
AC102	Gasoline Strainer, Complete	200111-	400000-	0-15000-	81
AC116	Fuel Tank, Complete	200111-226401	400000-403960		81
AC183	Bracket, Fuel Tank, Front and Rear	200111 - 226401	400000-403960		81
AC205	Fuel Strainer, Complete	200111 - 223768	400000-402200		81
AC768	Insulation Assembly, Fuel Tank	226402-	403961 - 404809	0 - 15000 -	81
AC769	Gasoline Pipe, Complete	226402-	403961 - 404809	0-15000-	81
AC770 AC787	Bracket, Fuel Tank, Front and Rear	226402-	403961 - 404809	0-15000-	81
ACIOI	Fuel Tank, with Insulation Baffle,	226402-	100001 101000	0 15000	01
AC932	Fuel Line, Complete	220402-	403961-404809		81 81
AC963	Insulation, Fuel Tank, Bottom		$404810 - \ 404810 -$		
AC964	Gasoline Pipe, Complete				81
AC965	Support, Fuel Tank, Rear		404810-		81
AC988	Tank, Fuel		404810-		81
AC1079	Body and Valve, Fuel Filter	200111-	400000-	0-15000-	81
AC1080	Valve, Fuel Filter	200111 -	400000-	0-15000-	81
AC1166	Gasoline Line	230514-		0 - 15589 -	81
AD41	Gasoline Pipe, Complete	200111-226401	400000 - 403960		81
AD44 AD78	Fuel Pipe, Complete	223803-	402040-404809	0-15000-	81
AD78 AD97	Filler Cap, Complete, Fuel Tank Screw Head, D363R, and Stud, Fuel	200111 - 226401	400000-403960		81
	Tank Filler Cap	200111-226401	400000_403040		81
AD320	Three-Way Cock (Replaced by AD680)				
AD680	Three-Way Cock (Replaces AD320,	_	• • • • • • • • • • • • • • • • • • • •		
A Deco	Individual Parts not sold alone)	200111-	400000-	0-15000-	81
AD709	Filler Cap, Complete, Fuel Tank				
AD819	and Gasoline	226402-	403961-	0-15000-	81
TOTA	Fuel Line	223803-	402445-	0-15000-	81

Part	NAME AND DESCRIPTION		Serial Number		Pla
Number	TVAINE AND DESCRIPTION	General Purpose	Wide Tread	Orchard	No
	FUEL SYSTEM—Continued				
71000	Sediment Bowl, Fuel Filter	200111-	400000-	0-15000-	8.
21777	Sediment Bowl, Fuel Filter	200111-	400000-	0 - 15000 -	8
C1778	Gasket, Fuel Filter			0-15000-	8
C1929	Insulation Sheet, Fuel Tank	226402-	403961-404809		8
1934	Insulation, Fuel Tank, End	226402-	403961-404809	0-15000-	8
1935	Retainer Band, Fuel Tank Insulation	226402 - 229254	403961 - 404809	0-15000-0-15412	
1936	Extension, Fuel Tank Strainer	226402-	403961-	0 - 15000 -	8
2254	Support, Fuel Tank, Front		404810-		8
	Body, Fuel Filter	200111-	400000-	0-15000-	8
2378	Cap, Gas Filler	200111-226401			8
19R	Cap, Gas Filler	200111-220401	100000 100000		
080R	Filler Flange, Fuel Tank, Gas and Fuel	200111-226401	400000-403960		8
082	Outlet Flange, Fuel Tank, Gas and			0 15000	8
	Fuel	200111-	400000-	0-15000-	
0126	Baffle, Filler Cap	200111-226401			8
0288	Gasket, Fuel Tank Filler Cap	200111-226401	400000 - 403960		8
	Cap, Fuel Tank Filler	200111-226401	400000-403960		8
0319R	Clare Des Eilles Con	200111-226401			8
0362	Clamp Bar, Filler Cap	200111-220401	400000-404809	0-15000-	8
0468	Cushion, Fuel Tank Bracket	200111-	400000 404000	0 10000	1
D8 <b>69</b>	Nut, Handle, AD320, Three-Way		400000 400000		١
	Cock	200111-220542	400000-402039		1
0870	Lock Washer, Handle Nut, AD320,		100000 100000		
	Three-Way Cock	200111-220542			
0871	Handle, AD320, Three-Way Cock	200111-220542	400000-402039		
0872	Nut, Packing, AD320, Three-Way				
7014	Cock	200111-220542	400000-402039		
0.70	Spring, AD320, Three-Way Cock	200111-220542	400000-402039		
0873	Spring, AD520, Tinee-Way Cock		100000 10100		
0874	Washer, Packing, AD320, Three-	000111 000540	400000 402030		1.
	Way Cock	200111-220542			
0875	Packing, AD320, Three-Way Cock.	200111-220542	400000-402039		
01837	Filler Flange, Fuel Tank, Gas and			0 4 7 0 0 0	
	Fuel	226402-	403961 -	0-15000-	8
D2122	Packing Washer, Three-Way Cock.	220543-	402040-	0-15000-	8
E2149	Nut, Solder Bushing, 5/16"	200111-	400000-	015000-	1
E2150	Gland, Solder Bushing, 5/16"	200111-	400000-	0-15000-	8
22130	Gland, Bolder Bushing, 0/10			-	
	HOOD				
AC178	Hood, Complete	(200211 - 212554)	400000-400537		8
10110	1100d, Complete	223803-226401	402445-403960		
	TT 1 Commission	212555-223802	400538-402444		
AC491	Hood, Complete	212000-220002	103061 104800	0-15000-	
AC771	Hood, Complete	226402-			
AC958	Hood, Complete		404810-		
C941	Clip. Hood	+200111-219634	400000-402039		'
C980	Bolt, Hood Clamp to Bracket (Special	1			
5000	Head)	200111-	400000-	0-15000-	•
C1573	Clip, Hood	219635-	402040-	0-15000-	
	Cover Canvas, Engine	200111-	400000-	0-15000-	.
D <b>56</b> 6	Cover Canvas, Engine	200111	200000		
	COOLING SYSTEM				
AC123	Radiator, Complete	200111-226401			.   -
A C494	Radiator, Complete				.   .
	Cooling Baffle with Support and	1			
AC772	Cooling Paine with Support and	226402-	403961-404809	0-15000-	
. ~	Radiator Shroud	000402		0-15000-	١.
AC785	Radiator, Complete	226402-	400001 404000		.   .
AC786	Radiator, Complete		403961-404809		.   .
AC788	Upper Water Pipe, C1909R, with	n  ·	100001 101000	0 15000	
	Rearing Cup Pin	.   226402-	403961-404809	0-15000-	
AC909	Unner Water Pipe, C2135, with	n]			
1.0000	Bearing Cup Pin	. 212493-226401	400530-403960		- 1
A C059	Fan Shroud, Complete		404810-		
AC953	Filler Con Complete Dedictor	200111-	400000-	0-15000-	
AD86	Filler Cap, Complete, Radiator		100000		
AD97	Screw Head, D363R, and Stud	900111	400000	0-15000-	
	Radiator Filler Cap	.  200111-	400000-		
AD922	Radiator Cap (For Moto meter)	. 200111-	400000-	0-15000-	
C256R	Top Tank, Radiator	.   200111-	400000-	0-15000-	
C250R	Radiator, Side				.
C257R C258R	Bottom Tank, Radiator			0-15000-	
V400K	Lower Water Pipe Connection, Ra				1
		v=1	1		
C259R	diator	. 200111-	400000-404809	0-15000-	- 1

Part	NAME AND DESCRIPTION	Serial Number			
Number		General Purpose	Wide Tread	Orchard	Pl N
	COOLING SYSTEM—				
	Continued				
C307R	Upper Water Pipe	200211-212492	400000-400529	 	8
C332R	Bottom Tank, Radiator		400000-404809		8
C616	Hose, Radiator	200111-	400000-	0-15000-	8
C617	Hose Clamp	200111-	400000-	0-15000-	8
C928	Strap, Radiator	200111-	400000-	0-15000-	8
C1004	Gasket, Radiator, Top and Bottom.	200111-	400000-	0-15000-	8
C1023	Screen over Radiator Tubes	200111-	400000-	0-15000-	8
C1522 C1729	Strap and Fan Shroud, Radiator	200111-229523		0-15000-0-15463	8
C1799	Core, Radiator	200111-226401	400000-403960		8
21133	Gasket, Upper and Lower Water	202111			
C1865	Pipes to Radiator Drain Plug, Radiator	200111-	400000-404809	$0\!-\!15000-$	8
C1910R	Radiator Side, R. H.	000400	400000-404809		8
C1911R	Radiator Side, L. H.	226402-	403961-404809	0-15000-	8
C1940	Core, Radiator	226402-	403961-404809		8
C1942		226402- $226402-$	403961-	0-15000-	8
C2089	Fan Shroud, Radiator, Lower	220402-	403961-404809	0-15000-	8
C2220	Top Tank, Radiator		404746-404809	$0\!-\!15464\!-$	8
C2221	Tank, Radiator, Bottom		404810- 404810-		8
C2222	Side, Radiator				8
22223	Outlet. Radiator		404810-		8
2257	Deflector, Fan Blast		404810-		8
2290	water Pipe, R. H., Upper				8
22291	water Pipe, L. H., Upper		404810-		8
C2292	Clamp, Upper, Water Pipe and In-		101010	* * * * * * * * * * * * * * * * * * * *	0
2293	take		404810		8
	take		404810		8
22294	Dolt, Upper, Water Pipe Clamp		404810-		8
2126	Dame, Radiator Filler Cap	200111-	400000-	0-15000-	8
<b>)</b> 305	Gasket, Upper, Water Pipe to Cyl-		20000		0
)010D	inder Head	200111-	400000-	0-15000-	8
0319R 0362	Cap, Radiator Filler	200111-	400000-	0-15000-	8
0473	Clamp Bar, Filler Cap	200111-	400000-	0-15000-	8
)488	Gasket, Radiator Cap	200111-	400000-	0-15000-	8
2101	Stud, Radiator Outlet		404810-		8
2102	Baffle, Radiator Cap, Motometer	200111-	400000-	0-15000	8
2388R	Nut, Radiator Cap	200111-	400000-	0-15000-	8
2142	Plug, 3/4", Water Drain	200111-	400000-	0-15000-	8
7R	Washer, Upper, Water Pipe Cap	200111-		0-15000-	8
	Screw	000111	400000	0 15000	_
205R	Stud, Radiator, to Front End	200111-	400000-	0-15000-	8
		200111-	400000-	0-15000-	8
	RADIATOR GUARD AND CURTAIN				
C435	Radiator Curtain, Complete	200111-223802	400000 400000		
C723	Radiator Guard and Curtain, Com-		1		• • •
G=0.0	plete	200111-223802			
C730	Radiator Guard with Bolts	200111-226401			82
C760	Radiator Guard with Bolts				82
C777	Radiator Guard	226402-		0-15000-	82
C779	Radiator Guard		403961-404809		82
C782	Radiator Guard and Curtain, Com-				
1089	plete		400000-402444		
1099	Cloth, Radiator Curtain	200111-223802			82
1483	Roller, Curtain, Wood	200111-223802			82
1484	Cloth, Radiator Curtain	200111-223802			82
1812	Strap, Radiator Curtain	200111-223802			82
1813	Clip, Radiator Curtain Spring	200111-		0-15000-	82
1814	Roller, Radiator Curtain	200111-		0-15000-	82
379	Spring, Radiator Curtain Roller,	200111-	400000-	0-15000-	82
	RetainingRetain Roller,	200111	100000	0.15000	00
564	Bracket, Radiator Curtain, R. H.	200111-		0-15000-	82
572	Bracket, Radiator Curtain, R. H.				82 82

			Serial Number		
Part Number	NAME AND DESCRIPTION	General Purpose	Wide Tread	Orchard	PI
	DADIATION GHARD AND				
	RADIATOR GUARD AND CURTAIN—Continued				
11050	Spacer, Radiator Guard	200111-	400000-	0 - 15000 -	8
$01856 \\ 01887$	Pin, Roller, Radiator Curtain	200111-	400000-	0 - 15000 -	8
72R	Spring, Radiator Curtain	200111-	400000-	0-15000-	8
21 29 R	Washer, Radiator Curtain Roller	200111 -	400000-	0-15000-	8
2310	Washer, Itadiator Cartain 2001		İ		
	FAN			0 15000	7
.C49	Spider, D92R, and Blades, Complete	200111-	400000-404809		
.C933	Fan, Complete		404810-		'
.C977	Housing with Sleeve Pin, Front Fan		404810-		1
1000	BearingGear, Fan Drive Bevel	200211-	400000-404809		'
308	Housing, Rear Fan Bearing				'
310R	Cover, Front Fan Bearing	200211-212492	400000-400529		1
312R 381R	Cover, Front Fan Bearing	212493-	400530-404809	0 - 15000 -	۱ '
1194	Shaft, Fan	200211 - 212492			1
1198	Adjusting Nut. Front Fan Bearing	200211 - 212492	400000-400529		١ '
1199	Lock for Front Fan Bearing, Adjust-				
	ing Nut	200211-212492		0.15000	
1207	Bevel Pinion, on Fan Shaft	200211-		0–15000–	
1217	Gasket, Front Fan Bearing Cover	200211-212492		• • • • • • • • • • • • • • • • • • • •	
1469	Retainer, Fan Shaft, Felt	210251-226401	400024-403960		
1525	Shaft, Fan	212493-226401			
1526	Spacer, Front Fan Bearing	212493-226401 212493-	400530-403900	0-15000-	
1527	Gasket, Front Fan Bearing Cover. Cup Pin, Front Fan Shaft Bearing	212493-	400530-	0-15000-	
1528	Spring, Front Fan Bearing	212493-226401			
$1529 \\ 1530$	Dust Shield, Front Fan Bearing	212493-	400530-	0-15000-	
1944	Shaft, Fan	226402-	403961-404809	0-15000-	
1945R	Housing, Rear Fan Bearing		403961-	0-15000-	
1946	Spring Front Fan Bearing	226402-	403961-	0-15000-	
1947	Spacer Front Fan Bearing	226402-	403961-	0-15000-	
C1948	Felt Retainer, Front Fan Bearing	226402-	403961-	0–15000–	1
22167	Shaft Fan		404810-		
C2205	Pinion, Fan Drive Bevel		404810-		1
22244	Gasket, Front Fan Bearing Cover		404810- 404810-		
22296	Cover, Front Fan Bearing.	200111-	400000-	0-15000-	
0297	Gasket, Rear Fan Housing (Thick). Spring, Fan Friction	200111-	400000-	0-15000-	
2378	Disk, Fan Drive	200111-	400000-	0-15000-	
0396 0399	Facing, Fan Friction	200111-	400000-	0-15000-	
)400	Key, Fan Disk	200111-	400000-	0-15000-	
$0400 \\ 0403$	Key, Bevel Pinion	200111-	400000-	0-15000-	
0655	Felt Retainer, Fan Shaft, in Water				ì
3000	Pine	200111-210250	400000-400023		
D655	Felt Retainer, Rear Fan Bearing	226402-	403961-	0-15000-	
D684	Felt Washer, Fan Shaft, in Water	•	400000	0 15000	
	Pipe	200111-	400000-	$egin{array}{c} 0-15000-\ 0-15000- \end{array}$	1
D684 .	Felt Washer, Rear Fan Bearing	226402-	403961-	0-15000-	
0825	Felt Washer, Front Fan Bearing	000011	100000	0-15000-	
2000	Cover For Position	200211-	400000-	0 10000-	
D826	Felt Retainer, Front Fan Bearing		400000-	0-15000-	
71661	Nut, 9/16", Hex., Slotted, Fan Shaft	200211-	400000-	0-15000-	1
D1661 JD7250	Cup, Fan Shaft, Front and Rear	200111	100000		
121200	Boaring	200211-212492	400000-400529		
D7250	Bearing	212493-226401			.
D7251	Cup. Front Fan Shaft Bearing	.  212493-	400530-	0 - 15000 -	1
D7354	Cone, with Rollers, Rear Fan Shafe	t .			
- 1002	Bearing		403961-	0-15000-	1
m JD7358	Cone, with Rollers, Fan Shaft, Fron	t		0 15000	1
	Bearing	. 226402-	403961-	0-15000	
JD7358	Cone, with Rollers, Fan Shaft, Fron	t	100000 100000		
	and Rear Bearing	200211-22640		0-15000-	
JD7401	Cup, Rear Fan Shaft Bearing	226402-	403961-	0-19000-	
JD7759	Alemite Zerk Fitting, Alemite Mod el 1610, Front Fan Bearing	207345-	400000-	0-15000-	
		- 4U (040-	400000	O IOOOO	- 1

Part	NAME AND DESCRIPTION	Serial Number			-
Number		General Purpose	Wide Tread	Orchard	Pla No
	FAN—Continued				
JD7792	Zerk Fitting, Front Fan Bearing,				
057	1/8", Bassick No. 1365	200111-207344			78
27R	Washer, Fan Shaft, Front	200111-	400000-	0-15000-	78
1476R	Elbow, Front Fan Bearing	230514-			78
	PULLEY AND CLUTCH				
AC130	Pulley, C126R, with Cone, Bushing				
	and Gear	200111-	400000-	0-15000-	84
AC229	Disk, C127R, Clutch Driving with		40000	0 10000-	04
AC237	BoltsShaft and Lever, Clutch Throw-Out.	200111-	400000-	0-15000-	84
AC446	Brake, C365R, with Lining, Pulley	200111-	400000-	0-15000-	84
AC699	Dust Shield, with Gasket, Pulley	200111-	400000-	0-15000-	84
C9R	Cone, Clutch	$200111-\ 200111-$	400000-	0-15000-	84
C74R	Dog, Clutch	200111-	400000-	0-15000-	84
C116	Gear, Pulley	200111-	$oxed{400000-}{400000-}$	0-15000-	84
C142R	Disk, Clutch, Adjusting	200111-	400000-	$0-15000-\ 0-15000-$	84
C171R	Fork, Clutch	200111-	400000-	0-15000-	84
C172R	Bearing, Clutch Fork	200111-	400000-	0-15000-	84
C184R	Cover, Pulley and Spline Gear	200111 - 224099	400000-	0 10000-	84
C404	Pin, Clutch Cone Drive	200111-	400000-	0-15000-	84
C434	Toggle, Clutch Dog	200111 -	400000-	0-15000-	84
C545	Pin, Pulley Brake to Throw-Out				01
C603	Bearing	200111-	400000-	0-15000-	84
C614	Gasket, Clutch Fork Shaft Bearing.	200111-	400000-	0-15000-	84
C643	Facing, Clutch Friction	200111-	400000-	0-15000-	84
C667	Bolt, Clutch, Operating	200111-	400000-	0-15000-	84
C717	Gasket, Pulley and Spline Gear Cover	$200111-\ 200111-$	400000-	0-15000-	84
C732	Welsh Plug, Clutch Fork Bearing	200111 - 200111 -	400000-	0-15000-	84
C834	Cap Screw, Dust Shield (Drilled)	200111-	400000-	0-15000-	84
C932	Head) Lead Washer on Dust Shield Cap	200111-	400000-	0-15000-	84
0001	Screws	200111-	400000-	0 15000	
C1735R	Cover, Pulley and Spline Gear		400000-	$egin{array}{c} 0-15000-\ 0-15000- \end{array}$	84 84
C1736R	Cap, Pulley and Spline Gear Cover.	224100-		0-15000-	84
C1738	Stud, Pulley and Spline Gear Cover	224100-		0-15000-	84
C1739	Gasket, Pulley and Spline Gear			3 10000	0.1
C1815	Cover Cap	224100-		0-15000-	84
C2280	Gasket, Pulley Dust Shield	200111-	400000-	0-15000-	84
C2379			404810 -		79
0100R	Link, Clutch Lever SpringCollar, Clutch	900111		0-15413-	79
0141	Washer, Drive Disk to Crankshaft.	200111- 200111-	400000-	0-15000-	84
0178	Cap Screw Pivot, Clutch Fork	200111-	400000 400000	0-15000-	84
0202	Bolt, Clutch Drive Disk.	200111-206441	400000-	0-15000-	84
0279	Key, Belt Pulley Gear	200111-200441	400000-	0-15000-	84
2355	Pin, Clutch Dog to Pulley	200111-	400000-	0-15000-	84
0359	Snap Ring, Bearing Retainer	200111-	400000-	0-15000-	84
0377	Spring, Clutch Release	200111-	400000-	0-15000-	84
0385	Lining, Pulley Brake	200111-	400000-	0-15000-	$8\overline{4}$
0552 0651	Bushing, Pulley	200111-	400000-	0-15000-	84
917	Washer, Pulley Bearing	200111-	400000-	0-15000-	84
0918	Retainer, Felt Washer	200111-	400000-	0-15000-	84
01997	Felt Washer, Pulley Bearing Spring, Clutch Fork Shaft	200111-	400000-	0-15000-	84
2031	Bolt, Clutch Lever Pivot	200111-	400000-	0-15000-	84
D7494	Outer Race, Pulley Bearing	200111-	404810-	0.15000	
D7544	Roller Assembly, Pulley Bearing	200111-	400000-	0-15000-	84
D7594	Inner Race, Pulley Bearing	200111-	$400000-\ 400000-$	$0-15000-\ 0-15000-$	84 84
	SPLINE SHAFT			J 10000 -	04
C79	Spider, C148R, with Ring Gear,				
	Spline Shaft	200111-224099	400000-		Q A
C176	Quill, C149R, Spline Shaft, Complete		10000-	• • • • • • • • • • • • • • • • • • • •	84
	with Bearing Cup	200111-	400000-	0-15000-	84

	Serial Number			- Plate
NAME AND DESCRIPTION	General Purpose	Wide Tread	Orchard	No.
SPLINE SHAFT—Continued				
	224100-		0-15000-	84
Pinion, Low and Reverse Sliding	200111-	400000-	0-15000-	84
Pinion, High and Intermediate, Sliding				84
Gear, Sliding, Power Shalt Drive.		400000-	0-15000-	84
Cover, Spline Shaft, Left	200111-218674			. 84
Hexagon Nut. Spline Shaft				84
Gasket, Left Spline Shaft Cover			0-15000-	84
Shaft, Spline	200111-	400000-	0-15000-	84
Snap Ring, Spline Shaft Bearing	200111 -			84
Cover, Spline Shaft Bearing				84
Washer, Spline Shaft Nut, R. H	200111 - 200111	400000-	0-15000-	84
Cone, with Rollers, Spline Shaft		400000	0 15000	84
Bearing, L. H Shaft	200111-	400000	0-15000-	04
	200111-	400000-	0 - 15000 -	84
Cup. Spline Shaft Bearing, L. H	200111-	400000-	0-15000-	84
Cup. Spline Shaft Quill Bearing	200111-	400000-	0-15000-	04
Pipe Plug, Spline Shalt Bearing	218675	402040-	0 - 15000 -	80
GEAR SHIFT				
Fork, C133R, Shift, Low and Re-	200111	400000	0_15000_	85
verse, Complete	200111-	400000-	0 19000	
mediate. Complete	200111-	400000-	$0\!-\!15000-$	85
Quadrant, Gear Shift	200111-			85
Arm, on Gear Shift Lever		400000-	0-15000-	85
Lever. Gear Shift	200111-			. 85
Yoke, Shift Fork	200111-			85
Spring, Gear Shift Lever	200111-218674			. 85
Shaft, Shifting Fork	200111-	400000-	0-15000-	85
Washer, Leather, Gear Shift Lever	200111-			85
Washer, Power Shifting Gear Lever.		400000-	0-15000-	06
		402040	0-15000-	85
Stop Pin. Power Shaft Shift Shaft	218675-			85
Shaft, Power Shaft Shift	218675-		0-15000-	88
Lever Gear Shift	1		0-15000-	88
Lever Gear Shift	1	. 404810-	0.15000	. 8
Key, Arm to Lever	200111-		0-15000-	88
Nipple Stop Pin	200111-	400000-	0 - 15000 -	88
Spring, Power Shift Shaft Stop Pin	218675-	402040-		88
Washer, Gear Shift Lever				8
Pin. Stop	200111-	400000-	0-15000-	88
_				
	900111	400000-	0-15000-	8
Shaft. Reverse, with Spacer and				
Washers	.  200111-	400000-	0-15000-	. 8
Collar, Reverse Shaft	200111-21134			8
Welsh Plug. Each End of Reverse	e			
Shaft	.  200111-	400000-	0-15000-	8
Bushing, Reverse Gear	$egin{array}{cccccccccccccccccccccccccccccccccccc$	400000-	0-15000-	8
				8
	SPLINE SHAFT—Continued  Spider, C1737R, with Ring Gear, Spline Shaft. Pinion, Low and Reverse Sliding. Pinion, High and Intermediate, Sliding Gear, Sliding, Power Shaft Drive. Key, Spline Shaft Gear. Cover, Spline Shaft Left. Hexagon Nut, Spline Shaft. Gasket, Left Spline Shaft Cover. Oil Collar, Spline Shaft Cover. Oil Collar, Spline Shaft Bearing. Cover, Spline Shaft Bearing. Washer, Spline Shaft Nut, L. H. Washer, Spline Shaft Nut, L. H. Washer, Spline Shaft Nut, L. H. Cone, with Rollers, Spline Shaft Bearing. Cup, Spline Shaft Bearing. Cup, Spline Shaft Bearing, L. H. Cone, with Rollers, Spline Shaft Bearing, R. H. Cup, Spline Shaft Bearing, L. H. Cup, Spline Shaft Bearing, L. H. Cup, Spline Shaft Bearing, Cover, 1/4"  GEAR SHIFT  Fork, C133R, Shift, Low and Reverse, Complete. Fork, C132R, Shift, High and Intermediate, Complete. Quadrant, Gear Shift Arm, on Gear Shift Lever. Shift Fork, Power Shaft Sliding Gear Lever, Gear Shift. Yoke, Shift Fork Spring, Gear Shift Lever. Lever, Gear Shift Lever. Lever, Power Shifting Gear Lever. Lever, Power Shifting Gear Lever. Lever, Power Shifting Gear Lever. Lever, Power Shaft Shift (Substitute AC573) Stop Pin, Power Shaft Shift (Substitute AC573) Stop Pin, Power Shaft Shift. Shaft, Power Shaft Shift Lever, Gear Shift Lever, Gear Shift Lever, Gear Shift Lever, Gear Shift Lever, Gear Shift Lever, Gear Shift Lever, Gear Shift Lever, Gear Shift Lever, Gear Shift Lever, Gear Shift Lever, Gear Shift Lever, Gear Shift Lever Spring, Stop Pin Pin, Stop  REVERSE SHAFT  Reverse Gear with Bushing. Shaft, Reverse, with Spacer and Washers. Collar, Reverse Gear Spacing (Thick Welsh Plug, Each End of Reverse Shaft Bushing, Reverse Gear.	Spline Shaft — Continued   Spider, C1737R, with Ring Gear, Spline Shaft	SPLINE SHAFT—Continued   Spider, C1737R, with Ring Gear, Spline Shaft.	SPLINE SHAFT—Continued   Spider, C1737R, with Ring Gear, Spline Shaft   Care   Spline Shaft   Spline Shaft   Spline Shaft   Spline Shaft   Spline Shaft   Spline Shaft   Spline Shaft   Spline Shaft   Spline Shaft   Spline Shaft   Spline Shaft   Spline Shaft   Spline Shaft   Spline Shaft   Spline Shaft   Spline Shaft   Spline Shaft   Spline Shaft   Spline Shaft   Spline Shaft   Spline Shaft   Spline Shaft   Spline Shaft   Spline Shaft   Spline Shaft   Spline Shaft   Spline Shaft   Spline Shaft   Spline Shaft   Spline Shaft   Spline Shaft   Spline Shaft   Spline Shaft   Spline Shaft   Spline Shaft   Spline Shaft   Spline Shaft   Spline Shaft   Spline Shaft   Spline Shaft   Spline Shaft   Spline Shaft   Spline Shaft   Spline Shaft   Spline Shaft   Spline Shaft   Spline Shaft   Spline Shaft   Spline Shaft   Spline Shaft   Spline Shaft   Spline Shaft   Spline Shaft   Spline Shaft   Spline Shaft   Spline Shaft   Spline Shaft   Spline Shaft   Spline Shaft   Spline Shaft   Spline Shaft   Spline Shaft   Spline Shaft   Spline Shaft   Spline Shaft   Spline Shaft   Spline Shaft   Spline Shaft   Spline Shaft   Spline Shaft   Spline Shaft   Spline Shaft   Spline Shaft   Spline Shaft   Spline Shaft   Spline Shaft   Spline Shaft   Spline Shaft   Spline Shaft   Spline Shaft   Spline Shaft   Spline Shaft   Spline Shaft   Spline Shaft   Spline Shaft   Spline Shaft   Spline Shaft   Spline Shaft   Spline Shaft   Spline Shaft   Spline Shaft   Spline Shaft   Spline Shaft   Spline Shaft   Spline Shaft   Spline Shaft   Spline Shaft   Spline Shaft   Spline Shaft   Spline Shaft   Spline Shaft   Spline Shaft   Spline Shaft   Spline Shaft   Spline Shaft   Spline Shaft   Spline Shaft   Spline Shaft   Spline Shaft   Spline Shaft   Spline Shaft   Spline Shaft   Spline Shaft   Spline Shaft   Spline Shaft   Spline Shaft   Spline Shaft   Spline Shaft   Spline Shaft   Spline Shaft   Spline Shaft   Spline Shaft   Spline Shaft   Spline Shaft   Spline Shaft   Spline Shaft   Spline Shaft   Spline Shaft   Spline Shaft   Spline Shaft   Spline Shaft

Part	NAME AND DESCRIPTION		Serial Number		ъ,
Number		General Purpose	Wide Tread	Orchard	Pla
	DIFFERENTIAL				
AC149	Gears, High and Low with C211R				
	Spider	200111-	400000-	0-15000-	8
AC150	Gear, Intermediate with C210R Spider	200111-	400000-	0-15000-	8
AC272	Quill, C297R, Differential Shaft,				-
	L. H., with Snap Ring and Dowel	000011			
AC350	PinQuill, C341R, Differential Shaft,	200211-	· · · · · · · · · · · · · · · · · · ·		8
10000	L. H., with Snap Ring		400000-		
AC789	Quill, D2002R, Differential Shaft,		400000-		8
	L. H., with Snap Ring			0-15000-	8
AC912	Sprocket, Differential Shaft (8-Tooth)			0 10000	"
10012	(1 C2133 and 1 C2134)	1211100-211799	400719	0 15000	
	(1 02100 and 1 02104)	1218358	400719-	0-15000-	
C20R	Sprocket, Differential Shaft (9-Tooth)	200111-211699	400000_400718		8
C296R	Quill, Differential Shaft, R. H	(411000-218397)		· ·	_
C340R	Quill, Differential Shaft, R. H	200211-	400000		8
C437	Shaft, Differential	200111_228729	400000-	0-15000-0-15241	8
C462	Washer, Differential Sprocket Bear-	200111 220120		0-15000-0-15241	0
	ing	200111-	400000	0-15000-	8
C <b>494</b>	Washer, Differential Shaft Bearing.	200111 - 226735			8
C535	Hexagon Nut, Differential Shaft	200111-	400000-	0-15000-	8
C578	Bolt, Differential Quill to Housing.	200111-	400000-	0-15000-	
C594	Gasket, Quill to Housing	200111-	400000-	0-15000-	8
C672 C692	Gasket, Quill, L. H.	200111-	400000-	0-15000-	8
094	Snap Ring, Outside, Differential	000111	40000		_
C718	Bearing	$egin{array}{c} 200111-\ 200111- \end{array}$	400000-	0-15000-	8
	Stud, Differential Quill to Case,	200111-	400000-	0–15000–	8
- 1 - 5	5/8"x2-5/8"	200111-	400000-	0-15000-	8
C786	Case, Differential, Pilot Side	200111-	400000-	0-15000-	8
C787	Case, Differential, Recess Side	200111-	400000-	0-15000-	8
2788	Spider, Differential Pinion	200111-	400000-	0-15000-	8
C789	Pinion, Differential	200111-	400000-	0-15000-	8
C790 C1375	Gear, Bevel Side	200111-	400000-	0-15000-	8
C1476	Shaft, Differential				8
C1504	Dowel Pin, Differential Quill	200211-	400000-		8
C1533	Dowel Pin, Differential Quill	$200111 - 212174 \ 212175 -$		0.15000	8
22001R	Quill, Differential Shaft, R. H.	212110-	400456-	0-15000-	8
22131	Shaft, Differential			$0-15000-\ 0-15242-$	8
C2132	Shaft, Differential		404770-	0-10242-	8
22133	Sprocket. Differential Shaft (Part)		101110	*************	"
10101	of AC912)	228724	404770-	0-15242-	8
22134	Spacer, Differential Shaft Sprocket.	228724	404770-	0-15242-	8
C2149R D136	Cover, Differential Shaft	200111-			8
)359	Washer, Differential Shaft	200111-	400000-	0-15000-	8
0651	Snap Ring, Inside Differential Bearing Shim Washer, Differential Bearing	$egin{array}{c} 200111-\ 200111- \end{array}$	400000-	0-15000-	8
D7675	Ball Bearing, Differential Shaft, Out-	200111-	400000-	0-15000-	8
	side	200111-	400000-	0-15000-	8
D7691	Ball Bearing, Differential Shaft, In-	200111	400000-	0-10000-	0
	side	200111-	400000-	0-15000-	8
304R	Nut, Differential Flange Bolt	200111-	400000-	0-15000-	
	EINAI DDIWE				
C7	FINAL DRIVE	000111 0100	100000 100-1		
C212	Drive Chain, 45 Links	200111 - 218357	400000-400718		8
.0212	Snap Rings, Rear Axle, R. H	200111 206022			0
C213	Housing, C243R, with Stude and	200111-206023			8
	Snap Rings, Rear Axle, L. H	200111-206023			8
C397	Housing, C344R, with Studs and				١
	Snap Rings, Rear Axle, R. H	$\int 206024 - 211699$	400000 400000		0
	map rungs, real Axie, it. II	211800-225840	400000-403696		8
C398	Housing, C345R, with Studs and	(000004 01105			
	Common Diagram Diagram and	$\int 206024 - 211699$	100000 100000		86
	Snap Rings, Rear Axle, L. H	211800-225840	400000-403696		

	NAME AND DESCRIPTION		Serial Number		Plat
Part Number	NAME AND DESCRIPTION	General Purpose	Wide Tread	Orchard	No.
	FINAL DRIVE—Continued				
AC436	Cover, Rear Axle Housing, C1008,	{200111-206023			86
	with Nut Cover, R. H. and L. H.	\211700-211799			
AC437	Cover, Rear Axle Housing, C1250,	(206024-211699	400000-402029	·	86
	with Nut Cover, R. H. and L. H.	\211800-220095			
AC454	Clamp Nut, C373R, with Cap Screw,	211284-	400210-	0-15000-	86
AC503	Rear Axle				
AC504	Snap Rings, Rear Axle, R. H Housing, C389R, with Studs and	211700-211799			86
	Snap Rings, Rear Axle, L. H	211700-211799	400719-	0 15000	86
AC559 AC570	Drive Chain, Complete (44 Links) Drive Chain, Complete (34 Links—	218358-	400719-	0-15000-	00
.10010	Used with 10- and 19-Tooth	200111 221524			86
AC684	Sprockets)	200111-221304			00
	Used with 9- and 30-Tooth Sprockets)	221585-			86
AC752	Rear Axle with Zerk Fitting	200111 - 221584	400000-402039		86
AC753 AC817	Rear Axle with Zerk Fitting Housing, C1900R, with Studs and	221585-225840	402040-403696		86
	Snap Rings, Rear Axle, R. H	225841-	403697 -	0-15000-	86
AC818	Housing, C1901R, with Studs and Snap Rings, Rear Axle, L. H	225841-	403697-	0-15000-	86
AC855	Brace, Rear Axle Housing (42" and				86
AC1106	28" Row Unit)	200111-225840			86
AC1107	Felt Washer, Rear Axle, Inside	$225841 - \\ (200111 - 223802)$	403697-	0-15000-	86
AC1108	Felt Washer, Rear Axle, Outside	224100 – 224207		0 45000 0 45150	86
AC1110 AC1111	Rear Axle, Complete	$225841 - \\ 225841 -$		$\left  egin{array}{l} 0-15000-0-15172 \ 0-15000- \end{array} \right $	86
C24R	Collar, Rear Axle	$\int 200111 - 223802$			86
C361R	Mud and Dust Shield, R. H	$egin{array}{c} (224100 – 224207) \ 200211 – 206023 \end{array}$			86
C362R	Mud and Dust Shield, L. H	$200211-206023 \ 211284-218357$	400210-400718		86
${f C364R} \ {f C387R}$	Sprocket, Rear Axle (38-Tooth) Tightener, Drive Chain	211700-211799			86
C399R	Sprocket, Rear Axle (37-Tooth)	218358-221584			86
C470 C484	Washer, Rear Axle Sprocket	$oxed{200111-211283} \ 200111-$	400000-400209	0-15000-	86
C493	Dust Collar, Rear Axle	$igg\{ egin{array}{c} \{200111-223802 \ 224100-224207 \ \end{bmatrix}$	400000-402695		86
C538	Nut, Rear Axle		400000-400209		86
C559	Felt Retainer, Rear Axle	200111-225840			
C565	Snap Ring, Rear Axle Bearing	200111-225840 $(200111-206023)$			
C595	Gasket, Rear Axle Housing Cover	211700-211799			1
C597	Gasket, Rear Axle Nut Cover	$oxed{200111-211283} \ 200111-211283$			86
C620 $C1031$	Cover, Rear Axle Nut	200111-211285	400000 400202	0-15000-	86
C1107	Connecting Link, Drive Chain	200111-218357	400000-400718		
C1251	Gasket, Rear Axle Housing Cover	$ig  egin{pmatrix} 206024 - 211699 \ 211800 - \end{matrix}$	400000-		86
C1453	Nut Cover, Rear Axle	211284-	400210-	0-15000-	86
C1454	Gasket, Rear Axle Nut Cover	211284-	400210-	0-15000-	86
C1473	Shield, Rear Wheel, Dust Collar	$\begin{bmatrix} 200211 – 223802 \\ 224100 – 224207 \end{bmatrix}$	400000-402695		86
C1474	Collar, Rear Wheel, Dust	$\left\{ \substack{200211-223802\ 224100-224207} \right\}$	400000-402695		86
C1475	Washer, Rear Axle, Cork	3200211-223802	400000-402695		86
		$igg(224100-224207\ 200211-223802$			
C1477	Washer, Rear Axle, Cork	224100-224207	400000-402030		86
C1478 C1479	Felt, Brake Drum, Mud Guard Stud, Platform Support, 5/8"x2-1/4"	200211- 200111-	400000-	0-15000-	86
C1494	Stud, Rear Axle Housing, 5/8"x2-7/8"		400000-		86

Part	NAME AND DESCRIPTION	Serial Number			D
Number	- DESCRIPTION	General Purpose	Wide Tread	Orchard	Pl N
	FINAL DRIVE—Continued				
C1 <b>593</b>	Stud, Rear Axle Housing, 1/2"x2-5/8"	216800-	400719-	0.15000	
C1597R	Sprocket, Differential (10-Tooth)	200111-		0-15000-	
C1598R	Sprocket, Rear Axle (19-Tooth)	200111-221584			1 -
C1640	Cover, Rear Axle Housing	220096-	402030-	0-15000-	:
C1697R C1718R	Sprocket, Rear Axle (30-Tooth) Sprocket, Rear Axle (37-Tooth)	$egin{array}{c} 221585-\ 221585- \end{array}$	402040-	0-15000-	
C1893R	Sprocket, Rear Axle (19-Tooth)	221585- 221585-	402040-	0-15000-	8
C1902	Felt Retainer, Rear Axle	225841-	403697-	0-15000-	1.
C1916R	Shaft, Rear Axle	225841-	403697-	0-15000-	
C1919 C1920	Snap Ring, Rear Axle Bearing Dust Collar, Rear Axle	225841-	403697-	0-15000-	1
C1921	Collar, Rear Axle Bolt	$225841-\ 225841-$	$ullet 403697-\ 403697-$	$0-15000-\ 0-15000-$	8
2137	Collar, Rear Axle Dust	200111-	400000-	0-15000-	8
C2415	Extension, Grease Fitting	$\int 229850-230073$			
C2430		230201-230368			8
02430	Rear Axle, Heavy Duty	225841 - 225841 -			
0175	Screw. Drive Chain Tightener, 3/4"x	220041-		0-15000-	8
	3-7/8"	211700-211799			8
E2142	Plug, Oil Filler	200111-	400000-	0-15000-	8
${ m D7242} \ { m D7292}$	Cone, with Rollers, Rear Axle Bearing Cup, Rear Axle Bearing	200111-225840	400000-403696		
D7295	Cup, Rear Axle Bearing	$200111 - 225840 \ 225841 -$	400000-403696 403697-	0-15000-	8
D7295	Cup, Rear Axle Bearing (Outer)	200111-	400000-	0-15000-	8
D7353	Cone, with Rollers, Rear Axle Bearing	225841-	403697	0-15000-	8
D7374	Cone, with Rollers, Rear Axle, Outer	005044		0 4 5000	
450R	BearingPipe Plug, 1/4", Rear Axle Housing	225841-		0-15000-	8
10010	Oil Test Level and Drain	200111-	400000-	0-15000-	8
			10000	20000	
	REAR WHEELS				
C1070	Rear Wheel with Rim Strip (Low				ĺ
C1103	Pressure Rubber Tires, 11.25x24) Rear Wheel with Rim Strip (High	200111-		0-15000-	8
101103	Pressure Rubber Tires, 9.00x36)		400000-		8
C413	Bolt, Rear Wheel to Axle	(200111 - 223802)			
	1	224100-224207		• • • • • • • • • • • • • • • • • • • •	8
744 7510	Washer, Hook Bolt, Plain	200111-	400000-	0-15000-	8
1538	Drive Wheel, Complete (44"x10")		400000-401237 402669-		8 8
1547	Drive Wheel, Complete, R. H. and				0
	L. H. (43-1/2", Skeleton Type)	200111-	401238		8
1554	Drive Wheel, Complete (44"x8")		400000-		8
1716	Bolt, Rear Wheel, 5/8"x2-1/4"	$\left\{ \substack{223803-224099 \\ 224208-} \right\}$	402696 -		8
2136	Collar, Rear Wheel	200111-225840	400000-403696		8
2414	Bolt, Rear Wheel	$\sqrt{229850-230073}$			
	II I D I I D I I D I I D I I D I I D I I D I I D I I D I I D I I D I I D I I D I I D I I D I I D I I D I I D I I D I I D I I D I I D I I D I I D I I D I I D I I D I I D I I D I I D I I D I I D I I D I I D I I D I I D I I D I I D I I D I I D I I D I I D I I D I I D I I D I I D I I D I I D I I D I I D I I D I I D I I D I I D I I D I I D I I D I I D I I D I I D I I D I I D I I D I I D I I D I I D I I D I I D I I D I I D I I D I I D I I D I I D I I D I I D I I D I I D I I D I I D I I D I I D I I D I I D I I D I I D I I D I I D I I D I I D I I D I I D I I D I I D I I D I I D I I D I I D I I D I I D I I D I I D I I D I I D I I D I I D I I D I I D I I D I I D I I D I I D I I D I I D I I D I I D I I D I I D I I D I I D I I D I I D I I D I I D I I D I I D I I D I I D I I D I I D I I D I I D I I D I I D I I D I I D I I D I I D I I D I I D I I D I I D I I D I I D I I D I I D I I D I I D I I D I I D I I D I I D I I D I I D I I D I I D I I D I I D I I D I I D I I D I I D I I D I I D I I D I I D I I D I I D I I D I I D I I D I I D I I D I I D I I D I I D I I D I I D I I D I I D I I D I I D I I D I I D I I D I I D I I D I I D I I D I I D I I D I I D I I D I I D I I D I I D I I D I I D I I D I I D I I D I I D I I D I I D I I D I I D I I D I I D I I D I I D I I D I I D I I D I I D I I D I I D I I D I I D I I D I I D I I D I I D I I D I I D I I D I I D I I D I I D I I D I I D I I D I I D I I D I I D I I D I I D I I D I I D I I D I I D I I D I I D I I D I I D I I D I I D I I D I I D I I D I I D I I D I I D I I D I I D I I D I I D I I D I I D I I D I I D I I D I I D I I D I I D I I D I I D I I D I I D I I D I I D I I D I I D I I D I I D I I D I I D I I D I I D I I D I I D I I D I I D I I D I I D I I D I I D I I D I I D I I D I I D I I D I I D I I D I I D I I D I I D I I D I I D I I D I I D I I D I I D I I D I I D I I D I I D I I D I I D I I D I I D I I D I I D I I D I I D I I D I I D I I D I I D I I D I I D I I D I I D I I D I I D I I D I I D I I D I I D I I D I I D I I D I I D I I D I I D I I D I I D I I D I I D I I D I I D I I D	230201-230368	• • • • • • • • • • • • • • • • • • • •	• • • • • • • • • • • • • • • • • • • •	8
02184	Hook Bolt, less Nut, Wheel Weight, $3/4''x4''$	200111-	400000	0 15000	0
D1202	Drive Wheel, Complete	200111-	400000-	$0-15000-\ 0-15000-$	8
D1212			400000-		- 8
	REAR WHEEL EQUIPMENT				
C335	D 1D 1 11 G		401999		0
C401	Hayfield Overband with Supports	• • • • • • • • • • • • • • • • •	401238		8
	and Bolts	200111-			8
C649	Lug, Cast Cone	200111-	400000-	0-15000-	8
C665	Road Band, Half, with Supports (2)		100000		
C918	used per C1538 and JD1212 Wheel) Road Band with Supports (Single		402669-		8
	Piece)		401238-		8
367R	Lug, Narrow Wheel, Cast, Spade				8
$368\mathrm{R} \\ 369\mathrm{R}$	Road Lug, R. H	200111-		0-15000-	87
007 D	Road Lug, L. H	200111-		0-15000-	-8'

D 1	NAME AND DECORPOR		Serial Number		Pi
Part Number	NAME AND DESCRIPTION	General Purpose	Wide Tread	Orchard	N
	REAR WHEEL EQUIPMENT				
	-Continued				
1027	Extension Rim, 42-3/4"x6"	200111-		0-15000-	8
$1030 \\ 1235$	Extension Rim Clip, Rear Wheel Extension Rim, Rear Wheel, 42-3/4"	200111	400000-	0 - 15000 -	1
1430	x4''	200111-		0 - 15000 -	
1267	Support, Hayfield Overband	200111-		0-15000-	
1294	Meadow Grouser (Channel) R. H.	$200111-\ 200111-$		$0-15000-\ 0-15000-$	
$1295 \\ 1371$	Meadow Grouser (Channel) L. H Support, Road Band	200111-			
1513	Bolt, Narrow Wheel Cast Spade Lug,	200111			
	3 /4"x4-1 /2"		400000-402668		
1514	Washer, Narrow Wheel Cast Spade		400000 409669		
1515	LugOvertire (One-Half) (46" Wheel)				
1516	Clin Overtire (16" Wheel)		400000-401237		
1517	Bolt, Overtire Clip, 3/4"x2-1/4" Overtire, 10" (One-Half) (43-1/2"		400000-401237		
1548	Overtire, 10" (One-Half) (43-1/2"		401238-		
1549	Wheel)		401238-		
1550	Clip, Overtire (43-1/2" Wheel) Tee Lug, R. H.		400000-		.
1551	Tee Lug, L. H		400000-		
1556	Extension Rim, 44"x6"	000111	401238- 401238-	0-15000-	
1646R 1680	Button Lug (AC593 Complete Set) Support (AC635 Road Band)	200111-		0-15000-	- 1
1759	Support (AC665 Road Band)		402669-		
1840	Support (AC665 Road Band) Overtire, 6" (One-Half) (43-1/2"				
	Wheel)	200111-	400000-		
2147	Support, Road BandSupport, Drive Wheel		$oxed{405110-\ 401238-}$		
$2148 \\ 2199$	Lug, Sand	200111-	400000-	0-15000-	
233	Spade Lug (4" High)	200111-	400000-	0-15000-	
411	Bolt, Spade Lug	200111-	400000-	0-15000-	İ
574	Grouser, R. H., 2-1/2"x2-1/4"x5/16"	200111-		0-15000-	
575	x16"	200111-		0 10000	
010	x16"	200111-		0-15000-	
576	Grouser, R. H., 4"x3"x3/8"x16"	200111-		0-15000-	
577	Grouser, L. H., 4"x3"x3/8"x16"	$egin{array}{c} 200111-\ 200111- \end{array}$		$egin{array}{c} 0-15000-\ 0-15000- \end{array}$	
578 579	Grouser, R. H., 4"x3"x3/8"x22" Grouser, L. H., 4"x3"x3/8"x22"	200111-		0-15000-	
600	Grouser, R. H., 4"x3"x3/8"x30"	200111-		0-15000-	
601	Grouser, L. H., 4"x3"x3/8"x30"	200111-		0-15000-	
938	Washer, used on Spade Lug Bolt	$oxed{200111-200111-}$	$ugg \begin{picture}(400000-\ 400000-\ \end{picture}$	$egin{array}{c} 0-15000-\ 0-15000- \end{array}$	
$\frac{1078}{2121}$	Spade Lug (5" High) Spade Lug, Heavy Duty, 5"	200111-	400000-	0-15000-	
2373	Grouser, Right, Angle	200000-	400000-	0-15000-	
2374	Grouser, Left, Angle	200000-	400000-	0-15000-	
	WHEEL SCRAPERS				
A399	Scraper, Front Wheel		400000-		
C591	Scraper, Right Front Wheel Double			·	
Groo.	Guide Band	200111-			
C592	Scraper, Left Front Wheel Double Guide Band	200111-	 		.
C895	Scraper Frame, Rear Wheel, Right	200111		0-15000-	
C896	Scraper Frame, Rear Wheel, Left				
.C922	Scraper, Right Front Wheel	200111-			
C923	Scraper, Left Front Wheel	$egin{array}{cccccccccccccccccccccccccccccccccccc$			
$264\mathrm{R} \ 354\mathrm{R}$	Holder, Extension Rim Scraper Blade				
1055	Scraper Blade, Rear Wheel Scraper.	200111-			
1056	Brace, Platform to Rear Wheel				
11990	Scraper	$egin{array}{cccccccccccccccccccccccccccccccccccc$			
$31228 \\ 31229$	Blade, Front Wheel Scraper, L. H	200111-			
				i contract of the contract of the contract of the contract of the contract of the contract of the contract of the contract of the contract of the contract of the contract of the contract of the contract of the contract of the contract of the contract of the contract of the contract of the contract of the contract of the contract of the contract of the contract of the contract of the contract of the contract of the contract of the contract of the contract of the contract of the contract of the contract of the contract of the contract of the contract of the contract of the contract of the contract of the contract of the contract of the contract of the contract of the contract of the contract of the contract of the contract of the contract of the contract of the contract of the contract of the contract of the contract of the contract of the contract of the contract of the contract of the contract of the contract of the contract of the contract of the contract of the contract of the contract of the contract of the contract of the contract of the contract of the contract of the contract of the contract of the contract of the contract of the contract of the contract of the contract of the contract of the contract of the contract of the contract of the contract of the contract of the contract of the contract of the contract of the contract of the contract of the contract of the contract of the contract of the contract of the contract of the contract of the contract of the contract of the contract of the contract of the contract of the contract of the contract of the contract of the contract of the contract of the contract of the contract of the contract of the contract of the contract of the contract of the contract of the contract of the contract of the contract of the contract of the contract of the contract of the contract of the contract of the contract of the contract of the contract of the contract of the contract of the contract of the contract of the contract of the contract of the contract of the contract of	- 1

Part	NAME AND DESCRIPTION	Serial Number			. 1
Number		General Purpose	Wide Tread	Orchard	
	WHEEL SCRAPFRS—Continued				
C1287	Brace, Extension Rim Scraper Corner	200111-			
1642	Scraper, Brace, Double Guide Band	200111-			1
C1643	Scraper, Blade, Double Guide Band	200111-			i
C1912	Brace, Rear Wheel Scraper (56"				
	Tread Tractor)	200111-			
2090	Brace, Wheel Scraper Support (used)				
	with C1538 and JD1202 Wheels)				
2091	Washer, Wheel Scraper Support (used				
2092	with C1538 and JD1202 Wheels)				
2092	Brace, Wheel Scraper, R. H. (used with C1538 and JD1202 Wheels)				
2093	Brace, Wheel Scraper, L. H. (used				
2000	with C1538 and JD1202 Wheels)		i		
2094	Support, Wheel Scraper, R. H. (used				
2095	Support, Wheel Scraper, L. H. (used)				
	with C1538 and JD1202 Wheels)				
2138	Support, Extension Rim Scraper		400000-		1.
1767	Bolt, Scraper to Housing (used with				
	C1538 and JD1202 Wheels)				
	DD ATCHO				
A663	BRAKES Folt Worker Probe Hub	000111	400000-	0 15000	
C48	Felt Washer, Brake Hub	200111-	400000-	0-15000-	
040	plete, R. H. and L. H.	200111-			
C197	Brake Band, Complete with Lining	200111-	400000-	0-15000-	
C208	Brake Drum with Hub	200111-	400000-	0-15000-	
271	Brake Cam, R. H.	200111-		0-15000-	
272	Brake Cam, L. H.	200111-		0-15000-	
327	Brake Cam. R. H.		400000-		
328_	Brake Cam, L. H		400000-		
360R	Lever, Brake		400000-		ŀ
423	Anchor Pin, Brake	200111-	400000-	0-15000-	
485 494	Clip, Brake Lever Spring	200111-		0-15000-	
596	Washer, Felt Retainer, Brake	200111 - 200111 -	400000- 400000-	0-15000- 0-15000-	
636	Foot Pedal, Brake	200111-	400000-	0-15000-	
656	Stop, Brake Lever (see C1537)	200111-220095	400000-402216		
700	, , ,	(200111-206023			
100	Guard, Brake Drum, R. H	211700-211799		• • • • • • • • • • • • • • • • • • • •	
701	Guard, Brake Drum, L. H.	200111-206023			
	1	211700-211799		• • • • • • • • • • • • • • • • •	
1028R	Latch, Brake	200111-		0-15000-	1
1029	Spacer, Brake Lever Latch	200111-		0-15000-	1
1087	Lining, Brake Band	200111-	400000-	0-15000-	١.
1224 1224	Spring, Brake Band	200111-	400000- 400000-	0-15000-	1
		200111 - (206024 - 211699)		0-15000-	!
1248	Guard, Brake Drum, R. H	211800-	400000-		1
10.40		206024-211699			
1249	Guard, Brake Drum, L. H	211800-	400000-		1
372	Pin, Brake Latch		400000-		1
.378	Latch, Brake				1
537	Stop, Brake Lever, L. H. (see C656)		400000-402216		1
641	Stop, Brake Lever	220096-	402217-	0-15000-	3
952	Guard, Brake Drum, R. H.	· · · · · · · · · · · · · · · · · · ·		0-15000-	3
1953 $1005\mathrm{R}$	Guard, Brake Drum, L. H			0-15000-	9
2005R 2006R	Brake Lever, R. H Brake Lever, L. H			0-15000- 0-15000-	
2182	Latch, Brake		404810-		ç
635	Felt Retainer, Brake Hub	200111-	400000-	0-15000-	ç
2573	Washer, Brake Cam	200111-	400000-	0-15000-	į
06R	Washer, Brake Latch Bolt	200111-	400000	0-15000-	
	,				•
	FRONT AXLE AND FRONT				
2105	END SUPPORT				
C185	Front Axle, C255R, with Steering	000111	1		_
	Spindle Bushing	200111-			9

			Serial Number	Serial Number		
Part Number	NAME AND DESCRIPTION	General Purpose	Wide Tread	Orchard	Plat No.	
	FRONT AXLE AND FRONT END SUPPORT—Continued					
AC188	Spindle CSAR and Knuckle Front					
	Wheel	200111-			91 91	
AC346	Spindle and Knuckle, Front Wheel		400000-404809		91	
AC631	Spindle and Knuckle, C1667R, Front Wheel (for 42" and 28" Rows)				91	
AC774					0.1	
	front Axle, C1878R, with Busning (for 42" and 28" Rows)  Double Knuckle with Spindle  Knuckle, D1879R, with Bushing		404010		91 91	
AC1019	Double Knuckle with Spindle		404810-	0-15000-	91	
AD821 C237R	Bearing, Radius Rod	200111-207882		0-15000-	01	
C302R	Support, Front End			0-15000-	91	
C581	Thrust Bearing, Front Axle	200111-			91	
C662	Shim, Radius Rod	200111-207882 200111-		0-15000-	91	
C740 C1108	Pivot, Front Axle		l		91	
C1108 C1270	Radius Rod, R. H	207883-		0-15000-	91	
012.0	(Note: Substitute with C1271 for					
	AC191 on Tractors 200111 to					
C1971	207882) Radius Rod, L. H	207883-		0-15000-	91	
C1271	(Note: Substitute with C1270 for					
	AC191 on Tractors 200111 to					
	207882)					
C1539	Cap Screw, Front Axle Pivot, 3/8"x	214851-		0-15000-	91	
C1671	8-1/2"					
01071	and 28" Row Axle)  Thrust Bearing, Front Axle (for 42" and 28" Row Axle)				91	
C1675	Thrust Bearing, Front Axle (for 42"				0.1	
	and 28" Row Axle)			0.15000-	91 91	
C2022R					91	
$egin{array}{c}  ext{C2170} \  ext{D96R} \end{array}$	Nut Front Axle Pivot Pin	200111-214850			91	
D156	Support, Front End Nut, Front Axle Pivot Pin Bolt, Spindle Pin, Tapered, 5/16"x			0 4 5000	0.1	
	Bolt, Spindle Pin, Tapered, 5/16"x 2-1/2" Bushing, Front Axle Spindle Thrust Washer, Front Wheel Knuckle			0-15000-	91 91	
D555	Bushing, Front Axle Spindle	200111-		0-15000-	91	
${_{ m D1250}} \\ {_{ m D1701}}$	Pin Front Avia Shindle		1	0 10000	91	
D1881	Can Front Wheel Knuckle		1	0-10000-	91	
D1888	Bushing, Front Wheel Knuckle			0-15000-	91	
m JD7792	Oil Fitting, Front Axle, 1/8", Bassick	200111_207344			91	
	No. 1365	200111-201044				
	FRONT WHEELS				000	
AA663	Felt Washer, Front Wheel	200111-	400000-	$egin{array}{cccc} 0-15000- \ 0-15000- \end{array}$	$\frac{92}{92}$	
AC119	Hub Cap, C167R, with Oil Fitting	200111-	400000-	0-19000-	34	
AC371	Hub, C333R, with Races, Disk Type Front Wheel		400000-400678		92	
AC439	Front Wheel with Races, less Hub					
110400	Cap	(208384–213037			92	
	_	$  \{ 213538 – 213542 $				
AC513	Hub, C391R, with Races, Disk Type		400679-402668		92	
AC513	Front Wheel		402669-		92	
AC651	Front Wheel with Races, less Hub					
110001	Cap	{200111–208383			92	
		$ig ig\{213543-230745\ 213038-213537$				
AC830	Front Wheel, C2020R, with Races	(215050-21555)		0-15000-	92	
AC830 AC847	Front Whool Cast with Rolls				1	
	(Disk Type)		400000-		92	
AC885	Front Wheel with Races, less Hub				92	
A C1000	Front Wheel (High or Low Pressure		402009-		32	
AC1062	Rubber Tires, 6.00x16)			0-15000-	92	
AC1088	Front Wheel with Cups and Rim					
	C. T. D. Dubber Tines		1	1		
	Strips (Low Pressure Rubber Tires, 5.50x16)		400000-		92	

Part	NAME AND DESCRIPTION		Serial Number			
Number	TARE AND DESCRIPTION	General Purpose	Wide Tread	Orchard	I	
	FRONT WHEELS—Continued					
$\Delta D452$	Nut, D1082R, Front Wheel Bearing					
	with Cap Screw	200111-	400000-	0-15000-		
677	Gasket, Front Wheel Hub Cap	200111-	400000-	0-15000-		
722	Extension Rim, Front Wheel (24"x5")	200111-				
1238	Guide Band, 3-1/2" High (2 used					
1276	per Wheel)	200111-		0-15000-		
1498	Corn)	200111-		0-15000-	ĺ	
	Hayfield Overband)	200111-		0-15000-		
1672	Felt Retainer, Front Wheel (for 42" and 28" Row Axle)				-	
1673	Felt Washer, Front Wheel (for 42" and 28" Row Axle)					
1732	Guide Band, 2-1/2" High, Front				1	
2024	Wheel (1 used per Wheel)	223803-	402669-	0-15000-		
2021	Enclosure Disk, Front Wheel					
2308	Rim, Front Wheel Extension		402669-			
2309	Clip, Front Wheel Extension		402669-			
2367 583	Hub Cap, Front Wheel Rim Clamp, Front Wheel Extension	200111-229215		0-15000-0-15411		
584R	Rim	200111-		0-15000-		
00110	Extension Rim	200111 -		0-15000-		
635	Felt Retainer, Front Wheel	200111 -	400000-	0-15000-		
2217	Hub Cap, Front Wheel	229216-		0-15412-		
2218	Gasket, Front Wheel Hub Cap	229216-		0-15412-		
	FRONT WHEELS AND FRONT					
	WHEEL EQUIPMENT					
01208	Front Wheel, less Hub (42" and 28"					
. = 0.1.0	Row Axle)				.	
07216	Cone, with Rollers, Outside, Front	(200111 - 208383)				
	Wheel Bearing	$\{213038 - 213537$	400679-	0-15000-		
07219	Cone with Dellaw Outside Break	$\lfloor 213543 -$				
71413	Cone, with Rollers, Outside, Front	(900904 019097	100000 100000			
	Wheel Bearing	$egin{pmatrix} 208384 - 213037 \ 213538 - 213542 \end{bmatrix}$	400000-400678	• • • • • • • • • • • • • • • • • • • •	ļ	
07224	Cone, with Rollers, Inside, Front	200111-208383	400679-	0-15000-		
7,221	Wheel Bearing	$\{213038-213537\}$	400079-	0-13000-		
	Wheel Dearing	213543-				
7226	Cone, with Rollers, Inside, Front	(210040-				
	Wheel Bearing	(208384-213037	400000-400678		l	
	Wheel Bearing.	213538-213542	400000 400010		1	
07246	Cone, with Rollers, Outside, Front	(210000 210012			l	
	Wheel Hub Bearing (for 42" and					
	28" Row Axle)	<b></b>		 		
07247	Cone, with Rollers, Inside, Front					
	Wheel Hub Bearing (for 42" and		,	_		
	28" Row Axle)	· · · · · · · · · · · · · · · · · · ·				
2 = 2 2 2		(208384 - 213037)				
07262	Cup, Outside, Front Wheel Bearing.	$\{213538-213542\}$	400000-400678			
	A 41 1	200111-208383				
D7266	Cup, Outside, Front Wheel Bearing	213038-213537	400679-	0-15000-		
D7270	_	(213543-				
21210	Cup, Inside, Front Wheel Bearing (also 42" and 28" Row Axle)	200111-	400000	0 15000		
7297	Cup, Inside, Front Wheel Hub Bear-	200111-	400000-	$0\!-\!15000-$		
71201						
7759	Alemite Zerk Fitting, Alemite Mod-				Ì	
) 1 1 <del>0 0</del>	el 1610, in Front Wheels (Pur-					
	chase Locally)	207345-	400000-	0_15000-		
	chase Lucany)	701949-	400000-			
	PEDESTAL					
C408	Front Pedestal, C1274R, with Steer-					
	ing Arm Bushings		400000-404809			
C416	Sleeve, C336R, Steering Spindle with		200000 404000			
	Pin.		400000 404800			
	A III		400000-404000			

		Serial Number			P
Part Number	NAME AND DESCRIPTION	General Purpose	Wide Tread	Orchard	Ŋ
	PEDESTAL—Continued		400000 404800		9
331R	Felt Retainer, Lower Pedestal				3
337R	Eccentric, Steering Spindle		400000-404809		3
38R	Eccentric, Steering Spindle Lock Plate, Steering Spindle Eccentric				
275R	Support, Front End		400000-		
288	Pin, Steering Spindle Sleeve		400000-		
381	Washer, Steering Arm Shaft Spindle.		400000-404809		
	Cover, Pedestal		400000-404809		
.382	Felt Washer, Pedestal, Lower				
.388	Felt Wasner, Fedestal, Lowel				
.390	Washer, Cork, Steering Spindle		400000-404005		
.391	Gasket, Pedestal, Cover		400000-404609		
.392	Gasket, Pedestal, Lower, Felt Re-		100000 101000		
	tainer				
455	Bushing, Steering Arm, Upper				
456	Bushing, Steering Arm, Lower		400000-		
521	Welsh Plug, Steering Arm Shaft		400000-404809		
	Pedestal				1.
2328R	Pedestal				1.0
$2329\mathrm{R}$	Support, Pedestal				
96R	Nut, Steering Spindle, Top				
379	Welsh Plug, Pedestal			1	
1034	Gasket, Eccentric Lock Plate		400000-404809		
7226	Cone, with Rollers, Front Steering				1.
71220	Spindle, Upper Bearing	1	400000-404809		
250.40	Cone, with Rollers, Front Steering		100000 101000		
07242	Cone, with Rollers, Front Steering	•	400000 404800		
	Spindle, Lower Bearing		400000-404603		
07270	Cup, Front Steering Spindle, Upper				
	Bearing		400000-		
7292	Cup Front Steering Spindle, Lower	·	1		
71202	Rearing	1	400000-404809		
40	Washer, Lower Spindle, Felt Retainer				
4R	washer, Lower Spindle, Felt Retainer.		100000 101000		
	CHERTAL DADES			La transfer de la constante de la constante de la constante de la constante de la constante de la constante de	
	STEERING PARTS		107100		
275	Retainer, Steering Shaft Cork		405139-		
360	Spring Steering Shaft Oil Seal	1	405139-		
394	Washer, Steering Shaft Cork		405139-		
A380	Wilhard Ctooping		404810-		
	Drag Link Complete	200111-			
C171	Drag Link, Complete Dust Cover, Drag Link, Front	200111	400000-404809		
C352	Dust Cover, Drag Link, Front		400000-404808	14	
C427	Steering Shaft, C915, with Worm	, , , , , , ,	100000 101000	0 15000	
	C275R	210156-	400000-404809	0-15000-	
C428	Wheel, with Stop Pin, Steering Worm.	200111-	400000-404809		1
$C4\overline{29}$	Drag Link, Complete		400000-404809		
C733	Steering Arm, C292R, R. H., with				1
C 100	Bolt	(200211-211782			. 1
	D01t	211800-211981			
	WARREN TO TE TE				
C734	Steering Arm, C293R, L. H., with	1			1
	Bolt	.  ∫200111–211782			.
		1211800-211981			
C735	Steering Arm, C376R, R. H., with	1 `		1	1
0100					. 1
	Bolt	211783-211733	1	1	1
~-~-	G A COMED T IT '11				
C736	Steering Arm, C377R, L. H., with	(011500 011500			-
	Bolt	.   ]211783-211799			
		\211982-		1	
C737	Steering Arm, C324R, with Bolt	.  `	1		
0101	Front		400000-404809	)	.
OFF	Drag Link, Complete (for 42" and	4			-
C775	28" Row Unit)	^			
~	Z8" Kow Unit)			0.15000	.
C803	Drag Link, Complete	.	404010	0-19000-	
C1019	Double Knuckle with Spindle		404810-		- 1
C1067	Worm and Shaft Steering		1 405139		-
112R	Collar, Steering Column	.   200111-	400000-404809	9  0-15000-	
	Arm, Steering Gear	200111-	400000-404809	9	
232 275 D	Warm Steering Gear AC49		100000	*	-
275R	Worm, Steering (replaced by AC42'	000111 010155			
	after this Serial No.)		400000 40400	0 15000	-
276R	Adjusting Nut, Steering Worm	. 200111-	400000-404809	0-19000-	-
321R	Housing, Steering Gear	. 200111-		9	
322R	Housing, Steering Worm		400000-404809	9	.
	Gear, Spindle			9	.
325R			+ 4000000 <del>-4</del> 0400		· 1

Part	NAME AND DESCRIPTION	Serial Number			_
Number		General Purpose	Wide Tread	Orchard	- PI N
	STEERING PARTS—Continued				
C326R	Gear, Steering Arm		400000 404900		
C678	Wheel, Steering	200111-	400000-404809	0-15000-	9
C838	Bearing, Ball Stud, Drag Link and	_00111	40000-404605	0-10000-	9
	Tie Rod	200111-	400000-	0-15000-	١
C840	Screw Plug, Drag Link and Tie Rod	200111 -	400000-	0-15000-	1
C909	Stop Pin, Steering	200111-			1
C915	Steering Shaft (replaced by AC427		1 .		
	after this Serial No.)	200111-210155	il		9
C918	Coupling, Steering Shaft	200111-210155	<b>1</b>		10
C934	Support, Steering Column	200111-	400000-404809		g
C977	Adjusting Screw, Steering Gear, Ver-	200111			-
0070	tical Shaft	200111-	400000-404809	0-15000-	9
C978	Stop Screw, Steering Gear	200111-			9
C979	Set Screw, Headless, Steering Shaft	000111 010155			
C985	Coupling	200111-210155			9
C989	Tube, Steering Gear, Vertical Shaft	200111-	400000-404809	0-15000-	
C1020	Tube, Steering Shaft	$200111-\ 200111-$	400000-404809	0-15000-	9
C1021	Bushing, Steering Shaft, Upper	200111-	400000-404809		9
C1024	Tie Rod	200111-	400000-404809	$0\!-\!15000-$	9
C1059	Thrust Washer, Steering Worm Wheel	200111-	400000 404000	0.15000	9
C1102	Bushing, Steering Gear, Vertical	200111-	400000-404809	0–15000–	9
	Shaft	200111-	400000-	0-15000-	
C1104	Nut, Steering Gear Shaft	200211-	400000-404809	0-15000-	9
C1109	End. Tie Rod	200211-	400000-404803	0-15000-	
C1215	Spring, Oil Seal, Lower Steering Gear		• • • • • • • • • • • • • • • • • • • •	0-10000-	9
	Shaft	200211 -	400000-404809	0-15000-	9
C1220	Dowel Pin, Steering Gear Housing.	200111 -	400000-	0-15000-	9
C1231	Gasket, Steering Worm Housing		100000	0 10000	3.
~	(Thick)	200111-	400000-404809	0 - 15000 -	9.
C1234	Shaft, Steering Gear	200111-	400000-404809	0 - 15000 -	9.
C1242	Gasket, Steering Worm Housing				0
71050	(Thin)	200111-	400000-404809	0 - 15000 -	9.
C1373	Shaft, Steering Arm		400000 - 404809		9.
C1637R	nousing, steering Gear			0-15000-	94
C1638R C1639	Wheel, Steering Worm			0 - 15000 -	94
C1875	Support, Steering Column Tie Rod (for 42" and 28" Row Axle)			0-15000-	94
C1876R	Arm, R. H., Steering (for 42" and				94
7101010	28" Row Aylo)				ı
C1877R	28" Row Axle)				94
101110	28" Row Axle)				_
C2023R	Steering Arm R. H	ı		0.15000	94
C2024R	Steering Arm. L. H.	1		0 15000	94
22025	Tie Rod			0-15000-	94
C2027	Arm, Steering Gear			0-15000-	94
2088	Support Brace, Steering Column			0-15000-0-15000-	94 94
C2281	Support, Steering Shaft and Control			0 10000-	34
	Quadrant		404810-		94
2312	Nut, Steering Worm, Adjusting		404810-405138		94
2313	Plate, Steering Worm, Adjusting		404810-405138		94
2314	Oil Seal, Steering Shaft		404810-405138		94
2315R	Housing, Steering Gear				94
2316	Cover, Steering Gear Housing		101010		94
2317	Gasket, Steering Gear Housing Cover		404810-		94
2318	Gasket, Steering Gear Housing Cork		404810-		94
2319R	Sector, Steering				94
2320	Key, Steering Sector. Washer, Steering Sector.		404810-		94
2321 2324	Washer, Spindle Lewer Coal- D		404810-		94
4044	Washer, Spindle, Lower Cork Re-		404040		
2325	tainer				94
2326	Washer, Spindle, Lower, Cork				94
2327	Gasket, Spindle, Lower, Cork Cap.				94
2370R	Nut, Steering Worm, Adjusting				94
2371	Cork, Steering Adjustment		10 2100		94
2372	Plate, Steering Adjustment.	• • • • • • • • • • • • • • • • • • • •			94
147	Washer, Rear, Steering Arm, Ad-		-0103-		94

Part	NAME AND DESCRIPTION	Serial Number			- Pla	
Number	NAME AND DESCRIPTION	General Purpose	Wide Tread	Orchard	N	
	STEERING PARTS—Continued	ļ				
156	Bolt, Spindle Pin Taper, 5/16"x2-1/2"			0-15000-	١	
342	Key, Steering Shaft	200111-	400000-	0 - 15000 -	9	
743	Washer, Oil Seal, Lower, Steering	000011	400000 404800	0-15000-	g	
005	Gear, Vertical Shaft	200211-	400000-404809	0-10000-	٠	
825	Shaft	200111-	400000-	0 - 15000 -	9	
1767	Bolt. Steering Arm	200111-			1	
1771	Nut Steering Wheel to Shaft		404810-	0–15000–	9	
1898	Stud, Steering Arm, 5/8"x3-5/8" Cone, with Rollers, Steering Worm			0-10000-	١.	
07205	Regring		404810-		1	
7250	Cup. Steering Worm Bearing, Front.	200111-	400000-	0 - 15000 -		
7253	Cup. Steering Worm Bearing					
07297	Cup, Lower, Spindle Bearing Cone, Lower, Spindle Bearing		404810-			
07350 07356	Cone, with Rollers, Steering Worm		101010			
71000	Rearing Rear	200111-	400000-	0 - 15000 -		
D <b>735</b> 8	Cone. with Rollers, Steering Worm	000111	400000-	0-15000-		
27400	Bearing, Front	$oxed{200111-200111-}$	400000-	0-15000- 0-15000-		
D7402 D7759	Cup, Steering Worm Bearing, Rear Alemite Zerk Fitting, Steering Spindle		10000			
21100	and Shaft. Alemite No. 1610	207345-	400000-	0-15000-		
07792	Oil Fitting, Steering Shaft, 1/8",	000111 005044				
	Bassick No. 1365	200111-207344				
	DRAWBAR					
C286	Swinging DrawbarSwinging Drawbar	200211-				
C644	Swinging Drawbar		400000-			
C790	Swinging Drawbar	l		0-15000-		
C1037	Drawbar (use with GP135 Lister)		400000-		- 1	
$C1065 \\ 1210$	Drawbar (use with G1135 Lister)	200211-				
1211	Cross Member for Swinging Drawbar	200211-		0-15000-		
1213	Spacer, Drawbar	200211-	400000-	0-15000-		
1682	Cross Member, Front Swinging Draw- bar	1	400000-			
2011	Drawhar		1:	0-15000-		
2013	Support Strap, Drawbar	1	1	0-15000-		
719R	Washer, Drawbar Cap Screws	200211-	400000-	0-15000-	l	
	AC580 PLOW SHIFTER			 		
.C582	Screw	200211-				
C583	Screw Guard	200211-				
1610R	Vertical Bevel Gear					
1611R 1612R	YokeBearing, R. H				.	
1613R	Bearing, L. H	200211-			.	
1616	Vertical Crank	200211-				
1617	Race, Vertical Crank Bearing, Vertical Crank, Lower	$\begin{array}{c ccccccccccccccccccccccccccccccccccc$				
C1618R C1619	Clamp, Vertical Crank Brace	200211-			.	
0403	Key, Bevel Gear	200211-				
	SEAT					
.C282	Seat Spring and Leaf	. 200211-	400000-404809		.	
C351	Clamp, Seat Spring with Trip Peda	1				
	Bracket			8 0-15000-	•	
C781	Seat Spring and Leaf	200211-	400679-404809	)		
C1177 C178 <b>5</b>	Clamp, Seat Spring Seat.		400000-404809			
2096	Clamp, Seat Spring and Trip Peda	.11				
	Support			0-15000-		
C218 <b>3</b>	Support, Seat, Lower		. 404810- 404810-			
			.   404010-	1		
C2184 C2185	Pin, Seat Pivot		. 404810-		.	

Part	NAME AND DESCRIPTION	Serial Number		
Number		General Purpose	Wide Tread	Orchard
	SEAT—Continued			
2187	Washer, Seat Spring, Centering		404910	
2188	Spacer, Seat Bolt		101010	
2189	Spring, Seat.		404810-	
2190	Nut, Seat Spring, Admisting		101010	
2191	Lyebolt, Seat Spring.		404910	
2192	Doit, Seat Pivot, Link		404910	
2193	Spacer, Seat Evebolt		404910	
2194	Link, Seat Pivot		104910	
2195	Busning, Seat Pivot Link		404010	
2307	Washer, Seat Pivot Link, Adjusting		404910	
827	wasner, on Seat Bolt			0-15000-
897	Stud, Seat Spring Clamp	200211-	400000	0-15000-
1796	Seat		101010	0 15000
1797	Clamp Nut, Seat		101010	0-15000-
				0 19000-
~-	_ SWING SEAT			
317	Bolt, Seat to Support		400000-	
C861	Bracket, Complete		400000	
826	Stud. Seat Bracket. 3/4"x3-1/2"		400000	
1974	Spacer, Seat Support		400000	
1975R	body, Seat Support		400000	
1976	Pivot, Seat		400000	
1977R	Laten, Seat, Adjusting		400000	
1978	Pivot Pin, Latch		400000-	
1979	Support. Seat (Channel)		400000-	
1 <b>9</b> 80 1981	Pin, Support		400000-	
	Bolt, Seat Spring		400000-	
1982R 1983	Washer, Seat Spring		400000-	
1983 1984R	Spring, Seat		400000	
1985	Plate, Swivel Seat		400000-	
1796	Spacer, Swivel Seat Bolt		400000-	
1797	Seat		400000-	
2296	Clamp Nut, Seat			
1230	Spring, Seat Adjusting Latch		400000-	
	PLATFORM			
C826	Platform, with Front Supports and			
	Side Angles			0-15000-
943	Cross Angle, Platform			
045	Platform, Rear			
46	Platform, Center	200111		
47	Platform, Right	200111-		
032	Platform, Left	200111		
177	Support, Platform, Front.	200211-		
827	Washer, Front and Rear Support			
10.10	Bolts.  Angle, Rear Support, R. H.  Angle, Rear Support, I. H.			0-15000-
040	Angle, Rear Support, R. H.			0-15000-
$041 \\ 042 \mathrm{R}$	Tingle, iveal bubbone, II. II.		1	0-15000-
042R 043R	Support, Flatiorni, R. H.			0-15000-
	Dubbott, I fattoriii. Iz. II.			0-15000-
$\begin{bmatrix} 045 \\ 046 \end{bmatrix}$	Support. Platform, Front	1		0-15000-
047	Blue Aligie. Flatiorm			0-15000-
176	Cross Angle, I lationin			0-15000-
177	Tiationin,		404810-	
178	Bracket, Platform.		404810-	
271	Brace, Platform.		404810-	
16	Stud, Platform Support.			
	Washer, Platform, R. H. and L. H.,		i	
R	to Support			0-15000-
R	Washer, Rear Support Angle. Washer, Platform to Support Politic			0-15000-
	Washer, Platform, to Support Bolts	•••••••		0-15000-
1	FENDERS			
	Citrus Grove Fender, R. H	200111-		
2242 2243	Citrus Grove Fender, L. H.		1	Į.
243 374	Citrus Grove Fender, L. H Fender, Complete, R. H	200111-		
243	Citrus Grove Fender, L. H	200111- 200111- 200111-		

	PACCELEGATION		Serial Number		Plat
Part Number	NAME AND DESCRIPTION	General Purpose	Wide Tread	Orchard	No
	FENDERS—Continued				
0.000			400000-		98
C603	Grand with Proce Pulloy	224100-			99
C738	Fender, Complete, L. H. Guard, with Brace, Pulley Guard, with Brace, Pulley Guard, with Brace, Pulley Guard, with Brace, Pulley Guard, with Brace, Pulley Guard, with Brace, Pulley Guard, with Brace, Pulley Guard, with Brace, Pulley Guard, with Brace, Pulley Guard, with Brace, Pulley Guard, with Brace, Pulley Guard, with Brace, Pulley Guard, with Brace, Pulley Guard, with Brace, Pulley Guard, with Brace, Pulley Guard, with Brace, Pulley Guard, with Brace, Pulley Guard, with Brace, Pulley Guard, with Brace, Pulley Guard, with Brace, Pulley Guard, with Brace, Pulley Guard, with Brace, Pulley Guard, with Brace, Pulley Guard, with Brace, Pulley Guard, with Brace, Pulley Guard, with Brace, Pulley Guard, with Brace, Pulley Guard, with Brace, Pulley Guard, with Brace, Pulley Guard, with Brace, Pulley Guard, with Brace, Pulley Guard, with Brace, Pulley Guard, with Brace, Pulley Guard, with Brace, Pulley Guard, with Brace, Pulley Guard, with Brace, Pulley Guard, with Brace, Pulley Guard, with Brace, Pulley Guard, with Brace, Pulley Guard, with Brace, Pulley Guard, with Brace, Pulley Guard, with Brace, Pulley Guard, with Brace, Pulley Guard, with Brace, Pulley Guard, with Brace, Pulley Guard, with Brace, Pulley Guard, with Brace, Pulley Guard, with Brace, Pulley Guard, with Brace, Pulley Guard, with Brace, Pulley Guard, with Brace, Pulley Guard, with Brace, Pulley Guard, with Brace, Pulley Guard, with Brace, Pulley Guard, with Brace, Pulley Guard, with Brace, Pulley Guard, with Brace, Pulley Guard, with Brace, Pulley Guard, with Brace, Pulley Guard, with Brace, Pulley Guard, with Brace, Pulley Guard, with Brace, Pulley Guard, with Brace, Pulley Guard, with Brace, Pulley Guard, with Brace, Pulley Guard, with Brace, Pulley Guard, with Brace, Pulley Guard, with Brace, Pulley Guard, with Brace, Pulley Guard, with Brace, Pulley Guard, with Brace, Pulley Guard, with Brace, Pulley Guard, with Brace, Pulley Guard, with Brace, Pulley Guard, with Brace, Pulley Guard, with Brace, Pulley Guard, with Brace, Pulley Guard, with Brace, P	200111-224099			99
C802	Citrus Grove Fender, R. H.	200111 224000		0-15000-	98
C810	Citrus Grove Fender, R. H.			0-15000-	98
C811	Citrus Grove Fender, L. H			0-15000-	98
C821	Fender, Complete, R. H			0-15000-	98
C822	Fender, Complete, L. H.			0-15000-	0
C827				0 15000	0.0
0021	Support			0-15000-	99
C828	Dust Shield, Front, R. H., with Support			0-15000-	9
3050	Dust Shield, Front, L. H., with Support				9
C850	Dust Snield, Front, L. II				
C873	Fender, Complete, R. H. (used with				9
	JD1212 Wheel)				_
C874	Fender, Complete, L. H. (used with				9
	JD1212 Wheel)				9
933	Brace, Fender, to Housing	200111-206023			9
052	Brace, Fender, L. H	200111-			-
1052	·Cross Brace, Fender	200111-224099			9
	Tie Rod, Fender	200111-224099			9
1054	Brace, Fender, to Housing				9
1252	Brace, Fender, to Housing		400000-		9
1648	Brace, Fender, Rear	000011 004000	400000		9
1 <b>69</b> 8	Brace, Citrus Grove Fender, R. H				9
1699	Brace, Citrus Grove Fender, R. H				ç
1831	Brace, Pulley Guard	200111-			0
1894	Garage Door Fonder Brace (1190)	1			
1094		1			1 :
1004	Side Support, Citrus Fender			0-15000-	6
1964	Side Support, Citius Fender			0-15000-	6
1965	Adjusting Strap, R. H			0-15000-	1
1966	Adjusting Strap, R. H				6
1967	Support, Citrus Fender			0-15000-0-15225	
2036	Cross Brace, Fender.				
2037	II Dolt Fondor Cross Brace	1	1	0-10000 0 10000	3
2050	Gunnart Dugt Shield Front R H		1	1 0-13000-	
2051	Support Dust Shield Front L. H.	1	1	1 0-10000	1
$\frac{2031}{2086}$	Drogo Fonder Support R. H. (Short	)		0 10000 0 10110	1 9
	Drago Fondor Support L. H. (Long	)I	1	. 0-10000 0 10110	
2087	Brace, R. H., Fender	/		. 0-15226-	1
2272	Brace, R. H., Fender			0-15226-	1
2273	Brace, L. H., Fender				1.
2276	Brace, Fender, Cross				1
705R	Washer, Fender Bolts	200111-			'
	MAGNETO		100000 10051		
C284	Wire, R. H., Spark Plug	$\left\{ egin{array}{ll} 200111-213037 \ 213538-214850 \end{array}  ight.$		8	
			402040-40480	9 0-15000-	
.C284	Wire, L. H., Spark Plug			8	- 1
.C285	Wire, L. H., Spark Plug	. \ \ \ \ \ \ \ \ \ \ \ \ \ \ \ \ \ \ \		0	
•		1 213538-214850	)		
C432	Magneto, with Spark Advance Stor	o]			
.0102	(replaced by AC1176, except a	s		_	
	shown)		404810-40510	9	
0441	Shaft, Governor, C1193, with Mag				ı
.C441	Shart, Governor, C1155, with Mag	200111-20946	2.		.
	neto Drive Flange, C363R		7 400719-40480	9 0-15000-	1
.C561	Wire, R. H., Spark Plug		400113 40400	0 10000	
		214851	400710 40909	9	
C562	Wire, L. H., Spark Plug	. 3213038-21353		<i>a</i>	
		1 (214851-22380)		0.15000	ł
.C600	Spark Plug	. 223803-	402040-	0-15000-	
C1032	Wire, R. H., Spark Plug		. 404810-		.
.01004	Note: Used on all Tractors equippe	d		1	
		-1			
<b>~</b>	with AC1177 Magneto.		404810-		.
C1033	Wire, L. H., Spark Plug		404010		
C1176	Magneto, Complete, with Spark Plu	g 000111	(400000-40480	0-15000-	
	Wires	200111-	405110	0 19000	
			1405110-		
		1	The second second		
C1180	Cable, with Safety Nipple, L. H	••		0 1 7000	,
C1180	Cable, with Safety Nipple, L. H Spark Plug (use with AC1176)	" 200111-	$\begin{cases} 400000-40480 \\ 405110- \end{cases}$	0-15000-	

Part	NAME AND DESCRIPTION	Serial Number			
Number		General Purpose	Wide Tread	Orchard	P
	MAGNETO—Continued				
C363R	Flange, Magneto Drive	209463-22822	0 400000-40455	7 0-15000-0-15172	2 3
C424	Plate, Magneto Timing	200111-	400000-	0-15000-0-15172	
C471	Clamp Ring, Magneto Timing Plate	200111-	400000-	0-15000-	
C1016	Bracket, Magneto	200111-	400000-40480	0 - 15000 -	
C1203	Arm, Magneto Control.	. 200211-	400000-40480	0-15000-	i
C1204 C1300	Stop, Magneto, Advance	. 200211-	400000-	0-15000-	]
C1600	Safety Nipple, Spark Plug Wire	. 200111-	400000-	0-15000-	1 1
C1603	Spark Plug.	200111-223802			
C1631	Bracket, Spark Plug Wire Clip, Spark Plug Wire	214851-223802	$2 \mid 400719 – 402039$	0	:
C1756	Porcelain, for C1600 Spark Plug	223803-	402040-404809	0-15000-	
C2057R	Flange, Magneto Drive	200111-223802 228221-			
C2304	Tube, Spark Plug Wire	220221-	404558-	0-15173-	]
C2305	Tube, Spark Plug Wire. Clamp, Spark Plug Wire Tube.		404810-		
C2306	Tube Plug	1	404810- 404810-		]
C2331	1 diceiani, Spark Flug (for C4 or 3 x	11 223403	402040-	0-15000-	1
C2381	Collar, Magneto Drive	200111-	400000-	0-15000-	1
C2435	Pin, Impulse Stop	200111-	400000-	0-15000-	$\begin{vmatrix} 1\\1 \end{vmatrix}$
D316	Washer, Magneto Bracket	200111_	400000-404809		1
D369	Wood Clamp, Spark Plug Wires	200111_	400000-404809		1
D403	Key, Magneto Drive Flange	228221_	404558-	0-15173-	li
D465	Gasket, Spark Plug	223803	409040	0-15000-	1
D1945	Dust Shield, Magneto Drive Flange.		404810-		ī
	AC432 MAGNETO PARTS				-
AC300	Brush Holder, with Brushes and				
	Springs	200111-200210			
$^{ m AC301}$	Drush Holder, with Brushes and	200111-200210		• • • • • • • • • • • • • • •	1
	Springs	200211-	400000-	0-15000-	4
AC305	Impulse Starter, Complete	200111-	400000-	0-15000-	1
AC306	Impulse Drive Member with Pawls		±00000-	0-10000-	1
	fits Armature Shaft	200111-	400000-	0-15000-	10
C1054	Armature, Complete	200111-	400000-	0-15000-	1
C1302 C1303	Spark, Advance, Stop Screw	200111-	400000-	0-15000-	1
71303	Spark, Advance, Stop Screw, Lock				_
C1303	Washer	200111-	400000-	0-15000-	10
21303	End Cap Cover Screw Lock Washer. Brush Holder Screw Lock Washer.	200111-	400000-	0-15000-	10
1304	End Cap Machine Screw	200111-200210			1
21305	Adjustment Hole Screw Plug	200111-	400000-	0-15000-	10
21306	End Cap	$200111-\ 200111-$	400000-	0-15000-	10
1307	Dust Washer, End Cap, Cork.	200111-	400000-	0-15000-	10
1308	Gasket, End Cap	200111-	400000-	0-15000-	10
1309	Reduction Gear Holder and Inter-	200111	400000-	0-15000-	10
	mediate Gears	200111-	400000-	0-15000-	1.
1311	Snap Ring, Driving Gear	200111-	400000-	0-15000-	10
1312	Gear, with Wood Washer, Driving	200111-	400000-	0-15000-	$\frac{10}{10}$
1313	Key, Driving Gear	200111-	400000-	0-15000-	10
1314	Inrust Washer and Retainer Driv-		200000	0 10000	10
11015	ing Gear	200111-	400000-	0-15000-	10
1315	Cam noider	200111-	400000-	0-15000-	10
1316	Cam, Gear	200111-	400000-	0-15000-	10
$1317 \\ 1318$	Brush and Spring, Round	200111-	400000-	0-15000-	10
1319	Screw, Brush Holder	200111-200210	400000-	0-15000-	10
1320	Brush Holder Screw.	200211-	400000-	0-15000-	10
1321	Brush Holder Screw Lock Washer	200211-	400000-	0-15000-	10
1322	Collector Brushes	200111-	400000-	0-15000-	10
1324	Collector Brush Spring Collector Brush Spring Screw Lock	200111-	400000-	0-15000-	10
	Washer	200111-	400000	0.15000	
1325	Brush Holder Gasket	200111-	400000-		10
1326	Screw, End Cover	200111-	400000- 400000-		10
1327	Impulse End Cover	200111-			10
1328	Impulse End Cover Felt Washer	200111-	400000-		10
1329	Impulse End Cover Cage Washer	200111-			10
1330	Armature Shaft Nut Lock Wire	200111-			10
1331	Armature Shaft Nut	200111-			$\frac{10}{10}$
1332	Impulse Cam Member, fits Drive		10000	0_19000_	10
	Collar	200111-		1	

-	NAME AND DESCRIPTION		Serial Number		— Pla
Part Number	NAME AND DESCRIPTION	General Purpose	Wide Tread	Orchard	No
	AC432 MAGNETO PARTS				
	-Continued		40000	0 15000	
1333	Impulse Spring	200111-	400000-	0-15000-	10
1334	Impulse Drive Member Pawl	200111-	400000-	0-15000-	10
1335	Impulse Drive Member Woodruff			0 15000	
1000	Key	200111-	400000-	0-15000-	10
1336	Impulse Stop Screw	200111-	400000-	0-15000-	10
1337	Snap Ring, Collector Ring Lock	200111-	400000-	0-15000-	1
1338	Collector Ring	200111-	400000-	0-15000-	1
1339	Collector Brush Spring Screw	200111-	400000-	0-15000-	1
1341	Breaker Arm with Pivot	200111-	400000-	0-15000-	1
1342	Support, Stationary Contact	200111-	400000-	0-15000-	1
1343	Lock Screw, Stationary Contact Sup-				1
1949	port	200111-	400000-	0-15000-	1
1944	Lock Washer, Stationary Contact				
1344	Support Lock Screw	200111-	400000-	0 - 15000 -	1
1045	Insulator, Stationary Contact Sup-				
1345	mont Stationary Contact Sup	200111-	400000-	0-15000-	1
1046	Screw, with Bushing and Washer,		10000		
1346	Stationary Contact Support	200111-	400000-	0-15000-	1
10.15	Stationary Contact Support		400000-	0-15000-	1
1347	Pin and Washer, Fulcrum		400000-	0-15000-	
1348	Post, Breaker Bar Actuating Spring		400000-	0-15000-	
1349	Screw, Condenser	200111-		0-15000-	
1350	Lock Washer, Condenser Screw		400000-	0-15000	-
1350	Lock Washer, Stationary Contact	000111	100000	0-15000-	
	Primary Screw	200111-	400000-	0-15000-	
1351	Screw, Stationary Contact, Primary	200111-	400000-	0-15000-	
1352	Insulator, Stationary Contact, Pri-	-		0.15000	١.
100=	mary Screw		400000-	0-15000-	
1353	Condenser		400000-	0-15000-	
$1355 \\ 1355$	Thrust Washer, Driving End	200111	400000-	0-15000-	- 1
	Thrust Washer, Armature Driver		-		
1356	End		400000-	0-15000-	
			400000-	0-15000-	
1357	Frame, with Washer and Outer Race		400000-	0-15000-	1
1358	Frame Rollers with Cage		400000-	0-15000-	
1359	Retainer (for C1358)	200111-	400000-	0-15000-	
1360	Magnet	200111-		0-15000-	
1361	Pin, Magnet	200111-	400000-	0-15000-	1
1362	Impulse, Pawl Rivet	200111-	400000-		1
1363	Impulse, End Cover Screw	200111-	400000-	0-15000-	
1365	Adjustment Hole Screw Plug Gasker	t  200111-	400000-	0-15000-	
1366	Contact Screw with Contact Point.	200111-	400000-	0-15000-	
	Retainer, Timing Lever Cork Washe	r 200111-	400000-	0-15000-	
1367	Brass Shim, Armature End Plate		400000-	0-15000-	-
1368	Balls, Cam and Back Gear Bal			1	
1369			400000-	0-15000-	
74 = 0.0	Bearing		100000		
21796	Wood Bushing, Intermediate Gea		400000-	0-15000-	
	Retainer		400000		
1797	Retainer, Intermediate Gear Wood		400000-	0-15000-	
	Bushing	200111-		0-15000-	
1798	Snap Ring, Intermediate Gear Shaf	t 200111-	400000-	0-15000-	
C1866	Spring, Breaker Bar, Retaining	.  200111	400000-	0-15000-	
1867	Rivet, Breaker Bar, Retaining	200111-	400000-	0-10000-	
1868	Bushing Breaker Bar, Retaining		400000	0-15000-	
	Spring Spacing	. 200111-	400000-		
1897	Bushing, Ground Brush	.  200111-	400000-	0-15000-	
1898	Thrust Washer, Roller Bearing	200111-	400000-	0-15000-	
1899	Holder, Intermediate Gear		400000-	0-15000-	1
1991	Wood Washer, Driving Gear		400000-	0-15000-	1
	Outer Race, Armature Bearing	200111-	400000-	0-15000-	-
C1992	Terminal, Armature, Cupped Coppe	r 200111-	400000-	0-15000-	
C1993	Wesher Armeture Cupped Coppe		400000-	0-15000-	
21994	Washer, Armature, Cupped	200111	400000-	0-15000-	
C1995	Brush Pin, Ground	200111-		0-15000-	
C1996	Lock Washer, Breaker Lever Fulcrur	n 200111-	400000-	0-15000-	-
C1997	Bushing, Stationary Contact Suppor	t  200111	400000-	0-19000-	
C1998	Screw Washer, Stationary Contac	:t	100000	0 15000	1
	Support	. 200111-	400000-	0-15000-	1
C1999	Support	e ·		0.45000	
/ 1000	Gear Holder	200111-	400000-	0-15000-	

Part	NAME AND DESCRIPTION		Serial Number		
Number		General Purpose	Wide Tread	Orchard	Pla No
	AC432 MAGNETO PARTS —Continued			and house and house and house and house and house and house and house and house and house and house and house and house and house and house and house and house and house and house and house and house and house and house and house and house and house and house and house and house and house and house and house and house and house and house and house and house and house and house and house and house and house and house and house and house and house and house and house and house and house and house and house and house and house and house and house and house and house and house and house and house and house and house and house and house and house and house and house and house and house and house and house and house and house and house and house and house and house and house and house and house and house and house and house and house and house and house and house and house and house and house and house and house and house and house and house and house and house and house and house and house and house and house and house and house and house and house and house and house and house and house and house and house and house and house and house and house and house and house and house and house and house and house and house and house and house and house and house and house and house and house and house and house and house and house and house and house and house and house and house and house and house and house and house and house and house and house and house and house and house and house and house and house and house and house and house and house and house and house and house and house and house and house and house and house and house and house and house and house and house and house and house and house and house and house and house and house and house and house and house and house and house and house and house and house and house and house and house and house and house and house and house and house and house and house and house and house and house and house and house and house and house and house and house and house and ho	
C2218	Bracket, Magneto		404810-		
C2380 C2395	Gear, Intermediate		400000-	0-15000-	10
C2396	Race, Intermediate Gear Side	$oxed{200111-200111-200111-}$	$ullet 400000-\ 400000-$	0-15000-	1
C2397	Spacer, Intermediate Gear Bearing	200111_	400000-	$egin{array}{c} 0-15000-\ 0-15000- \end{array}$	10
C2398 C2436	Snap Ring, Intermediate Gear Bearing Plate, Rotor, Insulating		400000-	0-15000-	1
C2437	Safety Spark Gap	$egin{array}{cccccccccccccccccccccccccccccccccccc$	400000- 400000-	$egin{array}{c} 0-15000-\ 0-15000- \end{array}$	1
D395	Magneto Seal	200111-	400000-	0-15000-	10
1 400	AC1176 MAGNETO PARTS		(100000 101000		
A692	Insulating Strip, Distributor Bearing	200111-	$ig egin{array}{c} \{400000-404809\ 405110- ig  \end{array}$	0-15000-	10
A693	Top Cover, Frame	200111-	$egin{cases} 400000-404809 \ 405110- \end{cases}$	0-15000-	10
A694	Gasket, Frame, Top Cover	200111-	$egin{cases} 400000-404809 \ 405110- \end{cases}$	0-15000-	10
A695	Gasket, Brush Holder	200111-	$\left.iggreen 400000-404809 top 405110-  ight.$	0-15000-	10
A698	Nut, Primary Lead	200111-	$\left. egin{array}{l} 400000-404809 \ 405110- \end{array} \right.$	0-15000-	10
A698	Nut, Stationary Contact Screw	200111-	$\left[egin{array}{c} 400000-404809 \ 405110- \end{array} ight]$	0 - 15000 -	10
A700	Snap Ring, Distributor Shaft	200111-	$\left\{egin{array}{l} 400000-404809 \ 405110- \end{array} ight.$	0-15000-	10
A701	Clamp Screw, Bridge	200111-	$\left[egin{array}{c} 400000-404809 \ 405110- \end{array} ight]$	0-15000-	10
A702	Cork Washer, Distributor Bearing, Oil Seal	200111-	\$\begin{cases} \ 400000-404809 \\ 405110- \end{cases}\$	0-15000-	10
A702	Cork Washer, Rotor Shaft	200111	\$\frac{400000-404809}{405110-}\$	0-15000-	10
A703	Retainer, Distributor Bearing, Oil Seal Washer	200111-	$\left\{ egin{array}{ll} 400000-404809 \ 405110- \end{array}  ight.$	0-15000-	10
1704	Washer, Distributor Bearing, Flat	200111-	$\left. egin{array}{l} 400000-404809 \ 405110- \end{array} \right $	0-15000-	10
1705	Screw, Breaker Bar Clip	200111-	$\left. \begin{array}{c} 400000-404809 \\ 405110- \end{array} \right $	0-15000-	10
706	Snap Ring, Distributor Cup	200111-	$\left. \begin{array}{c} 400000-404809 \\ 405110- \end{array} \right $	0-15000-	100
707	Spacer, Distributor Bearing Cup	200111-	$\left\{ egin{array}{l} 400000-404809 \ 405110- \end{array} \right.$	0-15000-	100
708	Lock Nut, Stationary Contact Screw and Point	200111-	\[ \begin{pmatrix} 400000-404809 \\ 405110- \end{pmatrix} \]	0-15000-	100
709	Screw, Stationary Contact Support.	200111-	\\\\\\\\\\\\\\\\\\\\\\\\\\\\\\\\\\\\\\	0-15000-	100
710	Support, Stationary Contact	200111-	\\\\\\\\\\\\\\\\\\\\\\\\\\\\\\\\\\\\\\	0-15000-	100
712	Insulator, Stationary Contact Support	200111-	\\\\\\\\\\\\\\\\\\\\\\\\\\\\\\\\\\\\\\	0-15000-	100
715	Pin, Breaker Bar Fulcrum	200111-	\\\\\\\\\\\\\\\\\\\\\\\\\\\\\\\\\\\\\\	0-15000-	100
716	Insulating Strip, Rotor Bearing	200111-	100000_404800	0-15000-	100
717	Insulating Washer, Rotor Bearing	200111-	400000-404800	0-15000-	100
718	Terminal, Primary Lead Wire	200111-	400000 404800	0-15000-	100
721	Cup Washer, Oil Seal	200111-	(400000_404800	0-15000-	100
722	Rotor Gear	200111-	400000_404800	0-15000-	100
766	Lock Washer, Breaker Bar Clip Screw	200111-	400000 404800	0-15000-	100

D	NAME AND DESCRIPTION		Serial Number		Pla
Part Number	NAME AND DESCRIPTION	General Purpose	Wide Tread	Orchard	No
	AC1176 MAGNETO PARTS —Continued			•	
766	Lock Washer, Stationary Contact Support Screw	200111-	\[ \begin{cases} \ 400000-404809 \\ 405110- \end{cases} \]	0-15000-	10
<b>1</b> 766	Lock Washer, Primary Lead Nut	200111-	\[ \begin{cases} 400000-404809 \\ 405110- \end{cases} \]	0-15000-	10
<b>1</b> 766	Lock Washer, Distributor Rotor Screw	200111-	$ig  egin{pmatrix} 400000-404809 \ 405110- \end{matrix}$	0 - 15000 -	10
<b>A</b> 766	Lock Washer, Condenser Screw	200111-	$ig  egin{array}{c} 400000-404809 \ 405110- \ \end{matrix}$	0-15000-	10
A766	Lock Washer, Rotor, Insulating Plate Screw	200111-	$\begin{bmatrix} 400000 - 404809 \\ 405110 - \end{bmatrix}$	0-15000-	1
A767	Lock Washer, Frame Cover Screws	200111-	\[ \begin{cases} 400000-404809 \\ 405110- \end{cases} \]	0-15000-	1
A767	Lock Washer, Brush Holder Screws.	200111-	$\left\{egin{array}{l} 400000-404809 \ 405110- \end{array} ight.$	0-15000-	1
A768	Lock Washer, Bridge Clamp Screws.	200111-	$\left\{egin{array}{l} 400000-404809 \ 405110- \end{array} ight.$	0-15000-	1
A768	Lock Washer, End Cap Screws	200111-	$\left  \begin{array}{c} 400000-404809 \\ 405110- \end{array} \right $	0-15000-	1
1769	Screws, End Cap	200111-	$\left\{egin{array}{l} 400000-404809 \ 405110- \end{array} ight.$	0-15000-	1
<b>A</b> 770	Gasket, End Cap	200111-	\$\begin{cases} 400000-404809 \\ 405110- \end{cases}\$	0-15000-	1
<b>A</b> 894	Pin, Rotor Gear	200111-	\\\\\\\\\\\\\\\\\\\\\\\\\\\\\\\\\\\\\\	0-15000-	1
1046	Rivet, Impulse Pawl	200111-	\\ \delta  \delta  \delta  \delta  \delta  \delta  \delta  \delta  \delta  \delta  \delta  \delta  \delta  \delta  \delta  \delta  \delta  \delta  \delta  \delta  \delta  \delta  \delta  \delta  \delta  \delta  \delta  \delta  \delta  \delta  \delta  \delta  \delta  \delta  \delta  \delta  \delta  \delta  \delta  \delta  \delta  \delta  \delta  \delta  \delta  \delta  \delta  \delta  \delta  \delta  \delta  \delta  \delta  \delta  \delta  \delta  \delta  \delta  \delta  \delta  \delta  \delta  \delta  \delta  \delta  \delta  \delta  \delta  \delta  \delta  \delta  \delta  \delta  \delta  \delta  \delta  \delta  \delta  \delta  \delta  \delta  \delta  \delta  \delta  \delta  \delta  \delta  \delta  \delta  \delta  \delta  \delta  \delta  \delta  \delta  \delta  \delta   \delta   \delta   \delta	0-15000-	] 1
1102	Rivet, Stationary Contact Support.	200111-	\\\\\\\\\\\\\\\\\\\\\\\\\\\\\\\\\\\\\\	0-15000-	
<b>A</b> 1103	Insulator, Stationary Contact Support	200111-	\\\\\\\\\\\\\\\\\\\\\\\\\\\\\\\\\\\\\\	0-15000-	
A1104	Insulator, Stationary Contact Support Screw	200111-	\\\\\\\\\\\\\\\\\\\\\\\\\\\\\\\\\\\\\\	0-15000-	]
AA414	Brush Holder with Screws	200111-	\[ \frac{400000-404809}{405110-} \]	0-15000-	]
AA415	Brush with Spring, Distributor	200111-	\\\\\\\\\\\\\\\\\\\\\\\\\\\\\\\\\\\\\\	0-15000-	
AA415	Brush with Spring, Collector	200111-	\\\\\\\\\\\\\\\\\\\\\\\\\\\\\\\\\\\\\\	0-15000-	
AA416	Bridge Clamp with Rivet	200111-	\\\\\\\\\\\\\\\\\\\\\\\\\\\\\\\\\\\\\\	0-15000-	
AA417	Coil, Complete	200111-	$\left\{ \begin{array}{l} 400000-404809 \\ 405110- \end{array} \right.$	0-15000-	.   :
AA418	Breaker Bar, Complete, with Contact Point	200111-	{400000-404809 405110-	0-15000-	
AA419	Bearing, Distributor	200111-	$\left\{egin{array}{l} \{400000-404809\ 405110- \end{array} ight.$	0-15000-	
AA419	Bearing, Rotor Shaft	200111-	$ig  egin{pmatrix} 400000-404809 \ 405110- \end{matrix}$	0-15000-	
AA421	Rotor, Distributor	200111-	\\\\\\\\\\\\\\\\\\\\\\\\\\\\\\\\\\\\\\	0-13000	
AA422	Shaft with Gear, Distributor	200111-	\begin{cases} \delta00000-404809 \\ 405110- \end{cases}	0-15000-	
AA423	Screw with Point and Nut, Station ary Contact		\[ \\ \{400000-40480} \\ \{405110-} \]	0-13000	
AA424	End Cap, Complete	. 200111-	\\\\\\\\\\\\\\\\\\\\\\\\\\\\\\\\\\\\\\	0-10000	
AA425	Condenser with Lead Wire	. 200111-	\\\\\\\\\\\\\\\\\\\\\\\\\\\\\\\\\\\\\\	9 0-15000-	
<b>AA42</b> 8	Lead Wire with Terminals, Primary	200111-	\\\\\\\\\\\\\\\\\\\\\\\\\\\\\\\\\\\\\\	9 0-15000-	
AA429	Impulse Drive Member with Pawl.	200111-	\\\\\\\\\\\\\\\\\\\\\\\\\\\\\\\\\\\\\\	9   0-15000-	

Part	NAME AND DESCRIPTION		Serial Number		
Number		General Purpose	Wide Tread	Orchard	- Plat No.
	AC1176 MAGNETO PARTS-				
AC1178	Rotor, with Gear	200111-	{400000-404809	0-15000-	10
AC1179	Frame with Lead Wire		\\\\\\\\\\\\\\\\\\\\\\\\\\\\\\\\\\\\\\	1	10
B507	Screws, Frame Cover		\\\\\\\\\\\\\\\\\\\\\\\\\\\\\\\\\\\\\\	0-15000-	10
B510	Screw, Brush Holder		\\\\\\\\\\\\\\\\\\\\\\\\\\\\\\\\\\\\\\	0-15000-	10
B514			\\\\\\\\\\\\\\\\\\\\\\\\\\\\\\\\\\\\\\	0-15000-	100
	Screws, Condenser		\405110-	0-15000-	100
B514	Screws, Rotor, Insulating Plate	200111-	$ \begin{array}{c} \{400000 - 404809 \\ 405110 - \end{array} $	0-15000-	100
B515	Cork, Frame, Oil Seal	200111-	$\begin{array}{c} \{400000-404809 \\ \{405110-\end{array}$	0-15000-	100
B518	Oil Wick Holder	200111-	$\begin{cases} 400000-404809 \\ 405110- \end{cases}$	0-15000-	100
B519	Felt, Cam Oil Wick	200111-	\\\\\\\\\\\\\\\\\\\\\\\\\\\\\\\\\\\\\\	0-15000-	100
B520	Lock Washer, Cam Oil Wick Holder	200111-	\$400000-404809 \$405110-	0-15000-	100
C1327	Washer, Impulse Cup	200111-	3400000-404809	0-15000-	100
C1328	Felt Washer, Impulse	200111-	$ig \ 1405110-\ 1400000-404809$	0-15000-	
C1329	Flat Washer, Impulse	200111-	$ig  egin{array}{c} 405110- \ 400000-404809 \ \end{matrix}$		100
C1330	Lock Wire, Impulse Nut	200111-	1405110 - 400000 - 404809	0-15000-	100
C1331	Nut, Impulse Coupling		$\begin{pmatrix} 405110 - \\ 400000 - 404809 \end{pmatrix}$	0-15000-	100
C1332		200111-	405110- 400000-404809	0-15000-	100
C1333	Shell, Impulse Coupling	200111-	405110-	0-15000-	100
	Spring, Impulse Coupling	200111-	\[ \begin{aligned} \ 400000 - 404809 \\ 405110 - \\ \end{aligned} \]	0 - 15000 -	100
C1334	Pawl, Impulse Coupling	200111-	$egin{array}{c} \{400000-404809 \ 405110- \ \end{array}$	0 - 15000 -	100
C1335	Key, Impulse Coupling	200111-	$\left  egin{array}{c} 400000 - 404809 \ 405110 - \end{array} \right $	0-15000-	100
C1363	Screw, Impulse Drive	200111-	$\left  \begin{array}{c} 400000 - 404809 \\ 405110 - \end{array} \right $	0-15000-	100
C2435	Stop Pin, Impulse	200111-	\$\frac{400000-404809}{405110-}\$	0-15000-	100
22436	Plate, Rotor, Insulating	200111-	\$\frac{1}{400000-404809}\$	0-15000-	100
2437	Safety Spark Gap	200111-	$\left. egin{array}{l} 405110- \\ 400000-404809 \end{array} \right $	0-15000-	100
	AC174 CARBURETOR		\405110-	0-13000-	100
C174 C857	Carburetor, Complete	200111 - 223802	400000-402039		102
1117	in Envelope (sold only as AC857) Spring, Throttle, Stop	200111-223802	400000-402039		
1118	Disk, Throttle	$\begin{array}{c} 200111 - 223802 \\ 200111 - 223802 \end{array}$	400000-402039 400000-402039		$\begin{array}{c c} 102 \\ 102 \end{array}$
$1119 \\ 1120$	Gasket, Strainer, Cage. Screw, Float Lever.	200111 - 223802	400000-402039		102
1121	Washer, Float Lever Screw	$\begin{array}{c} 200111 - 223802 \\ 200111 - 223802 \end{array}$			102
$1122 \\ 1123$	Float, Cork	200111 - 223802			$\begin{array}{c} 102 \\ 102 \end{array}$
1125	Float, Lever	200111-223802	400000-402039		102
1126	Screen, Strainer, Cage	$\substack{200111-223802\\200111-223802}$	400000-402039		102
1127	Nut, Strainer, Cage	200111 - 223802	400000-402039 .		$\begin{array}{c} 102 \\ 102 \end{array}$
$1128 \\ 1129$	Control, Fuel	200111 - 223802	400000-402039		$\begin{array}{c} 102 \\ 102 \end{array}$
1129	Cover, Fuel Bowl Screw, Idle Speed, Adjusting	200111 - 223802	400000-402039		$102 \\ 102$
1131	Disk, Choker	$\substack{200111 - 223802 \\ 200111 - 223802}$			102
1132	Staple, Choker and Throttle Disk	200111 - 223802	400000-402039		$\begin{array}{c} 102 \\ 102 \end{array}$
1133 1134	Bushing, Throttle, Bearing	200111 - 223802	400000-402039		102 $102$
1101	Cage, Strainer	200111 - 223802			102

<b>.</b>	Serial Number				
Part Number	NAME AND DESCRIPTION	General Purpose	Wide Tread	Orchard	Plate No.
	AC174 CARBURETOR-				
	Continued				
C1135	Screw, Throttle, Shaft Pin	200111-223802			102
21136	Screw, Fuel Bowl	200111-223802			$\frac{102}{102}$
21137	Spring, Needle Valve	$\begin{array}{c} 200111 - 223802 \\ 200111 - 223802 \end{array}$			102
C1138 C1139	Plug 3/16" Welsh	200111-223802	400000-402039		102
C1140	Plug, 5/16", Welsh	200111-223802	400000-402039		102
C1144	washer, Choker, Friction Screw,				100
~	Large	200111-223802			102
C1145 C1146	Screw, Choker, Lever, Friction Washer, Choker, Friction Screw,	200111-223802	400000-402039		102
01140	Small	200111-223802	400000-402039		102
C1148	Spacer, Choker, Friction Screw	200111-223802			102
C1149	Spring, Choker, Lever, Friction	200111-223802			102
C1150	Throttle Shaft with Lever	$oxed{200111-223802} \ 200111-223803$			102
C1151 C1152	Air Choker Lever and Shaft Float Valve	200111-223803			102
C1152	Screw, Load, Adjusting	200111-223802			102
C1154	Screw, Idle, Adjusting	200111-223802			102
C1155	Body Casting	200111-223802			
C1574	Lock Washer, Bowl Cover Screw	200111-223802 200111-223802			102
321R S1121	Gasket, Carburetor to Manifold	200111-223802			102
51121	Cock, Diam	200111 220002	100000 102000		
	AC610 CARBURETOR				
AC610	Carburetor, Complete (replaces	222222	100010 101000	0.15000	102
COFOO	AC725)	223803- 229363-	402040-404809	$0-15000-\ 0-15427-$	102
C2500 C2501	Valve and Seat, Float		402040-	0-15000-	10
C2502	Shaft, Throttle	229363-	404810-	0-15427-	10
C2503	Body and Bushing, Complete	223803-	402040-	0-15000-	102
C2504	Bushing, Throttle Shaft (Upper)	229363- 229363-	404810- 404810-	$\begin{array}{c c} 0-15427- \\ 0-15427- \end{array}$	102
C2505 C2506	Bushing, Throttle Shaft (Lower) Throttle Lever	229303-	402040-	0-10421-	102
C2508	Bowl and Float	229363-	404810-	0-15427-	10
D392	Bushing, Fuel Line to Carburetor	223803-	402040-404809		10
18-0	Throttle Stop Spring	223803-	402040-404809		103
P348	Air Valve Choker Disk		$oxed{402040-404809} \ 402040-404809$		10
321R S1121	Gasket, Carburetor to Manifold		402040-404809		10
SI-18	Choker Disk Screws		402040-404809		10
$\tilde{4}W$	Float Screw and Washer	223803-	402040-404809	0-15000-	102
10W	Clamp Screw, Throttle Lever, Ad-		100010 101000	0 15000	10
1737	justing	. 223803-	402040-404809	0-15000-	10.
17W	Throttle Lever and Bushing Retainer		402040-404809	0-15000-	10
41W	Friction Balls		402040-404809		10
45W	Plug Screw for Drilled Holes	223803-	402040-404809		10
46W	Retaining Nut, Bowl	223803-	402040-404809		10
57W	Friction Ball Spring	223803- 223803-	402040-404809 402040-404809		10
63W 64W	Lock Washers, Choker Disk Screw Bowl Nut Gasket		402040-404809		10
65W	Nozzle, Retaining Spring	223803-	402040-404809		10
67W	Stop Pin, Throttle Lever	223803-	402040-404809	0-15000-	10
68W	Friction Spring, Choke Lever		402040-404809		10
69W	Cork Float with Washer		402040-404809 402040-404809		$\begin{vmatrix} 10 \\ 10 \end{vmatrix}$
$70\mathrm{W} \\ 71\mathrm{W}$	Disk Screws, Throttle		402040-40480		10
72W	Choke Lever Friction Spring Washe	r 223803-	402040-40480	9 0-15000-	10
73W	Seat Gasket, Float Valve	223803-	402040-40480		10
74W	Friction Washer, Choke		402040-40480		10
75W	Lever, Float		402040-404809 402040-404809		10
76W 77W	Disk, Throttle		402040-40480		10
78W	Gasket, Bowl		402040-40480		10
79W	Pipe Plug, Hex. Head	. 223803-	402040-40480	9 0-15000-	10
80W	Pipe Plug. Headless	. 223803-	402040-40480		10
$81 \mathrm{W}$	Lock Washer (Throttle Disk Screws	)  223803-	402040-40480	9  0-15000-	10

Part	NAME AND DESCRIPTION		Serial Number		Plat
Number		General Purpose	Wide Tread	Orchard	No.
09 <b>W</b> 7	AC610 CARBURETOR— Continued	22222			
83W 85W	Drill Plug (7/32", 32)	$223803-\ 223803-$	$402040 - 404809 \ 402040 - 404809$	$0-15000-\ 0-15000-$	102
90W	Pivot Pin, Float	223803-	402040-404809	0-15000-	$\begin{vmatrix} 102 \\ 102 \end{vmatrix}$
91W	Bearing Screws, Float	223803-	402040-404809	0 - 15000 -	102
92W 93W	Shaft, Throttle	$223803 – 229362 \\ 223803 –$	402040-404809	0-15000-0-15426	
94W	Friction Screw, Choker	223803- 223803-	$402040 - 404809 \ 402040 - 404809$	$0-15000-\ 0-15000-$	102
95W	Nozzle	223803-	402040-404809	0-15000-	10
96W 97W	Shaft Bushing, Throttle	223803-229362	402040-404809	0-15000-0-15426	
X2458	Load Needle	$223803-\ 223803-$	$402040 - 404809 \ 402040 - 404809$	$0-15000-\ 0-15000-$	10
X2460	Choker, Lever and Shaft	223803-	402040-404809	0-15000-	10
X2461	Idle Needle	223803-	402040-404809	0-15000-	10
$egin{array}{c} X2462 \ X2487 \end{array}$	Strainer, Complete Lever and Bushing, Throttle	223803- 223803-229362	402040-404809	0-15000-	10:
212101		223803-229362	402040-404809	0-15000-0-15426	10:
AC725	AC725 CARBURETOR Carburetor, Complete (replaced by AC610)				
C1117 C1119	Spring, Throttle Stop	223803-		0-15000-	102
C1119 C1120	Gasket, Strainer, Cage	223803 223803		$0-15000-\ 0-15000-$	$\frac{102}{102}$
C1121	Washer, Float Lever Screw	223803-		0-15000-	102
C1125	Pivot, Float Lever	223803-		0 - 15000 -	102
C1126 C1127	Screen, Strainer, Cage	$223803-\ 223803-$		0-15000-	102
C1130	Screw, Idle Speed, Adjusting	223803- 223803-		$0-15000-\ 0-15000-$	$\frac{102}{102}$
C1131	Disk, Choker	223803-		0-15000-	102
C1132 C1134	Staple, Choker and Throttle Disk	223803-		0-15000-	102
C1134 C1136	Cage, StrainerScrew, Fuel Bowl	223803 - 223803 -		0-15000-0-15000-	$\frac{102}{102}$
C1137	Spring, Needle Valve	223803-		0-15000-	$\frac{102}{102}$
C1138 C1139	Plug, 5/16", Welsh	223803		0-15000-	102
C1144	Plug, 3/16", Welsh	223803-		0-15000-	102
C1145	Large	223803-		0-15000-	102
C1145	Screw, Choker, Lever Friction Washer, Choker, Friction Screw,	223803-	• • • • • • • • • • • • • • • • • • • •	0-15000-	102
C1148	SmallSpacer, Choker, Friction Screw	$223803-\ 223803-$		0-15000-	102
C1149	Spring, Choker, Lever Friction			$0-15000-\ 0-15000-$	$\frac{102}{102}$
C1152	Float, Valve	223803-		0-15000-	102
C1574 C1841	Lock Washer, Bowl Cover Screw			0-15000-	102
C1842	Body, Casting			$0-15000-\ 0-15000-$	$\frac{102}{102}$
C1843	Bowl, Fuel			0-15000-	102
C1844 C1845	Throttle, Shaft and Stop			0-15000-	102
C1846	Disk, Throttle			$0-15000-\ 0-15000-$	102
C1847	Air Choker Shaft and Lever	000000		0-15000-	$\frac{102}{102}$
C1848	Screw, Idle, Adjusting	223803-		0-15000-	102
C1849 C1850	Screw, Load, Adjusting			0-15000-	102
C1852	Needle Valve			$0-15000-\ 0-15000-$	$\frac{102}{102}$
C1853	Spring, Needle Valve	223803-		0-15000-	102
C1854 C1855	Gasket, Fuel Bowl	223803-		0-15000-	102
C1856	Bushing, Throttle, Bearing			$0-15000-\ 0-15000-$	$\frac{102}{102}$
C1857	Bleed Screw (No. 46) in Body Cast-			0 10000-	104
C1858	ing, in Fuel Control			0-15000-	102
C1859	Bleed Screw (No. 53) in Body Casting Bleed Screw (No. 52) in Fuel Control			$0-15000-\ 0-15000-$	$\frac{102}{102}$
C1861	Fuel Orifice, in Fuel Control	223803-		0-15000-	102
1862	By-Pass Plug, 1/4", Welsh	223803-		0-15000-	102
C1863	Plug, Balance Tube, 3/8", Welsh Plug, Dust Cover, 7/16", Welsh	000000		$0-15000-\ 0-15000-$	$\frac{102}{102}$
C1864	Plilo Diigt Cover 7/16" Wolch				

D- 1	NAME AND DESCRIPTION	Serial Number			PI
Part Number	NAME AND DESCRIPTION	General Purpose	Wide Tread	Orchard	N
	ACTOS CARRIDETOR				
	AC725 CARBURETOR— Continued				
2000	Bushing, Fuel Line to Carburetor	223803-		0-15000-	1
)392	Gasket, Carburetor to Manifold	223803-		0-15000-	1
21R		223803-		0-15000-	lî
1121	Cock, Drain	220000-		0-10000-	1
	AC999 CARBURETOR				
C999	Carburetor, Complete		404810-		1
2501	Valve and Seat. Float	1	404810-		1
2502	Shaft, Throttle		404810-		1
2503	Rody and Bushing		404810-		1
2504	Bushing, Throttle Shaft (Upper)	<b>.</b>	404810-		
2505	Bushing, Throttle Shaft (Lower)		404810-		
2506	Throttle Lever		404810-		
392	Bushing, Fuel Line to Carburetor		404810-		
3-0	Spring, Throttle, Stop		404810-		
348	Disk. Air Valve Choker	1	404810-		
70R	Attaching Screw		404810-		
722R	Lock Washer, Attaching Screw		404810-		1 .
1121	Drain Cock		404810-		
[-18	Screw, Choker, Disk				
W	Float Screw and Washer		404810-		1
$\mathbf{W}$	Clamp Screw, Throttle Lever, Ad-		404010		1.
	justing Screw	· · · · · · · · · · · · · · • •	404810-	· · · · · · · · · · · · · · · · · · ·	1
7W	Retaining Screw, Throttle Lever and		404010		١,
	Bushing		404810-		.1 -
$\mathbf{w}$	Ball, Adjusting Needle, Friction		404810-		1 -
$\mathbf{w}$	Plug Screw, Drilled Holes		404810-		
$\mathbf{w}$	Nut, Bowl, Retaining		404810-		1 .
W	Spring, Friction, Ball		404810-		
$\mathbf{w}$	Lock Washer, Clutch Disk Screw				
1W	Gasket, Bowl, Nut		404810-	· · · · · · · · · · · · · · · · · · ·	
5W	Spring, Nozzle, Retaining		404810-		
7W	Stop Pin, Throttle, Lever Spring, Choker Lever, Friction		404810-		
8W	Spring, Choker Lever, Friction		404810-		1 .
9W	Cork Float with Washer		404810-		
0 <b>W</b>	Screw, Throttle, Disk		404810-		1 .
$\mathbf{w}$	Screw, Throttle Lever, Adjusting.		$egin{array}{cccc} 404810- \ 404810- \end{array}$		1
$^{2}$ W	Washer, Choke Lever, Friction Spring				
$^{8}$ W	Gasket, Float Valve, Seat				
$_{1}^{4}$ W	Washer, Choker, Friction				Ι.
5W	Lever, Float				١.
$^{6}\mathrm{W}$	Disk, Throttle				
7W	Gasket, Strainer				1 .
8W	Gasket, Bowl		1 .1.1.1		١.
9W	Pipe Plug, Hex. Head				
$^{0}$ W	Pipe Plug, Headless	1			1 :
1W	Lock Washer (Throttle Disk Screw)		404810-		
3W	Drill Plug (7/32")				
5W	Drill Plug (1/4")				
0W	Pin Float Pivot				
1W	Screw, Float, Bearing		404040		1
3W	Idle Plug				- 1
4W	Screw, Choker, Friction Spring		101010		
5W	NozzleBowl, Casting				
7W	Load Needle		404810-		. 1
2458	Choker Lever and Shaft		404810-		- 1
2460	Idle Needle				- 1
2461	Strainer, Complete		101010		1
2462	Stramer, Complete		, 101010		1
	AIR CLEANER				
444	Hose, Air Cleaner	230514-		0-15589-	
4447	Clamp, Air Cleaner Hose			0-15589-	
.688	Spring, Cup Disk, Retaining	230514-		0-15589	
.690	Washer, Cup, Retaining Rod				
AA394	Cup Disk, Air Cleaner				
A394 A395	Rod, Air Cleaner Cup, Retaining			0-15589-	1
AC478	Air Cleaner, AC479, with Air Stack		1	1 20000	
.0410	Elbow, C384R		2 400538-402444		.

Part	NAME AND DESCRIPTION	Serial Number			
Number		General Purpose	Wide Tread	Orchard	P
	AIR CLEANER—Continued			,	
.C741	Bail, Air Cleaner Cover	223803-230513	402445-404809	0-15000-0-15588	:
C745	Container, C1822R, Air Cleaner with	220000 200010	102110 101000	0 10000 0 10000	'
	Gasket	223803-230513	402445-404809	0-15000-0-15588	1
.C747	Cover, C1821R, Air Cleaner, with			,	'
G0.22	AC741 Bail	223803 - 230513	402445-404809	0-15000-0-15588	
C955	Cover and Stack, Air Cleaner		404810-	· · · · · · · · · · · · · · · · · · ·	
.C956 .C1093	Bail, Air Cleaner Cover	000000 000015	404810-	0 15000 0 15411	
C1093 .C1095	Core, Air Cleaner, Complete	223803-229215	402445-404809	0-15000-0-15411	
C1095 .C1096	Body, Air Cleaner	229216 220213		$0-15412-0-15588 \ 0-15412-0-15588$	1 '
C1097	Core, Air Cleaner	229216-230513		0-15412-0-15588 0-15412-0-15588	
C1168	Vortox Air Cleaner and Connecting	220210 200010		0-10412-0-10000	1
	Parts, Complete			0-15000-0-15588	
C1169	Body, Air Cleaner			0-15589-	1
.C1170	Cup, Air Cleaner, Complete	230514-		0-15589-	
D115	Filter Collar	200111 - 223802	400000 - 402444		
265R	Intake Pipe, Carburetor to Air				
90FD	Cleaner	200111-212554	400000 - 400537		١.
385R	Intake Pipe, Carburetor to Air	010555 000000	400500 400000		
910	Cleaner	$212555-223802 \ 200111-212554$	400038-402039		
1033	Gasket, Intake Pipe to Air Cleaner	200111-212554	400000-400537	,	
1629R	Intake Pipe, Carburetor to Air	200111-212004	400000-400001		
102010	Cleaner (use in AC576 Assembly).				
1703R	Pipe, Carburetor Intake		402040-402444		
1751	Washer (Inside) Air Cleaner Bracket,		102010 102111		
	Reinforcing	200111 - 223802	400000 - 402444		
1753	Washer (Inside) Air Cleaner Flange,				
	Reinforcing	200111 - 223802	400000-402444		
1825	Gasket, Filter Core	223802-230513	402445-	0-15000-0-15588	
1827	Washer, Cover Pin	223802-230513	402445-404809	0-15000-	
1828	Tube, Ventilator in Air Cleaner Cover	223803-229215	109115 101900	0-15000-0-15411	
1987R	Intake Pipe, Carburetor to Air	443003-443413	402445-404809	0-10000-0-10411	
100110	Cleaner (used in AC871 Assembly)	212555-223802	400538-402039		
1989R	Intake Pipe, Carburetor to Air	212000 220002	400000 402000		
	Cleaner (used in AC870 Assembly)	200111-212554	400000-400537		
2230	Core, Air Cleaner Filter		404810-		
2235	Gasket, Air Cleaner Cover		404810-		
2238	Cap Screw, Air Cleaner Cover Bail.		404810-		
2239	Stud, Air Cleaner Cover Bail		404810-		
2240	Bail Tightener, Hand Wheel		404810-		1
2241	Elbow, Carburetor, Intake		404810-		
$2243 \\ 2244$	Cover Plate, Air Cleaner		404810-		
$2344 \\ 2399$	Retainer, Air Cleaner Screen	220216 220512	404810-	0-15412-0-15588	
2405	Pilot Pin, Air Cleaner	229216-230513		0-15412-0-15588	
2406	Pin, Air Cleaner Screen	229216-230513		0-15412-0-15588	
2424	Bracket, Air Cleaner	230514-		0-15589-	
2425	Clamp, Air Cleaner	000844		0-15589-	
2429	Elbow, Carburetor	230514-		0-15675-	
1034	Gasket, Intake Pipe to Carburetor.	200111-223802	400000 - 402444		
1037	Gasket, Air Cleaner Pipe	200111-223802			
1040R	Flange, Air Cleaner	200111-223802			
1051	Gasket, Air Cleaner Flange	200111-223802			
1414 1415	Flange, Air Cleaner Screw Cap Cap, Filter Collar Screw	200111-223802			
1415 1513	Felt Washer, Air Cleaner Filter	200111 - 223802	400000-402444		
1010	Collar	200111-223802	400000-402444		ŀ
1748R	Bail Tightener (Hand Wheel) Air	200111 220002	400000-404444		
	Cleaner	223803-230513	402445-404809	0-15000-0-15588	
1749	Bolt, Cover Clamp, Air Cleaner	223803-230513	402445-404809	0-15000-0-15588	
1790	Gasket, Air Cleaner to Carburetor	223803-	402445-	0-15000-	
1820	Rivet, Air Cleaner Cover Bail (Oval)				
	Head Rivet) 3/8"x1-3/4"	223803-230513	402445-404809	0-15000-0-15588	
	Ticad Idives, 5/6 Al 5/1				
2234 2237	Plug, Air Cleaner Container Plug, Air Cleaner Cover	223803-229215 223803-229215	402445 - 404809 $402445 - 404809$	$0-15000-0-15411 \ 0-15000-0-15411$	

ъ .	NAME AND DESCRIPTION	Serial Number			Pla
Part Number	NAME AND DESCRIPTION	General Purpose	Wide Tread	Orchard	No
			,		
7D	AIR CLEANER—Continued	200111-223802	400000 402444		10
$^{47} m R$	Washer, Air Cleaner Elbow, Front Fan Bearing	230514-	400000-402444	0-15589-	1
563R	Pin, Air Cleaner Cover, Connecting.	230314- $223802-$	402445-	0-15000-	1
3031	rin, Air Cleaner Cover, Connecting.	223002-	402440	0 10000	1
	AUXILIARY AIR CLEANER AND STACK				
AC663	Air Cleaner, Complete (part of				
	AC560, AC563, and AC565 Aux-	200111-212554	400000 400597		
AC799	iliary Air Cleaners)			0-15000-	i
C 199 C 955	Cover and Stack, Air Cleaner.		404810-	0 10000	
C1167	Adapter, Air Stack	230514-			1
D343	Auxiliary Air Cleaner, Complete	200111-223802			1
D825	Auxiliary Air Cleaner, Complete	223803-	402445		
384R	Elbow, Air Cleaner Stack	212555-223803	400538-402444		1
398R	Elbow, Air Cleaner Stack (AC560	•			
	Auxiliary Air Cleaner)	200111 - 212554	400000-400537		
21116	Cap, Auxiliary Drain on Air Cleaner	200111 - 212554	400000-400537		1
1503	Bracket, Air Stack Elbow (AC560,				
	AC563, and AC565 Auxiliary Air	200444 040554	400000 400505		١,
	Cleaners)	200111 - 212554	400000-400537		1
1664	Gasket, Air Cleaner to Air Stack	000111 000000	400000 400444		1
10007D	Elbow	200111 - 223802	400000-402444	0-15000-0-15588	
2007R	Elbow, Auxiliary Air Cleaner	230514-		0-15589-	ĺ
82427R 91914	Adapter, Auxiliary Air Cleaner Gasket, Auxiliary Air Cleaner Flange		402445-404809		ĺi
454R	Drain Plug, Auxiliary Air Cleaner.	200111-	400000-	0-15000-	1
10416	Diam Tiug, Auxiliary IIII Cleaner	200111	400000	0 10000	-
	TOOL BOX AND TOOLS				
.C228	Tool Box, Complete				1 9
D840	Tool Box, Complete		400000-	0-15000-	9
1219	Bracket, Tool Box Support	200111-	,		9
C1579	Gauge, Tappet	200111-	400000-	0-15000-	1
C1591	Socket Wrench, 5/8", for Cylinder	000111	400000	0 15000	
11000	Head NutsSocket Wrench for Connecting Rod	200111-	400000-	0-15000-	9
01083	Socket Wrench for Connecting Rou	900111	400000-	0-15000-	1
2063	NutsLug Wrench	$egin{array}{cccccccccccccccccccccccccccccccccccc$	400000-	0-15000-	
02064	Flywheel Wrench	200111-	400000-	0-15000-	
2125	Funnel	200111-	400000	0-15000-	
D7751	Grease Gun, Alemite Model No. 6556	207345-	400000-	0-15000-	3
D7752	Grease Gun, Bassick No. Z-6-B1				
21102					
	POWER SHAFT PARTS	000111	400000	0-15000-	1
C210	Gear, with Bushing, Idler	200111-	400000-	0-13000-	.
AC386	Housing, C342R, with Studs, Power	200111-	400000-	0-15000-	
71510	ShaftLock Nut, Power Shaft Housing	200111-	400000-	0-15000-	
C154R C315	Gear, Spur, Power Shaft Housing	200111-	400000-	0-15000-	
2343R	Cap, Power Shaft, Front		400000-	0-15000-	
C346R	Cap, Power Shaft, Rear	200111-	400000-	0-15000-	
2535	Hexagon Nut, Power Shaft Bevel		200000		
7000	Gear	200111-	400000	015000	
C691	Lock Washer, Power Shaft Quill	200111-	400000-	0-15000-	
719	Stud, Power Shaft Housing to Case.	200111-	400000-	0-15000-	
C1246	Washer, Power Shifter Spacing	200111-	400000-	$0\!-\!15000-$	
1269	Brace, Power Shaft Housing to Main				
	Case	200211-202557		0.45000	
1410	Power Shaft	200111-	400000-	0-15000-	
21411	Pinion, Bevel, on Power Shaft	200111-	400000-	0-15000-	
C1412	Gear with Shaft, Power Shaft Bevel	200111-	400000-405110 400000-	$egin{array}{cccc} 0 & 0 - 15000 - \ 0 - 15000 - \ \end{array}$	
C1413	Cover, Power Shaft Housing	200111-		0-15000-	
21414	Gasket, Power Shaft Housing Cover	200111-	400000-	0-19000-	
C1415	Washer, Oil Seal, Power Shaft, Long	200111-	400000-	0-15000-	
C1416	Washer, Oil Seal, Power Shaft, Front		***************************************	0 10000-	
)1 <b>410</b>	and Rear	200111-	400000-	0-15000-	1.
			1	1	1

Part	NAME AND DESCRIPTION		Serial Number		TV
Number	NAME AND DESCRIPTION	General Purpose	Wide Tread	Orchard	Pl:
	DOWED CHART DADES				
	POWER SHAFT PARTS— Continued				
C1419	Gasket, Power Shaft, Front Cap.				
C1420	Medium	200111	400000-	0-15000-	1
01440	Gasket, Power Shaft, Rear Cap, Medium	200111-	400000-	0-15000-	1
C1421	Gasket, Power Shaft Housing to Case	200111-	400000-	0-15000-	1
C1422	Gasket, Power Shaft, Front Cap,	000111	400000	0.45000	
C1423	Thick	200111-	400000-	0-15000-	1
00110	Thick	200111-	400000-	0-15000-	1
C2118 C2357	Shift Lever, Power Shaft	· · · · · · · · · · · · · · · · · · ·	404760-		
2358	Cup, Power Shaft Quill Seal	• • • • • • • • • • • • • • • • • • • •	$oxed{405110-}{405110-}$		
2359	Cover, Power Shaft Quill Seal		405110-		
2360	Spring, Power Shaft Quill Seal		405110-		
22361	Spring, Power Shaft Quill Seal Gear, Power Shaft Bevel (Long)		405110-		
2136	Washer, Spur Gear Nut	200111	400000-	0-15000-	1
22142	Plug, Oil Filler	200111-	400000-	0-15000-	1
D7223	Cone, with Rollers, Power Shaft, Long Bevel Gear	200111-	400000	0 15000	1
D7236	Cone, with Rollers, Power Shaft,	200111-	400000-	0-15000-	1
	Rear Bearing	200111 -	400000-	0-15000-	1
D7267	Quill, Power Shaft Bevel Gear	200111 -	400000-405109	0 - 15000 -	1
D7269	Quill, Power Shaft Bevel Gear		405110		1
${ m D7286} \ { m D7356}$	Cup, Power Shaft, Rear Bearing Cone, with Rollers, Power Shaft,	200111-	400000-	0 - 15000 -	1
D 1990	Front Bearing	200111-	400000-	0-15000-	1
D7402	Cup, Power Shaft, Front Bearing	200111-	400000-	C-15000-	1
6R	Key, Power Shaft, Bevel Pinion	200111-	400000-	0-15000-	$\overline{1}$
.C260	POWER LIFT PARTS Clutch Foot Trip	200111-213542	-		
C387	Clutch Plate, Complete, Power Lift	200111-213542	400000-	0-15000-	1 1
.C388	Worm Wheel with Hub, C353R,	200111	400000-	0 10000-	1
	Power Lift	200111-	400000-405110	0 - 15000 -	1
.C391	Crank with Pin, Power Lift	200111-	400000-	0 - 15000 -	1
C594 C1059	Pitman, Power Lift with Oil Fittings		400000-	· · · · · · · · · · · · · · · · · · ·	1
C1059	Power Lift Housing, C2351R, with Clutch Pawl Centering Pin	200111-	400000-	0-15000-	1
284R	Yoke, Clutch Trip Rod	200111-	400000-	0-15000-	1
349R	Pawl, Clutch	200111-	400000-	0-15000-	1
1067	Pin, Clutch Foot Trip Rod Yoke	200111-	400000-	0 - 15000 -	$\hat{1}$
1069	Rod, Clutch Foot Trip	200111-213542			1
1074	Bearing, Clutch Foot Trip	200111-213542			1
$1164 \\ 1216$	Spring, Clutch DogBearing Spacer, Clutch Foot Trip	200111 - 200111 - 213542	400000-	C-15000-	1
$\frac{1210}{1220}$	Dowel Pin, Power Lift Housing	200111-213542	400000-	0-15000-	1 1
1277	Center Bearing, Clutch Foot Trip	200111-213542			1
1284	Pin, Pawl Spring, Centering	200111-	400000-	0-15000-	1
1394	Bracket, Trip Pedal		400000-400678		1
1424	Pin, Clutch Dog Spring, Short	200111-	400000-	0-15000-	1
l 425 l 426	Lock Pin, Power Lift Crank Pin, Clutch Dog Spring, Long	$egin{array}{cccccccccccccccccccccccccccccccccccc$	$400000-\ 400000-$	$0-15000-\ 0-15000-$	1 1
1420 $1427$	Pin, Clutch Dog Spring, Long	200111-	400000-	0-15000-	1
1428	Pin, Clutch Dog, Pivot	200111-	400000-	0-15000-	1
1428	Pin, Clutch Dog, Roller	200111-	400000-	0 - 15000 -	1
1429	Lever, Clutch Trip	200111-	400000-	0-15000-	1
430	Clutch Roller	200111-	400000-	0-15000-	1
$egin{array}{c} 431 \ 432 \end{array}$	Pivot Bearing, Clutch Dog	$egin{array}{c c} 200111- \ 200111- \end{array}$	400000-	$0-15000-\ 0-15000-$	1
433	Strap, Clutch Dog	200111-	400000- 400000-	0-15000-0-15000-	1
434	Link, Clutch Dog	200111-	400000-	0-15000-	1
1435	Dog, Clutch	200111-	400000-	0-15000-	1
1436	Spacer, Clutch Dog, Roller	200111-	400000-	0-15000-	1
1438	Spring, Clutch Pawl	200111-	400000-	0-15000-	1
1439	Washer, Oil Seal, Clutch Trip Lever	200111-	400000-	0-15000-	10
$1440 \\ 1441$	Washer, Oil Seal, Power Lift Crank Gasket, Power Lift Housing	$200111 - \\ 200111 -$	400000- 400000-	$0-15000-\ 0-15000-$	$\frac{10}{10}$
	CONTRACTOR A CITCL AND LICENSHIP		±00000—	0 10000	11

D4	NAME AND DESCRIPTION		Serial Number		P
Part Number	NAME AND DESCRIPTION	General Purpose	Wide Tread	Orchard	N
	DOWED LIES DADES				
	POWER LIFT PARTS— Continued				
C1442	Pin Pitman Strap Pivot		400000-		1
11444	Pin, Pitman Strap PivotRod, Power Lift Trip	213543-	400000-404809		1
1446	Pedal, Clutch Trip		400000-400678		
C1449	Spacer, Pitman Strap		400000-		
1495	Strap, Lift Pitman		400000-		
1496	Strap, Bent, Lift Pitman		400000-		
11497	Pin, Pitman, Connecting Bracket, Trip Pedal	919549	$oxed{400000-} 400679-$	0-15000-	
C1534 C1535	Pedal, Clutch Trip	213543- 213543-	400679-404809		
1536	Brace, Pedal Bracket to Power Shaft	213543-	400679-404809		1
1576	Brace, Pedal Bracket to Power Shaft		400000-400678		
1635	3 Pt. Can, Power Lift Lubricant	200111-	400000-	0-15000-	
22179	Pedal, Clutch Trip		404810-		
2180	Rod, Power Lift Trip		404810-		
2181	Brace, Pedal Bracket to Power Shaft		404810-		
2352	Bushing (Outer) Power Lift Crank		405110-		
2353	Bushing (Inner) Power Lift Crank		405110-		
22354	Welsh Plug		405110-		1 .
2355	Washer, Power Lift Oil Seal Cup, Power Shaft Quill Seal		$egin{array}{c} 405110-\ 405110- \end{array}$		
C2357 C2358	Cork, Power Shaft Quill Seal		405110-		1 .
2359	Cover, Power Shaft Quill Seal		405110-		1 .
2360	Spring, Power Shaft Quill Seal		405110-		
2361R	Gear, Power Shaft Bevel (Long)		405110-		[ :
0136	Washer on Crank Pin	200111-	400000-	0-15000-	
0469	Welsh Plug, Clutch Trip Lever Hole	200111-	400000-	0-15000-	
0679	Welsh Plug, Power Lift Crank Hole	200111-	400000-	0-15000-	:
D7759	Alemite Zerk Fitting, Power Lift				
	Pitman, 1/8", Alemite No. 1610		400000-		
X2371	Spring, Power Lift Crank Lock Pin.	200111-	400000-	0-15000-	
E1976	Plug, Oil Level Test and Drain	200111-	400000-	0-15000-	
713R	Washer, Clutch Dog Spacer	200111-	400000-	0-15000-	
	HEAVY DUTY POWER LIFT			0 10000	
AC720	Power Lift, R. H., Foot Trip, Com-				
10.20	plete	200111-			.
C1059	Housing with Bushing and Oil Seal,				
	Power Lift	200111-		0-15000-	
2284R	Yoke, Clutch Foot Trip Rod	200111 -			
21067	Pin, Clutch Foot Trip Rod Yoke	200111-			- 1
21787	Trip, Clutch Foot, R. H	200111-			- 1
C1788	Rod, Clutch Foot, R. H	200111-			
C1789R	Bearing, Clutch Foot, R. H	$oxed{200111-200111-}$		ł .	1
$\begin{array}{c} 21790 \\ 22352 \end{array}$	Bearing, Center, Clutch Foot, R. H. Bushing (Outer) Power Lift Crank	213642-		0-15000-	İ
2353	Bushing (Inner) Power Lift Crank	213642-		0-15000-	
2354	Welsh Plug	213642-		0-15000-	Ι.
2355	Washer, Power Lift Oil Seal	213642-		0-15000-	
2357	Cup, Power Shaft Quill Seal	213642-		0-15000-	
2358	Cork, Power Shaft Quill Seal	213642-		0-15000-	
22359	Cover, Power Shaft Quill Seal	213642-		0-15000-	
22360	Spring, Power Shaft Quill Seal	213642-		0-15000-	1
$2361\mathrm{R}$	Gear, Power Shaft Bevel (Long)	213642-		0-15000-	
D7269	Quill, Power Shaft Bevel Gear	200111-		0-15000-	1
	AC425 ELECTRIC LIGHTING				
	EQUIPMENT				
1225	Cable Clip	200111-	400000-	0-15000-	
A832	Lamp, Complete	200111-	400000-	0-15000-	
	Stud, Rear, Lamp Bracket Base	200111-	400000-	0-15000-	
1961	Base, Rear, Lamp Bracket	200111-	400000-	0-15000-	
	Cable, Complete	200111-	400000-	0-15000-	
C1562		000111	400000-	0-15000-	
C1561 C1562 C1567 C1568	Conduit				- 1
C1562 C1567 C1568 C1569	Conduit	200111-	400000-	0-15000-	
C1562 C15 <b>6</b> 7 C1568	Conduit	200111-	400000- 400000-		

Part	NAME AND DESCRIPTION	_	Serial Number			
Number	NAME AND DESCRIPTION	General Purpose	Wide Tread	Orchard	Plat No.	
	AC425 ELECTRIC LIGHTING					
	EQUIPMENT—Continued					
C2348	Extension Cable			0-15000-		
D1100	Bracket, Lamp	200111-	400000-	0-15000-	100	
D1101	Spring, Lamp Bracket	200111-	400000-	0-15000-	100	
D1102 D1108	Washer, Lamp Bracket	200111-	400000-	0-15000-	100	
D1116	Light Bulb, DC 9V—27 CP Strap, Cable Clip	200111- 200111-	400000- 400000-	$0-15000-\ 0-15000-$	100	
D1160	Shaft, Bracket	200111-	400000-	0-15000-	100	
D2139	Mounting Bracket, Lamp	200111-	400000-	0-15000-	100	
D2141	Moulding	200111-	400000-	0-15000-	106	
D2142	Reflector	200111-	400000-	0-15000-	106	
D2143	Wiring, Complete	200111-	400000-	0-15000-	106	
D2144	Body, Lamp	200111-	400000-	0-15000-	1	
D2145 D2146	Clip, Lens Holder	200111-	400000-	0-15000-	106	
D2140 D2147	Lens, Lamp	200111- 200111-	400000- 400000-	0-15000- 0-15000-	106	
D2148	Spring, Lens, Retaining	200111-	400000-	0-15000-	106	
$\overline{\mathrm{D2149}}$	Screw, Moulding	200111-	400000-	0-15000-	106	
D2569	Washer, Lamp, Mounting Bracket.	200111-	400000-	0-15000-	106	
E2057	Washer, Cable Clip Screw	200111-	400000-	0-15000-	106	
E2094	Nut, Lens Holder Screw	200111-	400000-	0-15000-	106	
2490R	Screw, Lens Holder	200111	400000-	$0\!\!-\!\!15000-$	106	
	AD479 GENERATOR, COMPLETE					
C1100	(Part of AC425)	000111		0.15000	100	
C1563	Generator Bracket	$200111-\ 200111-$	400000-	$0-15000-\ 0-15000-$	106	
C1564 C1570	Brace, Generator Bracket	200111-	400000-	0-15000-	106	
C1571	Bolt, Bracket, Tension Spring	200111-	400000- 400000-	0-15000- $0-15000-$	100	
C1572	Wing Nut, Bracket, Tension Spring	200111	400000-	0 10000-	1	
	Bolt	200111-	400000-	0 - 15000 -	106	
C1768	Split Pulley with Screws for Flat		200000			
G1 = 40	Belt	200111-	400000-	0-15000-	106	
C1769	Taper Hole, Belt Pulley (Flat Belt)	200111-	400000-	0-15000-	106	
C1776 D1114	Leather Belt with Clipper Hooks	$200111-\ 200111-$	400000-	$0-15000-\ 0-15000-$	$\begin{vmatrix} 106 \\ 106 \end{vmatrix}$	
D1114 D1124	Screw, Split Pulley	200111-	400000-	0-15000-	106	
D1125	Oil Cups in Annular End Piece	200111-	$egin{array}{c} 400000-\ 400000- \end{array}$	0-15000-	100	
D1126	Rotor Cover (Case)	200111-	400000-	0-15000-	106	
D1127	Spring, Bracket, Cushion	200111-	400000-	0 - 15000 -	106	
D1128	Stem Binding Post (Long)	200111-	400000-	0 - 15000 -	106	
D1129	Stem Binding Post (Short)	200111-	400000-	0-15000-	106	
D1130 D1131	Case End and Side	200111-	400000-	0-15000-	106	
D1131 D1132	Clamp, Magnet	200111-	400000-	0-15000-	106	
D1102	utor End)	200111-	400000-	0-15000-	106	
D1133	Adjusting Nut, Rotor Shaft	200111-	400000-	0-15000-	100	
D1134	Rotor Shaft	200111	400000-	0-15000-	106	
D1135	Binding Post	200111-	400000-	0-15000-	106	
D1136	Fibre Bridge, Drilled	200111-	400000-	0-15000-	100	
D1137	Fibre Binding Post Mount	200111-	400000-	0-15000-	106	
D1138	Nut, Stem Binding Post	200111-	400000-	0-15000-	106	
D1140 D1141	Washer, Binding Post	200111-	400000-	0–15000–	106	
D1141	Head (Brass)	200111-	400000-	0-15000-	106	
D1142	Screw, Annular End Piece, Upper		±00000		100	
	Hole, 12-24x1/2" Fillister Head	200111-	400000-	0-15000-	106	
D1143	Screw, Annular End Piece, Lower	200444				
D1144	Hole, 12-24x7/16" Fillister Head.	200111-	400000-	0-15000-	106	
D1144	Cap Screw, Annular End Piece, 10-32x7/16" Fillister Head	200111-	400000	0-15000-	100	
D1146	Screw, Case End and Side, End,	400111	400000-	0-19000-	106	
	8-32x1/4" Fillister Head	200111-	400000-	0-15000-	106	
D1147	Screw, Case End and Side, Center,	300111	100000-	5 10000	100	
	6-32x1/4" Fillister Head	200111-	400000-	0-15000-	106	
D1148	Screw, Magnet Clamp, Upper, 12-					
D1149	24x3/8" Fillister Head	200111-	400000-	0-15000-	106	
111144	Screw, Magnet Clamp, Lower, 12-		1	I	1	

			Serial Number		- Plat
Part Number	NAME AND DESCRIPTION	General Purpose	Wide Tread	Orchard	No.
	AD479 GENERATOR,				
	COMPLETE—Continued				
D1150	Screw, Rotor Cover (Pointed) 10-32x7/16" Headless	200111-	400000-	0-15000-	10
D1151	Screw, Bracket Clamp, 12-24x5/8"			0.15000	10
22202	Fillister Head	200111-	400000-	0-15000-	10
D1151	Screw, Bracket, Top, Upper Hole, 12-24x5/8" Fillister Head	200111-	400000-	0-15000-	10
D1152	Screw Bracket, Top, Lower Hole,	200111-	400000-	0-15000-	10
	12-24x1-3/8" Fillister Head	200111-	400000-	0-15000-	10
D1153	Magnet	200111-	400000	0-15000-	10
D1154	Pole Piece, Complete	200111-	400000-	0-15000-	10
D1155	Washer, Rotor Shaft	200111-	400000-	0-15000-	10
D1156	Clamp, Bracket	200111-	400000-	0-15000-	10
D1158	Key, in Taper Hole, Belt Pulley		400000-	0-15000-	10
D1159	Winding "A" Special	200111-	400000-	0-15000-	10
D1161	Bracket, Top		400000	0 10000	
D1666	Annular End Piece, Plain, with D1132 Bearing Spacer	200111-	400000-	0-15000-	10
D1667	Annular End Piece, with D1132	200111-	400000-	0-15000-	10
770171	Bearing Spacer	. 200111	100000		
K3151	Washer, Bracket, Tension Spring	200111-	400000-	0-15000-	10
71W	Bolt				
71 W	8-32x1/2" Fillister Head	200111-	400000-	0-15000-	10
1383R	Hooks, Belt Clipper	200111-	400000-	0-15000-	10
2364R	Rawhide Pin, Belt Connection	7 1 2 7 1 2	400000-	0-15000-	10
2304 K	Itawinde I in, Beit Connection				
	AC579 PREST-O-LITE				
	LIGHTING OUTFIT				
	Prest-O-Lite Gas Lighting Unit	;		•	
	(Complete Units and Repair Parts	s			
	are to be ordered direct from Prest-	-			
	O-Lite Co., Inc., Indianapolis				
	Indiana. Billings are direct from	n			
	Manufacturer to Branch House.)				
	,			1	1

Order Part Number	For Attaching	NAME AND DESCRIPTION	Size	Quan- tity Used	Plat No.
		CAP SCREWS	,		
1669R	AC22	Oil Strainer to Pipe	3/8"x3/4"	3	
1683R	AC48	□ Brake Lever to R. H. Brake Cam	1/9//-11/4//	1 1	
1683R	AC48	Brake Lever to L. H. Brake Cam	1/2//21 1/4//	1 1	
1669R	AC80	R. H., Cam Shaft Bearing Dowel	3/8"/+2/4"	1 1	
1670R	AC81	L. H., Cam Shaft Bearing to Case	3/8//+1//	$\frac{1}{2}$	
1671R	AC119	Hub Can to Wheel	9/0//1 1/4//	3	• • •
1682R	AC161	L. H., Bearing to Case. L. H., Main Bearing to Case.	1/9//v1//	3	
1684R	AC161	L. H., Main Bearing to Case	1/9//1/1/0//	4	
D328	AC162	R. H., Main Bearing to Case (Drilled)	1/2/11/2	4	
1670R	AC174	Carburetor to Manifold	2/9//w1//		• • •
D328	AC176	Spline Shaft Quill to Case (Drilled)	1/9//1//	2	
682R	AC183	Rear Tank Bracket to Governor Case	1/2"x1"	4	• • •
1682R	AC183	Front Tank Bracket to Water Pipe	1/2"x1"	1	• • •
670R	AC220	R. H., Front Fender Bracket to Housing.	9/0//1//	2	
1670R	$\widetilde{\text{AC221}}$	L. H., Front Fender Bracket to Housing.	9/0'XI''	1	
D333	AC229	Clutch Driving Disk to Crankshaft.	0/0"XI"	1	
685R	AC272	L. H., Differential Quill to Housing.	3/4"X1-1/4"	1	
D901	AC282	Seat Spring and Leaf to Case	1/2"X2"	2	
669R	AC344	Seat Spring and Leaf to Case.  Governor Case to Main Case.	3/4"XZ-1/4"	1 7	
670R	AC344	Governor Case to Main Case	3/8"x3/4"	7	
685R	AC350	Governor Case to Main Case.	3/8"x1"	1	
0475	AC386	L. H., Differential Quill to Housing.		2	
0328	AC394	Power Shaft Housing to Main Case.	5/8"x1-1/2"	3	
0901	AC408	Spline Shaft Quill to Case (Drilled)	1/2''x1''	4	
.669R		Pedestal, to Front End	3/4"x2-1/4"	4	
1682R	AC432 AC436	Magneto to Bracket. Rear Axle Housing Cover to R. H. and L. H. Hous-	3/8"x3/4"	4	
1004K	AC436	Rear Axle Housing Cover to R. H. and L. H. Hous-			
682R	AC437	Rear Axle Housing Cover to R. H. and I. H. Hous-	1/2′′x1′′	13	
0474	AC437	Rear Axle Housing Cover to R. H. and L. H. Hous-	1/2"x1"	11	
.671R	10445	ing (each)	1/2"x1-3/4"	2	
	AC445	Oil Pump Strainer to Pipe	3/8//21 1////	1	
D474	AC454	Rear Axle Nut Clamp Screw	1/2''x1-3/4''	1	
C2027	AC494	Radiator, to Support L. H., Differential Quill to Housing	5/8''x3-1/4''	2	
685R	AC553	L. H., Differential Quill to Housing	1/2′′x2′′	2	
.670R	AC610	Carpuretor to Manifold	3/2//51//	2	
C1096	AC645	R. H., Main Bearing to Case (Drilled)	1/2′′x1-1/4′′	7	
682R	AC646	L. H., Main Bearing to Case	$1/2'' \times 1''$	3	
.684R	AC646	L. H., Main Bearing to Case	1/9//亚1 1/9//	4	
21748	AC646	Main Bearing Cap Screw	5/8//29 1/9//	2	
834	AC699	Dust Shield to Gear Cover (Drilled)	5/16"+5/8"	4	
670R	AC745	Air Cleaner Container to Carburetor	2/2//2/1//	1 1	
672R	AC745	Air Cleaner Container to Carburetor	3/8"-1-1/9"	1 1	
682R	AC770	Rear Fuel Tank Bracket to Governor Case	1/9//v1//	1 1	
684R	AC770	Front Fuel Tank Bracket to Water Pipe	1/2"x1-1/2"	2	
901	AC781	Seat Spring and Leaf to Case	$3/4'' \times 2 - 1/4''$	1 - 1	
2027	AC786	Radiator, to Front End.	5/8"+3-1/4"	$\bar{2}$	
685R	AC789	L. H., Differential Quill to Housing	$1/2'' \times 2''$	$\begin{bmatrix} \bar{2} \\ 2 \end{bmatrix}$	
682R	AC810	Citrus Grove Fender Support to Calindor	1/2"x1"	$\bar{2}$	
682R	AC811	Citrus Grove Fender Support to Cylinder	1/2"x1"	$\overline{2}$	
1871	AC817	Rear Axle Housing to Case	1/2"v1_7/2"	ī	
1871	AC818	Rear Axle Housing to Case	1/9"-1-7/8"	1 7 1	
684R	AC909	Upper Water Pipe to Radiator	1/9//v1_1/9//	1 2 1	
684R	AC909	Upper Water Pipe to Cylinder Head	1/9//v1 1/9//		
670R	AC999	Carburetor Attaching Screws	3/8"x1"	1 7 1	• • • •
583R	AC1059	Power Lift Housing to Power Shaft Housing	0/0 AI 1/9//v1 1/4//	1 1	
671R	AD452	Front Wheel Bearing Clamp Screw.	2 /Q//w1 1 /0//	1 - 1	
669R	AD453	Oil Indicator Body to Case	9/0/X1-1/Z''		
2290	AD883	Oil Filter Base to Case.	9/0"X5/4"	1 0 1	• • • •
583R	C27R	Gear Shift Gate to Case.	0/6"XZ-1/2"	1 0 1	
371R	C35R	L. H., Main Bearing Cover to Main Bearing.	1/4"X1-1/4"	2	
669R	C169	Oil Pump Body to L. H., Main Bearing Housing.	5/8"X1-1/4"		
574R	C172R	Clutch Fork Bearing to Gear Cover	5/8"X3/4"		
583R	C184R	Pulley and Spling Coar Cover to Core	3/8"X1-3/4"	4	
529	C184R	Pulley and Spline Gear Cover to Case	1/2"X1-1/4"		
566R	C256R	Pulley and Spline Gear Cover to Case	1/2"X3-1/2"	8	
683R	C259R	Radiator Top Tank to Radiator Core.	5/16"x3/4"	12	
669R	C265R	Lower Water Connections to Radiator.	1/2"x1-1/4"		
670R	C265R	Intake Pipe to Air Cleaner Intake Pipe to Carburetor	3/8"x3/4"		
) ( U I V	10400 <b>T</b>	I III LAKE FIDE TO CARDURETOR	3/X"v1"	2	

Order Part Number	For Attaching	NAME AND DESCRIPTION	Size	Quan- tity Used	Plate No.
		CAP SCREWS—Continued			
1671R	C274R	Steering Worm Housing to Steering Gear Housing.	3/8"x1-1/4"	4	
1685R	C296R	R H Differential Quill to Housing	1/2"x2"	2	
D942	C302	Front End Support to Cylinder	5/8"x2-1/4"	4	
C882	C302	Front End Support to Cylinder (Drilled)	3/4"X3-1/Z"	2	
C528	C305	Clamp Ding to Com (Loop (1) rilled)	3/8"XI=1/2"	2	
1684R	C307R	Upper Water Pipe to Cylinder Head.	1/2"x1-1/2"	$\begin{vmatrix} 2\\4 \end{vmatrix}$	
1684R	C307R	Upper Water Pipe to Cylinder Head	1/2"x1-1/2"	3	
1669R	C310R	Room Rooming Housing to Governor Case	3/0 X3/4	3	1
1669R	C311R	R. H., Governor Bearing Housing to Governor Case	3/8"x3/4"	2	
1670R	C312R	Front Fan Bearing Cover to Water Pipe Steering Worm Housing to Steering Gear Housing	1/2"v1_1/4"	4	
1683R	C321R	In Steering Worm Wheel Housing	1/2"x3/4"	$\hat{2}$	1
D466	C321R	Lower Felt Retainer to Pedestal	3/8"x1"	$\overline{4}$	1
1670R	C331R	Eccentric Lock Plate to Pedestal	3/8"x1"	$\tilde{2}$	
1670R 1685R	C338R	R H Differential Quill to Housing	1/2"X2"	2	
1671R	C340R C343R	Power Shaft Front Can to Housing	3/8"X1-1/4"	3	
1671R 1671R	C346R	Power Shaft Rear Cap to Housing	3/8"X1-1/4"	6	
1683R	C360R	Rrake Lever to Brake Cam	1 1 / Z · · X 1 - 1 / 4 · ·	1	
1670R	C381R	Front Fan Bearing Cover to Water Pipe	3/8"XI"	2	
1685R	C392R	R. H. Differential Quill to Housing	1/2"X2"	2	
C806	C471	Timing Plate Clamp Ring to Drive Flange	5/16''x5/8''	3	
1669R	C490	L. H. Spline Shaft Cover to Case	3/8"X3/4"	4	
1671R	C686	Shift Fork Shaft, End	3/8"x1-1/4"	4	1: ::
D466	C698	Power Shaft Opening Cover to Case	1/2"X3/4"	2	
1669R	C700	R. H., Brake Drum Guard to Housing	3/8"x3/4"	2	:::
1669R	C701	L. H., Brake Drum Guard to Housing Front Axle Pivot Pin	3/8"x3-1/2"	ī	
C1539	C740	Steering Column Support to Case	1/2"x1"	$\tilde{2}$	1
1682R	C934	Front Cover to Case	3/8"x3/4"	8	
1669R	C960	Rear Cover to Case	3/8"x3/4"	8	1
1669R C976	C961 C1009	Valve Cover to Cylinder	1 1 /2 " <b>X4-1</b> /4"	2	
1669R	C1009 C1016	Magnata Bradzet to Casa	J 5/5"X5/4"	4	
1686R	C1028R	Brake Latch to Housing	1/4 X4-1/4	1	
E2152	C1028R	In Brake Latch	1 1/Z"XZ-1/4"	2	
1670R	C1053	Citrus Grove Fender Brace to Case	3/8"x1"	1	
C1214	C1210	Drawbar to Housing Rear	1 1"X4-1/2"	2 2	
C1214	C1211	Swinging Drawbar Cross Member, Front, to Housing	g 1''x4-1/2''	2	
D1088	C1244	Power Shaft Opening Cover to Main Case	5/8"x3/4" 3/8"x3/4"	2	
1669R	C1248	R. H., Brake Drum Guard to Housing		2	:::
1669R	C1249	L. H., Brake Drum Guard to Housing		4	
C1273	C1275	Front End to PedestalPedestal Cover to Pedestal		$\hat{6}$	
1669R	C1382	Power Lift Opening Cover to Housing	1/2"x3/4"	2	
D466	C1413	Clamp to Elbow, Air Cleaner	3/8"x3/4"	2	
1669R	C1465	L. H., Spline Shaft Cover to Case	3/8"x3/4"	4	
1669R $D466$	C1620R C1637R	In Steering Worm Wheel Housing	.   1/2''x3/4''	2	
C1272	C1640	Roar Ayle Housing Cover to L. H. Housing	.   1/2''x3/4''	1	
1682R	C1640	Rear Axle Housing Cover to R. H. and L. H. Hous	-		
100210	01040	ing (each)	. 1/2"x1"	11	
1685R	C1735R	Pulley and Spline Gear Cover to Case	. 1/2"x2"	2	
C976	C1735R	Pulley and Spline Gear Cover to Case	.   1/2 X4-1/4	6 3	
$1670\mathbf{R}$	C1736R	Pulley and Spline Gear Cover Cap to Cover	. 3/8"x1"	2	
1672R	C1736R	Pulley and Spline Gear Cover Cap to Cover	3/8"x1-1/2"	4	
C1748	C1742R	In Main Bearing Cap (Drilled)	5/8''x2-1/2''	7	
1671R	C1743R	L. H., Main Bearing Cover to Bearing.	.   3/8"x1-1/4" .   3/8"x1"	i	
1670R	C1808R	Front Cover to Main Case		$\bar{7}$	
1671R	C1808R	Front Cover to Main Case	5/16"x3/4"	12	
1666R	C1940	Rear Fan Bearing Housing to Governor Case	3/8"x3/4"	3	
1669R	C1945R	R. H., Brake Drum Guard to Housing		2	
1669R 1669R	C1952 C1953	L. H. Brake Drum Guard to Housing	3/8"x3/4"	2	
1685R	C2001R	R. H. Differential Quill to Housing	1/2''x2''	2	
1683R	C2004R	Gear Shift Gate to Main Case	.   1/2"x1-1/4"	2	
1683R	C2005R	D H Broke Lever to Broke Cam	1/2"x1-1/4"	1	
1683R	C2006R	I. H. Brake Lever to Brake Cam	.   1/2"X1-1/4"	1	
1682R	C2042R	R H Platform Support to Rear Axle Housing	. \ 1/2"X1"	2	
1682R	C2043R	I. H. Platform Support to Rear Axle Housing	.   1/2"X1"	2 5	
1669R	C2053R	Governor Case to Main Case	.   3/8''X3/4''	3	
1670R	C2053R	Governor Case to Main Case	. 3/8"x1"	3	• •

Order Part Number	For Attaching	NAME AND DESCRIPTION	Size	Quan- tity Used	Plate No.
1669R C2215 1670R 1673R 1672R 1670R 1670R 1673R D2219	C2060R C2200 D29R D29R D1987R D1987R D1989R D2065R D2065R D2217	CAP SCREWS—Continued  R. H., Governor Bearing Housing to Governor Case Governor Case to Case. Oil Pump Gear Cover to Oil Pump. Oil Pump Gear Cover to Oil Pump. Oil Filter Body to Base. Oil Filter Head to Body. Oil Pump Gear Cover to Oil Pump. Oil Pump Gear Cover to Oil Pump. Hub Cap, Front Wheel	3/8"x4-1/2"   3/8"x1"   3/8"x2"   3/8"x1-1/2"   3/8"x1"	3 1 1 1 2 4 1 1 1 4	
1786R 1784R C530 D622 1771R D622 1775R 1791R 1771R C2242 1789R	AC47 AC446 AC458 C107R C261R C686 C1018 C1055 C2056R C2241 C2329R	SET SCREWS—CUP POINT Pulley Brake, Adjusting Pulley Brake, Adjusting Reverse Shaft to Case Collar to Reverse Shaft (Drilled) Outside Governor Control Arm to Shaft Shift Shaft to Case (Drilled) Control Tube Set Screws Rear Wheel Scraper Blade to Holder Outside Governor Control Arm to Shaft Carburetor to Intake Elbow Pedestal Support to Pedestal	1/2"x2-1/4" 1/2"x1-3/4" 1/2"x4-1/2" 1/2"x1-1/2" 5/16"x1/2" 1/2"x1-1/2" 3/8"x1" 5/8"x2" 5/16"x1/2" 1/2"x2-3/4" 5/8"x1-1/2"	1 1 1 1 1 1 1 1 1 1 2	
D334	C921	SET SCREWS—DOG POINT Piston Pin to Piston	1/2''x1-3/4''	$\frac{1}{2}$	
D411 D411 D476 D476 D476 D471 D477 M25 2270R D411 1584R D411	AC336 AC401 AC821 AC822 C946 C1030 C1785 C2044 C2047 D233 D369 D1078	Seat to Seat Spring Platform to Platform Support Channel Platform Cross Angle to Platform 4" Spade Lug to Rear Wheel Wood Clamp to Tank Bracket	3/4"x1-7/8" 3/4"x1-7/8" 5/16"x3/4" 5/16"x3/4" 5/16"x3/4" 5/16"x1/4" 7/16"x1" 3/8"x3/4" 3/8"x1" 3/4"x1-7/8" 1/4"x1-1/2" 3/4"x1-7/8"	3 3 4 4 10 2 1 4 2 1 1	
C980 C1091 C1578 C1578 2313R C1647 C1578 D585 D585 D585	AC178 AC226 AC436 AC437 C1268 C1534 C1640 C2021 D583 D584R	Speed Change Lever to Speed Control Crank Rear Axle Housing Cover to R. H. and L. H. Housing Rear Axle Housing Cover to R. H. and L. H. Housing Hayfield Front Wheel Bands to Front Wheel Trip Pedal Bracket to Foot Rest Rear Axle Housing Cover to R. H. and L. H. Housing Wheel Enclosure Disk to Front Wheel Rim Clamp to Front Wheel	1/2"x1-3/4" 1/2"x1-1/2" 3/8"x1-1/4"	2 2 6 1	
D563 D563	D564 D572	CARRIAGE BOLTS WITHOUT NUTS Radiator Curtain Bracket, R. H., to Curtain Roller Radiator Curtain Bracket, L. H., to Curtain Roller	3/8′′x1′′ 3/8′′x1′′	1 1	
1626R D498 1623R 1625R D544 D544 1623R 1625R 1613R	AC228 AC272 AC286 AC386 AC350 AC374 AC375 AC401 AC553 AC573 AC636 AC666	L. H., Differential Quill to Housing Swinging Drawbar to Cross Members (Drilled) Road Band to Road Band L. H., Differential Quill to Housing R. H., Fender to Platform and Cross Angle L. H., Fender to Platform and Cross Angle Coverband to Overband L. H., Differential Quill to Housing Power Shaft Shift Lever to Shift Shaft	1/2"x2-1/2" 1/2"x2-1/4" 5/8"x3" 1/2"x1-3/4" 1/2"x2-1/2" 1/2"x1" 1/2"x1" 1/2"x1-3/4" 1/2"x2-1/2" 3/8"x1-1/4" 1/2"x1-3/4" 1/2"x1-3/4"	4 2 2 7 7 2 2 1 1	

Order Part Number	For Attaching	NAME AND DESCRIPTION	Size	Quan- tity Used	Pla
		MACHINE BOLTS WITH SQUARE NUTS			
		Continued			
625R	AC789	L. H., Differential Quill to Housing	1/2"x2-1/2"	2.	
614R	AC799	Auviliary Air Cleaner to Elbow	3/8′′x1′′	4	
622R	AC810	Citrus Grove Fender Adjusting Strap to Fender	1/2''x1-1/2''	2	
		Support	1/2 X1-1/2		
0544	AC810	Citrus Grove Fender Adjusting Strap to Side	1/2"x1"	2	
	1 0010	Support Citrus Grove Fender Adjusting Strap to Fender	1/2 1	_	1
.622R	AC810	Cupport	1 1 / Z · X 1 - 1 / Z ·	2	
COOD	AC811	Citrus Grove Fender Adjusting Strap to Side			
1622R	ACOII	Support	1/Z.XI.	2	
D544	AC821	'  R. H. Fender to Rear Support	1/2"x1"	1	
D544	AC822	L. H., Fender to Rear Support	1/2"X1"	1	
.614R	AC826	Platform to Platform Support	3/8"x1"	2	
614R	AD825	Auxiliary Cleaner to Air Cleaner Body	3/8′′x1′′	4	
C1105	C112R	In Steering Worm Adjusting Nut	0/10"X1-3/4	$\frac{1}{6}$	
0595	C256R	Radiator Top Tank to Radiator Core	5/16"x7/8"	4	
611R	C256R	Radiator Top Tank to Radiator Core	5/16"x1-1/8"   5/16"x7/8"	12	
595	C258R	Radiator Bottom Tank to Radiator Core	5/16"x1-1/8"	10	
611R	C258R	Radiator Bottom Tank to Radiator Core Rear Wheel Scraper Blade Holder to Fender Cross		10	1
624R	C264R		1/2"x2"	$  2 \rangle$	
71105	C276R	Angle Steering Worm Adjusting Nut Clamp Bolt	$5/16'' \times 1-3/4''$	1	١
C1105	C276R C296R	P H Differential Quill to Housing	1/Z"XZ-1/Z"	4	
625R 0595	C332R	Radiator Rottom Tank to Radiator Core	0/10 X1/0	12	
611R	C332R	Radiator Bottom Tank to Radiator Core	1.5/16''x1-1/8''	10	
625R	C340R	R H Differential Quill to Housing	1/2''x2-1/2''	2	
625R	C392R	R H Differential Quill to Housing	1/2" x2-1/2"	2	
615R	C910	Air Cleaner Brace to Front End	3/8''x1-3/4''	1	
622R	C933	Fender Brace to Housing	1/2"x1-1/2"	$\begin{array}{c c} 1 \\ 1 \end{array}$	
628R	C934	Steering Support to Tube	1/2"x3-1/2" 1/2"x1"	4	
D <b>544</b>	C943	Cross Angle to Platform	5/16"x7/8"	$\frac{1}{2}$	
D595	C947	R. H., Platform to Support	3/8"x3/4"	1	.
M21	C954	L. H., Platform to Support	5/16"x7/8"	$\tilde{2}$	1.
D595	C1032	Guide Band to Front Wheel	$1/2'' \times 1''$	4	
D544	$\begin{array}{c} { m C1040} \\ { m C1056} \end{array}$	Roar Wheel Scraper Brace to Platform	1/2"x1-1/4"	2	
1621R 1614R	C1030 C1074	Clutch Foot Trip Bearing to Platform	3/8"x1"	2	.
C1458	C1210	Drowbor to Housings	.   1''X4-1/2''	4	.
1623R	C1228	R H Front Wheel Scraper Blade to Knuckle	1/2"X1-3/4"	2	·   -
1623R	C1229	I. H. Front Wheel Scraper Blade to Knuckle	1/Z"X1-3/4"	2	-
1929R	C1244	Power Shaft Opening Cover to Main Case	.   1/Z''XZ''	2	-
1622R	C1252	Fender Brace to Housing	.   1/2''X1-1/4''	$\begin{vmatrix} 1\\1 \end{vmatrix}$	
D544	C1277	Clutch Foot Trip Center Bearing to Platform	1/2"x1"	3	
1622R	C1287	Wheel Scraper Brace to Platform	. 1/2''x1-1/2'' . 1''x4-1/2''	4	]
C1458	C1376	Drawbar to Housings	$\frac{1}{3}/8'' \times 1 - 1/4''$	6	
1613R	C1413	Power Lift Opening Cover to Housing  Brace for Air Cleaner Stack	5/16"x7/8"	ĭ	
D595	C1464	Brace for Air Cleaner Stack	5/16''x1-1/8''	1	
1611R	C1464	Pitman Lift Strap to Strap	1/2"x2-1/2"	ī	.
1625R	C1495	Drawbar to Housings	1''x4-1/2''	4	١.
C1458	$C1553 \\ C1732$	Guide Bands to Front Wheel	.   1 /Z''X1-1 /Z''	8	.
D544 1615R	C1787	R H Foot Trip Bearing to Platform	3/8''x1-3/4''	2	.
1615R	C1789	R H Regring to Platform	.   3/8"X1-3/4"	2	-
D544	C1790	Center Foot Trip Rearing to Platform	. 1 /2"X1"	1	.
D544	C1790	Center Rearing to Platform	.   1/2"X1"	1	
D595	C1942	Cooling Baffle Support to Radiator Side	.   0/10 X1/0	2	
1625R	C2001R	R H Differential Quill to Housing	.   1/Z''XZ-1/Z'	$\frac{1}{2}$	-
C2015	C2011	Drawbar to Support Strap	. 3/4"XZ-1/Z"	$\frac{2}{2}$	
C1458	C2011	Drawbar to Housing (Rear)	1"x4-1/2" 1"x3-1/2"	$\frac{2}{2}$	
C2016	C2013	Drawbar Support Strap to Housing	1/2 $1/2$ $1/2$ $1/2$ $1/2$ $1/2$ $1/2$ $1/2$ $1/2$ $1/2$ $1/2$ $1/2$ $1/2$ $1/2$ $1/2$ $1/2$ $1/2$ $1/2$ $1/2$ $1/2$ $1/2$ $1/2$ $1/2$ $1/2$ $1/2$ $1/2$ $1/2$ $1/2$ $1/2$ $1/2$ $1/2$ $1/2$ $1/2$ $1/2$ $1/2$ $1/2$ $1/2$ $1/2$ $1/2$ $1/2$ $1/2$ $1/2$ $1/2$ $1/2$ $1/2$ $1/2$ $1/2$ $1/2$ $1/2$ $1/2$ $1/2$ $1/2$ $1/2$ $1/2$ $1/2$ $1/2$ $1/2$ $1/2$ $1/2$ $1/2$ $1/2$ $1/2$ $1/2$ $1/2$ $1/2$ $1/2$ $1/2$ $1/2$ $1/2$ $1/2$ $1/2$ $1/2$ $1/2$ $1/2$ $1/2$ $1/2$ $1/2$ $1/2$ $1/2$ $1/2$ $1/2$ $1/2$ $1/2$ $1/2$ $1/2$ $1/2$ $1/2$ $1/2$ $1/2$ $1/2$ $1/2$ $1/2$ $1/2$ $1/2$ $1/2$ $1/2$ $1/2$ $1/2$ $1/2$ $1/2$ $1/2$ $1/2$ $1/2$ $1/2$ $1/2$ $1/2$ $1/2$ $1/2$ $1/2$ $1/2$ $1/2$ $1/2$ $1/2$ $1/2$ $1/2$ $1/2$ $1/2$ $1/2$ $1/2$ $1/2$ $1/2$ $1/2$ $1/2$ $1/2$ $1/2$ $1/2$ $1/2$ $1/2$ $1/2$ $1/2$ $1/2$ $1/2$ $1/2$ $1/2$ $1/2$ $1/2$ $1/2$ $1/2$ $1/2$ $1/2$ $1/2$ $1/2$ $1/2$ $1/2$ $1/2$ $1/2$ $1/2$ $1/2$ $1/2$ $1/2$ $1/2$ $1/2$ $1/2$ $1/2$ $1/2$ $1/2$ $1/2$ $1/2$ $1/2$ $1/2$ $1/2$ $1/2$ $1/2$ $1/2$ $1/2$ $1/2$ $1/2$ $1/2$ $1/2$ $1/2$ $1/2$ $1/2$ $1/2$ $1/2$ $1/2$ $1/2$ $1/2$ $1/2$ $1/2$ $1/2$ $1/2$ $1/2$ $1/2$ $1/2$ $1/2$ $1/2$ $1/2$ $1/2$ $1/2$ $1/2$ $1/2$ $1/2$ $1/2$ $1/2$ $1/2$ $1/2$ $1/2$ $1/2$ $1/2$ $1/2$ $1/2$ $1/2$ $1/2$ $1/2$ $1/2$ $1/2$ $1/2$ $1/2$ $1/2$ $1/2$ $1/2$ $1/2$ $1/2$ $1/2$ $1/2$ $1/2$ $1/2$ $1/2$ $1/2$ $1/2$ $1/2$ $1/2$ $1/2$ $1/2$ $1/2$ $1/2$ $1/2$ $1/2$ $1/2$ $1/2$ $1/2$ $1/2$ $1/2$ $1/2$ $1/2$ $1/2$ $1/2$ $1/2$ $1/2$ $1/2$ $1/2$ $1/2$ $1/2$ $1/2$ $1/2$ $1/2$ $1/2$ $1/2$ $1/2$ $1/2$ $1/2$ $1/2$ $1/2$ $1/2$ $1/2$ $1/2$ $1/2$ $1/2$ $1/2$ $1/2$ $1/2$ $1/2$ $1/2$ $1/2$ $1/2$ $1/2$ $1/2$ $1/2$ $1/2$ $1/2$ $1/2$ $1/2$ $1/2$ $1/2$ $1/2$ $1/2$ $1/2$ $1/2$ $1/2$ $1/2$ $1/2$ $1/2$ $1/2$ $1/2$ $1/2$ $1/2$ $1/2$ $1/2$ $1/2$ $1/2$ $1/2$ $1/2$ $1/2$ $1/2$ $1/2$ $1/2$ $1/2$ $1/2$ $1/2$ $1/2$ $1/2$ $1/2$ $1/2$ $1/2$ $1/2$ $1/2$ $1/2$ $1/2$ $1/2$ $1/2$ $1/2$ $1/2$ $1/2$ $1/2$ $1/2$ $1/2$ $1/2$ $1/2$ $1/2$ $1/2$ $1/2$ $1/2$ $1/2$ $1/2$ $1/2$ $1/2$ $1/2$ $1/2$ $1/2$ $1/2$ $1/2$ $1/2$ $1/2$ $1/2$ $1/2$ $1/2$ $1/2$ $1/2$ $1/2$ $1/2$ $1/2$	$\frac{2}{2}$	
1622R	C2036	Fender Cross Brace to Center Support		$\frac{2}{2}$	
1621R	C2039	Fender Braces to Bracket	$1/2$ $x_1 - 1/2$ $x_1 - 1/2$ $x_1 - 1/2$ $x_1 - 1/2$ $x_1 - 1/2$ $x_1 - 1/2$ $x_1 - 1/2$ $x_1 - 1/2$ $x_1 - 1/2$ $x_1 - 1/2$ $x_1 - 1/2$ $x_1 - 1/2$ $x_1 - 1/2$ $x_1 - 1/2$ $x_1 - 1/2$ $x_1 - 1/2$ $x_1 - 1/2$ $x_1 - 1/2$ $x_1 - 1/2$ $x_1 - 1/2$ $x_1 - 1/2$ $x_1 - 1/2$ $x_1 - 1/2$ $x_1 - 1/2$ $x_1 - 1/2$ $x_1 - 1/2$ $x_1 - 1/2$ $x_1 - 1/2$ $x_1 - 1/2$ $x_1 - 1/2$ $x_1 - 1/2$ $x_1 - 1/2$ $x_1 - 1/2$ $x_1 - 1/2$ $x_1 - 1/2$ $x_1 - 1/2$ $x_1 - 1/2$ $x_1 - 1/2$ $x_1 - 1/2$ $x_1 - 1/2$ $x_1 - 1/2$ $x_1 - 1/2$ $x_1 - 1/2$ $x_1 - 1/2$ $x_1 - 1/2$ $x_1 - 1/2$ $x_1 - 1/2$ $x_1 - 1/2$ $x_1 - 1/2$ $x_1 - 1/2$ $x_1 - 1/2$ $x_1 - 1/2$ $x_1 - 1/2$ $x_1 - 1/2$ $x_1 - 1/2$ $x_1 - 1/2$ $x_1 - 1/2$ $x_1 - 1/2$ $x_1 - 1/2$ $x_1 - 1/2$ $x_1 - 1/2$ $x_1 - 1/2$ $x_1 - 1/2$ $x_1 - 1/2$ $x_1 - 1/2$ $x_1 - 1/2$ $x_1 - 1/2$ $x_1 - 1/2$ $x_1 - 1/2$ $x_1 - 1/2$ $x_1 - 1/2$ $x_1 - 1/2$ $x_1 - 1/2$ $x_1 - 1/2$ $x_1 - 1/2$ $x_1 - 1/2$ $x_1 - 1/2$ $x_1 - 1/2$ $x_1 - 1/2$ $x_1 - 1/2$ $x_1 - 1/2$ $x_1 - 1/2$ $x_1 - 1/2$ $x_1 - 1/2$ $x_1 - 1/2$ $x_1 - 1/2$ $x_1 - 1/2$ $x_1 - 1/2$ $x_1 - 1/2$ $x_1 - 1/2$ $x_1 - 1/2$ $x_1 - 1/2$ $x_1 - 1/2$ $x_1 - 1/2$ $x_1 - 1/2$ $x_1 - 1/2$ $x_1 - 1/2$ $x_1 - 1/2$ $x_1 - 1/2$ $x_1 - 1/2$ $x_1 - 1/2$ $x_1 - 1/2$ $x_1 - 1/2$ $x_1 - 1/2$ $x_1 - 1/2$ $x_1 - 1/2$ $x_1 - 1/2$ $x_1 - 1/2$ $x_1 - 1/2$ $x_1 - 1/2$ $x_1 - 1/2$ $x_1 - 1/2$ $x_1 - 1/2$ $x_1 - 1/2$ $x_1 - 1/2$ $x_1 - 1/2$ $x_1 - 1/2$ $x_1 - 1/2$ $x_1 - 1/2$ $x_1 - 1/2$ $x_1 - 1/2$ $x_1 - 1/2$ $x_1 - 1/2$ $x_1 - 1/2$ $x_1 - 1/2$ $x_1 - 1/2$ $x_1 - 1/2$ $x_1 - 1/2$ $x_1 - 1/2$ $x_1 - 1/2$ $x_1 - 1/2$ $x_1 - 1/2$ $x_1 - 1/2$ $x_1 - 1/2$ $x_1 - 1/2$ $x_1 - 1/2$ $x_1 - 1/2$ $x_1 - 1/2$ $x_1 - 1/2$ $x_1 - 1/2$ $x_1 - 1/2$ $x_1 - 1/2$ $x_1 - 1/2$ $x_1 - 1/2$ $x_1 - 1/2$ $x_1 - 1/2$ $x_1 - 1/2$ $x_1 - 1/2$ $x_1 - 1/2$ $x_1 - 1/2$ $x_1 - 1/2$ $x_1 - 1/2$ $x_1 - 1/2$ $x_1 - 1/2$ $x_1 - 1/2$ $x_1 - 1/2$ $x_1 - 1/2$ $x_1 - 1/2$ $x_1 - 1/2$ $x_1 - 1/2$ $x_1 - 1/2$ $x_1 - 1/2$ $x_1 - 1/2$ $x_1 - 1/2$ $x_1 - 1/2$ $x_1 - 1/2$ $x_1 - 1/2$ $x_1 - 1/2$ $x_1 - 1/2$ $x_1 - 1/2$	3	- 1
1622R	C2040	I U Fonder to Support Angle	. \ 1/2"x1-1/2"	3	
1622R	$\begin{array}{c} \mathrm{C2041} \\ \mathrm{C2042R} \end{array}$	P H Platform Support to Fender Support Angle.	1/2"x1-1/2"	3	
1622R	C2042R C2043R	L. H., Platform Support to Fender Support Angle.	1/2 X1-1/4	3	
$1622\mathrm{R} \\ 1622\mathrm{R}$	C2043R C2047	Platform Cross Angle to Platform Support	1/2''x1-1/2''	4	- 1
1619R	D87R	Control Levers to Quadrant	3/8"x3-1/2"	1	

Part Number	For Attaching	NAME AND DESCRIPTION	Size	Quan- tity Used	Plate No.
1611R 1611R	D564 D572	MACHINE BOLTS WITH SQUARE NUTS —Continued Radiator Curtain Bracket to Radiator	5/16"x1"	1	
101110	2012	Radiator Curtain Bracket to Radiator	5/16"x1"	1	
1935R 1893R	AC229 AC242	MACHINE BOLTS WITH HEX. NUTS In Clutch Driving Disk. Citrus Grove Fender to Cross Angle, R. H	1/2"x3-1/2"	2	
1893R D1767	AC243 AC733	Ultrus Grove Fender to Cross Angle, I. H	5/16" v1-1/9"	2 2	
D1767	AC734	Steering Arm to Spindle, R. H. Steering Arm to Spindle, L. H.	1 1/9"/v3"	$\begin{array}{ c c }\hline 1\\ 1\end{array}$	
D1767 D1767	AC735 AC736	Steering Arm to Spindle, R. H. Steering Arm to Spindle, L. H.	1/2"x3"	1 1	
$egin{array}{c}  ext{D1767} \  ext{1930R} \end{array}$	AC737 AC788	Steering Arm to Shaft	1/9//-2//	1	
1927R	AC971	Upper Water Pipe to Cylinder Head  Exhaust Elbow to Manifold	1 /9" -1 -1 /9"	$\begin{array}{c c} 2 \\ 4 \end{array}$	
1930R 1929R	AC977 AC1059	Front Fan Bearing Housing Power Lift Housing to Power Shaft Housing	1/9//	$\frac{1}{2}$	
1928R D597	AD829 C98R	Muffler, Lower Elbow to Manifold Gear Shift Arm to Gear Shift Lever	1/2"x1-3/4"	4	
1930R C684	C1055 C1270	In Scraper Blade Holder	1/2"x2_1/4"	$\begin{array}{ c c }\hline 1\\ 4 \end{array}$	
C684	C1271	L. H., Radius Rod to Front Axle.	3/4"x4-3/4" 3/4"x4-3/4"	$\begin{array}{c c} 2 \\ 2 \end{array}$	
1959R 1930R	C2149R C2281	Differential Shaft Cover Steering Shaft Support to Clutch Lever Support	5/8"v7-1/9"	2	
1940R 1970R	C2283R C2329R	Control Quadrant to Steering Shaft Support	1/2"x5-1/2"	$\frac{2}{1}$	
1903R	D1987R	Pedestal ŠupportOil Filter Body to Base	3 /4"v5_1 /9"	$\frac{2}{2}$	
Good	A G105	MACHINE BOLTS WITHOUT NUTS	·	_	
C981 C1385	AC125 C325R	Flywheel to Crankshaft. In Spindle Gear.	3/4"x5"	2	
C1385 C2014	C326R C2011	In Steering Arm Gear	5 /Q// <del>~</del> 9//	1	
02011	02012	Drawbar to Front Cross Member	1"x2"	2	• • • •
2326R	AC352 AC810	STOVE BOLTS AND MACHINE SCREWS Drag Link Dust Cover Screw	3/16"x5/8"	1	
2326R 2326R	AC827	Citrus Grove Fender to Dust Shield R. H., Front Dust Shield to Fender.	3/16''x5/8'' 3/16''x5/8''	$\frac{1}{2}$	
2326R 2392R	AC828 AC850	L. H., Front Dust Shield to Fender. L. H., Front Dust Shield to Fender.	3/16"x5/8"	3	
D1144 E2062	AC851 C620	Governor Lever Shaft Screws. Rear Axle Nut Cover to Housing, R. H. and L. H.	1/4"x5/8" No. 10-32x7/16"		
E2063	C910	Cover	5/16-18x1/2"	6	
C986	C950	Governor Lever to Shaft	1/4-20x3/4" No. 10-32x1/2"	= 1	
${f E2062} \ {f 2334R}$	C1453	Rear Axie Nut Cover to R. H. and L. H. Cover	5/16-18x1/2" 5/16x1"	6	
÷		HEXAGON NUTS		-	• • • •
D1771 1506R	AA380 AC47	Steering Wheel to Shaft. On Pulley Brake Set Screw.	3/4" 1/2"	1	
1506R 1513R	AC251 AC257	Manifold to Cylinder (Studs)	1/2"	1	
1512R	AC272	L. H., Differential Quill to Main Case	3/4" 5/8"	- 1	
1512R 1512R	AC350 AC374	L. H., Differential Quill to Main Case	5/8" 5/8"	7	
1512R 1512R	AC375 AC386	render Support to Housing, L. H	5/8"	2	 
1520R	AC446	On Pulley Brake Set Screw	5/8" 1/2"		
1512R 1512R	AC520 AC553	L. H., Differential Quill to Main Case	5/8" 5/8"	2	
1513R 1513R	AC619 AC647	Cylinder to Main Case	3/4"	9	
1506R	AC694	Manifold to Cylinder (Studs)	3/4" 1/2"		
1512R 1495R	AC789 AC1117	L. H., Differential Quill to Main Case	5/8" 1/2"	7	
1506R 1506R	C107R C248R	Reverse Shaft Collar Set Screw	1/2"	1 .	
1512R	C250R		1/2" 5/8"	16	

Order Part Number	For Attaching	NAME AND DESCRIPTION	Size	Quan- tity Used	Plate No.
		HEXAGON NUTS—Continued			
506R	C262R	Steering Gear Housing to Case	1/2''	2	
512R	C296R	D H Differential Quill to Main Case	5/8''	7	
512R	C302R	Front End Stude to Radiator	3/4''	2	
513R	C302R	Front End to Cose	0/4	3	
506R	C322R	Steering Gear and Worm Housing	1/2"	2	
512R	C340R	P H Differential Quill to Main Case	0/8	7	
512R	C354R	Company Dlade Holder Set Scrow	5/8′′	4	
.512R	C367R	I Lug to Rear Wheel (Wide Tread and "P")	3/4	1	
512R	C392R	I R H Difforential Chill to Mail Case	5/8"	7	
512R 512R	C413	$\perp$ <b>Poor Whool to Ayle (R. H. 6: L. H., 6)</b>	5/8"	12	
520R	C426	Dorrorgo Shoft to Case (Screw)	1/4	1	
513R	C618	I I H Main Rearing Additisting Screw	0/4	1	
D528	C904	On Throttle Red	1/4	1	1
506R	C921	Digton Pin to Pigton (Screws)	1 1/4	2	
D528	C924	On Spark Control Rod	1 1/4"	1	
D528	C925	On Speed Control Rod	1/4"	1	
1514R	C927	Clutch Operating Rod	9/10	1	
512R	C945	Platform to Rear Axle Housing Studs	5/8"	4	
521R	C977	On Adjusting Screw Steering Gear Shalt	5/8"	1	
1521R 1520R	C978	On Ston Screws to Steering Gear	1/4"	2	
1520K 1513R	C981	Flywheel Rolts	3/4"	2	
	C1018	Control Tube Set Screw (Nut)	3/0	1	
1493R	C1018	On Rear Axle Housing Stud	5/8"	1	
L512R		Sampar Blade Set Screw	5/8"	1	
1512R	C1055	Drawbar to Housing Cap Screw (Rear)	1"	2	
1516R	C1214	Hayfield Over band Support to Wheel Rim Bolts.	$\bar{3}/4''$	3	
1513R	C1267	On Gear with Shaft, Power Shaft Bevel Gear	- / -		
C535	C1412	(Slotted)	1''	1	
4 400 D	01.405	Clamp, Air Cleaner Stack Elbow		2	
1493R	C1465	On Front Axle Pivot Pin Bolt	3/8"	1	
1493R	C1539	Cylinder Head to Cylinder	5/8"	16	1
1512R	C1626R	Manifold to Cylinder (Studs)	1/2"	4	
1506R	C1627R	Cylinder Head to Cylinder (Study)	5/8"	16	
1512R	C1701R	Piston Pin to Piston on Set Screw	1/2"	i	
1495R	C1704	On Throttle Rod and Joint	$ \hat{1}/\hat{4}''$	$\bar{2}$	1
D528	C1706	On Throttle Rod and Joint	5/8"	$1\bar{2}$	
1512R	C1716	Rear Wheel to Axle (R. H., 6; L. H., 6)	5/8"	1	
1521R	C1764	On Wrist Pin Set Screw (Jam Nut) On Clutch Foot Trip Rod	3/8"	Ī	
1493R	C1788	On Clutch Foot Trip Rod	1/2"	4	
1506R	C1791R	Manifold to Cylinder (Studs)	1/2"	$\overline{4}$	
1506R	$ \mathrm{C1908R} $	Manifold to Cylinder (Studs)	5/8"	Î	
1521R	C1925	On Wrist Pin Set Screw (Jam Nut)	5/8"	$1$ $\bar{7}$	
1512R	C2001R	R. H., Differential Quill to Main Case	1/9//	li	
C1592	C2347	Lamp, Support	3/8"	î	
1493R	D87R	Spark and Speed Lever Control (Extra Nut)	9/4//	ī	1
1513R	D174	R. H., Main Bearing Adjusting Screw	5/4	Î	
1512R	D330	Clutch, Operating Lever Bolt	9/8"	Î	
1513R	D411	Chada Liig Rolf to Wheel	1 3 /4	3	
1513R	D411	Road Rand Support Bolt to Rear Wheel	13/4	li	
1506R	D622	Shift Shaft Set Screw to Case	1 1/Z	$\frac{1}{2}$	::
1513R	D897	Seat Spring to Case Studs	3/4"	1	
1513R	D2184	Hook Bolt	3/4"	1	
		HEXAGON NUTS—CASTELLATED	0 4 2		
D1661	AC229	On Clutch Driving Disk Bolts	9/16"	2	
C538	AC752	Rear Ayle to Sprocket	.   1-1/2"	1	
C1592	C420	Cam Follower Adjusting Screw Lock Nut (Plain)	.   1/2"	1	
C535	C437	Differential Shaft to Brake Drum	.11''	1	
C535	C660	Each End of Spline Shaft	.  1"	1	
C985	C678	Steering Wheel to Shaft (Plain)	.   7/8"	1	
D1661	C725	Goor to Oil Pump Drive Shaft	.   9/16''	1	
1304R	C791	Differential Gears to Differential Housing Bolt	.   1/2"	8	
C985	C1024	On Each End of Tie Rod to End (Plain)	.   7 /8"	2	-
D1661	C1193	Governor Shaft Ends	. 9/16"	2	-
C1661	C1194	Fan Shaft Ends	9/16"	2	
C2072	C2054	Governor Shaft Ends	. 5/8"	2	-
		RIVETS-R. I. HEAD			
T) 49¢	A C202	R. H. and L. H. Brake Drum to Hub	. 3/8"x1"	6	
D436 D430	AC208	In Speed Change Lever	3/16"x5/8"	2	
	AC226	III pheer change meter	1 -1-010	1	1

Order Part Number	For Attaching NAME AND DESCRIPTION		Size	Quan- tity Used	Plate No.
1561R C1399 D479 D478 D443 D478	AC286 C347 C636 C941 C1371 C1573	RIVETS—R. I. HEAD—Continued Swinging Drawbar. Worm Wheel to Hub (Power Lift) Brake Pedal to Brake Lever. Hood Clamp to Hood. Road Band Support to Road Band Hood Clamp to Hood.	1/4"x3/4"   3/16"x3/8"   1/2"x1.7/8"	1 7 2 2 5 2	
C546 C546 D1416 D1416 2188R	AC71 AC72 AC861 C457 D1040R	RIVETS—C. S. HEAD Yoke to Sliding Gear Fork (Low and Reverse) Yoke to Sliding Gear Fork (High and Intermediate) Seat Latch Bracket to Seat Support Yoke, Shift Fork Air Cleaner to Flange	3/8"x1-1/2" 3/8"x1/4" 3/8"x1/4"	2 2 4 2 6	
D695 D695 D1592 D695 D1520	C1087 D385 D385R D468 D468	RIVETS—SPLIT BRASS Lining to Brake Band. Lining to Pulley Brake. Lining to Pulley Brake. Fuel Tank Cushion to Bracket. Fuel Tank Cushion to Support.	5/32"x1/2" 9/64"x7/16" 5/32"x1/2"	12 4 5 2 4	

#### LOCK WASHERS COTTER KEYS

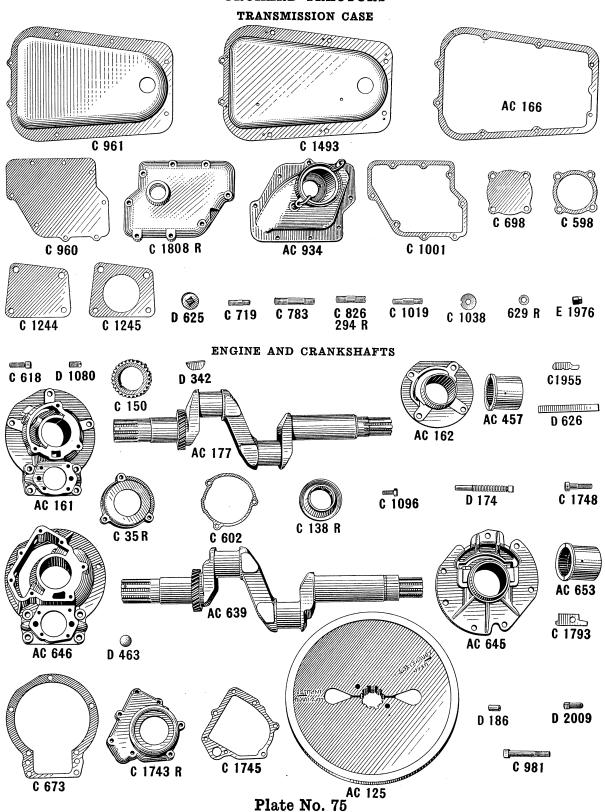
Size 3/64"	No.	Length			Diameter		
	C1320	Length	3/32'' .	1/8"	3/16"	1/4′′	3/8′′
3/16"	D603	1/2"	1730R				
1/4"	1729R	5/8′′		1732R	1		
5/16"	1721R	3/4′′			D339		
3/8′′	1722R	1′′	1731R	1735R	1741R		
1/2"	1724R	1-1/4′′			1742R		
5/8′′	1726R	1-1/2"		1737R	1743R		
3/4′′	1728R	2''		1738R	2215R	1748R	
1''	1882R	3-1/2"					M23

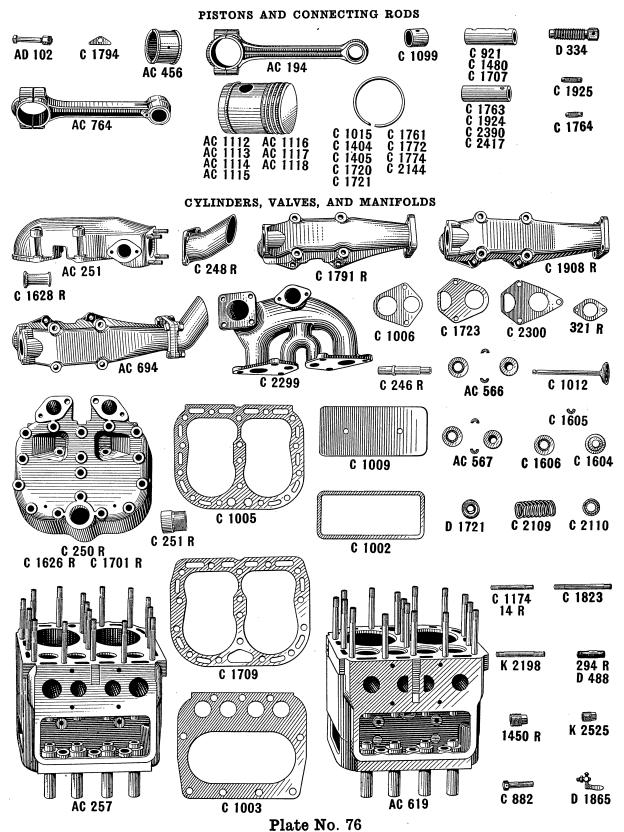
## CASTINGS SOLD ONLY AS ASSEMBLIES FOR GENERAL PURPOSE, WIDE TREAD, AND ORCHARD TRACTORS

· · · · · · · · · · · · · · · · · · ·		<del></del>		
Casting	NAME AND DESCRIPTION	Order	Page	Plate
Number		Part Number	No.	No.
C32R	Main Bearing Housing with Cap, R. H.	AC162	154	75
C33R	I Main Dearing Housing with Cap L H	A C 1 G 1	$154 \\ 154$	
C84R	Dunitie and Kindekie, From, wheel	AC188	$\frac{134}{173}$	91
C126R	Pulley with Cone, Bushing and Gear	AC130	166	
C127R	I DISK, CHULCO DEIVING WITH BOILS	AC229	166	84
C132R	Fork, Shift, High and Intermediate, Complete	AC72		
C133R	Fork, Shift, Low and Reverse, Complete	AC71	167	8 <b>5</b>
C148R	Gear, Spline Shaft.		167	85
C149R	Quill, Spline Shaft, Complete with Bearing Cup	AC79	166	
C167R	HUD USD WITH OIL BUTTING	AC176	166	
C178R	Hub Cap with Oil Fitting Bearing, Cam Shaft with Cup, R. H.	AC119	173	
C179R	Bearing, Cam Shaft with Cup, L. H.	AC80	156	
C210R	Spider, Intermediate, with Gear.	AC81	156	
C211R	Spider, High and Low, with Gears.	AC150	168	
C225R	Crankshaft with Gear	AC149	168	85
C226R	Connecting Rod Complete	AC177	155	
C226R	Connecting Rod, Complete Connecting Rod and Cap with Piston Pin Bushing	AC193		
C241R	Flywheel with Bolts and Dowel Pin.	AC194	155	
$\widetilde{\mathrm{C242R}}$	Rear Axle Housing, R. H., with Studs and Snap Rings	AC125	154	
C243R	Rear Avie Housing, It. II., with Stude and Snap Kings.	AC212	168	
C253R	Rear Axle Housing, L. H., with Studs and Snap Rings	AC213	168	
02001	Quadrant, Control, with Clutch Lever Pivot Bolt	AC520	159	79

### CASTINGS SOLD ONLY AS ASSEMBLIES FOR GENERAL PURPOSE, WIDE TREAD, AND ORCHARD TRACTORS (Continued)

	WIDE TREAD, AND ORGHARD TRACTORS (COMM		р.	D! -
Casting Number	NAME AND DESCRIPTION	Order Part Number	Page No.	Plate No.
C255R	Front Axle with Steering Spindle Bushings	AC185	172	91
C292R	Steering Arm. R. H., with Bolt	AC733	175	
C293R	Steering Arm, L. H., with Bolt	${ m AC734} \ { m AC451}$	$\begin{array}{c c} 175 \\ 161 \end{array}$	
C294R C295R	Strainer, Complete	AC251	156	
C297R	Quill, Differential Shaft, L. H., with Snap Ring and Dowel Pin	AC272	168	
C300R	Case, Transmission, Main	AC255		
C301R	Cylinder, 5-3/4", Complete with Studs, Valve Guides, Valves and Springs	AC256 AC886	156	
$\begin{array}{c} { m C301R} \\ { m C301R} \end{array}$	Cylinder with Pistons, Rings and Gaskets	AC257	156	
C303R	Com Shaft with Woodruff Koy	AC564	156	77
C304R	Gear, Cam Shaft, Complete with Governor Drive Gear	AC276	156	
C306R	Case, Governor, with Plug	AC344 AC737	$\begin{array}{ c c c }\hline 158\\175\end{array}$	
C324R C333R	Steering Arm, with Bolt, Front	AC371	173	
C334R	Front Wheel, with Bolts (Disk Type)	AC847	173	
C336R	Sleeve, Steering Spindle with Pin	AC416	174	
C341R	Quill, Differential Shaft, L. H., with Snap Ring	AC350	168	
C342R	Power Shaft Housing	AC386 AC397	$  189 \\   168$	
C344R C345R	Rear Axle Housing, L. H., with Studs and Snap Rings	AC398	168	
C350R	Quill. Spline Shaft. Complete, with Bearing Cup	AC176	166	
C353R	Power Lift Worm Wheel Hub	AC388	190 166	
C365R	Brake, with Lining, Pulley	AC446 AC454	169	
C373R C376R	Steering Arm, R. H., with Bolt	AC735	175	
C377R	Steering Arm, L. H., with Bolt	AC736	175	
C383R	Front End Support	C302R	173	
C388R	Rear Axle Housing, R. H., with Studs and Snap Rings	AC503 AC504	$  \begin{array}{c} 169 \\ 169 \end{array}$	
C389R C390R	Front End Support	C1275R	175	
C391R	Hub with Races, Front Wheel	AC513	173	
C397R	Cam Shaft with Woodruff Key	AC564	156	
C1274R	Front Pedestal with Steering Arm Bushings	AC408 AC520	174	
m C1596R $ m C1645R$	Qually, Differential Shaft, L. H., with Snap Ring and Dowel Pin	AC272	168	
C1667R	Spindle and Knuckle Front Wheel	AC631	173	
C1676R	Oughtent Control with Clutch Lever Pivot Bolt	AC520	159	
C1700R	Cylinder, 6", with Studs and Guides. Cylinder, 6", with Studs, Guides and Valves.	AC620	156	
$ m C1700R \ C1700R$	Cylinder, with Pistons, Rings and Gaskets	AC888		3
C1700R	Cylinder, with Pistons, Rings and Gaskets	AC887		3
C1733R	Case, Transmission, Main	AC652	154	
C1734R	Crankshaft, with Gear	$\begin{array}{c c} AC639 \\ AC640 \end{array}$	177	
$ m C1737R \ C1740R$	Main Bearing Housing, R. H., with Cap.		154	
C1741R	Main Bearing Housing, L. H., with Cap	.  AC646	15	
C1795R	Radiator Top Tank	$\begin{array}{c c} C256R \\ AC747 \end{array}$	163	
C1821R	Cover, Air Cleaner, with Bail		18	
m C1822R $ m C1878R$	Front Ayle with Rushings	.   AC774	17	
C1900R	Rear Axle Housing R. H., with Studs and Snap Rings	.   AC817		9 86
${ m C1901R}$	Rear Axle Housing, L. H., with Studs and Snap Rings	.  AC818	16	
C1909R	Upper Water Pipe, with Bearing Cup Pin	AC763	$\begin{array}{ c c c c } & 16 \\ & 15 \end{array}$	
$\begin{array}{c} \mathrm{C1922R} \\ \mathrm{C1922R} \end{array}$	Connecting Rod, with Piston Pin Bushing	. AC764	15	
C2002R	Quill. Differential Shaft, L. H., with Snap Ring	. AC789	16	8 85
C2020R	Front Wheel with Races	.  AC830	17	
C2135	Upper Water Pipe, with Bearing Cup Pin	AC909 AC933	16 16	
$egin{array}{c}  ext{C2168R} \  ext{C2234R} \end{array}$	Cover and Stack, Air Cleaner	. AC955	18	
C2295R	Housing with Sleeve Pin. Front Fan Bearing	. AC977	16	5 78
C2310R	Case, Transmission	. AC1021	15	
C2351R	Housing with Bushings and Oil Seal, Power Lift	AC1059 AC49	$\begin{array}{ c c c c c c c c c c c c c c c c c c c$	
$_{ m D363R}^{ m D92R}$	Screw Head, and Stud, Fuel Tank Filler Cap	AD97	16	
D363R	Screw Head, and Stud, Radiator Filler Cap	.   AD97	16	2  81
D815R	Body, Oil Indicator	. AC434	16	
$_{ m D1082R}$	Nut. Front Wheel Bearing with Cap Screw	. AD452	17	
$rac{ ext{D1919R}}{ ext{D1920R}}$	Muffler, Lower, Elbow	AD894	15	
D1920R D1987R	Body, with Bolts, Oil Filter	. AC954	16	81 80
D2056R	Base, Oil Filter with Plugs		16	81   80





#### CAM SHAFT

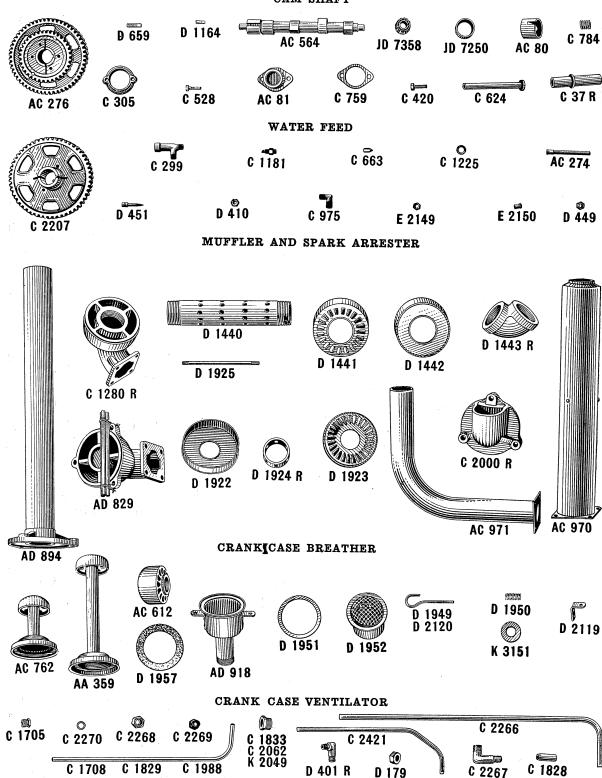
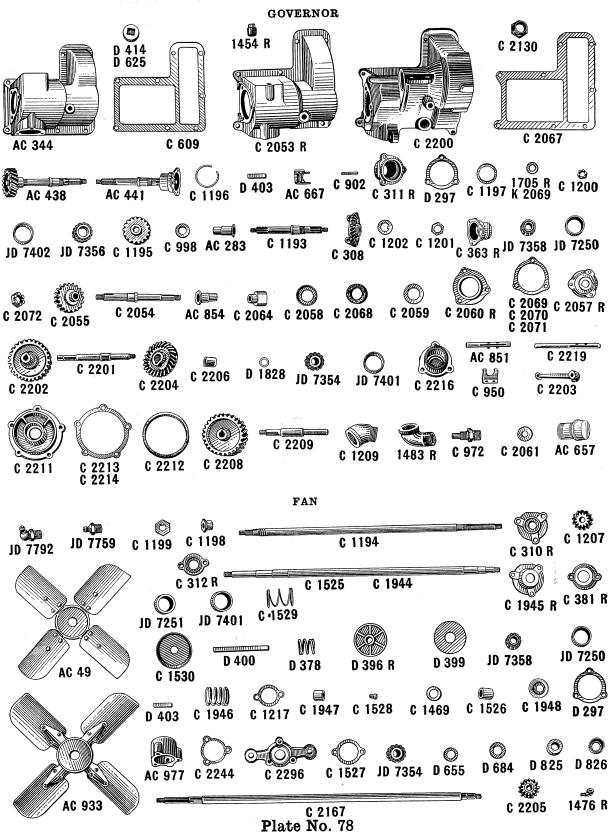


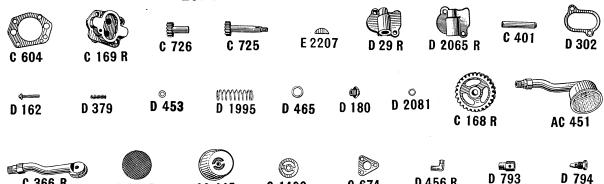
Plate No. 77



#### CONTROLS C 2278 C 927 C 2017 C 2279 C 447 C 1679 C 2282 D 87 R D 2031 D 1994 D 330 C 1595 D 393 R C 2379 K 2172 C 957 C 1677 C 954 C 1019 $C\ 22\bar{8}0$ C 1018 © C 912 C 2284 C 2283 R AC 520 AC 959 0 C 900 C 956 C 1665 C 1706 C 906 C 925 AC 625 D 157 C 924 C 2063 C 2285 C 2228 AC 611 AC 623 C 2286 C 2245 C 2227 C 2226 C 2246 R C 2056 R C 1091 C 261 R C 2247 © E 2057 Q. C 247 R AC 226 2226 R C 916 C 2073 D 453 C 994 629 R

Plate No. 79

#### LUBRICATING SYSTEM AND OIL PUMP



#### OIL FILTER AND INDICATOR

C 1490

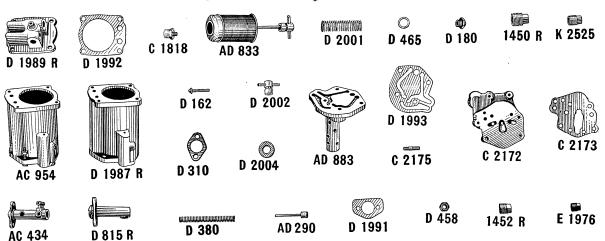
AC 445

D 456 R

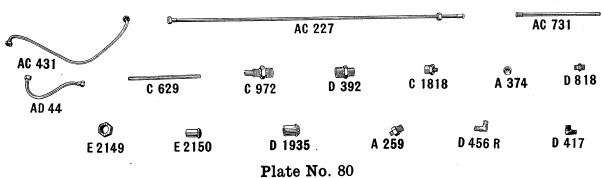
C 674

C 366 R

C 1115



#### OIL PIPES AND FITTINGS



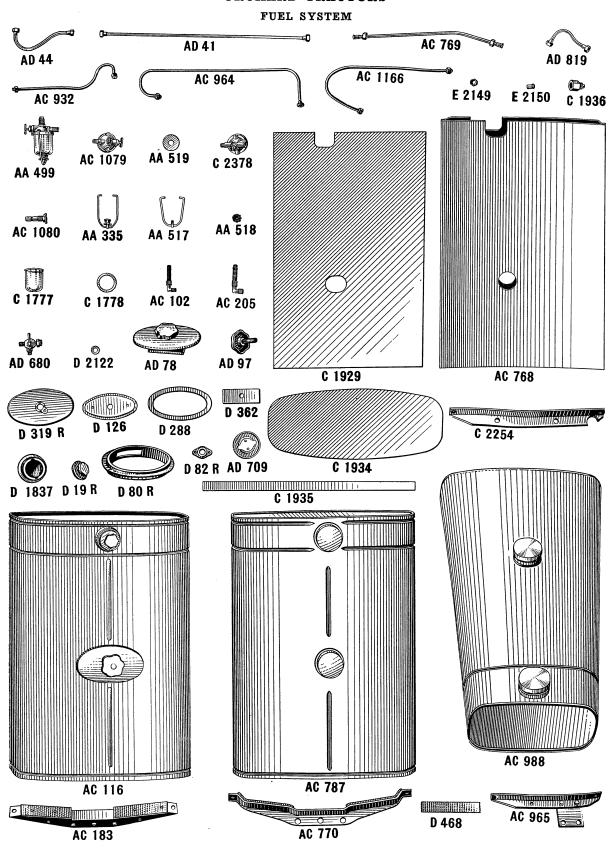
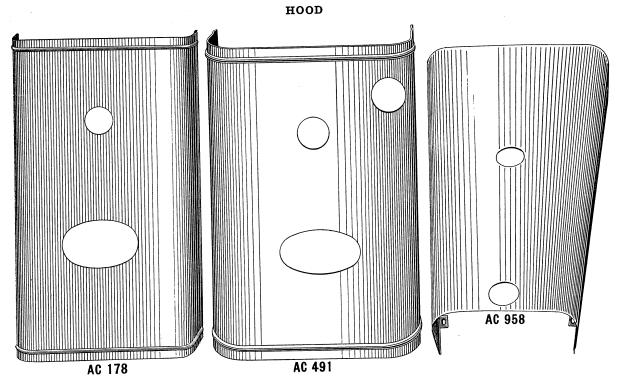
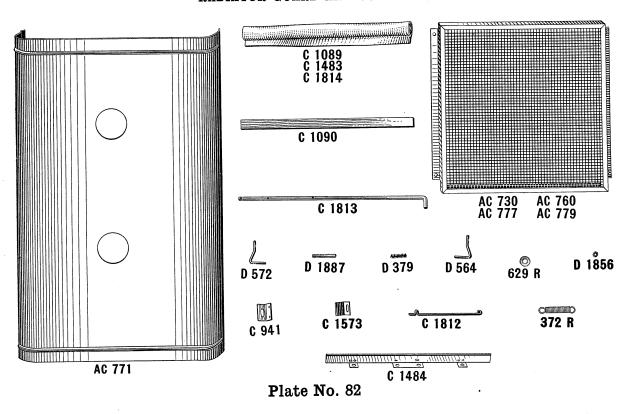



Plate No. 81

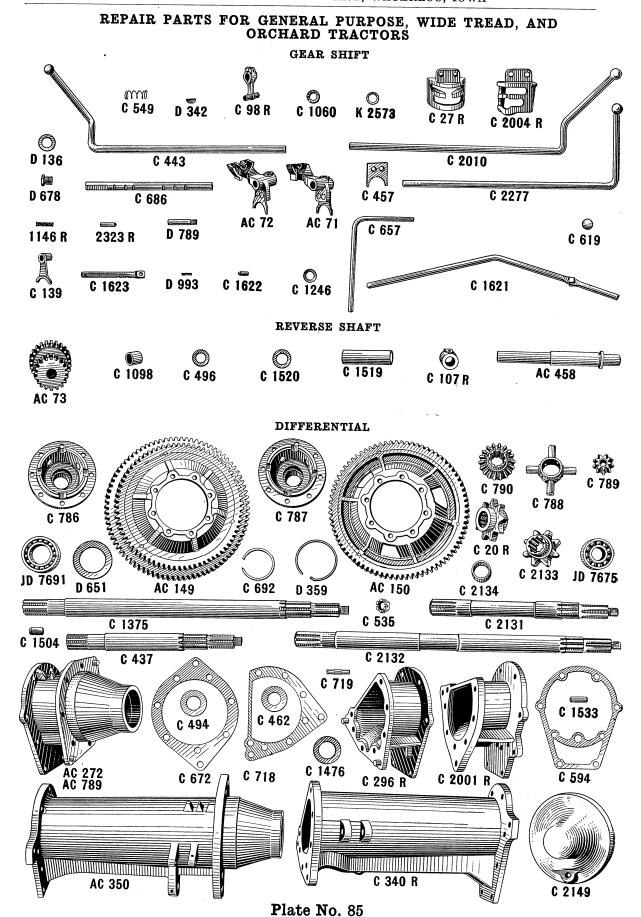


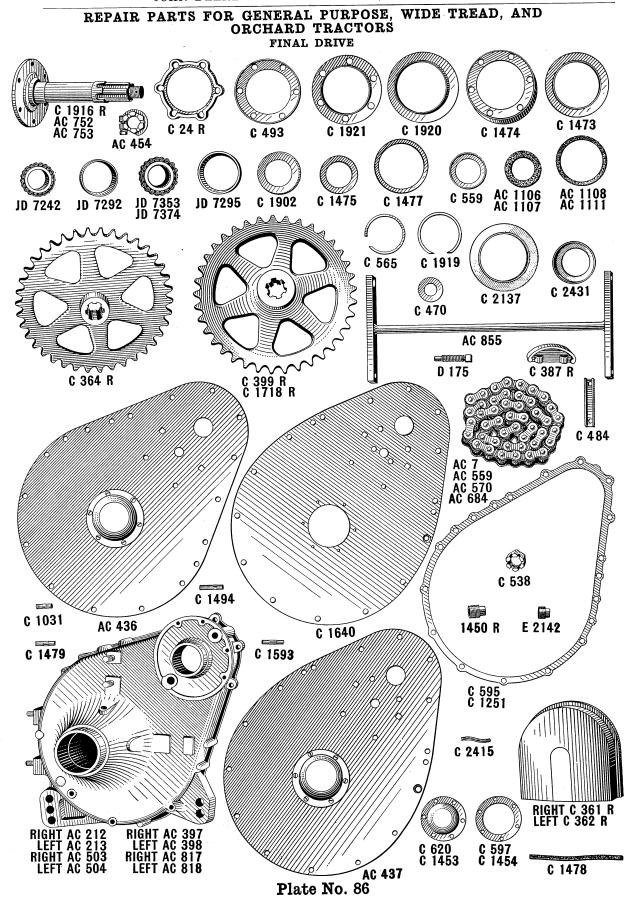
RADIATOR GUARD AND CURTAIN





PULLEY AND CLUTCH D 178 C 545 MM D 1997 D 385 c 732 **AC 446** C 171 R D 100 R C 603 C 172 R AC 237 C 1815 D 279 C 116 D 552 C 667 C 9 R \_ ■ D 377 C 643 C 404 C 74 R C 434 AC 699 C 932 C 834 D 355 AC 130 D 359 D 651 JD 7544 JD 7594 JD 7494 D 918 D 917 D 141 AC 229 C 184 R C 1738 C 614 C 142 R C 717 C 1735 R C 1736 R C 1739 SPLINE SHAFT D 136 D 490 C 535 C 422 C 660 C 228 C 666 C 658 JD 7214 JD 7260 JD 7225 JD 7275 C 490 C 1620 R C 591 AC 176 Plate No. 84





REAR WHEELS AND REAR WHEEL EQUIPMENT

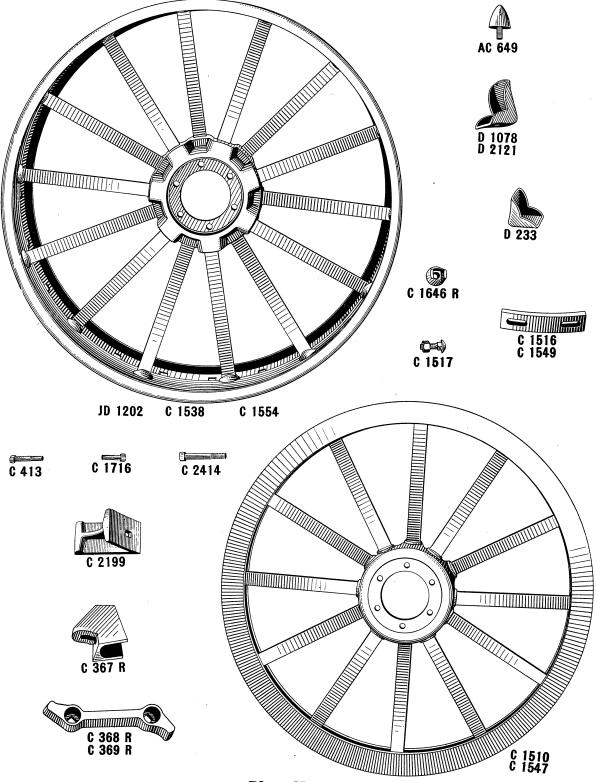
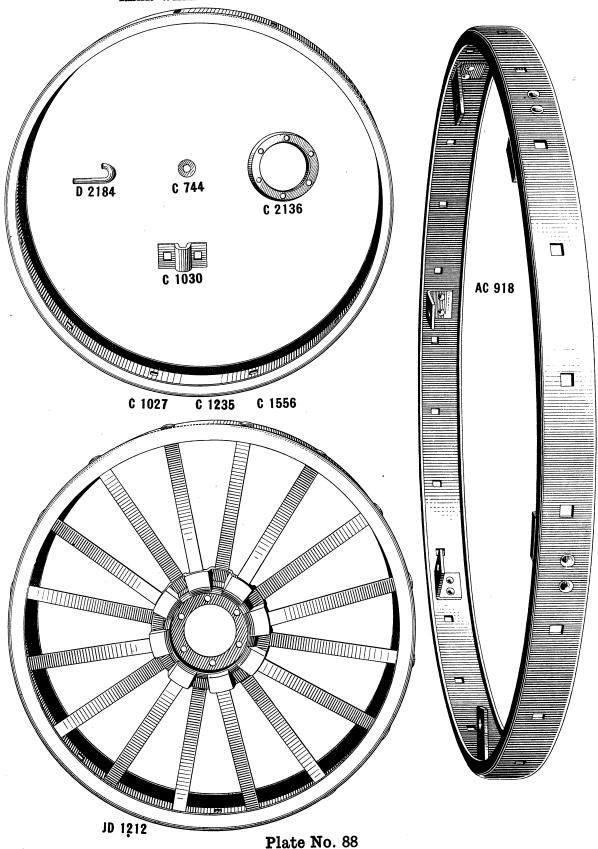
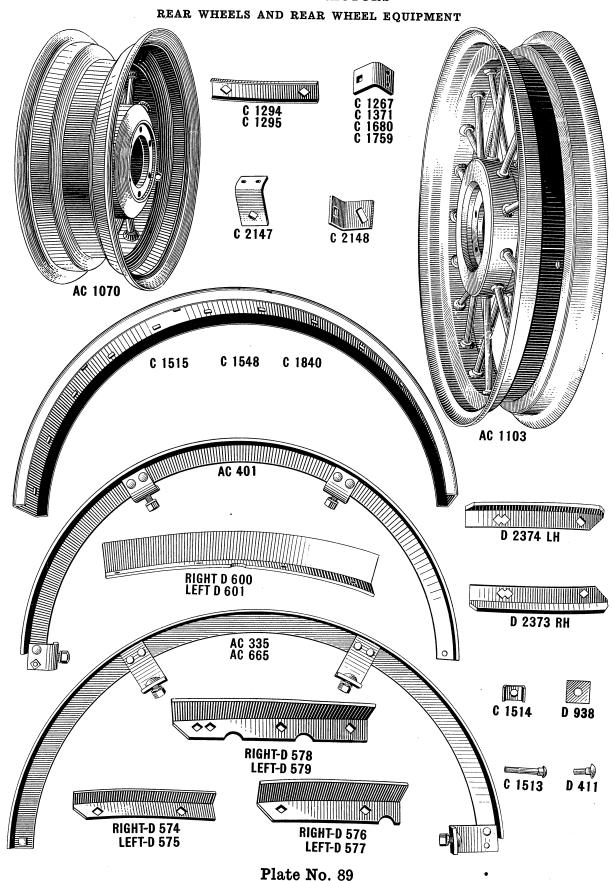


Plate No. 87

REAR WHEELS AND REAR WHEEL EQUIPMENT—Continued





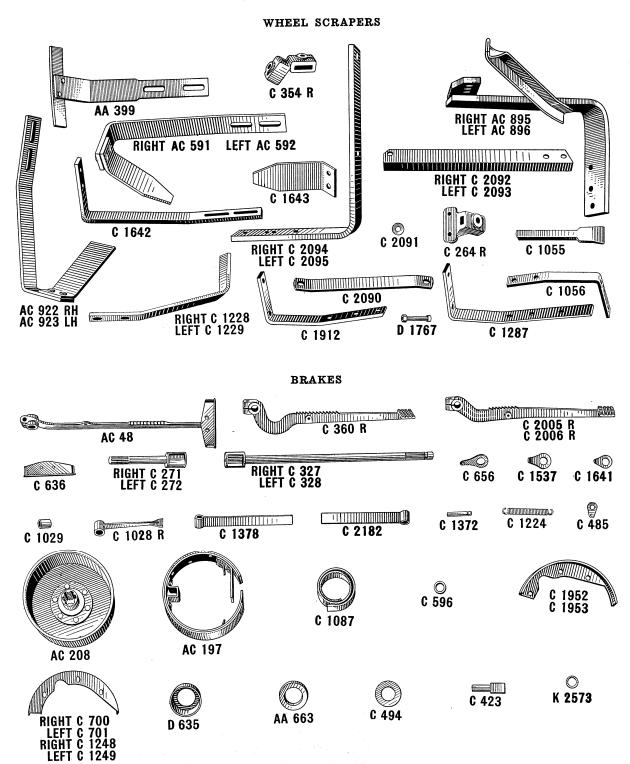
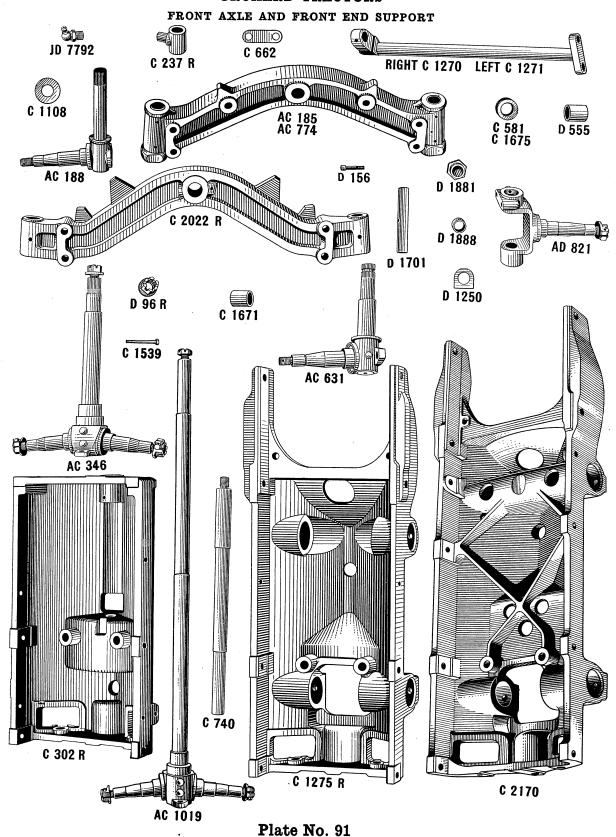
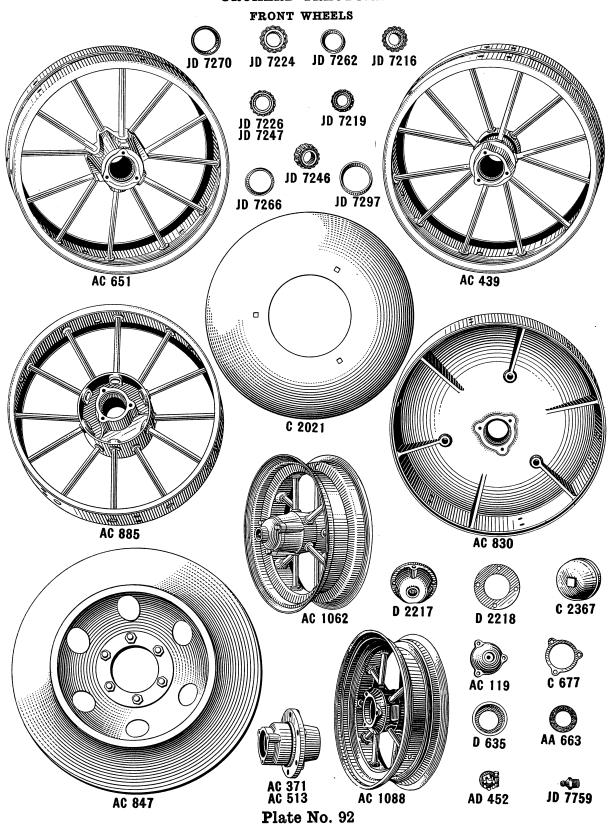
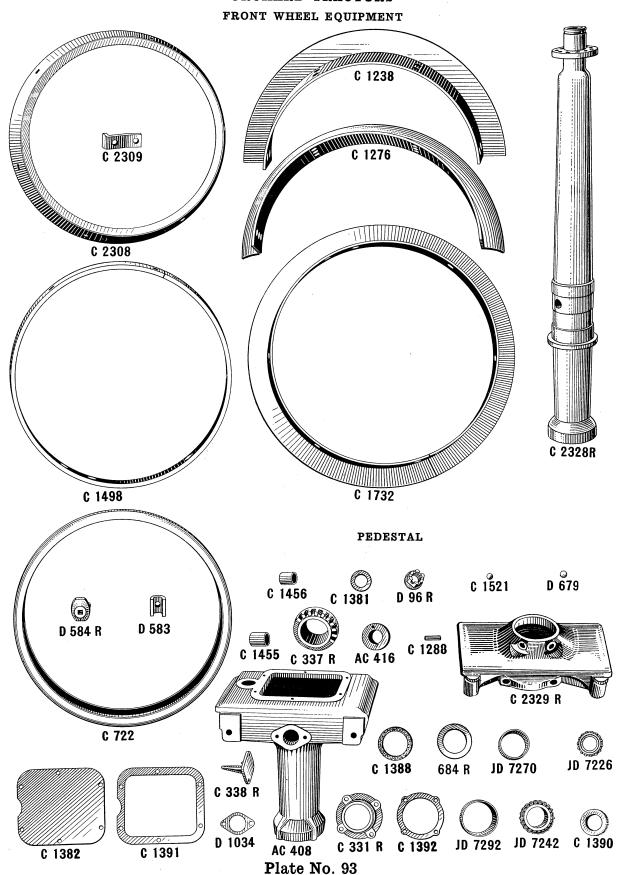


Plate No. 90







#### STEERING PARTS C 977 C 978 C 979 C 1220 C 276 R C 322 R C 1637 R C 1231 C 1242 C 321 R C 1020 A 275 C 275 R C 915 C 918 D 342 C 1021 C 2316 A 394 AC 427 C 1234 C 989 0 M C 909 C 2317 C 1102 C 2315 R D 743 C 1215 A 360 D 825 C 840 C 838 C 1373 C 2025 C 1109 C 1875 C 1024 (0 AC 775 AC 171 AC 352 AC 803 AC 429 C 2027 C 232 D 147 AC 733 AC 735 C 1876 R D 1767 C 1877 R AC 737 AC 736 AC 734 C 2023 R C 2320 C 2321 Minns - Min C 2024 R C 2319 R C 325 R C 326 R D 1898 C 2281 C 1059 C 2314 C 2321 C 2312 C 934 C 1639 C 2371 C 2370 R C 112 R C 2326 C 2325 AA 248 AC 1067 C 2088 JD 7205 JD 7297 JD 7402 JD 7253 C 2327 JD 7759 JD 7792 JD 7356

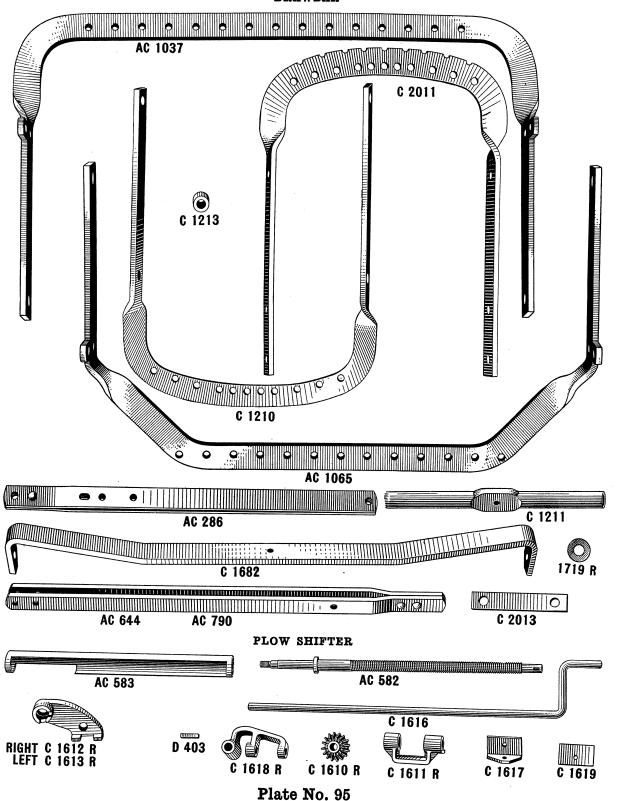
Plate No. 94

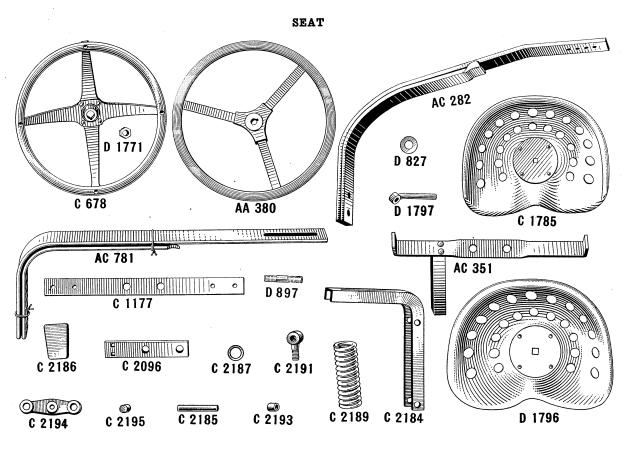
JD 7358

JD 7250

JD 7350

DRAWBAR





#### SWING SEAT

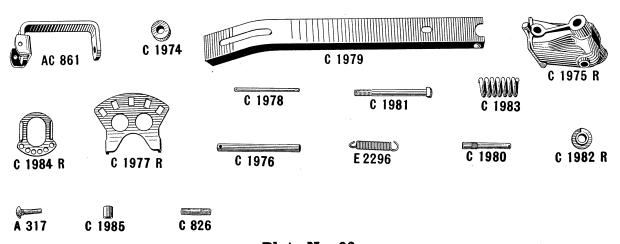


Plate No. 96




Plate No. 97

C 2045

© 629 R

RIGHT C 2040 LEFT C 2041

C 2046

C 1827

D 316

② 27 R

# REPAIR PARTS FOR GENERAL PURPOSE, WIDE TREAD, AND ORCHARD TRACTORS TOOL BOX AND TOOLS JD 7751 JD 7752 C 1579 C 1591 TINSTRUCTIONS STABLING STABLING D 1083 **AC 228** AD 840 D 2063 D 2064 E 2125 C 1219 FENDERS RIGHT AC 602 LEFT AC 603 RIGHT AC 873 LEFT AC 874 C 1648 RIGHT AC 810 LEFT AC 811 RIGHT AC 821 LEFT AC 822 C 1964

Plate No. 98

#### FENDERS-CONTINUED

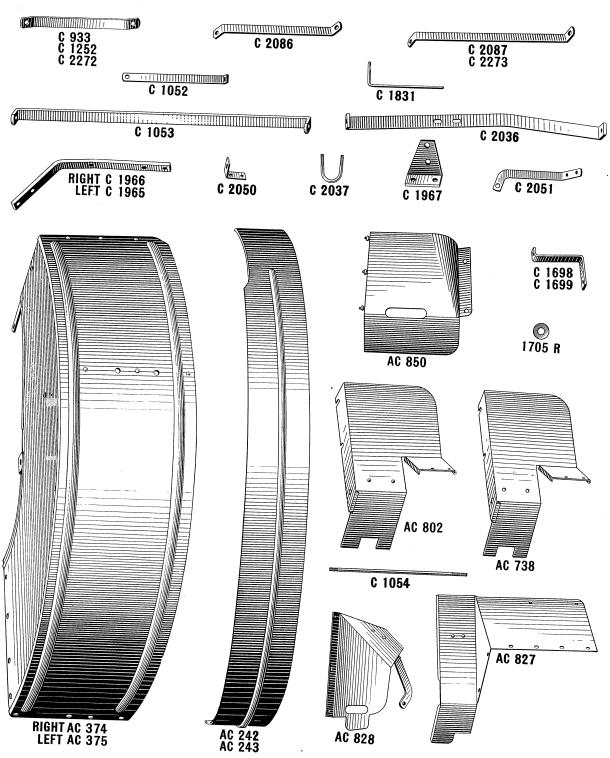



Plate No. 99



#### AC432 MAGNETO


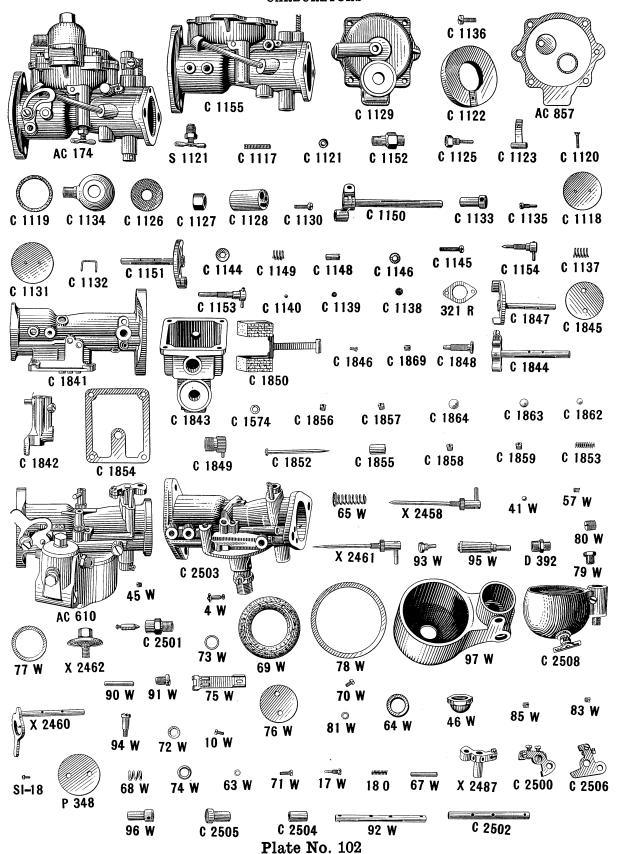



Plate No. 101

CARBURETORS



#### CARBURETORS—Continued



#### AUXILIARY AIR CLEANER AND STACK

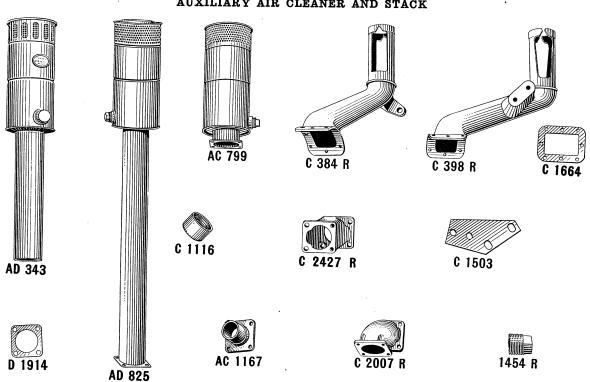


Plate No. 103

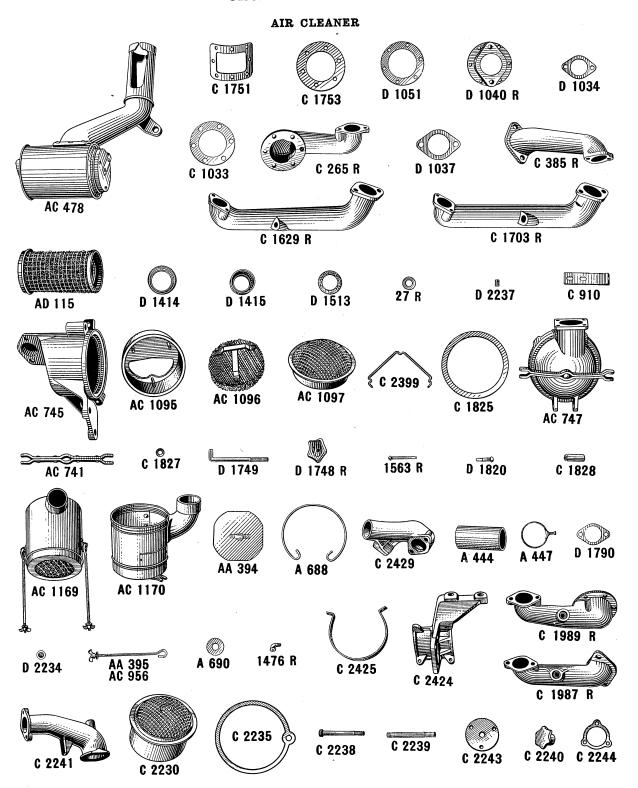
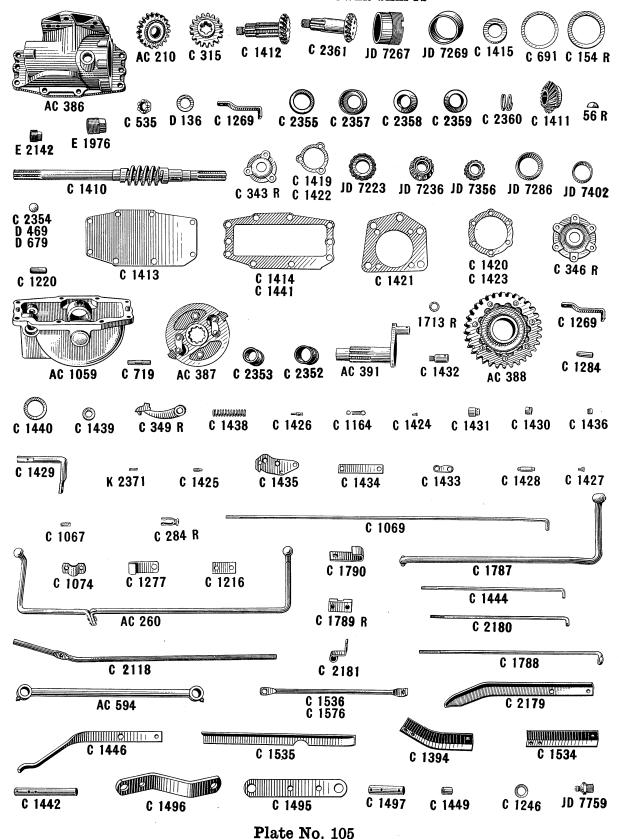
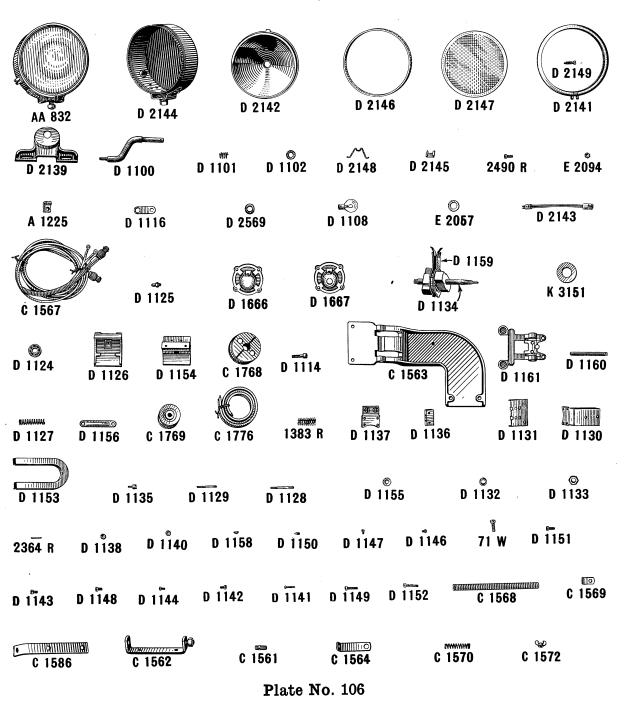


Plate No. 104

POWER LIFTS AND POWER SHAFTS



#### LIGHTING EQUIPMENT




• 


# **INDEX**

## For Models D and DI Tractors

SUBJECT	Page	SUBJECT	Page
Air Cleaner	263	Hardware List	269
Auxiliary Air Cleaner and Stack		Hood	244
Brake Control Extension		Illustrations of Repair Parts	280
Brakes, Rear Wheel		Lighting Equipment	267
Breather, Crank Case		Lubricating System and Oil Pump	241–242
Cam Followers		Magneto	257
Cam Shaft		Magneto Parts	
Carburetors		Manifold	
Casting Numbers	78-279	Muffler and Spark Arrester	
Clutch Fork Bearing and Pulley Brake	247	·	
Clutch Parts		Oil Filter and Indicator	242
Connecting Rods.		Oil Pipes and Fittings	<b>243</b>
Controls		Pistons, Connecting Rod and C	Crank-
Cooling System		shaft	237
Crank Case Ventilator		Platform	257
Crankshaft	237	Plow Shifter	256
Cylinder	238	Power Control	266
Cylinder Head, Valves and Manife	old.238	Power Shaft Parts	264
Differential	249	Pulley	246
Drawbar		Radiator Guard and Curtain	
Engine	236	Reverse Shaft	· 248
Fan	245	Seat	256
Fenders		Spline Shaft	247
Final Drive		Steering Parts	
Front Axle and Front End Suppo		_	
Front Wheels and Front Wheel		Tappets Tool Box and Tools	
Equipment	<b>254</b>	Transmission Case	
Fuel System	<b>243</b>	•	
Gear Shift	248	Valves	
Generator	268	Water Feed	
Governor	<b>239</b>	Wheels and Equipment, Rear	
Governor Idler Gear	240	Wheel Scrapers	252



Model "D"



Model "DI"

AD209 Case, D670R, Transmission, Main 31280 AD298 Gasket, Complete, Front Cover 35635 AD299 Gasket, Complete, Rear Cover 35635 AD778 Gasket, Rear Transmission Case Cover 30400 AD793 Case, D2240R, Transmission, Main 109944 AD915 Cover with Oil Guard, Rear Transmission Case 109944 AD1235 Case, D2417R, Transmission, Main 109944 AD1249 Cover with Oil Guard, Rear Transmission Case 119100 C1102 Bushing, Steering Gear Shaft, Lower 119100 C1521 Welsh Plug, Power Shaft Shift Lever Hole 109944 Cover, Front 109944 Cover, Front 109944 Cover, Rear 109946 D4R Cover, Rear 109946 D5 Cover, Rear 109946 D5 Stud, Radius Rod Pivot (Drilled) 3/4"x5" 30400-30400 D163 Stud, Radius Rod Pivot (Drilled) 3/4"x5" 30400-30400 D169 Stud, Cvlinder Flange 3/4"x3.1/4"	)- 31279 )- 35634 )-109943 ;- )-109943 ;- :-119099 ;-	107 107 107 107
AD117   Gasket, Complete, Front Cover   30400	)- 31279 )- 35634 )-109943 ;- )-109943 ;- :-119099 ;-	107 107 107 107 107
AD117   Gasket, Complete, Front Cover   30400	)- 31279 )- 35634 )-109943 ;- )-109943 ;- :-119099 ;-	107 107 107 107 107
AD209 Case, D670R, Transmission, Main 31280 AD298 Gasket, Complete, Front Cover 35635 AD299 Gasket, Complete, Rear Cover 35635 AD778 Gasket, Rear Transmission Case Cover 30400 AD793 Case, D2240R, Transmission, Main 109944 AD915 Cover with Oil Guard, Rear Transmission Case 109944 AD1235 Case, D2417R, Transmission, Main 109944 AD1249 Cover with Oil Guard, Rear Transmission Case 119100 C1102 Bushing, Steering Gear Shaft, Lower 119100 C1102 Bushing, Steering Gear Shaft, Lower 119100 C1521 Welsh Plug, Power Shaft Shift Lever Hole 109944 Cover, Front 109944 Cover, Front 109944 D4R Cover, Front 109944 D5 Cover, Rear 109946 D6 Stud, Radius Rod Pivot (Drilled) 3/4"x5" 109946 D163 Stud, Radius Rod Pivot (Drilled) 3/4"x5" 109946 D269 Pipe Plug, 2", Transmission Drain 109946 D409 Stud, Cylinder Flance 3/4"x3-1/4"	$egin{array}{ll} -35634 \ -109943 \ -109943 \ -119099 \ -119099 \ -10999 \ -119099 \ -119099 \ -119099 \ -119099 \ -119099 \ -119099 \ -119099 \ -119099 \ -119099 \ -119099 \ -119099 \ -119099 \ -119099 \ -119099 \ -119099 \ -119099 \ -119099 \ -119099 \ -119099 \ -119099 \ -119099 \ -119099 \ -119099 \ -119099 \ -119099 \ -119099 \ -119099 \ -119099 \ -119099 \ -119099 \ -119099 \ -119099 \ -119099 \ -119099 \ -119099 \ -119099 \ -119099 \ -119099 \ -119099 \ -119099 \ -119099 \ -119099 \ -119099 \ -119099 \ -119099 \ -119099 \ -119099 \ -119099 \ -119099 \ -119099 \ -119099 \ -119099 \ -119099 \ -119099 \ -119099 \ -119099 \ -119099 \ -119099 \ -119099 \ -119099 \ -119099 \ -119099 \ -119099 \ -119099 \ -119099 \ -119099 \ -119099 \ -119099 \ -119099 \ -119099 \ -119099 \ -119099 \ -119099 \ -119099 \ -119099 \ -119099 \ -119099 \ -119099 \ -119099 \ -119099 \ -119099 \ -119099 \ -119099 \ -119099 \ -119099 \ -119099 \ -119099 \ -119099 \ -119099 \ -119099 \ -119099 \ -119099 \ -119099 \ -119099 \ -119099 \ -119099 \ -119099 \ -119099 \ -119099 \ -119099 \ -119099 \ -119099 \ -119099 \ -119099 \ -119099 \ -119099 \ -119099 \ -119099 \ -119099 \ -119099 \ -119099 \ -119099 \ -119099 \ -119099 \ -119099 \ -119099 \ -119099 \ -119099 \ -119099 \ -119099 \ -119099 \ -119099 \ -119099 \ -119099 \ -119099 \ -119099 \ -119099 \ -119099 \ -119099 \ -119099 \ -119099 \ -119099 \ -119099 \ -119099 \ -119099 \ -119099 \ -119099 \ -119099 \ -119099 \ -119099 \ -119099 \ -119099 \ -119099 \ -119099 \ -119099 \ -119099 \ -119099 \ -119099 \ -119099 \ -119099 \ -119099 \ -119099 \ -119099 \ -119099 \ -119099 \ -119099 \ -119099 \ -119099 \ -119099 \ -119099 \ -119099 \ -119099 \ -119099 \ -119099 \ -119099 \ -119099 \ -119099 \ -119099 \ -119099 \ -119099 \ -119099 \ -119099 \ -119099 \ -119099 \ -119099 \ -119099 \ -119099 \ -119099 \ -119099 \ -119099 \ -119099 \ -119099 \ -119099 \ -119099 \ -119099 \ -119099 \ -119099 \ -119099 \ -119099 \ -119099 \ -119099 \ -119099 \ -119099 \ -119099 \ -119099 \ -119099 \ -119099 \$	107 107 107 107
AD298   Gasket, Complete, Front Cover.   35635	0-109943 5- 0-109943 5- 1-119099 1-119099	107 107 107
AD778 Gasket, Complete, Rear Cover. 30400 AD778 Gasket, Rear Transmission Case Cover. 109944 AD793 Case, D2240R, Transmission, Main 109944 AD915 Cover with Oil Guard, Rear Transmission Case. 109944 AD1235 Case, D2417R, Transmission, Main 119100 Cover with Oil Guard, Rear Transmission Case 119100 C1102 Bushing, Steering Gear Shaft, Lower 119100 C1521 Welsh Plug, Power Shaft Shift Lever Hole 109944 Cover, Front 2004 Cover, Rear 30400 D163 Stud, Radius Rod Pivot (Drilled) 3/4"x5" 30400 D169 Pipe Plug, 2", Transmission Drain 30400 D409 Stud, Cylinder Flance 3/4"x3-1/4"	-109943  119099 119099 	107 107
AD7193 Case, D2240R, Transmission, Main 109944 AD915 Cover with Oil Guard, Rear Transmission Case 109944 AD1235 Case, D2417R, Transmission, Main 119100 Cover with Oil Guard, Rear Transmission Case 119100 C1102 Bushing, Steering Gear Shaft, Lower 119100 C1521 Welsh Plug, Power Shaft Shift Lever Hole 109944 Cover, Front 109944 Cover, Rear 30400 D163 Stud, Radius Rod Pivot (Drilled) 3/4"x5" 30400 D169 Pipe Plug, 2", Transmission Drain 30400 D409 Stud, Cylinder Flance 3/4"x3-1/4"	 119099 119099 	107
AD915   Case, D2240R, Transmission, Main   109944	119099 119099 	
AD1235 Case, D2417R, Transmission, Main. 119100 C1102 Cuver with Oil Guard, Rear Transmission Case. 119100 C1102 Bushing, Steering Gear Shaft, Lower. 119100 C1521 Welsh Plug, Power Shaft Shift Lever Hole 109944 Cover, Front. 30400 D5 Cover, Rear. 30400 D163 Stud, Radius Rod Pivot (Drilled) 3/4"x5" 30400 D269 Pipe Plug, 2", Transmission Drain 30451 D409 Stud, Cylinder Flance 3/4"x3-1/4"	-119099 	
Case, D2417R, Transmission, Main	-	
C1102   Bushing, Steering Gear Shaft, Lower   119100   109944   109944   109944   109944   109944   109944   109944   109944   109944   109944   109944   109946   109946   109946   109946   109946   109946   109946   109946   109946   109946   109946   109946   109946   109946   109946   109946   109946   109946   109946   109946   109946   109946   109946   109946   109946   109946   109946   109946   109946   109946   109946   109946   109946   109946   109946   109946   109946   109946   109946   109946   109946   109946   109946   109946   109946   109946   109946   109946   109946   109946   109946   109946   109946   109946   109946   109946   109946   109946   109946   109946   109946   109946   109946   109946   109946   109946   109946   109946   109946   109946   109946   109946   109946   109946   109946   109946   109946   109946   109946   109946   109946   109946   109946   109946   109946   109946   109946   109946   109946   109946   109946   109946   109946   109946   109946   109946   109946   109946   109946   109946   109946   109946   109946   109946   109946   109946   109946   109946   109946   109946   109946   109946   109946   109946   109946   109946   109946   109946   109946   109946   109946   109946   109946   109946   109946   109946   109946   109946   109946   109946   109946   109946   109946   109946   109946   109946   109946   109946   109946   109946   109946   109946   109946   109946   109946   109946   109946   109946   109946   109946   109946   109946   109946   109946   109946   109946   109946   109946   109946   109946   109946   109946   109946   109946   109946   109946   109946   109946   109946   109946   109946   109946   109946   109946   109946   109946   109946   109946   109946   109946   109946   109946   109946   109946   109946   109946   109946   109946   109946   109946   109946   109946   109946   109946   109946   109946   109946   109946   109946   109946   109946   109946   109946   109946   109946   109946   109946   109946   109946   109946		107
D4R		107
D4R       Cover, Front.       109944         D5       Cover, Rear.       30400         D163       Stud, Radius Rod Pivot (Drilled) 3/4"x5"       30400         D269       Pipe Plug, 2", Transmission Drain.       30490         D409       Stud. Cylinder Flance. 3/4"x3-1/4"       30451		107
D163		107
D409 Stud. Cylinder Flange 3 44"x3-14" 30451.	- 35634	107
D409 Stud. Cylinder Flange 3 44"x3-14" 30451.		
Davo   Stud. Cylinder Flange, 3/4" x3=1/4"	- 35407 - 31270	$\begin{array}{c c} 107 \\ 107 \end{array}$
D426 Pine Can Crank Case Oil Filler Pine		107
2 120   1 100 Cap. Clair Case Oil Filler Pine	-109943	107
D836 Strap Front Cover		107
Door   Cover, Front		107
Dogo   Stud, Italias Rod Pivot	-109943	107
washer, Front and Rear Covers	1	$\begin{array}{c} 107 \\ 107 \end{array}$
Diago   Cover, near Power Shatt Opening   100044		107
100044		$\tilde{1}\tilde{0}\tilde{7}$
D1376 Pine Nipple 1 1 (9//98// Crossle Core Oil Bill 19944-		107
Direct Cover, Power Shair Opening, Side	-109943	107
21110   Gasket, Tower Shall Cheming Cover Side		107
Digit   Cover, Front, Transmission		$\begin{array}{c} 107 \\ 107 \end{array}$
		107
1452R Pipe Plug, 1/2", Power Shaft Sump Drain		107
AD32 Main Bearing Housing D639R with Con P H		
AD33 Main Regring Housing, Dob with Cap T II 30400-	-109943	109
	-109943	109
AD337 Flywheel Bolts, 3/4"x5-1/2", with Key D200	- 53387	108
00000	- 53387	108
Try wheel Doils, 5/4 xb-1/2 with Key 11200	- 36248	108
AD383 Flywheel Bolts, 5/4 x5-1/2", with Key D/82	- 38691	108
53388—	94800	108
AD635 Bushings, Main Bearing (2 Halves)		
AD661 Flywheel, D1606R, with Bolts, and Dowel Pin	04000	109
10100	109943	108
110using, D1988R. R. H. Wain Rearing with Can Rolle and Nuta 1400044		109
AD852 Flywhood D1720R, L. H. Main Bearing with Cap, Bolts and Nuts 109944—		109
AD935 Spacer with Oil Scal Washer Flywhool 109944-		109
1 1006. When rurnished for Tractors Nos 60000-60256 add also Dinga		109
Dagit   Collar, r (vwheel Spacing	53387	109
DAVIV   COVER. I. D. Wishn Bearing	53387	109
Aujusting octew. N. H. Main Bearing		109
D186 Dowel Pin in Flywhool 1/4//-1/2// B		109
D200 Key, Flywheel, 5/8"x5/8"x3-3/8" 30400- (30400-)	114279	108
00000	58121	108
	00001	109
Dovo Gasket, L. H. Main Bearing Cover		109
		109
D782 Key, Flywheel, $5/8'' \times 9/16'' \times 3-3/8''$	109943	109
= = 0 = 1   O v ci, ii. II. III. Dealing		108
Delew, Flywheel Liocaling		$\begin{array}{c} 109 \\ 109 \end{array}$
Dio Toot Doit Wall Dearing		109
Direct   Cover. L. II. Main Dearing		109
D1791 Gasket, L. H. Main Bearing Cover		109

Part Number	NAME AND DESCRIPTION	Serial Number	Plat No.
	ENGINE—Continued		
D1861 D1964 D2009 D2048 D2052 D2124 E2142	Felt, R. H. Main Bearing.  Shim, Laminated, R. H. Main Bearing  Dowel Pin, Flywheel, 1/4" Square x 27/32" Long.  Shim, Laminated, Main Bearing.  Shim, Laminated, L. H. Main Bearing.  Washer, Flywheel Spacer, Oil Seal  Plug, 3/4", Crank Case, Drain  Plug, 3/4", L. H. Main Bearing Housing.	$\begin{array}{c} 109944-\\ 109944-\\ 114280-\\ 30400-109943\\ 109944-\\ 53388-\\ 30400-\\ 109944-\\ \end{array}$	10 10 10 10 10 10 10 10
	PISTONS, CONNECTING RODS, AND CRANKSHAFTS		
AD35	Connecting Rod, D103, and Cap, with Piston Pin Bushing	$\substack{ 30400 - 94800 \\ 94901 - 103107 }$	10
AD101	Connecting Rod, D103, Complete	30400 - 94800 $94901 - 103107$ $94901 - 103107$	
AD102	Connecting Rod Bolt, with Nut and Cotter (4 used per Rod)	30400- 94800	10
AD382	Crankshaft, D1162, with Gear and Bearing Inner Race	$iggreen 94901 - 103107 \ 53388 - 94800 \ 102107$	10
AD600	Cronkshoft D104 with Gear and Bearing Inner Race	\ \ \ \ \ \ \ \ \ \ \ \ \ \ \ \ \ \ \	
AD634	Bushings, Connecting Rod (2 Halves)	$ \begin{array}{c ccccccccccccccccccccccccccccccccccc$	
AD644	Connecting Rod, D1601R, and Cap, with Piston Pin Bushing	\$\begin{cases} \begin{cases} \	١.
AD647	Crankshaft, D1600, with Gear and Bearing Inner Race	$\left  \begin{array}{c} 94801 - \ 94900 \\ 103108 - 109943 \\ 044001 - 04000 \end{array} \right $	
AD656	Connecting Rod, D1601R, Complete	$ \begin{array}{c ccccccccccccccccccccccccccccccccccc$	
AD668 AD669 AD671	Connecting Rod Bolt with Nut and Cotter (4 used per Rod)	$ \begin{array}{c ccccccccccccccccccccccccccccccccccc$	$\begin{vmatrix} 1 \\ 1 \end{vmatrix}$
AD838 AD1334 AD1352 AD1353 AD1354 AD1355 AD1356 AD1357 AD1358 D106R D186 D223 D334 D553 D687 D688 D762 D964 D1163 D1164 D1173 D1174 D1174 D1175 D1174 D1176 D1345 D1427 D1428 D1429 D1430 D1965	Crankshaft, D1750R, with Gear, Bearing Inner Race and Balance. Piston with Rings, 6-3/4", .125" Oversize. Piston with Rings, 6-1/2". Piston with Rings, 6-1/2", .045" Oversize. Piston with Rings, 6-1/2", .090" Oversize. Piston with Rings, 6-3/4".  Piston with Rings, 6-3/4", .045" Oversize. Piston with Rings, 6-3/4", .090" Oversize. Piston with Rings, 6-3/4", High Altitude. Gear, Crankshaft. Dowel Pin, 1/4"x1/2" Pin, Piston. Set Screw, Piston Pin, 1/2"x2-1/4" Drilled Head. Bushing, Piston Pin. Piston Ring, 6-1/2", .045" Oversize. Piston Ring, 6-1/2", .090" Oversize. Pin, Piston, .005" Oversize. Ring, 6-3/4" Piston. Gear, Crankshaft. Key, Gear to Crankshaft Ring, 6-3/4", .045" Oversize. Ring, 6-3/4", .045" Oversize. Ring, 6-3/4", .090" Oversize. Ring, 6-3/4", .090" Oversize. Ring, Oil Control, 6-1/2". Ring, Oil Control, 6-1/2", .045" Oversize. Ring, Oil Control, 6-1/2", .090" Oversize. Ring, Oil Control, 6-1/2", .090" Oversize. Ring, Oil Control, 6-1/2", .090" Oversize. Ring, Oil Control, 6-3/4", .045" Oversize. Ring, Oil Control, 6-3/4", .045" Oversize. Ring, Oil Control, 6-3/4", .045" Oversize. Ring, Oil Control, 6-3/4", .045" Oversize. Ring, Oil Control, 6-3/4", .090" Oversize. Ring, Oil Control, 6-3/4", .090" Oversize. Shim, Laminated, Connecting Rod.	30400- 53387 30400- 53387 30400- 53387 53388- 53388- 53388- 53388- 30400- 58297 30400- 30400- 30400- 30400- 53388- 53298- 53388- 53388- 53388- 30400- 53387 30400- 53387 30400- 53388- 53388- 53388- 53388- 53388- 53388- 53388- 53388- 53388- 53388- 53388- 53388- 53388- 53388- 53388- 53388- 53388- 53388- 53388- 53388- 53388-	
D2049	Shim, Laminated, Connecting Rod	30400-94800 94901-10310	
D2532 56R 2166R	Ring, 6-3/4", .125" Oversize	. 50400 5040	7

Part Number	NAME AND DESCRIPTION	Serial Number	Plate No.
	CVIINDED		
AD64 AD391 AD788 AD901 AD902 AD903 C524 D160 D290 D364 D409 D489 D1717 D1789	CYLINDER  Cylinder, 6-1/2", D2R, Complete, with Studs. Cylinder, 6-3/4", D962R, Complete, with Studs. Cylinder, C1716R, Complete, with Studs. Cylinder, AD64, with Pistons, Rings and Gaskets. Cylinder, AD788, with Piston, Rings and Gaskets. Cylinder, AD788, with Pistons, Rings and Gaskets. Cylinder, AD788, with Pistons, Rings and Gaskets. Priming Cup. Stud, Front End Support, 5/8"x3" Gasket, Cylinder to Case Stud, Water Pipe to Cylinder, 1/2"x2-3/16" Stud, Front End Support, 3/4"x3-1/4" Priming Cup. Stud for Cylinder Head, 3/4"x7-7/16" Gasket, Cylinder to Case	$ \begin{array}{c} 109944-\\ 30400-53387\\ 53388-109943\\ 109944-\\ 109944-\\ 30400-31279\\ 30400-109943\\ 30400-\\ 31280-\\ 30400-109943\\ 109944- \end{array} $	110 110 110 110 110 110 110 110 110 110
E2142	1 rug, for Cylinder Head, 3/4"	$109944 - \ 30400 - 109943$	110 110
2205R	Stud for Cylinder Head, 3/4"x6"	30400-109943	
	CYLINDER HEAD AND MANIFOLD		
AD34 AD60 AD789 AD790	Cylinder Head, D280R, with Valve Guides. Cylinder Head, D280R, Complete, with Valves and Springs. Cylinder Head, D1718R, with Valve Guides and Studs. Cylinder Head, D1718R, Complete, with Valves and Springs.	30451-109943 30451-109943 109944-	
D42R D306 D488 D895	Gasket, Manifold to Head Stud, Manifold, 1/2"x2" Cap, Valve Spring (Use 1 with 2 D896 Lock Washers)	$\begin{array}{c} 109944 - \\ 30400 - 109943 \\ 30400 - 109943 \\ 30400 - \\ 30400 - 109943 \end{array}$	110 110 110
D896 D944 D1719R D1720	Valve, Intake and Exhaust	30400-109943 30400-109943 109944- 109944-	110 110 110 110 110
D1721 D1723 D1724 D1787 D1788	Valve, Intake and Exhaust Spring, Valve Gasket, Cylinder Head	109944- 109944- 109944- 30400-	110 110 110 110
D1891R 86R 264R 485R	Gasket, Manifold to Head Manifold Guide, Valve Lead Washer, Cylinder Head Stud (9 used per head) Spring, Valve	109944- 109944- 30400-109943 30400-109943 30400-109943	110 110 110 110
	WATER FEED	30400-103343	110
AD53 AD104 AD874 D177	Pipe, with Gland, Water Feed. Water Valve Body, Complete. Pipe with Gland, Water Feed. Drilled Plug, Water Feed Lever in Transmission Case.	30400-109943 30400- 109944-	111 111 111
D410 D447 D448R D449	Nut, Facking, Water Needle Valve Check, Water Valve Body, Water Valve Nut. Packing. Pipe to Cylinder	30400- 30400- 30400- 30400- 30400-	111 111 111 111 111
D450 D451 D452 D1772 D2079	Needle Valve, Water Feed Cap, Water Valve Body Lever. Water Feed	30400- 30400- 30400- 30400-	111 111 111 111 111
E2149 E2150	Packing Washer, Water Feed Pipe. Nut, Solder Bushing, Pipe to Body, 5/16". Gland, Solder Bushing, Water Feed Pipe, 5/16".  CAM SHAFT	30400- 30400- 30400-	111 111 111
AD98 D6R	Cam Shaft Gear, D37R, with Bolts. Bearing, Cam Shaft.		111
D102R D291 D460 D467	Gasket, Cam Shaft Bearing, Thick. Bolt. in Cam Gear. 7/16"x3-7/16" Drilled	30400- 30400- 30400- 31279	111 111 111 111
D534 D744 56R 1452R	Washer, Cam Shaft Spacer. Gasket, Cam Shaft Bearing, Thin. Bolt, in Cam Gear, 1/2"x3", Drilled. Woodruff Key, Cam Gear. Pipe Plug, 1/2", Cam Gear Sump Drain.	30400- 31280- 30400-	111 111 111 111 111

Part Number	NAME AND DESCRIPTION	Serial Number	Plate No.
Tramber	CAM FOLLOWERS		
Deg D	Cam Follower	30400-	111
D67R D190	Shoft Cam Follower	30400-109943	111
D190 D349	Species Com Follower 2-1/4" Long	30400-	111
D349 D351	Spacer Cam Follower 2-15/16" Long	30400- 37367	111
D351 D469	Wolch Dlug End of Shaft	30400-	111
D795	Spring Cam Follower Spacer	30400-	111
D1773	Shoft Com Follower	109944-	111 111
92R	Washer, Cam Follower Spacing. Pipe Plug, 1/2", Cam Follower Shaft Hole.	30400- 30400-	111
1452R	TAPPETS	<u> </u>	
AD84	Oiler Pine	30400-	111 111
AD179	Tennet Lover D88R with Rivet	30400- 30451-	111
AD466	Tappet Case, D281R, with Plugs.	30451- 30400-	111
AD622	Tappet Lever Spacer and Washers (1 Spacer and 2 Washers)	30400-100515	
AD639	Tappet Case Cover with Gasket and Cap Screws	30400-	111
D31R	Elbow, Tappet Case EndSocket, Tappet Lever	30400-	111
D169	Nut, Packing, Feed Pipe	30400-	111
D179	Shaft, Tappet Lever.	30400-	111
D193 D214		30400-109943	111
D214 $D285$	Coalest Toppet Case to Cylinder Head	30400-	111
D309	Coalset Tennet Case Cover	30400-	111
D346	Food Pine Governor to Tappet Case	30400-109943	111
D364	Stud Tannet Case to Head 1/2"x2-3/16"	30451-	111
D376	Spring Tappet Lover Spacer	30400- 30400-	111
D401R	Flhow Covernor Case End	30400-	111
D463	Welsh Plug, End of Shaft	30400-	111
D565	Gasket on Elbow, Tappet Case End	30400-	111
D683	Rivet, Tappet Lever Cover, Tappet Case (Steel)	100516-	111
D1563	Tappet Rod	109944	111
D1776	Total Dime Common to Toppot Case	109944 -	111
$\begin{array}{c} D1785 \\ D2080 \end{array}$	Packing Washer Tannet Feed Pine (8 used)	30400-	111
E1976	-1 Dima Dima 9/9// Tinnnot Casa	30400-	11:
K2052	Lead Washer, Tappet Oiler Cap Screw	30400-	11:
	MUFFLER AND SPARK ARRESTER	110550	111
AC765	Muffler and Spark Arrester	$oxed{ }118759-\ 30400-109943$	
AD103	Exhaust Elbow, D731R, Complete.	30400-109943	11:
AD241 AD348	Spark Amountan Complete	00400-100040	
AD349	Ctaple Charle Amountan (logg Kilhaw)	00400-100040	
AD829	Elbow Lower, and Stack Elbow with Studs, Muffler and Spark Arrester, Lower	109944-	11
AD879	Elbow with Studs, Muffler and Spark Arrester, Lower	30400-109943	11
AD894	Stook and Flance Muffler	100044	111
AD1203	Muffler and Spark Arrester	109944-118758	
${ m C2000R}$	Flange, Muffler and Spark Arrester.		
D213	Clamp, Muffler, Exhaust and Spark Arrester Elbow.  Elbow, Spark Arrester	30400-109943	
D924R	Tiles as Charle Amounton	30400-109948	
D929R	Brace, Spark Arrester (AD348)	30400-109948	
D1527	Clin Spark Arrester Brace (A1)348)	30400-103340	
$\begin{array}{c} \mathrm{D1597} \\ \mathrm{D1922} \end{array}$	Can Muffler and Spark Arrester	100044	11
D1923	Finned Section Muffler and Spark Arrester	109944-	11
D1924R	Colleg Specing Muffler and Spark Arrester	103344	11
D1925	Stud 1/2"v0-1/8" Muffler and Spark Arrester	103344-	, 11
D2062	Brace, Muffler and Spark Arrester	30400-109948	3
	GOVERNOR	100044	
AC667	Weight, Governor (1 only) (2 used per Engine)	109944-	$\begin{vmatrix} 11 \\ 3 \end{vmatrix} = 11$
AD7	Thrust Posing Complete	00400-10004	_
$\overline{\mathrm{AD300}}$	Core D21R Governor with Oil Trough	30400-10334	- 1
AD399	Fan Drive Spiral Bevel Gear and Pinion	109944-	11
AD483	Sleeve, Governor Shaft.	109944-	111
AD878	Shaft, Governor Lever with Screws.  Bevel Gear and Pinion, Fan Drive.	30400- 3530	
AD936	Pin, Governor Weight.	109944-	11
C902	Bearing Housing, R. H. Governor		8 11
${ m D10R}$			

Part Number	NAME AND DESCRIPTION	Serial Number	F
	GOVERNOR—Continued		
011R	Bearing Housing, L. H. Governor.	90400 95900	
034R	rork, Governor	$   \begin{array}{r}     30400 - 35308 \\     30400 - 109943   \end{array} $	1 -
036R	riange, magneto Drive	30400-109943	
)59R	Sieeve, Governor Snait	30400-109943	
060R	weight, Governor	30400-109943	
$69\mathrm{R} = 170$	Gear, Governor Drive	30400- 35308	
171	Plunger, Throttle	30400-109943	]
189	Shaft, Governor Fork	30400- 35308	
$\overline{279}$	Pin, Governor Fork  Key, Magneto Drive Flange, 3/16"x1-1/4"  Koy, Payel Coorte Coverns Sheft 2/16"x1-1/4"	30400 - 109943	_
279	Key, Bevel Gear to Governor Shaft, $3/16''x1-1/4''$ Key, Governor Drive Gear to Shaft, $3/16''x1-1/4''$	30451- 30400- 68958	
279	Key, Governor Drive Gear to Shaft, 3/16"x1-1/4"	30400- 00950	-
297	Gasket, Governor Bearing Hollsing to Case Thick	30400-	1
298 352	Gasket, Governor Case to Transmission Case	30400-	
372	Spacer, Governor Shaft.	30400- 35308	J
398	Felt Washer, R. H. Governor Bearing Housing Snap Ring, R. H. Governor Bearing	30400- 35308	]
403	Key led Gear to Governor Shaft	35309-109943	]
509	Gasket, Governor Bearing Housing to Case. Thin	68959 30400	]
509	Gasket, ran Shait Kear Bearing Housing to Case	30400-	
722	Spacer, ran Drive Bevel Gear, 5/16", Thick	48689- 68958	
323R	I flange Magneto Drive	35309-109943	
324R 325	Dearing nousing, R. H. Governor Shatt	35309-109943	-
26	Felt Washer, R. H. Governor Bearing	35309-109943	
$\overline{27}$	Felt Retainer, R. H. Governor Bearing. Washer, R. H. Governor Bearing.	35309-109943	
29	Shart, Governor	$35309 - 109943 \\ 35309 - 109943$	
30R	Dearing Housing, L. H. Governor Shaft	35309-109943	
31R	Uover, Dearing Housing, L. H. Governor Shaff	35309-	
$^{32}_{ m 42R}$	Oil Trough, Governor Case	35309- 46219	-
61	Gear, Governor Drive.	35309-109943	
185	Oil Trough, Governor Case Gear, Fan Drive, Spiral Revel	46220-109943	
187	Gear, Fan Drive, Spiral Bevel.  Spacer, Spiral Bevel, Drive Gear, 15/16", Thick	68959- 68959-109943	
298		109944-	
300 306	I firust Bearing, Governor Fork	109944-	-
367R	Washer, Governor Sleeve	109944	
690R	Housing, L. H. Governor Shaft.	109944-	
695R	Case, Governor Housing, R. H. Governor Shaft	109944-	
396	Arm, Governor	$109944 - \\ 109944 -$	
327	Shart, Governor	109944-	
828	Spacer, L. H. Governor Rearing	109944	]
363 938	Spacer, R. H. Governor Rearing	109944-	1
939	Snap Ring, Governor Bearing Retainer Spring R H Governor Bearing Topping	109944-	1
942	Spring, R. H. Governor Bearing Tension. Felt Retainer, Governor Shaft, R. H.	109944-	1
943	Felt Wasner, Governor Shaft, R. H	$109944- \\ 109944-$	1
144	washer, Oli Seal, Governor Bearing	4 4 4 4 7 7 7	1
46R	riange, wragneto Drive	109944-	1
)58R )62	Gear. Governor Drive	109944-	1
34	Support, Governor Lever Snatt		1
655	Spacer, Fan Drive Bevel Gear. Cup, Governor Shaft, Bearing.		1
656	Cone. Governor Snatt. Bearing		1
657	Liverallier with Dans, Governor Shaff Roaring		1
658	Dan Dearing, Governor Shatt	00100 1000	1
573	iniust washer. Governor Shaft	440400	i
R	Washer, Governor Shaft		ī
	GOVERNOR IDLER GEAR		
99	Gear, D71R, Governor Idler with Bushing	30400-	1
174 36	Spindle, Idler Gear.  Dowel Pin, 1/4"x1/2"  Washer Idler Gear Thrust	00400	1
90	Wegher Idler Coor Threat	30400-	ī
(A	Washer, Idler Gear Thrust. Bushing, Idler Gear.	30400-	1
<b>/4</b>	- months, autor Goar,	30400-	1

Part Number	NAME AND DESCRIPTION	Serial Number	Plat No.
	CONTROLS		
A1197	Bushing, Clutch Lever Pivot	125896-	114
AD1360	Lever, Clutch, with Pivot Bushing	114692- 109944-	114
C247R C912	Trunnion, Speed Change Bushing, Control Quadrant Stud	109944 - 109944 -	$\frac{114}{114}$
C912 C916	Sleeve Speed Change Spring	109944-	114
C1494	Sleeve, Speed Change Spring Stud, Control Quadrant, 5/8"x2-7/8"	109944-	114
C1595	Bolt, Clutch Operating Lever	109944-114691	114
D35R	Fork, Governor Speed Control	30400-109943	
$_{ m D87R}$	Lever, Spark and Speed Control	30400-114691 30400-	11.
$\begin{array}{c} { m D157} \\ { m D209} \end{array}$	End, Throttle, Speed and Spark RodRod, Spark Control	30400- 30400-	11 11
D209 $D212$	Rod, Carburetor Control.	30400- 31279	
$D_{215}^{212}$	Crank, Speed Control	30400-109943	
$\overline{\mathrm{D216}}$	Rod, Clutch, Operating	30400-114691	11
D221	Lever, Clutch, Operating	30400-109943	
D224	Clip, Clutch Operating Rod	30400-	11
D247	Tube, Control Rod	30400-	11.
D266R	Quadrant, ControlBolt, Clutch Operating Lever	$30451-109943 \\ 30400-109943$	
D330 D381	Spring, Carburetor Control Rod, 8-1/8" Long.	30400-109945	
D393R	Yoke, Clutch Operating Rod	30400- 31213	11
D412	Rod Speed Control	30400-109943	
D559	Set Screw, Speed Control Fork, 3/8"x1", Flat PointRod, Carburetor Control	30400-	11
D617	Rod, Carburetor Control	31280-109943	
D618	Spring, Carburetor Control Rod, 12" Long	31280-109943	
D796	Washer, Carburetor Control Rod	30400-109943	
${}^{\mathrm{D1710}}_{\mathrm{D1899R}}$	Lever, Clutch OperatingQuadrant, Control	109944-114691 $109944-114691$	
D1899K D1926	Rod, Carburetor Control	109944-114091	11
D1959R	Fork, Governor Speed Control.	109944-	11
D1960	Spring, Speed Change	109944-	11
D1961	Crank, Governor Control	109944-	11
D1983	Rod, Speed Control	109944-	11
D1994	Pin, Clutch Rod Yoke, 5/8"x1-5/8"	30400-	11
D2027R	Quadrant, Control Rod, Clutch Operating	$114692 - \\ 114692 -$	11 11
D2029 D2031	Bolt, Clutch Lever Pivot	114692-	11
D2033R	Lever, Spark and Speed Control	114692-	11
D2059	Clip, Clutch Operating Rod Support.	30400-	11
D2060	Cap, Clutch Operating Rod Support Clip	30400-	11
E2057	Washer, Throttle Rod	109944-	11
K2172	Spring, Control Lever Friction	30400-	11
A A 0.50	CRANK CASE BREATHER	100044	11
AA359 AC762	Stack, Crank Case BreatherStack, Crank Case Breather	$109944-\ 109944-$	11:
AD918	Body, Crank Case Breather.	109944-	11
D1949	Clamps, Crank Case Breather.	109944-119099	
D1950	Spring, Clamp, Crank Case Breather.	109944-	11
D1951	Felt Gasket, Filter, Crank Case Breather	109944-	11
D1952	Filter Core, Crank Case Breather	109944-	11
D1957	Felt Gasket, Cover, Crank Case Breather	109944	11
D2119	Clip, Breather Body	109944 119100	11
D2120 K3151	Washer, Clamps, Breather Stack	109944-	11
	CRANK CASE VENTILATOR		
A535	Packing, Ventilator Pipe	119100-	11
C1705	Gland, Ventilator Pipe Packing	109944-	11
D179	Nut, Ventilator, Pipe Packing	109944	11
D1915	Tube, Ventilator, Air Cleaner Cover	109944-113088	
D1916R	Elbow, Ventilator Pipe	109944-	11
D1917	Pipe, Ventilator, Governor Case to Air Cleaner Cover	$109944-119099 \ 113089-116272$	
D2026 D2080	Tube, Ventilator, Air Cleaner Cover	109944-119099	
D2380	Pipe, Ventilator, Governor Case to Air, Cleaner Cover	119100-	11
<del>-</del>			
A T)//00	LUBRICATING SYSTEM AND OIL PUMP	20400	44
$rac{ ext{AD700}}{ ext{D14R}}$	Strainer, D1670R, CompleteBody, Oil Pump	30400- 30400-	11
1714 D.	Douy, On Fump	00400-	1 11

Part Number	NAME AND DESCRIPTION	Serial Number	Plate No.
	LUBRICATING SYSTEM AND OIL PUMP—Continued		
D29R	Cover, Oil Pump Gear.	30400-109943	
D38R D162	Gear, Oil Pump Drive. Valve, Relief, Oil Pump Cover	30400-	114
D180	Nut, Relief Valve.	$30400-119099 \ 30400-119099$	
D185	Gear Pin, Oil Pump.	30400-113033	
$\widetilde{\mathrm{D}271}$	Screen, Oil Strainer	30400- 32443	114
D301	Gasket, Cork, Oil Pump Body to Case	30400-	114
D302	Gasket, Oil Pump Gear Cover, .015" Thick	30400-	114
D308	Gasket, Strainer Flange	30400-	114
D317 D379	Stud, Strainer Flange	30400-	114
D403	Spring, Relief Valve Key, Drive Gear to Shaft, 3/16"x7/8"	30400-109943 30400-	
D453	l Washer, Kellet Valve Pressure (3 used)	30400-119099	$\begin{array}{ c c }\hline 114\\114\end{array}$
D456R	Elbow, Discharge Pipe, 3/8"	30400-113033	114
D465	Elbow, Discharge Pipe, 3/8" Gasket, Oil Relief Valve Nut.	30400-	114
D793	Body, Oil Level Test Cock	30400-	$\overline{114}$
D794	Plug. Oil Level Test Cock	30400-	114
D1075	Oil Pump Drive Shaft with Gear	30400-	114
D1076	Oil Pump Idler Shaft with Gear	30400-	114
D1995	Spring, Relief ValveBody, Oil Level Test Cock (Extension Type)	109944-119099	
$\begin{array}{c} \mathrm{D2005} \\ \mathrm{D2065R} \end{array}$	Cover Oil Dump Coor	109944-	114
D20031C D2081	Cover, Oil Pump Gear. Packing Washer, Oil Pump Discharge Pipe.	109944-	114
D2437R	Cover, Oil Pump Gear	$109944-119099 \ 119100-$	$\frac{114}{114}$
D2438	Packing Nut, Oil Pump Discharge Pipe.	119100-	$\frac{114}{114}$
$\overline{\mathrm{D2439}}$	Packing, Oil Pump Discharge Pipe.	119100-	$114 \\ 114$
D2440	Bushing, Oil Pump Discharge Pipe to Case	119100-	114
	OIL FILTER AND INDICATOR		
A174	Ball, By-Pass Valve	119100-	115
A354	Spring, Oil Relief	119100-	115
A515	Body, Oil Filter	119100-	115
A516	Gasket, Oil Filter Head.	119100-	115
A518 A519	Stud, Öil Filter	119100-123022	115
A520	Nut, Oil Filter Bottom	119100- 119100-	$\frac{115}{115}$
A521	Gasket, Oil Filter Bottom Nut (Copper)	119100-	$\frac{115}{115}$
A521	Gasket, Filter By-Pass Valve Cap (Copper)	119100-	115
A522	Bottom, Oil Filter	119100-	115
A523	Spring, Oil Filter Bottom	119100-	115
AA357	Element, Oil Filter	119100-	115
AB292	Gauge, Oil Pressure	119100-	115
AC954 AD170	Body, Oil FilterOil Indicator Rod, Cover, Piston Pin and Spring.	109944-119099	
AD290	Piston with Rod, Oil Indicator.	$30400 - 35326 \ 35327 - 119099$	$\frac{115}{115}$
AD833	Oil Filter Element with Plunger and Handle	109944-119099	$\frac{115}{115}$
AD883	Base, D2056R, Oil Filter with Drain Plug	109944-119099	115
AD1225	Leaf Spring, Relief Valve with Centering Button	119100-	115
D15R	Body, Oil Indicator	30400- 35327	115
D162	Valve, Oil Filter By Pass	109944-	115
D164	Piston, Oil Indicator.	30400- 31279	
D172 D180	Cover, Oil Indicator	30400- 31279	115
D188	Nut, Oil Filter By-Pass Valve	109944-	115
D310	Gasket, Oil Indicator Body to Case	$30400 - 31279 \ 30400 - 109943$	$\begin{array}{c} 115 \\ 115 \end{array}$
2010	dashed, on indicator body to case	119099-	. 110
D465	Gasket, Oil Filter By-Pass Nut	109943-	115
D556	Gasket, Oil Filter By-Pass Nut. Pin, Oil Indicator Piston, 3/16"x11/16".	30718- 31279	115
D642	Piston, Oil Indicator	31280- 35326	115
D643	Pin, Oil Indicator Piston, No. 14 Wire x 11/16"	31280- 35326	115
D644	Rod, Oil Indicator	31280- 35326	115
${}^{ m D646}_{ m D815R}$	Cover, Oil Indicator	31280- 35326	115
D1671	Body, Oil Indicator	35327-109943	115
D1989R	Head, Oil Filter.	$30400 - \ 109944 - 119099$	115
D1991	Gasket, Oil Filter Base to Main Case.	109944-119099	$\begin{array}{c} 115 \\ 115 \end{array}$
	Gasket, Oil Filter Head to Body	109944-119099	115
י שפנע		TTOOOO	T T O
	Gasket, Oil Filter Body to Base	109944-119099	115
D1992 D1993 D2001 D2002	Gasket, Oil Filter Body to Base Spring, Oil Filter By-Pass Valve Handle, Oil Filter Element Plunger	$\begin{array}{c} 109944 - 119099 \\ 109944 - \end{array}$	$\begin{array}{c} 115 \\ 115 \end{array}$

Part Number	NAME AND DESCRIPTION	Serial Number	Plat No.
	OIL FILTER AND INDICATOR—Continued		
D2004	Gasket, Oil Filter Element Plunger Handle	109944-119099	11:
D2386	Spring, Oil Indicator	30400-119099	11
D2422R	Mounting Flange, Oil Pressure Gauge	119100-	11
D2423	Head, Oil Filter	119100-	11
D2425	Button, Coil Spring Centering	119100-	
D2426	Clip, Leaf Spring	119100-	11
D2427	Screw, Pressure Regulating	119100-	11
D2428	Cap, Filter By-Pass Valve	119100-	11
02444	Stud, Oil Filter	123023-	11
02445	Shield, Filter Head, Oil. Plug, Oil Filter Drain, 3/8". Plug, in Oil Filter Base, 3/4".	123023-	11
21976	Plug, Oil Filter Drain, 3/8"	109944-119099	
22142	Plug, in Oil Filter Base, 3/4"	109944-114650	11
X2525	Plug, Oil Filter Body, 1/8"	109944-119099	
(2573	Washer, Oil Filter Bottom Nut	119100 - 109944 - 119099	11 11
450R 452R	Plug, Oil Filter Head, 1/4"	109944-119099	
452R 452R	Plug, Oil Filter Head, 1/2"	114651-119099	
492 IV	·	114001-110000	11
A258	OIL PIPES AND FITTINGS	109944-	11
1256 1374	Bushing, Oil Gauge Mounting Flange	109944-	11
1374 1374	Nut, Solder Bushing, 3/8", R. H. Main Bearing Oil Pipe	109944-	11
465	Solder Bushing, Filter Head to Tee.	119100-	11
C431	Oil Pipe, Governor	109944-119099	
D41	Oil Pipe to R. H. Main Bearing	30400-109943	
D44	Oil Pipe to L. H. Main Bearing	30400-109943	
D828	Oil Pipe, R. H. Main Bearing	109944-119099	
D841	Discharge Pipe, Pump to Oil Filter Base	109944-119099	11
D853	Oil Pipe, L. H. Main Bearing	109944-119099	11
D1226	Oil Line, Pump Discharge	119100-	11
D1227	Oil Line, R. H. Main Bearing	119100-	11
$\Delta D1228$	Oil Line, Governor	119100-	11
D1229	Oil Line, Filter Head to Tee	119100-	11
AD1230	Oil Line, Pressure Gauge	119100-	11
AD1231	Oil Line, L. H. Main Bearing	119100-	11
3256	Solder Bushing, in Filter Head for Pump Discharge Line	119100-	11
3256	Solder Bushing, Discharge Pipe to Case	119100-	11   11
3258	Nut, Solder Bushing, Oil Pump Discharge Pipe	109944-	11
C972	Oil Jet, Governor Case	109944- ( 30400-109943	
0274	Discharge Pipe, Pump to Indicator	113089-119099	1 11
0392	Solder Bushing, 5/16", L. H. Main Bearing Oil Pipe	30400-109943	11
0417	Elbow, 5/16", L. H. Main Bearing and Governor Oil Pipe	109944-	1
0456R	Ellow 3/8" R H Main Bearing and develor on Tipe	30400-119099	
0456R	Elbow, 3/8", R. H. Main Bearing Oil Pipe	119099-	1
0456R	Elbow, 3/8", each End of Oil Pump Discharge Pipe	30400-119099	
0457	Bushing, Discharge Pipe in Indicator Body, 3/8"	30400- 35326	
0458	Nut, Packing, Discharge Pipe, 3/8"	30400-119099	1.
0818	Bushing, Discharge Pipe to Indicator Body	35327-109943	
01935	Gland, Solder Bushing, 3/8", Discharge Pipe	109944-	1:
1936	Bushing, 3/8", R. H. Main Bearing Oil Pipe	109944-	1.
01936	Bushing, 3/8", L. H. Main Bearing Oil Pipe	109944-	1
2429	Solder Bushing, Filter Head to Governor Oil Line	119100-	1.
02434	Tee, Oil Line	119100-	1
2149	Nut, Solder Bushing, R. H. Main Bearing Oil Pipe, 5/16"	30400-	1
2149	Nut, Solder Bushing, Governor Oil Pipe, 5/16"	30400-	1
2149	Nut, Solder Bushing, L. H. Main Bearing Oil Pipe, 5/16"	30400-	1.
22149	Gland, Solder Bushing, 5/16", Governor Oil Jet Pipe.	119100- 30400-	1.
$2150 \\ 2150$	Gland, Solder Bushing, L. H. and R. H. Main Bearing Oil Pipe, 5/16"	109944-	1
	FUEL SYSTEM		
A335	Adjusting Clamp, Fuel Filter	107361-119104	1
AA499	Fuel Filter.	107361-	1
A517	Bail, Fuel Filter	119105-	ī
A518	Nut with Washer, Fuel Filter, Adjusting	119105-	i
A519	Screen, Fuel Filter.	107361-	î
		116768-	ī
	Fillow, Gasoline Strainer.		
AC102 AC205	Elbow, Gasoline Strainer	68880-107360	

Part Number	NAME AND DESCRIPTION	Serial Number	Plat No.
	FUEL SYSTEM—Continued		
AC1080	Valve, Fuel Filter	107361 -	11
AD15	Fuel Tank, Complete	30400- 68879	
AD44	Gasoline Pipe, Complete	30400-109943	
AD45 AD51	Fuel Pipe, Complete (Use with AD107 Carburetor)	30400- 49773	
AD31 AD78	Fuel Tank Filler Cap, Complete.	$30400 - 68879 \ 30400 - 109943$	
AD97	Screw Head, D363R, and Stud, Filler Cap.	30451-109943	
$\overline{\mathrm{AD278}}$	Body, Gasoline Drain with Strainer	30400-116767	
AD289	Fuel Pipe, Complete (Use with AD287 and AD411 Carburetors)	49774-109943	11
AD320	Three-Way Cock (Replaced by AD680)		
AD543	Bracket with Cushions, Fuel Tank, Front	68880-	11
AD544 AD680	Bracket with Cushions, Fuel Tank, Rear	68880- 30400	11
AD709	Filler Cap, Kerosene and Gasoline	109944-	11
AD806	Fuel Line.	107361-109943	
AD810	Fuel Tank	68880-109943	
AD819	Fuel and Gasoline Pipes	109944-116767	
AD1009	Fuel Tank	109944-116767	
AD1011	Fuel Tank	116768-	11
AD1012 AD1013	Gasoline Line	$116768-\ 116768-$	11 11
C1777	Sediment Bowl, Fuel Filter.	107361-	11
C1778	Gasket, Cork, Fuel Filter.	107361-	11
C2378	Body, Fuel Filter	107361 -	11
D19R	Cap, Gas Filler	30400 - 109943	
D80R	Flange, Fuel Tank Filler	30400-109943	
D81R	Flange, Gas Filler	30400-109943	
D82R D <b>9</b> 1R	Flange, Gas and Fuel Outlet Flange, Fuel Tank Outlet	30400- 30400- 68879	11 11
D311 <b>0</b> D126	Baffle, Fuel Tank Filler Cap.	30400- 00019	11
D252	Bracket, Fuel Tank, Rear	30400- 68879	
$\overline{D253}$	Bracket, Fuel Tank, Front	30400- 68879	
D288_	Gasket, Fuel Tank Filler Cap	30400-109943	
D319R	Cap, Kerosene Filler	30400-109943	
D362 D392	Clamp Bar, Fuel Tank Filler Cap	$30400-109943 \\ 30400-$	
D392 D468	Body, Solder Bushing, 5/16"	30400-109943	11'
D763	Drain Cock, Gasoline	30400- 35436	
D792	Drain Plug, Gasoline	35437 - 116767	11
D1837	Flange, Gas and Fuel Filler	109944∹	11
D1851	Washer, Leather, Kerosene and Gasoline Cap	109944-	11
D1873	Clip, Fuel Tank Bracket	109944-	11
D2054 D2122	Cushion, Fuel Tank	$109944 - \\ 104354 -$	11 11
E2149	Packing Washer, Three-Way Fuel Cock. Nut, Solder Bushing, 5/16", Fuel and Gas Pipe. Gland, Solder Bushing, 5/16", Fuel and Gas Pipe.	30400-	11
$\Xi 2150$	Gland, Solder Bushing, 5/16", Fuel and Gas Pipe	30400-	$\overline{11}$
294R	Stud, Front Tank Bracket	30400- 43724	11
$1450\mathrm{R}$	Pipe Plug, 1/4", Fuel Tank Drain	30400- 68879	11
	HOOD		
AD13	Hood, Complete	30400- 68879	11
AD541	Hood, Complete	68880-109943	
AD744	Hood, Complete	109944-116767	11
AD1014	Hood, Complete	116768-	11
C <b>941</b>	Clamp, Hood	68880-109943	11
C980	Bolt (Special Head) Hood to Bracket	68880-	.::
C1573	Clamp, Hood	109944-	11
D236 D566	Clamp, Hood Engine Cover, Canvas	30400- 68879 30400-	11
2000	Engine Cover, Canvas	30400-	• • •
	COOLING SYSTEM		
A1247	Bracket, Heat Indicator	125430-	12
11248	Bushing, Heat Indicator Tube	125430-	12
11284	Bracket, Heat Indicator	109944-125429	12
AA883	Heat Indicator	125080 - 109944 - 125079	12
AA952 AD77	Heat Indicator	109944-125079 30400-	12
AD86	Filler Cap. Radiator, Complete.	30400-	12
	- mor cap, readingor, compression in the contract of the contract of the contract of the contract of the contract of the contract of the contract of the contract of the contract of the contract of the contract of the contract of the contract of the contract of the contract of the contract of the contract of the contract of the contract of the contract of the contract of the contract of the contract of the contract of the contract of the contract of the contract of the contract of the contract of the contract of the contract of the contract of the contract of the contract of the contract of the contract of the contract of the contract of the contract of the contract of the contract of the contract of the contract of the contract of the contract of the contract of the contract of the contract of the contract of the contract of the contract of the contract of the contract of the contract of the contract of the contract of the contract of the contract of the contract of the contract of the contract of the contract of the contract of the contract of the contract of the contract of the contract of the contract of the contract of the contract of the contract of the contract of the contract of the contract of the contract of the contract of the contract of the contract of the contract of the contract of the contract of the contract of the contract of the contract of the contract of the contract of the contract of the contract of the contract of the contract of the contract of the contract of the contract of the contract of the contract of the contract of the contract of the contract of the contract of the contract of the contract of the contract of the contract of the contract of the contract of the contract of the contract of the contract of the contract of the contract of the contract of the contract of the contract of the contract of the contract of the contract of the contract of the contract of the contract of the contract of the contract of the contract of the contract of the contract of the contract of the contr		
AD97	Screw Head, D363R, and Stud, Filler Cap	30451-	12

Part Number	NAME AND DESCRIPTION	Serial Number	Pl N
	COOLING SYSTEM—Continued		
.D222	Water Pipe, D681R, Cylinder to Radiator	30400- 53387	1
D393	Water Pipe, D965R, Cylinder to Radiator	53388- 68879	1
D595 D545	Water Pipe, D1218R, Cylinder to Radiator	68880-109943	1
.D860	Water Pipe, D1784R, Cylinder to Radiator	109944-	î
.D860 .D922	Radiator Cap, for Motometer	30400-	1
11922 132R	Elbow, Radiator to Cylinder Head	30400-	1
)52R	Top Tank, Radiator	30400-	1
)55R	Radiator Side	30400-	1
0126	Baffle, Filler Cap	30400-	1
0.0028	Strap, Radiator Top, Side	30400-	1
0229	Strap Radiator Top. Rear	30400 -	1
230	Stran Radiator Bottom, Rear	30400-	1
231	Strap. Radiator Bottom and Top. Front	30400-	1
0272	Screen, over Radiator Tubes	30400-	]
0294	Gasket Elbow to Cylinder Head	30400-	1
0295	Gasket Top of Water Pipe, Cylinder to Radiator	30400-	]
295	Gasket, Bottom of Water Pipe, Cylinder to Radiator	30400- 53387	
0303	Gasket, Radiator Top Tank	30400-	]
0304	Gasket Radiator Bottom Tank	30400-	1
0305	Gasket Elbow to Radiator	30400-	]
0319R	Cap. Radiator Filler	30400-	]
0362	Clamp Bar, Radiator Filler Cap	30400-	3
0473	Gasket, Motometer Radiator Cap	30400-	
0473	Gasket, Radiator Filler Cap	30400-	-
D488	Stud, Radiator Bottom Tank	30400-	
D966	Gasket, Bottom of Water Pipe, Cylinder to Radiator	53388-109943	
D1786	Gasket, Bottom of Water Pipe, Cylinder to Radiator	109944-	:
02000	Core, Radiator	30400	]
02101	Baffle, Motometer Cap	30400- 30400-	
D2102	Nut, Motometer Radiator Cap	30400-	1 3
D2388R	Clamp, Motometer Radiator Cap	30400-	1
27R	wasner, Radiator Elbow and Opper water Tipe Cap Sciews	00400	
	RADIATOR GUARD AND CURTAIN	30400-	١.
AD813	Radiator Guard with Bolts	109944-	
AD1469	Radiator Curtain, Complete	30400-	
D379	Spring, Radiator Curtain Roller Retainer	30400- 30400-	
D454	Drive Screw, Curtain Roller	30400-109943	
D564	Bracket, R. H. (AD172, Radiator Curtain)	30400-103343	
D572	Bracket, L. H. (AD172, Radiator Curtain)	30400-103343	
D1545	Strap, Cloth to RadiatorSpacer, Radiator Guard to Radiator Side	30400-103340	
D1856	Roller, Radiator Curtain	30400-109943	
D1884	Roller, Radiator Curtain.	30400-109943	
D1885	Clip, Radiator Curtain SpringCurtain, Cloth, Radiator	30400-109943	
D1886	Pin, Radiator Curtain Roller	30400-109943	
D1887	Spring, Radiator Curtain Koller	30400-	
872R	Washer, Radiator Curtain Coller	30400-	
529R 2387R	Roller, Curtain, Wood (AD172 Radiator Curtain)	30400-109943	
2389R	Curtain, Cloth (AD172 Radiator Curtain)	30400-109943	
100011			
1 D 40	FAN Fan Spider, D92R, with Blades	30400-	
AD49	Housing, D654R, with Felt Washer and Retainer, Rear Fan Bearing	30400-109948	3
AD220 AD221	Cover, D653R, with Felt Washer and Retainer, Front Fan Bearing	30400-109948	
	Fan Drive Spiral Bevel Gear and Pinion	35309-109948	
AD399 AD796	Housing, D1366R, with Felt Washer and Retainer, Rear Fan Bearing	109944-	1
AD796 AD936	Bevel Gear and Pinion, Fan	30400- 35308	
C1526	Spacer Front Fan Rearing	109944	
C1520	Dust Shield Front Fan Bearing	109944-	
D168	Shaft Fan	30400-109948	3
D106 D246	Spacer Front Fan Rearing	30400-10994	
D297	Gasket Rear Fan Rearing Housing to Case (Thick)	30400-	
D371	Felt Washer, Fan Shaft, Front and Rear Bearings	30400- 31279	9
D378	Spring Fan Friction	30400-	
	Disk Fan Drive	30400-	
D396.R	Snap Ring, Rear Fan Bearing	30400-10994	3
D396R D398	Shap King, iteal Fan Dearing		
D398	Facing Fan Friction	30400-	
D396R D398 D399 D400	Facing, Fan Friction.  Key, Drive Disk.  Key, Bevel Pinion, 3/16"x7/8".	30400- 30400-	

Part Number	NAME AND DESCRIPTION	Serial Number	Plate No.
	FAN—Continued		
D509	Gasket, Rear, Fan Bearing Housing to Case (Thin)	30400-	113
D655	Felt Retainer, Front and Rear Fan Bearings	31280-	113
D684	Felt Washer, Fan Shaft, Front and Rear Bearings	31280-	113
D722	Spacer, Fan Drive Bevel, Gear 5/16" Thick	48689- 68958	
D1186	Pinion, Spiral Bevel, Fan Shaft	68959-109943	
D1691	Shaft, Fan	109944-	113
D1736	Felt Retainer, Front Fan Bearing, Small	109944-	113
D1737	Felt, Front Fan Bearing, Outer	109944-	113
D1866	Cover, Front Fan Bearing	109944	113
D1868	Retainer, Large, Front Fan Bearing	109944-	113
D1938	Snap Ring, Fan and Governor Bearing Retainer	109944-	113
D1939	Spring, Fan Bearing Tension	109944-	113
D1940	Dust Shield, Rear Fan Bearing	109944-	113
D1941	Pinion, Fan Drive Bevel	109944-	113
D2134	Spacer, Fan Drive Bevel Gear	30400-	113
JD7003	Grease Cup, Front Fan Bearing, 1/8"	30400- 35308	
JD7655	Cup, Fan Shaft Bearing	109944-	113
$\overline{\mathrm{JD7656}}$	Cone, Fan Shaft Bearing	109944-	113
JD7657	Retainer with Balls, Fan Shaft.	109944-	113
JD7658	Ball Bearing, Fan Shaft	30400-109943	
JD7759	Alemite Zerk Fitting, Front Fan Bearing, 1/8", Alemite Model 1610	109944-	133
K2069	Washer, Fan Shaft		
K2003 K3090	Oil Cup, Front Fan Bearing.	30400-109943	
27R	Washer Fan Sheft Front	35309-109943	
1707R	Washer, Fan Shaft, Front	35309-	113
110116	Washer, 5/8", Fan Friction Spring	30400-	• • • •
	PULLEY		
AD36	Belt Pulley, D47R, with Bushing, Cone and Gear	30400- 31279	121
AD292	Belt Pulley, D833R, with Bushing, Cone and Gear.	31280- 43565	121
1110000	Bert I they, Boost, with Bushing, Cone and Gear		141
AD346	Rolt Pulley Deep with Pushing Cons and Cons	(43566-48672)	101
AD040	Belt Pulley, D833R, with Bushing, Cone and Gear	48674-48745}	121
		48776-48812	
AD368	Polt Pulley Deep with Pushing Cone and Con	(48673-48673)	101
AD300	Belt Pulley, D833R, with Bushing, Cone and Gear	{48746-48775}	121
AD832	Pulloy D1706P with Pushing Cone and Con	[48813-109943]	101
C667	Pulley, D1706R, with Bushing, Cone and Gear. Snap Ring, Pulley Gear Retainer.	109944-	121
D28R	Cover, Pulley and Spline Gear.	109944-	121
D110R	Coom Polt Pullor	30400- 31279	121
D289	Gear, Belt Pulley	30400- 31279	121
D311	San Ping Coor Potains	30400-	121
D359	Snap Ring, Gear Retainer	30400-109943	
D390	Snap Ring, Bearing Retainer. Key, Belt Pulley Gear, 3/8"x5/16"x1-1/4".	30400-	121
D394	Wester Deferred B. 5/6 X3/10 X1-1/4	30400- 31279	121
D499	Washer, Perforated, Bearing Retainer	30400- 31279	121
	Washer, Solid, Bearing Retainer	30451- 31279	121
D552	Bushing, Belt Pulley, Bronze	30400-	121
D651	Washer, Pulley Bearing	31280-	121
D652	Felt Washer, Pulley Bearing	31280- 43565	
D659	Ney, Best Pulley Gear, 5/16"x1/4"x1-1/4"	31280-	121
Decip		(31280 - 48672)	
D661R	Gear, Belt Pulley	{48674-48745}	121
Daman		(48776-48812)	
D676R	Cover, Pulley and Spline Gear	31280- 43565	121
D914R	Cover, Pulley and Spline Gear	43566-109943	121
D917	Felt Retainer, Pulley Bearing	43566	121
D918	Felt Washer, Pulley Bearing	43566-	121
D967	Gear, Belt Pulley	(48746- 48775	
		48813-109943	121
D1707R	Gear, Belt Pulley	109944-	121
D1909R	Cover, Pulley and Spline Gear	109944	$\overline{121}$
D1927R	Dust Cover, Pulley, Outside	109944-	$\overline{122}$
D1928	Stud. Pulley Dust Cover. 1/2"x5-7/16"	109944-	122
JD7494	Outer Race, Pulley Bearing	30400-	121
JD7544	Roller Assembly, Pulley Bearing.	30400-	121
0 17 1 0 4 4	Inner Race, Pulley Bearing	30400-	121
JD7594			
	· · · · · · · · · · · · · · · · · · ·	1	
JD7594	CLUTCH PARTS		
JD7594 AD352	Dust Shield, Clutch	31280-109943	121
JD7594	CLUTCH PARTS  Dust Shield, Clutch	31280-109943 30400- 94800	121 122

Part Number	NAME AND DESCRIPTION	Serial Number	Plate No.
	CLUTCH PARTS—Continued		
AD470	Disk, Clutch Adjusting, with Dust Cap	∫ <b>35402</b> - <b>94</b> 800	122
170050		(94901-103107	100
AD658	Disk, Clutch Driving, with Cap Screws	103108-109943	122
AD662	Disk, Clutch Adjusting, with Dust Cap	$ \begin{cases} 94801 - 94900 \\ 103108 - 109943 \end{cases} $	122
AD749	Disk, Clutch Driving, D1754R, with Cap Screws	109944-	122
AD752	Disk, Clutch Facing, with Linings	109944-	122
AD917 C74R	Dust Shield with Cap Screws, Clutch	109944 109944	$\frac{121}{122}$
C434	Link, Clutch Dog.	109944-	122
C614	Facing, Clutch (Loose)	109944-	122
D64R	Cone, Clutch	30400- 43565 30400- 35401	$\frac{122}{122}$
D66R D79R	Disk, Clutch Adjusting.  Dog, Clutch.	30400-35401	$\frac{122}{122}$
D127	Dust Shield, Clutch	30400- 31279	12
D141	Washer, Drive Disk to Crankshaft	30400-	122
D158 D161	Pin, Clutch Cone Drive, 1/2"x2"	30400- 30400- 31279	$\frac{122}{122}$
D203	Bolt, Clutch Operating	30400-109943	122
D237	Link, Clutch Dog. Pin, Clutch Dog, 1/2"x2-1/2" Pin, Clutch Dog Link, Outer, 1/2"x1-1/16" Pin, Clutch Dog Link, Inner, 1/2"x1-15/16"	30400-109943	122
D355	Pin, Clutch Dog, 1/2"x2-1/2"	$30400-109943 \ 30400-109943$	$\frac{122}{122}$
D356 D357	Pin, Clutch Dog Link, Outer, 1/2"x1-1/10"	30400-109943	$\frac{122}{122}$
D377	Spring, Clutch Release	30400-	122
D384	Facing, Clutch Friction Cap Screw, Dust Shield, 3/8"x1" (Drilled Head)	30400-109943	122
D459 D738	Cap Screw, Dust Shield, 3/8"x1" (Drilled Head)	109944-117554 30400-	$\frac{121}{122}$
D130 D915R	Cone, Clutch	43566-109943	$\frac{127}{122}$
D916	Cap Screw, Dust Shield, 3/8"x3/4" (Drilled Head)	$ \begin{cases} 43566 – 109943 \\ 117555 – \end{cases} $	
D1169	Dust Cap, Clutch Adjusting Disk	61053-109943	$\frac{121}{122}$
D1708R	Cone, Clutch Operating	109944-110753	122
$D1709_{-}$	Bolt, Clutch Operating	109944-	122
D1755R	Disk, Clutch Driving, Sliding	109944- 109944-	$\frac{122}{122}$
D1757R D1760	Facing, Clutch (Riveted Type)	109944-	$\frac{122}{122}$
D1929	Gasket, Clutch Dust Shield	109944	12
D1968R	Cone, Clutch Operating	110754-	122
K2052	Lead Washer, Dust Shield Cap Screw	43566–109943	12
	CLUTCH FORK BEARING AND PULLEY BRAKE	20400 400040	
AD25	Pulley Brake, D62R, with Lining	$oxed{30400-109943} \ 109944-122776}$	
AD706 AD1023	Pulley Brake, D1686R, with Lining	122777-	$\frac{122}{122}$
C171R	Fork, Clutch	68880-	122
C732	Welsh Plug, Lower End of Clutch Fork Shaft Bearing, D1342R	68880- 30400- 68879	122
D12R D83R	Bearing, Clutch Fork	30400- 68879	
D100R	Collar, Clutch, Bronze	30400-	122
D178	Pivot, Clutch Fork (Drilled Cap Screw)	30400-	122
D194 D293	Shaft, Clutch Fork (Bent)	30400- 68879 30400-	122
D385	Lining, Pulley Brake.		122
D463	Lining, Pulley Brake	30400- 68879	
D487	Key, Clutch Fork, 5/16"x1/4"x5".  Bearing, Clutch Fork.	30451- 68879 68880-	
D1342 <b>R</b> D1343	Shaft, Clutch Fork (Splined)	68880-	$122 \\ 122$
D1932	Lining, Pulley Brake	109944-	122
D1997	Spring, Clutch Fork	68880-	$\mid 122$
	SPLINE SHAFT	( 48673- 48673	
AD367	Gear, Spline Shaft	48746-48775	12
A T)0.40	Shoft and Coor Spline	\ 48813-   46905-109943	10
AD942 C1096	Shaft and Gear, Spline	46905-109943 30400-	$\begin{array}{ c c c }\hline 123 \\ 123 \\ \end{array}$
D50R	Quill. Spline Shaft. R. H	30400- 31279	123
D51R	Qiull, Spline Shaft, L. H	30400- 31279	12

Part Number	NAME AND DESCRIPTION	Serial Number	Plate No.
	SPLINE SHAFT—Continued		
D111R D112R D134 D138 D141 D243 D307 D332 D358	Pinion, Low Speed Sliding. Pinion, High Speed Sliding. Washer, Bearing Retainer Washer, Thrust Retainer Washer, Spline Shaft Gear Spacer, Spline Shaft Gear Gasket, L. H. Spline Shaft Quill. Cap Screw, Gear to Shaft, 3/4"x1-1/4", Drilled Head Snap Ring, Bearing Retainer	30400-119099 30400-119099 30400- 31279 30400- 31279 30400- 31279 30400- 31279 30400- 31279 30400- 31279 30400- 31279	123 123 123 123 123 123 123
D365R	Gear, Spline Shaft	$\left\{\begin{array}{c} 30451 - \ 48672 \\ 48674 - \ 48745 \\ 48674 - \ 48745 \\ \end{array}\right.$	123
D375 D382 D420 D673R D673R D675R D677 D799 D950  D951 D1685 D1739 D1740 D2408 D2408	Shaft, Spline Key, Gear to Shaft. Snap Ring, Left End of Shaft. Quill, Spline Shaft, R. H. Nut, Spline Shaft. Gasket, L. H., Spline Shaft Cover. Shaft, Spline (If AD350 Power Shaft is used, see D950). Shaft, Spline (Exception: Before this Serial No. 46905, AD385 Spline Shaft Assembly must be installed in order to use AD350 Power Shaft) Cover, Spline Shaft, L. H. Shaft, Spline. Cover, Spline and Power Shaft. Gasket, Spline and Power Shaft. Gasket, Spline and Power Shaft Cover. Pinion, Low Speed Sliding. Pinion, High and Intermediate Speed Sliding.	$ \begin{bmatrix} 48776 - 48812 \\ 30451 - 31279 \\ 30400 - \\ 31280 - \\ 31280 - \\ 31280 - 109943 \\ 31280 - 109944 \\ 46905 - 109943 \\ 109944 - \\ 109944 - \\ 119100 - \\ 119100 - 125079 \\ 1125291 - 125429 \end{bmatrix} $	123 123 123 123 123 123 123 123 123 123
D2543	Pinion, High and Intermediate Sliding	)125080-125290	123
JD7479 JD7529 JD7579 JD7680	Outer Race, Spline Shaft Bearing Roller Assembly, Spline Shaft Bearing Inner Race, Spline Shaft Bearing Ball Bearing, Spline Shaft, Complete	$\begin{array}{c} (125430 - \\ 30400 - 31279 \\ 30400 - 31279 \\ 30400 - 31279 \\ 31280 - \end{array}$	123 123 123 123
	GEAR SHIFT		
AD92 AD93 AD530 AD531 D184R D208R D220 D244 D245 D342 D619 D620R D627 D671 D678 D1229R D1229R D1229R D1258 D1774 D1777 D1781R D2098 D2413 D2416R D2453 79R 1146R 2323R	Fork, D187R, Shift, Low and Reverse, Complete Fork, D198R, Shift, High, Complete Fork, C1205R, with Yoke, Sliding Gear, High and Intermediate Fork, D1206R, with Yoke, Sliding Gear, Low and Reverse Arm, on Gear Shift Lever Quadrant, Gear Shift Lever, Gear Shift Shaft, Shifting Fork Yoke, Sliding Gear Fork Woodruff Key, Arm to Lever Lever, Gear Shift Arm, on Gear Shift Lever Set Screw, Shift Shaft to Case, 1/2"x1-1/2", Drilled Head Nipple, Stop Pin Shaft, Shifting Fork Adjusting Screw, Shift Shaft Nipple, Stop Pin Arm, Sliding Gear Fork Yoke, Sliding Gear Fork Shaft, Shifting Fork Lever, Gear Shift Quadrant, Gear Shift Quadrant, Gear Shift Lever, Gear Shift Lever, Gear Shift Lever, Gear Shift Lever, Gear Shift Lever, Gear Shift Lever, Gear Shift Lever, Gear Shift Lever, Gear Shift Spring, Gear Shift Lever Spring, Stop Pin Pin, Stop	$\begin{array}{c} 30400-119099\\ 30400-119099\\ 119100-\\ 119100-\\ 30400-31279\\ 30400-31279\\ 30400-31279\\ 30400-31279\\ 30400-31280-\\ 31280-\\ 31280-\\ 31280-\\ 31280-\\ 31280-\\ 31280-\\ 31280-\\ 31280-\\ 31280-\\ 31280-\\ 31280-\\ 31280-\\ 31280-\\ 31280-\\ 31280-\\ 31280-\\ 31280-\\ 31280-\\ 31280-\\ 31280-\\ 31280-\\ 31280-\\ 31280-\\ 31280-\\ 31280-\\ 31280-\\ 31280-\\ 31280-\\ 31280-\\ 31280-\\ 31280-\\ 31280-\\ 31280-\\ 31280-\\ 31280-\\ 31280-\\ 31280-\\ 31280-\\ 31280-\\ 31280-\\ 31280-\\ 31280-\\ 31280-\\ 31280-\\ 31280-\\ 31280-\\ 31280-\\ 31280-\\ 31280-\\ 31280-\\ 31280-\\ 31280-\\ 31280-\\ 31280-\\ 31280-\\ 31280-\\ 31280-\\ 31280-\\ 31280-\\ 31280-\\ 31280-\\ 31280-\\ 31280-\\ 31280-\\ 31280-\\ 31280-\\ 31280-\\ 31280-\\ 31280-\\ 31280-\\ 31280-\\ 31280-\\ 31280-\\ 31280-\\ 31280-\\ 31280-\\ 31280-\\ 31280-\\ 31280-\\ 31280-\\ 31280-\\ 31280-\\ 31280-\\ 31280-\\ 31280-\\ 31280-\\ 31280-\\ 31280-\\ 31280-\\ 31280-\\ 31280-\\ 31280-\\ 31280-\\ 31280-\\ 31280-\\ 31280-\\ 31280-\\ 31280-\\ 31280-\\ 31280-\\ 31280-\\ 31280-\\ 31280-\\ 31280-\\ 31280-\\ 31280-\\ 31280-\\ 31280-\\ 31280-\\ 31280-\\ 31280-\\ 31280-\\ 31280-\\ 31280-\\ 31280-\\ 31280-\\ 31280-\\ 31280-\\ 31280-\\ 31280-\\ 31280-\\ 31280-\\ 31280-\\ 31280-\\ 31280-\\ 31280-\\ 31280-\\ 31280-\\ 31280-\\ 31280-\\ 31280-\\ 31280-\\ 31280-\\ 31280-\\ 31280-\\ 31280-\\ 31280-\\ 31280-\\ 31280-\\ 31280-\\ 31280-\\ 31280-\\ 31280-\\ 31280-\\ 31280-\\ 31280-\\ 31280-\\ 31280-\\ 31280-\\ 31280-\\ 31280-\\ 31280-\\ 31280-\\ 31280-\\ 31280-\\ 31280-\\ 31280-\\ 31280-\\ 31280-\\ 31280-\\ 31280-\\ 31280-\\ 31280-\\ 31280-\\ 31280-\\ 31280-\\ 31280-\\ 31280-\\ 31280-\\ 31280-\\ 31280-\\ 31280-\\ 31280-\\ 31280-\\ 31280-\\ 31280-\\ 31280-\\ 31280-\\ 31280-\\ 31280-\\ 31280-\\ 31280-\\ 31280-\\ 31280-\\ 31280-\\ 31280-\\ 31280-\\ 31280-\\ 31280-\\ 31280-\\ 31280-\\ 31280-\\ 31280-\\ 31280-\\ 31280-\\ 31280-\\ 31280-\\ 31280-\\ 31280-\\ 31280-\\ 31280-\\ 31280-\\ 31280-\\ 31280-\\ 31280-\\ 31280-\\ 31280-\\ 31280-\\ 31280-\\ 31280-\\ 31280-\\ 31280-\\ 31280-\\ 31280-\\ 31280-\\ 31280-\\ 31280-\\ 31280-\\ 31280-\\ 31280-\\ 31280-\\ 31280-\\ 31280-\\ 31280-\\ 31280-\\ 31280-\\ 31280-\\ 31280-\\ 31280-\\ 31280-\\ 31280-\\ 31280-\\ 31280-\\ 31280-\\ 31280-\\ 31280-\\ 31280-\\ 31280-\\ 31280-\\ 31280-\\ 31280-\\$	123 123 123 123 123 123 123 123 123 123
AD736 AD774 AD1247	REVERSE SHAFT  Reverse Shaft with Pin  Reverse Gear with Bushing.  Gear with Bushing, Reverse.	109944-119099 30400-119099 119100-	124 124 124

Part Number	NAME AND DESCRIPTION	Serial Number	Plat No
	REVERSE SHAFT—Continued		
AD1248	Shaft with Pin, Reverse	119100-	$\frac{12}{12}$
$\begin{array}{c}  ext{C1220} \  ext{D22R} \end{array}$	Pin, Reverse Shaft	$109944 - \ 30400 - 109943$	$\frac{12}{12}$
)22 <b>R</b> )197	Collar, Reverse Shaft	30400-103343	12
5555	Bushing, Reverse Gear	30400-	12
0621	Shaft, Reverse	31280-109943	12
0622	Set Screw, Collar to Shaft, 1/2"x1-1/2", Drilled Head	$30400 - \ 31280 - 109943$	$\frac{12}{12}$
D679 D1821	Welsh Plug, End of Shaft	109944-	12
71021	DIFFERENTIAL	100011	
D14	Differential Spider, D25R and Shaft	30451 - 119099	12
D366	Differential Bevel Gear and Sprocket	30451 -	12
AD690 AD1239	Bolts, Nuts, Lock Washers, and Cotter Keys, Differential Ring Gear Differential Spider, D2405R, with D2406 High Drive Gear and D206	$30400 - \\ (119100 - 125079)$	• •
111233	Shaft	125291-125429	1:
D1940	Gear, Intermediate Drive with Spider	119100-125079	1:
D1240	•	$\{125291-125429$	
D1242	Gear, Low Speed, with Spider	119100- 119100-	$\begin{vmatrix} 1 \\ 1 \end{vmatrix}$
D1256	Bolt with Nut, Differential Spider (9 used)		
.D1368	Gear, with Differential Spider and Shaft, High Drive	$\substack{\{125080-125290\\125430-}$	1
.D1371	Gear with Spider, Intermediate Drive	125080-125290	1
		$ackslash 125430 -\ 30400 -$	1
)49R )121R	Quill, Differential ShaftGear, High Speed	30451-119099	
)133R	Gear. Low Speed	30451-119099	1
140	Washer, Differential Shaft, Outer Thrust	30400-	1
143	Washer, Bevel Gear Thrust	30400-	$\begin{vmatrix} 1 \\ 1 \end{vmatrix}$
0147 0186	Washer, Bevel Pinion Thrust	30400- 30400-	1
0195	Dowel Pin, 1/4"x1/2"	30400-119099	
296	Gasket, Differential Quill	30400-	1
0328	Can Screw. Differential Shaft, 1/2"x1", Drilled Head	30400-	1
0359	Snap Ring, Differential Quill	30400- 30451- 48783	$\begin{vmatrix} 1\\1 \end{vmatrix}$
$0526 \ 0946  m{R}$	Differential Bevel Pinion	30451- 40100	1
0947R	Sprocket, Differential	30451-	1
0948	Differential Bevel Pinion	48784-	1
01081	Washer, Differential Bevel Gear Thrust, 1/16" Thick	$30400-\ 119100-$	1 1
D1269 D1596	Shaft, Differential PinionBolt, Differential Gear to Spider (AD690, Complete Set)	30400-	1
D7484	Outer Race, Differential Shaft Bearing	30400-	1
D7534	Roller Assembly, Differential Shaft Bearing	30400-	1
D7584	Inner Race, Differential Shaft Bearing.	30400-	1 1
84R	Washer, Differential Shaft End Thrust	30400-	1
.76R	FINAL DRIVE Nut, Rear Axle	\[ \frac{123100-123200}{123100}	1
D31	Drive Chain, 44 Links for 38-Tooth Sprockets	(IDTIOT	1
D31 D100	Quill, D52R, Rear Axle, with Snap Rings	30400-31279	
$D_{200}$	Connecting Link, Drive Chain	30400-	1
D216	Quill. D628R. Rear Axle, with Snap Rings	31280- 34101	
D269	Quill, D765R, Rear Axle, with Snap Rings	$oxed{34102-119099} \ 30400-$	]
AD314 AD315	Drive Chain 34 Links for 22-Tooth Sprocket	30400-	1
D401	Lock Nut, Rear Axle	( 20400_122000	1
	Drive Chain, 46 Links for 41-Tooth Sprocket	(123201-124193   109944-	]
AD787 AD1234	Link, Drive Chain Offset	30400-	li
D1251	Oil Seal, Rear Axle Bearing.	119100-	1
D1252	Quill, D765R, with Oil Seal, Rear Axle	119100-123099	
AD1258 AD1259	Oil and Dust Seal, Rear Axle Bearing	30400-119099	
AD1265	Felt Washer, Rear Axle	30400-123098	) .
	Oil Seal, Rear Axle Bearing.		١,
AD1268		/1091AA 1099A/	
AD1275	Washer, Rear Axle, Felt	124194-	-
	Quill, D2459R, with Oil Seal, Rear Axle (D only)	123100-123200	) ]

Part Number	NAME AND DESCRIPTION	Serial Number	Plat No.
	FINAL DRIVE—Continued		
AD1276	Quill, D2459R, with Oil Seal, Rear Axle (DI only)	124194-125582	12
AD1350	Mud guard with Brackets, Rear Axle	$ig \ 125591-126414\  \ 123100-123200\  \ 124194-$	12'
AD1456	Quill, D2549, with Oil Seal, Rear Axle (DI only)		12
D63R	Clamp, Quill to Case Sprocket, Rear Axle (38-Tooth)	$oxed{  126415- 30400-31279 }$	128
D74R D89R			
	Nut, Rear Axle	(123201-123280	
D113R D122	Shaft, Rear Axle	$\left\{ \begin{array}{c} 30400 – 123099 \\ 123201 – 124193 \end{array} \right.$	
D122 D144	Felt Retainer, Rear Axle	$\begin{array}{c} 30400 - 34101 \\ 30400 - 123099 \\ 123201 - 124193 \end{array}$	12
		(120201-124100	$\frac{12}{12}$
D331 D402	Bolt, Rear Axle Sprocket.	$\left\{egin{array}{l} 30400 – 123099 \ 123201 – 124193 \end{array} ight.$	
D402 D629R	Snap Ring, Axle Bearing Retainer. Clamp, Quill to Case.	30400- 31280-	$\frac{128}{128}$
D727R	Sprocket, Rear Axle (22-Tooth)	30400-123099 123201-124194	126
D728R	Sprocket, Rear Axle (28-Tooth)	30400-123099	126
D764 .	Mud Guard, Rear Axle	$egin{pmatrix} 123201-124194 \ 31280- \end{bmatrix}$	12'
D766 D933	Felt Retainer, Rear Axle	34102-123283	$\frac{128}{128}$
D1542	Link, Chain Roller	30400- 30400-	126
D1780R	Sprocket, Rear Axle (41-Tooth)	$\left\{ \substack{109944-123099 \\ 123201-124193} \right\}$	120
D2389 D2390	Adapter, Oil Seal (Part of AD1258). Nut, Rear Axle (Part of AD1258).	30400-119099	123 123
D2391_	Felt Retainer Washer	$30400-119099 \\ 30400-119099$	12
D2421R D2442	Retainer, Rear Axle Oil Seal. Felt Retainer, Rear Axle	119100- 123284-124193	$\frac{128}{128}$
D2443	Nut, Rear Axle	123284-124193	12
D2452	Shaft, Rear Axle	$egin{cases} 123100 - 123200 \ 124194 - \end{cases}$	128
D2454	Spacer, Rear Axle Bearing	$egin{pmatrix} 123100 - 123200 \ 124194 - \end{smallmatrix}$	12
D2456	Felt Retainer, Rear Axle	$\left. egin{matrix} 123100 - 123200 \ 124194 - \end{smallmatrix}  ight.$	128
D2457R	Sprocket, 41-Tooth, Rear Axle	123100-123200 124194-	120
D2535	Sprocket, Rear Axle (28-Tooth)	$ \begin{vmatrix} 124134 - \\ 123100 - 123200 \\ 124194 - \end{vmatrix} $	120
D2539	Bracket, Mud Guard	[123100 <b>-12320</b> 0]	127
D2540	Hook Bolt, Mud Guard to Wheel	124194 - 123100 - 123200	127
D2550		\\ 124194- \\ 125583-125590	
JD7008	Felt Retainer, Rear Axle (DI only)	126415-	128
m JD7248	Grease Cup, 1/4"	30400- 95900 34102-	$\frac{128}{128}$
JD7249 JD7298	Cone, with Rollers, Rear Axle Bearing.	$   \begin{array}{c cccccccccccccccccccccccccccccccccc$	$\frac{12}{12}$
JD7299	Cup, Rear Axle Bearing	30400- 34101	128
JD7376	Cone with Rollers, Rear Axle, Outer Bearing		12
JD7760 JD7777 1450R	Alemite Zerk Fitting, Rear Axle Quill, Alemite Model No. 1612 (2 used) Alemite Zerk Fitting, Rear Axle Quill, Alemite Model No. 1614 (2 used) Pipe Plug, 1/4", Rear Axle Quill	121803- 95900-121802 30400-	128 128 128
	REAR WHEELS		
AD38	Drive Wheel, Complete	30400- 47025	127
AD102 AD319	Bolt with Nut and Cotter, Rear Wheel Clamp Nut (AD357). Reversible Drive Wheel, Complete, 8" Rim.	$30400-124193 \ 30400-47025$	$\frac{127}{128}$
AD351	Drive Wheel, Complete (Export only)	30400- 47025	128
AD357	Nut, Drive Wheel	$ \left\{ \begin{array}{c} 30400 - 123099 \\ 123201 - 124193 \end{array} \right. $	127

Part Number	NAME AND DESCRIPTION	Serial Number	Plat
	REAR WHEELS—Continued		
AD400	Drive Wheel, Complete	47026- 53387	12
AD972	Rear Wheel with Rim Strip, Tire Size, 12.75x28	[123201-124193]	13
		30400-123099	
AD1310	Rear Axle Shaft and Drive Wheel Sleeve AD1311 (Repairs for JD1200 and D1019)	. <b></b>	12
AD1311	Hub Replacement Sleeve (Repairs for JD1200 and D1019)	<b></b>	12
AD1322	Rim with Driver, Demountable, Tire Size 12.75x28 (For D2570R and D2512R Wheels)		18
<b>A</b> D1343	Rear Wheel with Rim Strip, 12.75x28	\(\)123100\(-123200\)\(\)124194\(-\)	18
AD1389	Reversible Drive Wheel, Complete, 8" Rim	$\begin{cases} 123100 - 123200 \\ 124194 - \end{cases}$	12
AD1390	Drive Wheel, Complete, 8" Rim	{123100-123200 {124194-	
AD1441	Rim, Side Ring and Lock Ring, Demountable (For D2622R Wheel)	124194-	13
AD1443	Side Ring and Lock Ring (For D2622R Wheel) Extension with Studs and Nuts, D2623R Dual Wheel, Tire Size 12.75x28	124194- (123100-123200	18
AD1450	(For D2570R and D2512R Wheels)	124194-	18
AD1451	Spacer, Dual Rim (For D2570R and D2512R Wheels)	\{ 123100-123200 \\ 124194-	13
AD1462	Dual Drive Wheels with Studs and Nuts, D2622R, High Pressure Rubber	124194-	18
	Tires, Tire Size, 9.75x24	124194-	
AD1471	Drive Wheel with Studs and Nuts, D2512R, Tire Size, 12.75x28	124194- 123100-123200	
AD1472	Solid Drive Wheel with Studs and Nuts, D2570R, Tire Size, 12.75x28	124194-	13
AD1473	Drive Wheel with Studs and Nuts, D2618R, High Pressure Rubber Tires,	124194-	١
C719	Tire Size, 9.75x24	124194-	13
C744	Washer, Hook BoltStud, Rim Clamp (For D2618R Wheel) 5/8"x2-5/8"	30400-	1
C1479	Stud, Rim Clamp (For D2618R Wheel) 5/8"x2-5/8"	$124194 - \ 30400 - 47025$	1 1
D41R D130	Washer, Lock, Drive Wheel Nut.	( 30400-123099	١.
		\(\) 123201-124193 \(\) 124194-	1
D409 D1020R	Stud, Rim Clamp, 3/4"x3-1/4" (For D2623R, D2512R, and D2570 Wheels) Hub, Drive Wheel	47026- 53387	1
D1021	Drive Wheel, Complete (Export only)	$\left[\begin{array}{c} 47026-123099 \\ 123201-124193 \end{array}\right]$	
D1044	Reversible Drive Wheel, Complete, 8" Rim	$\left\{egin{array}{l} 47026-123099\ 123201-124193 \end{array} ight.$	1
D1165	Drive Wheel, Complete, 8" Rim	\ \##AAC 100AAA	) l
D1166	Drive Wheel, Complete, 8" Rim	1 30400- 47025	j
$\overline{\mathrm{D2106}}$	Clamp, Rim (High Pressure Rubber Tires)  Spacer Ring, Rear Wheel, 24"x4" (For D2622R Wheel)  Hook Bolt without Nut, 3/4"x4"  Wheel Ring Rear Wheel (For D2622R Wheel)	124194-	1
D2110	Spacer Ring, Rear Wheel, 24"x4" (For D2622R Wheel)	124194-   30400-	$\begin{vmatrix} 1 \\ 1 \end{vmatrix}$
D2184 D2383	Wedge Ring, Rear Wheel (For D2622R Wheel)	124194-	1
	Retaining Plate, Drive Wheel	∫123100-123200	
D2460	Cap Screw, Drive Wheel Retaining Plate (Drilled)	123100-123200	
D2461		109100 199900	/
D2526	Clamp, Rim	1124194-	$\begin{vmatrix} 1 \\ 1 \end{vmatrix}$
D2629	Washer, Wheel Weight Bolt, 3/4"		) l
JD1200	Drive Wheel	123201-124198	3 4
JD1219	Drive Wheel, Complete	$\left \begin{array}{c} \{123100 - 123200 \\ \{124194 - \end{array}\right $	$^{\prime}$ 1
	REAR WHEEL EQUIPMENT		
AC649	Lug, Cone	30400-	1
AD248	Road Band with Supports (2 used per Wheel)	30400- 49736	
AD436	Road Band with Supports (2 used per Wheel)	49737- 30451-	
D233 D411	Bolt Spade Lug	30451-	1
D411 $D530$	Bolt, Spade Lug	30451-	]
D531	Grouser, L. H., 2-1/4"x2-1/4"x5/16"x22"	30451-	
D532	Extension Rim, 6" Wide, Rear Wheel	30451-	

Part Number	NAME AND DESCRIPTION	Serial Number	Plate No.
	REAR WHEEL EQUIPMENT—Continued		
D573	C- 1 T 0// TT: 1	30451-	128
D574	Spade Lug, 6" High	30451-	128
D575	\ Grouser. L. H., 2-1/4"\x2-1/4"\x5/16"\\x16"	30451-	128
D576		30451-	128
D577	Grouser, L. H., 4"x3"x3/8"x16"	30451-	128
D578	Grouser, L. H., 4"x3"x3/8"x16" Grouser, R. H., 4"x3"x3/8"x21" Grouser, R. H., 4"x3"x3/8"x22"	30451-	129
D579	Grouser, L. H., 4"x3"x3/8"x22" Grouser, R. H., 4"x3"x3/8"x30"	30451-	129
D600	Grouser, R. H., 4"x3"x3/8"x30"	30451 -	129
D601	Grouser, L. H. 4"x3"x3/8"x30"	30451-	129
D713	Extension Rim Cito, Rear wheel	31280-	135
D726R	Road Lug, Herringbone	30451-	127
D730 D938	Support for Road Band	30451 - 49736	
D1056	Washer, Spade Lug Bolt	30400-	128
D1036 D1078	Support for Road Band (Offset)	49737-	129
D1283	Spade Lug, 5" High.	30451 -	128
D1458R	Spade Lug, "A" Shape, 5" High	67719-	128
D1459R	Road Lug, R. H.	30451-	128
D1591	Extension Rim Poor Wheel 19// Wide	$\begin{array}{c} 30451- \\ 53388- \end{array}$	128
D2121	Road Lug, L. H. Extension Rim, Rear Wheel, 12" Wide. Spade Lug, Heavy Duty, 5"	30400-	$\begin{array}{ c c }\hline 135\\128\end{array}$
$\overline{\mathrm{D2184}}$	Hook Bolt without Nut, 3/4"x4", Wheel Weight	124194-	130
D2373	Grouser, 16" Angle, Right.	30400-	$\frac{130}{128}$
D2374	Grouser, 16" Angle, Left	30400-	128
D2446	Spade Lug, 6" (31° Face).	30400-	128
D2447	Shade Liig Heavy Duty A"	30400-	128
D2627	Lug, Spade, 6", "A" Shape	30400-	128
D2629	Washer, Wheel Weight Bolt, 3/4"	124194-	130
_	WHEEL SCRAPERS		
D769	Bar, Drive Wheel Scraper	33300-	135
D770	Support, Scraper Bar	33300-	135
D771R	Clamp, Scraper Blade	33300-	135
D772	Blade, Drive Wheel Scraper	33300-	135
D773	Bar, Éxtension Rim Scraper	33300-	135
D774 D775	Blade, R. H., Extension Rim Scraper	33300-	135
D119	Blade, L. H., Extension Rim Scraper.	33300-	135
	EMERGENCY BRAKE		
AD24	Brake Band, Complete	30400 - 109943	132
AD486	Brake Band, Complete	119100-	132
AD696 D147	Brake Band, Complete	109944-119099	132
D147 D421	Washer, Brake Lever	30400-109943	132
D421 D423	Lever, Brake	30400-109943	132
D424	End, Brake Band	30400-	132
D1775	Lining, Brake Band	109944 - 109944 - 119099	132
D2414	Lever, Brake. Lever, Brake.	119100-	$\begin{array}{c} 132 \\ 132 \end{array}$
	Devel, Diane	113100-	102
	BRAKE CONTROL EXTENSION		
D186	Stop Pin, Brake Rod	119100-	132
D316	Washer, Brake Control	30400-	132
D1593	Lever, Brake	30400-109943	132
D1594	Rod, Brake Control	30400-119099	$\overline{132}$
D1595	Bracket, Brake Control	30400 - 119099	132
D2365	Lever, Brake	109944-119099	132
D2515	Lever, Brake	119100-	132
D2546	Rod, Brake Control	119100	132
D2547	Bracket, Brake Rod	119100-	132
	REAR WHEEL BRAKES		
A348	Spring, Brake Shoe	126415-	132
A676	Key, Brake Shaft	126415-	132
AD1430	Brake Shoe Carrier with Retaining Pins	126415-	132
AD1431	Shoe, with Facing, Brake	126415-	132
AD1459	Latch, Brake	126415-	132
D393R	Clevis, Brake Rod	126415-	$\overline{132}$
D937	Washer, Brake Shoe Retaining Pin	126415-	$\overline{132}$
D958	Reinforcing Strap, Fender	126415-	$\overline{139}$
D959	Cross Angle, 64" Long	126415-	138
D1290		126415-	139

Part Number	NAME AND DESCRIPTION	Serial Number	Plat No.
	REAR WHEEL BRAKES—Continued		
D1994	Pin, Brake Rod	126415-	132
D2585	Pin, Brake Shoe Retaining.	126415-	132
D2586	Screw, Brake Adjusting	126415-	132
D2587	Bracket, Brake, Cam Shaft	126415-	132
D2588	Cam Shaft, Brake	126415-	$  \begin{array}{c} 132 \\ 132 \end{array}$
D2589	Lever, Brake Cam	126415 - 126415 -	132
$\begin{array}{c} { m D2590} \\ { m D2592} \end{array}$	Pin, Brake Adjusting Facing, Brake	126415-	132
D2592 $D2594$	Roller, Brake Shoe.	126415-	132
D2595	Pin, Brake Shoe Roller	126415-	132
D2596	Cam, Brake	126415-	132
D2597	Arm, Brake Torque	126415-	132
D2598	Support, Platform, Right	126415-	138
D2599	Support, Platform, Left	126415-	$\begin{vmatrix} 138 \\ 139 \end{vmatrix}$
${^{ m D2600}_{ m D2601}}$	PlatformSpacer, Platform	$126415-\ 126415-$	138
D2601 $D2602$	Bearing, Brake Shaft.	126415-	132
D2604	Shaft, Brake	126415-	132
$\widetilde{\mathrm{D}2605}$	Lever, Hand	126415-	132
D2606	Pawl, Hand Lever	126415-	132
D2607	Rod, Hand Lever	126415	132
D2608 ·	Spring, Hand Lever Pawl Rod	126415-	$132 \\ 132$
D2609	Button, Hand Lever Pawl Rod	126415 - 126415 -	132
$\begin{array}{ccc} { m D2610} & & \\ { m D2611} & & \end{array}$	Spacer, Brake Shaft, RightSpacer, Brake Shaft, Left	126415- 126415-	132
D2612	Lever, Brake Shaft.	126415-	132
D2613	Dust Shield, Rear, Left	126415-	139
D2615	Washer, Plate, Torque Brace	126415 -	13:
D2616	Rod, Brake	126415 -	132
K2525	Pipe Plug, Brake Carrier	126415-	133
170440	FRONT AXLE AND FRONT END SUPPORT	00454 05000	199
AD113	Front Axle, D483R, with Bushing	30451- 35382 35383-109943	
AD253 AD274	Front Axle, D1026R, with Bushing	31280-109943	40.
AD275	Knuckle, D631, Steering, L. H., with Nut and Cotter	31280-109943	1
AD276	Knuckle, D630, Steering, R. H., with Nut and Cotter	30400- 31279	13
AD277	Knuckle, D631, Steering, L. H., with Nut and Cotter	30400- 31279	
AD282	Support, Front End	30400- 68879	
AD477	Support, Front End	68880-	13
AD721 AD821	Radius Rods, with Pivot	109944 109944	13
AD021 AD1475	Radius Rod, Offset (For Belt Work with L. P. Tires)	109944-	13
D46R	Pivot. Radius Rod.	30400- 31279	10
D136	Washer, Knuckle Bolt	30400-109943	
D139	Washer, Radius Rod Pivot	30400- 35407	13
		)116273-	
D156	Taper Bolt, Steering Knuckle Pivot Pin	35408-	13 13
D163	Stud, Radius Rod Pivot Pin, Front Axle Pivot	30400- 35407 30400-	13
D196 D217	Radius Rod, 7/8"	30400- 31279	
D353	Bushing Radius Rod Pivot	30400- 35407	
D409	Stud, Front End Support, 3/4" x 3-1/4"	30400-	13
D484	Bolt, Steering Knuckle	30451 - 35382	
D486	Bushing, Radius Rod Pivot	35408-	13
D632	Radius Rod, 1"	31280-109943	
$_{ m D634R}$	Pivot, Radius Rod.	31280- 68879	
D777 D843	Pivot Pin, Steering KnuckleStud, Radius Rod Pivot	353×3-109943 35408-	13
D844	Washer, Radius Rod Pivot	35408-116272	1
D1250	Washer, Spindle Pin	109944-	13
D1391R	Pivot, Radius Rod.	68880-109943	13
D1701	Spindle Pin	109944-	13
D1702R	Front Axle	109944-	13
D1881	Dust Cap, Knuckle	109944-	13
D1888	Bushing, Front Wheel Knuckle	109944 109944	13
T)1000		1119944	1 19
D1898	Din Front Avlo Pixot Pin to Front End Support		12
D1898 D1969 D2630	Stud, Steering Arm, 5/8"x3-5/8". Pin, Front Axle Pivot Pin to Front End Support Pivot, Radius Rod	109944- 109944-	18 18

Part Number	NAME AND DESCRIPTION	Serial Number	PI N
	FRONT AXLE AND FRONT END SUPPORT—Continued		
D7100	Cap, Grease Cup (For JD7003)	30400- 95900	l.,
ID7759 ID7759	Alemite Zerk Fitting, Radius Rod Pivot, Alemite Model 1610 (1 used)	95901-	1
D7759	Alemite Zerk Fitting, Front Axle, Center, Alemite Model 1610 (1 used) Alemite Zerk Fitting, in Knuckles, Alemite Model 1610 (4 used)	95901- 95901-	$\begin{vmatrix} 1\\1 \end{vmatrix}$
21100	member 2014 I words, in Friderices, member 1010 (4 used)	33301-	1
AA663	FRONT WHEELS AND FRONT WHEEL EQUIPMENT	22422	
AC119	Felt Washer (2 used)	30400- 5 30400- 68879	1
	Hub Cap, with Oil Fitting	95945-	1
C1062	Front Wheel with Hub Cap, Bearing Cups and Rim Strip, Tire Size 6.00"	,	
D81	x16"	124194- 30400- 31279	1 1
D452	Nut. Front Wheel Bearing	30400-	1
D536	Front Wheel with Hub Cap and Bearing Cups	68880- 90521	
	Also used on the Following Tractors:	•	
	90524 to 90538 92068 to 92092 92265		
	91111 92144 to 92163 92278		
	91222 92205 to 92208 92296 to 92320		
	92006 to 92018 92217 to 92241 92374 to 92398 92022 to 92055 92245 92498		
	92524 to 93125 94114 94211		
	93413 94199 94701 to 94883		
	94109 94205 94901 to 94906 94111 94208		
	$94\overline{113}$ $94\overline{209}$		
D621	Front Wheel with Hub Cap and Bearing Cups	90539- 92523	
	Front Wheel with Hub Cap and Bearing Cups	93126- 95944	-
D900	Front Wheel with Hub Cap and Bearing Cups	95945-	1
D990	Front Wheel with Hub Cap and Bearing Cups, Tire Size, 7.50"x18"	109944-	1
677	Gasket, Front Wheel Hub Cap	<b>∫</b> 30400− 68879	1
327R	Hub Cap	68880- 95944	]
1461	Snap Ring, Front Wheel	30400- 31279	
582	Extension Rim, 5" Wide, Front Wheel	30400-	]
583 $584$ R	Rim Clamp, Front Wheel Extension Rim	30400- 30400-	
635	Felt Retainer	30400-	ĺ
0849	Guide Band, Front Wheel, for Listed Corn (2 used per Wheel)	30400-	1
$01050 \\ 01523$	Guide Band, Front Wheel, for Listed Corn (2 used per Wheel) (3-1/2").	30400-	]
1524	Guide Band, Front Wheel (1 used per Wheel) (1-1/2" High)	30400- 30400-	]
D2200	Hub Cap (Threaded) Front Wheel (Order by Number Cast on Hub Cap)		1
D7216	Outside Cone	{ 30400- 68879 95945-	
D7219	Outside Cone	68880- 95944	
D7220	Inside Cone	30400- 31279	
D7224	Inside Cone	$\begin{cases} 31280 - 68879 \\ 95045 \end{cases}$	]
D7226	Inside Cone	95945- 68880- 95944	l
D7262	Outside Cup.	68880- 95944	
D7266	Outside Cup.	<b>∫</b> 30400− 68879	1
D7270	· · · · · · · · · · · · · · · · · · ·	∖ 95945– 30400–	1
D7759	Inside Cup		j
	STEERING PARTS		
939	Wheel, Steering Worm	125462-	]
A380	Steering Wheel	109944-	]
C428	Wheel, Steering Worm	109944-125461	
.D753 .D755	Drag Link, Complete	109944- 109944-	]
232R	Arm, Steering Gear	109944-125461	
838	Arm, Steering Gear Ball Stud Bearings, Drag Link and Tie Rod	109944-	1
840	Screw Plug, Drag Link and Tie Rod	109944-	1
977	Adjusting Screw, Steering Gear Shaft	109944	1

Part Number	NAME AND DESCRIPTION	Serial Number	P
	STEERING PARTS—Continued		
C1059	Washer, Thrust, Steering Worm Wheel	109944	1
C1102	Bushing, Steering Gear Shaft, Lower.	109944-	]
21109	End. Tie Rod	109944-	-
C1215	End, Tie Rod	109944-	
1220	Dowel Pin, Steering Housing	109944-	
1231	Gasket, Steering Worm Housing, Thick	109944-	
C1242 O9R	Gasket, Steering Worm Housing, Thin  Bearing, Steering Shaft.	$109944 - \ 30400 - \ 31279$	
)58R	Segment, Steering	30400- 95900	:
061R	Wheel, Steering.	30400-109943	
76R	Worm, Steering	30400- 95900	
105	Adjusting Pin (Tie Rod D219)	30400- 44232	
0156	Taper Bolt, Steering Wheel	30400- 44232	
0191	Shaft, Steering Worm	$   \begin{array}{r}     30400 - 109943 \\     30400 - 31279   \end{array} $	
$0218 \\ 0219$	Shaft, Steering, Long	30400- 31219	
0219 0265R	Block, Universal Joint	30400-109943	
)342	Key, Steering Wheel	109944-	
)470	Key, Steering Wheel. Key, Steering Worm, 1/4"x1/4"x2-1/2"	30451- 31279	
0485R	Cover. Steering Worm	30400-109943	
0486	Bushing, Steering Worm Shaft	30400-122064	
)524R	Side Bar, Universal Joint	$30451 - 109943 \ 30400 - 112131$	
$0557 \\ 0627$	Bolt, Steering Wheel Handle	31280-109943	
)663R	Bearing, Steering Shaft, Upper.	31280 - 109943	
)664R	Bearing, Steering Shaft, Lower	31280-109943	
0665	Shaft, Steering, Front, 34" Long	31280- 68879	:
0666	Shaft, Steering, Rear	31280-109943	:
0743	Oil Seal Washer, Lower Steering Shaft	109944-	
)768R	Cover, Steering Segment	33137-109943	
0825 0922	Felt Washer, Lower Steering Shaft	109944 - 44233 - 109943	
0923	Adjusting Pin (Tie Rod D922)	44233-109943	
01203R	Housing, Steering Gear.	109944-	
01255	Shaft, Steering Gear Vertical	109944-	
01257	Tube, Vertical Steering Shaft	109944-	
01392	Shaft, Steering, Front, 38" Long	68880-109943	
01535R	Segment, Steering	$95901-109943 \\ 95901-109943$	
D1536R D1673R	Worm, SteeringSteering Arm, R. H	109944-	
01674R	Steering Arm, L. H.	109944-	
01703	Tie Rod	109944-	
01766R	Adjusting Nut, Steering Worm	109944-	
01768_	Washer, Oil Seal and Steering Worm Adjusting Nut	109944-	
01769R	Housing, Steering Worm	109944-	
01876R	Support, Steering Shaft	109944-119099	
01877R 01898	Bearing, Steering Shaft, Upper	$109944-\ 109944-$	
		(112132-120315	
01998	Bolt, Steering Wheel Handle	120567-120606	
02410R	Support, Steering Shaft	119100-	
02463	Shaft, Steering Gear	125462-	
02464	Arm, Steering Gear	125462-	
134 137205	Spring, Steering Handle	$112132 - \ 109944 -$	
D7205 D7253	Cone with Roller, Steering Worm. Cup, Steering Worm Bearing.	109944	
D7759	Alemite Zerk Fitting, Steering Shaft, Lower Bushing, Alemite Model 1610	TOOD T.	
21100	(1 used)	95901	
D7759	(1 used)	95901-	
D7759	Alemite Zerk Fitting, Steering Gear Housing, Alemite Model 1610		
	(1 used)	95901-	
D7759	Alemite Zerk Fitting, in Drag Link, Alemite Model 1610 (2 used)	95901-	
D7759	Alemite Zerk Fitting, Tie Rod Ends, Alemite Model 1610 (2 used).	95901- 109944-	
294R 764R	Stud, Steering Housing to Case, 1/2"x1-11/16"	30400-120315	1
.719R	Washer, Steering Worm	30400-109943	
	, 20001118		

Part Number	NAME AND DESCRIPTION	Serial Number	Plate No.
	DRAWBAR	00100 -:-	
AD162	Swinging Link	30400- 31279	137
AD211	Swinging Link	$31280-116272 \ 31280-109943$	$\frac{137}{137}$
AD365 AD996	Drawbar	116273-	$\frac{137}{137}$
AD997	Swinging Link, Drawbar	116273-	137
D136	Washer, Drawbar	119100-	137
D139	Washer, Drawbar Link Pivot	119100-	137
D256	Drawbar	30400- 31279	137
D496	Cross Member, Swinging Drawbar	30400-116272	137
D498	Machine Bolt with Square Nut, 5/8"x3", Drilled	30400-	137
D1559	Cap Screw, Special, Drawbar (Long Head)	$30400 - \ 109944 - 113822$	$\frac{137}{137}$
D1779 D2030	Drawbar	113823-116272	$\frac{13}{13}$
D2030 D2245	Spacer, Drawbar Cap Screw	116273-	137
D2248	Bushing, Drawbar Link Pivot (D only)	116273-	137
D2248	Bushing, Drawbar Link Pivot (DI only)	124194-125580	137
D2249	Cap. Drawbar Link Pivot	116273-	13'
$\mathrm{D}2250_{-}$	Bolt, Drawbar Link Pivot, 3/4"x4-1/4"	116273-118479	137
D2251R	Link, Drawbar Adjusting	116273-	137
D2252	Clamp, Drawbar	116273-	137 $137$
D2266	Stud, Drawbar Adjusting, 3/4"x3-3/4"	116273- 118480-	13'
D2366 D2494 <b>R</b>	Link Extension, Drawbar (DI only)	124194-125580	13'
D2494K D2545	Rivet, Oval Head, Drawbar Link Extension (DI only)	124194-	13'
02545 $02571$	Link, Drawbar, Straight (DI only)	125581-	$\tilde{13}'$
D2572	Link, Drawbar, Bent (DI only)	125581-	13'
D2573	Spacer Drawbar Link (DI only)	125581 -	13'
D2574	Pin, Drawbar Link, 1-1/4"x4-3/4" (DI only)	125581-	$13^{\circ}$
02576	Bushing, Drawbar Link Pivot (DI only)	125581-	13
2215R	Cotter, Drawbar Link Extension Pin (DI only)	124194-	
	CALIFORNIA DRAWBAR		
AD273	Swinging Drawbar, Claifornia Drawbar (1925–1926)		13
AD344	Swinging Drawbar, California Drawbar (1927)		13
AD408	Bracket, R. H., California Drawbar (1927)		13
AD409	Bracket, L. H., California Drawbar (1927)		13
D136	Washer on Forward End of Bracket, with 1" Cap Screws, California		10
D 4 4 =	Drawbar (1927)		13
D147	Washer, California Drawbar (1925)		13 13
D802	Swinging Link, California Drawbar (1925)		13
D803 D902	Guide Bar, California Drawbar (1925)		13
E2189	Swinging Link, California Drawbar (1927)		10
22109	Drawbar (1927)		13
DECTD	PLOW SHIFT Quadrant, Plow Shift	31280-	13
D567R D570	Connecting Link, Plow Shift	31280-	13
D698	Lever, Plow Shift	31280-	13
D699	Spring, Plow Shift Lever	31280-	13
A T) 9.4.1	SEAT Spring and Leaf, Seat	30400- 39789	18
AD341 AD474	Spring and Leaf, Seat	39790-109943	1
AD758	Spring and Leaf, Seat	109944-116487	
AD1298	Frame, Side Seat.	124194-	18
AD1299	Cushion Side Seat	124194-	13
C826	Stud. Seat Spring Clamp	109944-	13
C1785	Seat	30400-109943	
C1980	Support Pin, Swing Seat Channel	116488-	13
C1981	Bolt with Nut. Seat Spring, $3/4''x8-1/4''$	116488-	13
C1982R	Washer, Swing Seat Spring	116488-	18
C1983	Spring, Swing Seat	116488-	13
C1985	Spacer, Swivel Bolt, Seat	116488-	13
0391	Stud, Seat Spring, 7/8"x3-5/8"	$\begin{array}{c ccccccccccccccccccccccccccccccccccc$	13
D827	Washer, Seat Bolt Stud, Seat Spring, 3/4"x4-1/2"		
D897	Stud, Seat Spring, 3/4"x4-1/2" Clamp, Seat Spring	39790-	13
	I CIAMID, DEAL OUTHY	1	
	Seat	109944-	1 12
D898 D1796 D1797	Seat	109944- 109944-	13

Part Number	NAME AND DESCRIPTION	Serial Number	Plate No.
	SEAT—Continued		
2264	Bracket Seat	116488-	133
)2264 )2265R	Regring Seat Pivot	116488-	13
02495	Bracket, Side Seat	124194-	13
	PLATFORM		
0249	Support Platform R. H.	30400- 31279	
0250	Support Platform L. H.	30400- 31279	
0251	Cross Angle, 58" Long.	30400- 49736 30400- 68879	
0370	Platform Plank	30451- 31279	
0522 0614	Breaket Support to Drawbar 4-11/16" High	30451- 31279	13
0648	Support Platform, R. H	31280-109943	
0649	Support Platform, L. H	$31280-109943 \ 49737-$	$\begin{array}{ c c c } & 13 \\ & 13 \end{array}$
0959	Cross Angle, 64" Long	68880-	14
01288	Spacer Dietform	68880-	13
D1289 D1290	Poinforging Strap Platform End	68880-	13
D1798	Support Platform R. H	109944	13 13
D1799	Support Platform I. H.	109944 - 126415 -	13
D2598	Support, Platform, R. H. (DI only) Support, Platform, L. H. (DI only)	126415-	13
D2599 D2600	Platform (DI only)	126415 -	13
D2600 D2601	Specor Platform (DI only)	126415-	13
K3151	Washer, Platform and Dust Shield Bolts	30400-	13
	FENDERS		
AD122	Fender, Complete, R. H	30400- 49736	
$\overline{\mathrm{AD123}}$	Fonder Complete I. H	30400- 49736 30400- 49736	
AD232	Citrus Grove Fender, Complete, R. H. Citrus Grove Fender, Complete, L. H.	30400- 49736	
AD233 AD370	Fender, Complete, R. H	49737- 68879	14
AD370 AD371	Fonder Complete I. H	49737- 68879	14
AD416	Citrus Grove Fender, Complete, R. H	49737- 68879 49747- 68879	
AD417	Citrus Grove Fender, Complete, L. H	68880-10994	
AD488 AD489	Fonder Complete I. H	68880 - 109943	3 18
AD495	Citrus Grove Fender, Complete, R. H	68880-10994	
AD496	Citrus Grove Fender, Complete, L. H	$68880-109943 \ 95900-109943$	
AD640	Dust Shield, Pulley, Complete	109944-	
AD762 AD763	Fonder Complete L. H.	109944-	13
AD768	Pulley Dust Guard with Support	109944-	14
AD843	Dust Shield Front, L. H., with Support	$egin{array}{cccc} 109944- \ 30400- \ 49736 \end{array}$	$\begin{vmatrix} 13 \\ 13 \end{vmatrix}$
D462	Reinforcing Strap, Fender  Dust Shield, Front, R. H.	30451-10994	
$_{ m D516}$ $_{ m D517}$	Dust Shield Front I. H	30451-10994	3 14
D518	Dust Shield Rear R H	30451-10994	$\begin{vmatrix} 1 \\ 1 \end{vmatrix}$
$\overline{\mathrm{D519}}$	Dust Shield Rear L. H.	30451-10994 30451-	$\begin{vmatrix} 1 \\ 1 \end{vmatrix}$
D703	Tie Rod, Citrus Grove Fender. Brace, Citrus Grove Fender.	30451-	1.
D710 D936	Cross Brace Citrus Grove Fender		1.
D958	Roinforging Strap Fender (DI only)	120419-	
D958	Reinforging Strap Fender	$49737-10994 \\ 30400-10994$	
D1003R	Bracket, Fender to Case		1
D1237R D1411	Bracket, Fender to Case. Support, Pulley Dust Guard.		3 1
D1411 D1818	Dust Shield Rear R H	109944-	1
D1819	Durt Chield Door I. H	109944-	$\begin{vmatrix} 1\\1 \end{vmatrix}$
D2613	Dust Shield, Rear, Left (DI only)	120419-	1
	MAGNETO		-
AA1084	Porcelain, for AC600, No. 2, Spark Plug, 7/8"	109944-	$\begin{vmatrix} 1 \\ 1 \end{vmatrix}$
AC600	Spark Plug, 7/8"	30400-	1
$\begin{array}{c} \mathrm{AD26} \\ \mathrm{AD27} \end{array}$	Wire I. H. Spark Plug	30400-	1
AD21 AD116	Magneto Complete with Arm	30400- 3330	
AD597	Mr. J. C Make with Ann	30009-	. 1
C2331	Magneto, Complete with Arm.  Porcelain for AC600, C-4 or 3-X, Spark Plug  Flange, Magneto Drive.		
D36R	Hange, Magneto Drive	. 55255	-1 -

Part Number	NAME AND DESCRIPTION	Serial Number	Plate No.
	MAGNETO—Continued		
D225	Arm, Magneto Control	30400-	141
D316	Washer, Magneto Bracket	30400- 30400-	141
D369	Wood Clamp, Spark Plug Wires	30400-	141
$\begin{array}{c} \mathrm{D403} \\ \mathrm{D465} \end{array}$	Rey, Magneto Drive Flange, $3/16''x'/8''$	30400-	141
D403 D491R	Gasket, Spark Plug Bracket, Magneto and Air Cleaner	109944-	141
D505	Collar, Magneto Drive	$30451 - 35308 \ 30451 - 35308$	
D798R	Bracket, Magneto and Air Cleaner	35309-109943	
D823R	Flange, Magneto Drive	35309-109943	
${f D1733R} \ {f D1908}$	Bracket, Magneto	109944-	141
D1918	Porcelain for 508R Spark Plug, 1/2" Support, Spark Plug Wires (Wood) (Large Hole)	30400-109943	
D1945	Dust Shield, Magneto Drive Flange	109944 - 109944 -	141 141
D1946R	Flange, Magneto Drive	109944-	141
$egin{array}{c}  ext{D2260} \  ext{132R} \end{array}$	Collar, Magneto Drive	35309-	141
135R	Clamp, Timing Plate. Hood, Magneto	30400-	141
508R	Spark Plug, 1/2"	30400- 30400-109943	141 141
629R	wasner, Slotted Hole in Magneto Bracket	35309-	141
2152R	Plate, Magneto Timing	30400-	141
	MAGNETO PARTS		
43	Screw for Top and Side Covers	01070	4.44
74	Nut, Plain, Armature Shaft	81070- 85534-	$\begin{array}{c c} 141 \\ 142 \end{array}$
180	Screw and Washer, Primary Lead	30400-	143
224	Lock Washer for 225, 227, and 5631	30400-	141
$\begin{array}{c} 225 \\ 227 \end{array}$	Screw, Distributor Bearing with Lock Washer	30400-	143
293	Screw, with Lock Washer Distributor Block Shim Washer under Breaker Bar	30400-	143
1638	Bearing Holder Screw, Short	$30400 - \ 30400 -$	$\begin{array}{c} 143 \\ 143 \end{array}$
1979	Screw for 8097, 8104, and 8445, to Breaker Base	30400-	$143 \\ 142$
$2710 \\ 2918$	Thumb Nut for Distributor Block	30400-	143
$\frac{2918}{3107}$	Nut, Slotted, Drive End. Screw with Lock Washer, Primary Lead.	30400 - 35308	
3378	Screw with Lock Washer for Ground Clip	30400- 30400-	$\begin{array}{c} 143 \\ 143 \end{array}$
3396	Screw with Lock Washer for Cover and Side Plates	30400- 81069	$143 \\ 142$
3399	Woodruff Key for Distributor Pinion	30400-	$\overline{143}$
3494 3495	Steel Shim for Rotor, .003" Thick	30400-	141
3496	Steel Shim for Rotor, .005" Thick Steel Shim for Rotor, .007" Thick	30400- 30400-	141
3703	Screw with Washer, High Tension Winding	30400-	$\begin{array}{c} 141 \\ 142 \end{array}$
3782	Lock Washer, Drive Shaft Nut	30400- 35308	143
3794 3796	Lock Washer, for 3378, 3796, 1979, 9588, 180, 3107	30400-	
4130	Screw, Breaker Bar Spring to Breaker Bar Rod, Side Plate	30400-	143
4212	Lock Washer for Cam Screw	30400 81069 30400-	$\begin{array}{c} 142 \\ 142 \end{array}$
4555	Strap with Screw, Primary Lead	30400-	143
5631 7600	Screw with Lock Washer, Short, Distributor Block	30400-	143
8001	Drain Screen (Round)	115233-	141
8053	Magnets (Pair). Bearing Holder with Bearing Drive End.	$30400-\ 30400-$	142
8070	Oil Hole Cover with Spring and Pin, Back, L. H.	30400- 35308	$\begin{array}{c} 143 \\ 143 \end{array}$
8097	Finger Spring	30400-	143
8104 8112	Buffer Spring	30400-	143
8285	Side Plate Stud	30400- 81069	142
8338	Wick and Spring, Distributor Bearing	30400 35309-	143
8408	Ground Clip	30400-	143
8445	Breaker Bar Spring	30400-	143
8460 8461	Screw, Breaker Base Fastening	30400-	142
8559	Breaker Bar Bearing Wick Distributor Pinion	$30400 - \ 30400 -$	141
8695	Safety Gap Holder	30400-	$\begin{array}{c} 143 \\ 143 \end{array}$
8707	Distributor Gear and Shaft	30400-	143
8871 8873	Insulating Bushing for Breaker Box Cover	30400- 81069	141
8888	Ground Stud. Cam Screw.	30400-	143
8905	Shap Ring for 8871	30400- 30400- 81609	$\begin{array}{c} 143 \\ 141 \end{array}$
9228	Holder with Wick	30400- 81009	$141 \\ 143$
9366	Distributor Disk, Complete	30400-	143

Part Number	NAME AND DESCRIPTION	Serial Number	Pla No
	MAGNETO PARTS—Continued		
9432	Cam, L. H	30400-	14
433	Collector Brush with Spring	30400-	14 14
588	Lock Screw, Contact Screw Bracket	30400- 30400-	14
603 968	Back Plate, L. H	30400- 35308	
0048	Nut. Breaker Box Cover or Ground Stud	81609-	14
4249	Bearing Holder with Bearing	30400-	14
4264	Primary Lead Strap with Screw. Distributor Bearing with Wick	30400- 30400-	1.
$4566 \\ 4724$	Field Pole Cover	30400-	1
4752	Field Pole Structure	30400-	1
4757	Breaker Box Cover, Complete	30400-	$\begin{array}{c c} 1 \\ 1 \end{array}$
4761	Side Plate, R. H	30400 - 81069 $30400 - 81069$	1
$4762 \\ 4791$	Side Plate, L. H	30400- 31003	l i
4846	Bushing, Bracket Insulation	30400-	1
4847	Washer, Bracket Insulation	30400-	1
6774	Screw for Bearing Holder, Long	30400- 81070-	1
7537 8333	Contact Screw with Point  Screw for Safety Gap Holder	30400-	1
.8832	Cam Winer	30400-	1
9109	Screw. Contact Bracket Fastening	30400-	1
0232	Gasket for Side Plate	30400- 81069 85534-	1
$6334 \\ 7130$	Washer, Armature Shaft (Tongued). Oil Hole Cover with Spring and Pin.	30400- 81069	1 -
7150 27155	Gasket for Back Plate	30400- 35308	3
7196	Shim. Fiber. Distributor Gear	35309-	1
7397	Washer, Fiber Retaining (For 27398)	81070-	1
$27398 \\ 27406$	Felt Washer, Breaker Base	81070- 30400- 81069	
27406 27408	Breaker Bar, Complete with Point	30400- 81069	) ]
7421	Housing and Back Plate	35309- 81069	
27422	Breaker Base	30400-	
28400	Rotating Pole Structure	30400- 30400- 81069	1 .
28438 28439	Contact Screw with Point	30400- 81069	
28444	Magnet Cover Pad	30400- 81069	
28463	Spark Gan Protector	30400-	
28539 29381	Washer, Felt, for Back Plate (Fits over Armature End)	81070- 81070-	
33158	Felt Gasket for Distributor Block and Breaker Base	$ \begin{cases} 30400 - 35300 \\ 81070 - 90400 \end{cases} $	
35238	Distributor Block, Complete	30400- 30400-	
36034 36035	High Tension Winding. Oil Hole Cover with Gasket.	81070-	
36046	Side Plate with Gasket	81070-	
86048	Top Cover with Gasket	81070-	
36051	Gasket for Side Plate	81070- 81070-	
36052 36063	Gasket for Top Cover (Impulse End)	81070-	
36066	Breaker Bar. Complete with Point	81070-	
36164	Condenser	30400-	
37489	Baffle, Micanite	115233- 81070-	
50089 50119	Housing and Back Plate	81070-	١.
50639	Washer Oil Drain	115233-	
52252	Frame Complete with Oilers	30400-	
55056	Contact Screw Bracket, with Point	81070- 30400-	
C1335 D2003	Woodruff Key for Drive EndLock Washer for 3703 and 8460		١.
$D2003 \\ D2716$	Brass Washer for Ground Stud	30400-	
D2720	Lock Washer for Ground Stud	30400-	
D2727	Woodruff Key, Cam	30400- 81070-	
E2302	Oiler for Back Plate	01010-	
A D 10	IMPULSE STARTER—ROTATING UNIT Rotating Unit, Complete	30400- 3530	8
AD10 AD302	Rotating Unit. Complete	35309	
3782	Lock Washer, Magneto Shaft	30400- 3530	
18404	Nut, Magneto Shaft, Castellated	35309-8553	3

Part Number	NAME AND DESCRIPTION	Serial Number	Pla N
	IMPULSE STARTER—ROTATING UNIT—Continued		
18495	Cam Member, Slotted for Drive Collar	30400- 35308	1.
18637	Magneto Member, Fits Armature Shaft	30400-	1
18640	Washer, Special for Coupling	30400-	1
19327	Cotter Key, Magneto Shaft	35309- 85533	14
20624	Lock Washer for 18404	35309-	14
27810	Cushion Spring, Short.	30400-	14
$27974 \\ 28531$	Compression Spring, Long Cam Member	30400- 35309-	14
-0001		99909	14
AD11	IMPULSE STARTER—STATIONARY UNIT Stationary Unit, Complete	30400- 35308	14
AD303	Stationary Unit, Complete	35309- 81069	
AD592	Stationary Unit, Complete	81070-	14
1212	Cover Screw, Bottom, with Lock Washer	35309-	14
1672	Lock Washer for 1212, 18609 and 3258	35309-	14
2139 3033	Screw with Lock Washer, Pawl Stop	35309-	14
3040	Lock Washer for 2139 Spring, Oil Cover	35309-	14
258	Screw, for 18612 Clip.	35309 35309 81069	$egin{pmatrix} 1_i \\ 1_i \end{bmatrix}$
976	Flat Washer for 2139	35309- 61009	1
.3746	Lock Washer for 29529	35309-	1
6769	Screw, Impulse Starter Bracket to Magneto	30400- 35308	
.8605	Cover, Housing with Felt	35309-	14
.8608	Felt Washer, Housing Cover	35309	14
8609	Head Screw with Lock Washer, Top Cover Plate	35309-	1
$   \begin{array}{c}     8610 \\     8612   \end{array} $	Pawl.	35309-	1.
8615	Clip, Magnet Cover.	35309- 81069	
8616	Pawl Pivot.	35309- 35309-	1
8617	Spring, Plunger	35309- 35309-	1.
8618	Plunger Washer.	30400-	1
8619	Bearing, Plunger	35309-	1
.8620	Plug, Opposite Plunger Bearing	35309-	14
8633	Pawl Lever, Complete	35309-	14
.8644 .8656	Spacer, Pawl Lever	35309-	14
8661	Pawl Stop.	35309-	14
8662	Pawl Reinforcing Link	30400- 35308	
8663	Plunger Fulcrum Pin.	30400- 35308 30400- 35308	1.
8664	Pawl Stud.	30400- 35308	1
8665	Spacing Collar	30400- 35308	1
8666	Cotter Key, for Fulcrum Pin	30400- 35308	1
8667	Pawl Plate	30400- 35308	1
8687 8688	Plunger Spring	30400- 35308	1
9124	Plunger	30400- 35308	
7421	Pin, Oil Cover	35309-	1
7981	Screw Plug, Inspection Hole.	35309- 81069 35309-	1.
8527	Oil Cover with Felt.	35309- 81069	1
9347	Lock Washer, Inspection Hole Screw Plug	35309-	1
9529	Cap Screw, Starter Housing to Magneto	35309	Ĩ.
0089	Housing and Back Plate	81070-	1
D105	AD107 CARBURETOR		
D107	Carburetor, Complete (Serial No. 30451 to 49773) (Except 605 Tractors,		_
348	using AD287)		1
32	Butterfly (Choker) Disk. Union Nipple	• • • • • • • • • • • • • • • • • • • •	1.
33	Union Nut.	• • • • • • • • • • • • • • • • •	$\frac{1}{1}$
37	Lock Nut for Air Valve Adjusting Screw		1.
359	Float Lever Pin		14
121	Drain Cock		ĩ.
1276	Throttle Shaft	30451- 31304	Ĩ.
1392	Throttle Shaft Bushing	30451- 31304	1
1480	Throttle Shaft	31305- 49773	1.
490	Throttle Shaft Bushing.	31305- 49773	1.
-18 2 <b>9</b> D	Screw for Choker Disk.	• • • • • • • • • • • • • •	1.
D322	Spray Nozzle Lid Casting	• • • • • • • • • • • • • • • • • • • •	1.
	Throttle Casting.		1

Part Number	NAME AND DESCRIPTION	Serial Number	Pl: N
	AD107 CARBURETOR—Continued		1
7D329	Air Valve Casting	30451- 31304	$\begin{vmatrix} 1\\1 \end{vmatrix}$
D330	Throttle Lever		
D332	Throttle Casting	31305- 49773	
D333	Throttle Lever	31305- 49773 30451- 43264	
100A	Choker Lever Assembly		
1814	Throttle, Complete		
1882	Air Valve, Complete		
1940	Air Valve Leather Disk Assembly Bowl Casting	· · · · · · · · · · · · · · · · · · ·	li
W	Bowl Casting	· · · · · · · · · · · · · · · · · · ·	ĺ
W	Needle Valve with Packing Nut Cork Float.		
W W	Float Valve		1
	Float Lever		1 3
V W	Throttle Disk.		
W	Air Valve Adjusting Screw		
	Lid Cork Gasket		
W	Bowl Cap.		
W	Needle Valve Connection		
W V	Float Washer and Screw	1	
	Throttle Casting Cap Screw	1	
V V	Air Valve Casting Cap Screw	1	
N N	Lid Casting Cap Screw	1	
v V	Float Valve Retainer Nut	1	
V V	Float Lever Bearing.		
W	Throttle Clamp Screw		
W	Throttle Stop Adjusting Screw		
W	Throttle Stop	30451- 3130	4
$\ddot{\mathrm{w}}$	Throttle Shaft Collar		4
w	Throttle Lever Lock Nut		
w	Throttle Stop Lock Screw	30451- 3130	4
w	Throttle Shaft Collar Screw		
w	Air Valve Spring Washer		
ĭW	Bowl Cap Cork Gasket.		
3W	Chaltan Tarran and Shaft	43265- 4977	31
ów	Chalzer Shoft Spring		
ow Ow	Throttle Diele Serow	. l	.
8-0	Throttle Ston Spring	<b></b> .	.
8P	Air Volve Spring	.	.
21R	Gasket, Carburetor to Manifold		
-110			
D287	AD287 CARBURETOR Carburetor, Complete (Used on 605 Tractors between Serial No. 39907		
	and 46767)	.	
348	Rutterfly (Choker) Disk	.	.
1490	Throttle Shaft Rushing	.	.
I-18	Butterfly (Choker) Disk Screw	.   •	.
$\overline{\mathbf{W}}$	Float Washer and Screw		
W	Float Valve Retainer Nut	.	
ow W	Throttle Clamp Screw	.	
ĺŴ	Throttle Stop Adjusting Screw		
7W	Throttle Shaft Collar Screw		
7W	Throttle Stop Lock Screw		
ΰŴ	Rody Casting		[
1W	Throttle Lever Casting		
3W	Choker Lever and Shaft		
4W	High Spood or Load Needle Valve		
5W	Low Speed or Idle Needle Valve		[
$6\mathrm{W}$	Cork Float		
$7\mathrm{W}$	Float Lever		
8W	Rowl Can		]
9W	Float Valve		
0W	Choker Shaft Spring		
1W	Friction Ball		
2W	Gasoline Inlet Elhow		
	Drain Cock		
43W	To The Control of the Control of the Control of the Control of the Control of the Control of the Control of the Control of the Control of the Control of the Control of the Control of the Control of the Control of the Control of the Control of the Control of the Control of the Control of the Control of the Control of the Control of the Control of the Control of the Control of the Control of the Control of the Control of the Control of the Control of the Control of the Control of the Control of the Control of the Control of the Control of the Control of the Control of the Control of the Control of the Control of the Control of the Control of the Control of the Control of the Control of the Control of the Control of the Control of the Control of the Control of the Control of the Control of the Control of the Control of the Control of the Control of the Control of the Control of the Control of the Control of the Control of the Control of the Control of the Control of the Control of the Control of the Control of the Control of the Control of the Control of the Control of the Control of the Control of the Control of the Control of the Control of the Control of the Control of the Control of the Control of the Control of the Control of the Control of the Control of the Control of the Control of the Control of the Control of the Control of the Control of the Control of the Control of the Control of the Control of the Control of the Control of the Control of the Control of the Control of the Control of the Control of the Control of the Control of the Control of the Control of the Control of the Control of the Control of the Control of the Control of the Control of the Control of the Control of the Control of the Control of the Control of the Control of the Control of the Control of the Control of the Control of the Control of the Control of the Control of the Control of the Control of the Control of the Control of the Control of the Control of the Control of the Control of the Control of the Control of the Control of the		• •
3W	Float Lever Pin		- 1
3W 4W 5W	Plug Screw for Drill Hole		
13W 14W 15W 16W	Plug Screw for Drill Hole		
	Plug Screw for Drill Hole		

Part Number	NAME AND DESCRIPTION	Serial Number	F
	AD287 CARBURETOR—Continued		
19W	Float Lever Bearing Screw		
50W 51W	Dowel Fin	l .	1 .
52 W	I frottle Shart		.
55W			
7W	Throttle Disk Friction Ball Spring Boyl Co. Coelect		
8W	Dowl Cap Gasket		1 -
9W	Dowl Gasket		1 -
$_{ m ow}^{ m ow}$	DOWI Casting		
0W 8-O	Infottle Disk Screw		
21R	Throttle Stop Spring. Gasket, Carburetor to Manifold.		
	AD411 CARBURETOR		
D411	Carburetor, Complete	49774-109943	
348	Air vaive Choker Disk		
$1121 \\ 1490$	Drain Cock		
I-18	Infottle Shart Bushing		:
W	Air Valve Choker Disk Screw		:
W	Float Washer and Screw. Float Valve Retainer Nut.		
$\mathbf{W}$	Infottle Clamp Screw		
W	Infollie Stop Adjusting Screw		:
W	I mottle Stop Lock Screw		:
W	I mottle Shart Collar Screw		
. W BW	Infottle Lever Casting		
.W	Choker Lever and Shait	1	
ŵ	High Speed or Load Needle Valve.  Low Speed or Idle Needle Valve.		
w	Float Lever.		
$\mathbf{w}$	Dowl Cap	1	
$\mathbf{w}$	rioat varve	1	-
W	Choker Shart Spring	1	1
$\mathbf{w}$	Friction Dan	I	]
W	Gasoline Inlet Elbow.		1
ŠW	Float Lever Pin Plug Screw for Drill Hole		]
$\mathbf{w}$	Bowl Lock Nut.		]
$s\mathbf{W}$	rule riug	1	1
$\mathbf{w}$	Float Lever Bearing Screw	1	1
W	Inrottle Shart		1
$\mathbf{W}$	Nozzie		1
W	Throttle Disk.		1
ŵ	Friction Ball Spring. Bowl Cap Gasket.		1
$\mathbf{W}$	Bowl Casting.		1
$\mathbf{W}$	DOUV Casting	1	1
W	Choker Disk Screw Lock Washer		1
W W	DOWL Gasket		1
$\overset{\mathbf{W}}{\mathbf{W}}$	Nozzie Ketainer Spring		1
W	Cork Float Throttle Disk Screw.		1
-Ö	L DITOLLIE SLOD SDYING		1
1R	Gasket, Carburetor to Manifold		1
	AD830 CARBURETOR		
D830 D1330	Carburetor, Complete	109944-	1
149	Body with Bushings Bowl Casting	$\substack{128111 - \\ 126522 - 126599}$	1
150	Nut, Bowl Retaining.	126648 - 126522 - 126599	
151		126648-	1
	Idle Plug	(196599 196500	1
157	Gasket, Bowl	126522-126599 126648-	1
2500	Throttle Lever, Complete	115932-	1
2501	valve and Seat, Float	110302-	1
$2502 \\ 2504$	Shaft, Throttle Bushing, Throttle Shaft, Upper	115932-	1
	MATRICIA TO MATRICE AND A SECOND AND A SECOND AND A SECOND AND A SECOND AND A SECOND AND A SECOND AND A SECOND AND A SECOND AND A SECOND AND A SECOND AND A SECOND AND A SECOND AND A SECOND AND A SECOND AND A SECOND AND A SECOND AND A SECOND AND A SECOND AND A SECOND AND A SECOND AND A SECOND AND A SECOND AND A SECOND AND A SECOND AND A SECOND AND A SECOND AND A SECOND AND A SECOND AND A SECOND AND A SECOND AND A SECOND AND A SECOND AND A SECOND AND A SECOND AND A SECOND AND A SECOND AND A SECOND AND A SECOND AND A SECOND AND A SECOND AND A SECOND AND A SECOND AND A SECOND AND A SECOND AND A SECOND AND A SECOND AND A SECOND AND A SECOND AND A SECOND AND A SECOND AND A SECOND AND A SECOND AND A SECOND AND A SECOND AND A SECOND AND A SECOND AND A SECOND AND A SECOND AND A SECOND AND A SECOND AND A SECOND AND A SECOND AND A SECOND AND A SECOND AND A SECOND AND A SECOND AND A SECOND AND A SECOND AND A SECOND AND A SECOND AND A SECOND AND A SECOND AND A SECOND AND A SECOND AND A SECOND AND A SECOND AND A SECOND AND A SECOND AND A SECOND AND A SECOND AND A SECOND AND A SECOND AND A SECOND AND A SECOND AND A SECOND AND A SECOND AND A SECOND AND A SECOND AND A SECOND AND A SECOND AND A SECOND AND A SECOND A SECOND AND A SECOND AND A SECOND AND A SECOND AND A SECOND AND A SECOND AND A SECOND AND A SECOND AND A SECOND AND A SECOND AND A SECOND AND A SECOND AND A SECOND AND A SECOND AND A SECOND A SECOND AND A SECOND AND A SECOND AND A SECOND AND A SECOND AND A SECOND AND A SECOND AND A SECOND ASSECTION ASSECTION ASSECTION ASSECTION ASSECTION ASSECTION ASSECTION ASSECTION ASSECTION ASSECTION ASSECTION ASSECTION ASSECTION ASSECTION ASSECTION ASSECTION ASSECTION ASSECTION ASSECTION ASSECTION ASSECTION ASSECTION ASSECTION ASSECTION ASSECTION ASSECTION ASSECTION ASSECTION ASSECTION ASSECTION ASSECTION ASSECTION ASSECTION ASSECTION ASSECTION ASSECTION ASSECTION ASSECTION ASSECTION ASSECTION ASSECTION ASSECTION ASSECTION ASSECTION ASSECTION ASSECTION ASSECTION ASSECTION ASSECTION ASSECTION ASSECTION ASSECTION ASSECTION ASSECTION	115932-	1

Part Number	NAME AND DESCRIPTION	Serial Number	Pla
C2507	AD830 CARBURETOR—Continued Body with Bushing, Carburetor	115932-128110	
0392 02530	Bushing, Fuel Line	128111-	1 1 1
348 3-O I-18	Choker Disk Spring, Throttle Stop Pin. Screw, Choker Disk		1
-18 .121 W	Drain Cock Float Washer and Screw		1 1
w W	Clamp Screw, Throttle Lever Adjusting		1
W	Friction Ball Screw Plug, Drilled Hole	(100011 100700	1, 1
W W	Nut, Bowl Retainer	126599-126648	$\begin{vmatrix} 1 \\ 1 \end{vmatrix}$
W	Lock Washer, Choker Disk Screw	1	$\left  \begin{array}{c} 1 \\ 1 \end{array} \right $
W	Spring Nozzla Retainer		1
W W	Stop Pin, Throttle Lever		1
W W W	Cork Float with Washer. Screw, Throttle Disk. Adjusting Screw, Throttle Lever.		1
W W W	Washer, Choker Lever Friction Spring		
W W	Washer, Choker Friction		
W W	Disk, Throttle Gasket Strainer		
W W	Gasket, Bowl Pipe Plug, Hexagon Head		.
W	Pipe Plug, Headless.  Lock Washer, Throttle Disk Screws.  Drill Plug, 7/32"	.	. 1
W W W	Drill Plug, 1/4"		
Ŵ 2W	Screw, Float Bearing	109944-115931	1
IW SW	Screw, Choker Friction Bushing, Throttle Shaft	109944-11593	)
W	Bowl Casting Nozzle	126599-126648	3 I (
1W 23W 2458	Idle Needle		
$2460 \\ 2462$	Choker Lever and Shaft		
2487 21R	Throttle Lever and Bushing Gasket, Carburetor to Manifold	.   109944-11593.	I
	AIR CLEANER	00451 40555	
.D110 .D115 .D202	Air Cleaner, Complete with Elbow (Use with AD107 Carburetor)  Filter Collar, Air Cleaner  Outlet Pipe, Complete (Use with AD107 Carburetor)  Outlet Pipe, Complete (Use with AD287 Carburetor)	30451-109943 30451-49773	3
.D288 .D296 .D414	Air Cleaner, Complete with Blbow (Use with AD287 Carburetor)	49774-10994	3
D745 D775 D827	Cover, D1913R, with Bail, Air Cleaner	109944-11909	9
D1002 D1003 D1004	Body, Air Cleaner Screen, Air Cleaner Core, Air Cleaner	116273-11909 116273-11909	9
.D1007 .D1218	Core, Combination Air Cleaner	119100-	
D1220 D1221 C1664	Body, Air Cleaner  Cup, Air Cleaner  Gasket, Air Cleaner to Stack Elbow.	119100- 119100- 106909-10994	3
C1827	Washer, Cup to Body Bolt.	. 119100-	

Part Number	NAME AND DESCRIPTION	Serial Number	Pla No
	AIR CLEANER—Continued		
D491R	Bracket, Magneto and Air Cleaner	20451 25200	1 1
D798R	Bracket, Magneto and Air Cleaner	$oxed{30451-35308}\ 35309-109943$	
D934	Washer, Felt Retainer, Air Cleaner Quitlet Pine	49499 40779	
D1032R	Bracket, Air Cleaner (Use with AD411 Carburgtor)	40774 100049	
D1033R	Utilet Pibe. Air Cleaner to Carburetor	40774 100040	
D1034	Uasket, Air Cleaner, Olltlet Pine to Carburgtor	40774 100049	
D1037	Gasket, Horizontal Twister and Inertia Cleaner to Air Cleaner	49774-109943	
$\begin{array}{c} \mathrm{D}1037 \\ \mathrm{D}1040 \mathrm{R} \end{array}$	Gasket, Air Cleaner Outlet Pine to Air Cleaner	40774 100049	
D1040K	Flange, Air Cleaner Outlet.	49774-109943	
D1414	Gasket, Air Cleaner, Outlet Flange to Air Cleaner		
D1415	Flange, Air Cleaner Screw Cap Screw Cap, Air Cleaner, Filter Collar	30451-109943	
D1513	Felt Washer, Air Cleaner, Filter Collar	30451-109943	
D1744	Core, Filter, Air Cleaner.	$30451 - 109943 \ 109944 - 116272$	14
D1747	Gasket, Filter Core	109944-119099	$\frac{14}{14}$
D1748R	Hand Wheel, Bail Tightener	109944-119099	14
D1749	Doll. Cover Swivel	109944-119099	
D1790	Gasket, Air Cleaner to Carburetor	109944-	14
D1820	Rivet, Air Cleaner Bail to Cover	109944 - 119099	14
D1829 D1914	Gasket, Air Cleaner to Cylinder	109944 - 119099	
D1914 D1914	Gasket, Auxiliary Air Cleaner Flange to Air Cleaner Body.	109944-	14'
D1915	Gasket, Air Cleaner Cover to Elbow.	109944-	14'
D2220	Tube, Ventilator Air Cleaner Cover Retainer, Air Cleaner Screen	109944-113088	
D2234	Plus Air Cleaner Container	116273-119099	146
D2237	Plug, Air Cleaner Cover	$109944 - 116272 \\ 109944 - 119099$	146
D2375R	Support, Air Cleaner	119100-	146
D2376R	Bracket, Air Cleaner Support	119100-	$\frac{146}{146}$
D2377	Gasket, Air Cleaner	119100-	146
D2378	Doit, Cup Retaining	119100-	146
D2379	Wing Nut. Cup Retaining	119100-	146
K3151 27R	Wasner, Air Cleaner Cover Pin	109944-	146
1077R	Washer, Air Cleaner Clamp Bolt.	109944-	146
1563R	Felt Washer, Outlet Pipe Flange. Pin, Air Cleaner Cover to Body (Drilled)	31280 - 49973	
		109944-119099	
AC799	AUXILIARY AIR CLEANER AND AIR STACK Auxiliary Air Cleaner		
AD119	Air Stack 13-1/4" Long (Use with AD107 Carburetor)	109944-	147
AD297	Air Stack, 17-1/4" Long (Use with AD287 Carburetor)	30451 - 109943	147
AD343	Auxiliary Air Cleaner, Complete	30451-109943	$\frac{147}{147}$
AD465	HOFIZONIAI TWISTER AIR Cleaner, Complete	49774-109943	147
AD825	Auxiliary Air Cleaner Complete	109944-	$\frac{147}{147}$
C2007R	Elbow, Auxiliary Air Cleaner. Elbow, Air Stack (Use with AD107 Carburetor)	109944-	147
D492R D778	Elbow, Air Stack (Use with AD107 Carburetor)	30451- 49773	$\overline{147}$
D178 D819R	All Stack Extension	20451 100049	147
D931	Elbow, Air Stack (Use with AD287 Carburetor)		147
$\overline{\mathrm{D}1036R}$	Drain Cap, Horizontal Auxiliary Air Cleaner Flange, Horizontal Twister Air Cleaner	49774-109943	147
D1037	Gasket, Horizontal Twister and Inertia Air Cleaner to Air Cleaner	49774-109943	147
$\mathrm{D}1093\mathrm{R}$	Libow, Vertical Auxiliary Air Cleaner	$\begin{array}{c} 49779 - 109943 \\ 49774 - 109943 \end{array}$	147
1454R	Drain Plug, 1" Horizontal and Vertical Auxiliary Air Cleaners	109944-	$\frac{147}{147}$
	TOOL BOX AND TOOLS	100011	
AD840	Tool Box	30400-	110
D510	rlywneel Wedge	30400- 53387	$\frac{116}{116}$
D586	Gauge, Magneto Breaker Contact Point	30400-	116
D1083	Socket Wrench for Connecting Rod and Main Rearing Nut	30400-	116
D2063 D2064	Lug Rolt Wrench	30400-	116
JD7751	Flywheel Bolt Wrench. Grease Gun, Alemite Model No. 6556 (Purchase locally).	30400- 95900-	$\frac{116}{116}$
		30300-	110
AD308	REPAIRS FOR AD307 POWER SHAFT Gear with Hub, Spiral Drive		1.40
AD309	Guard, Power Shaft		148
AD312	Shaft, Power	1	148
D139	washer, Spiral Drive Gear	1	$\frac{148}{148}$
D297	Gasket, Rear Support Cover Key, Spiral Drive Gear		148
D382			- TO

Part Number	NAME AND DESCRIPTION	Serial Number
	REPAIRS FOR AD307 POWER SHAFT—Continued	
D677	Gasket, Housing to Case	
D733R	Support. Steering and Power Shaft	
D748R	Cover, Rear Support	
D751R	Housing, Upper Bearing	
0752R	Clamp Ring, Upper Bearing Housing Lever, Throw-Out	
)753R )755R	Housing	
)759R	Cover. Housing	
0825	Felt Washer Rear Support and Cover	<b></b>
0826	Felt Retainer Rear Bearing	
0845	Key, Spiral Driven Gear	
0846	Collar, Ball Bearing	
0847	Gear, Spiral Driven	
0848 0852R	Hub, Spiral Drive Gear	
0853	Snap Ring, Upper Bearing	<b></b>
0854	Ball Bearing, Rear Support	<b></b>
0866	Gasket, Housing Cover	
1098	Washer, Oil Retainer	
2142	Filler Plug, Housing	
D7003	Grease Cup, 1/8" Rear Support Ball Bearing, Upper Housing	
${ m D7164} \ 077{ m R}$	Felt Washer, Upper Housing	
01110	reit washer, Opper Housing	
	POWER SHAFT CONTROL LEVER EXTENSION FOR AD350	
0316	Washer, Lever Rod	31280-
0980R	Lever Throw-Out	31280-109943
01595	Bracket. Throw-Out Rod	31280-109943
1668	Rod, Lever, Throw-Out	31280-109943
	REPAIRS FOR AD350 HEAVY DUTY POWER SHAFT  Heavy Duty Power Shaft (Exception: By installing AD385 Spline Shaft, AD350 Power Shaft can be used on Serial No. 31280 to 46904). Housing, Power Shaft, D985R, with Bushing	46905–109943
AD379	Housing, Power Shaft, D985R, with Bushing	
AD410	C. II December Complete with Second	
	Collar, Front Bearing, Complete with Screws	
	Gasket. Housing to Case (2 used)	
D677 D827	Gasket, Housing to Case (2 used).  Washer, under Lay Shaft Nuts.	
0827 0971	Gasket, Housing to Case (2 used)	
0827 0971 0972	Gasket, Housing to Case (2 used) Washer, under Lay Shaft Nuts Shaft, Shift Fork Shaft, Lay Shaft Power	
0827 0971 0972 0973	Gasket, Housing to Case (2 used) Washer, under Lay Shaft Nuts Shaft, Shift Fork Shaft, Lay Shaft Power	
0827 0971 0972 0973 0974	Gasket, Housing to Case (2 used) Washer, under Lay Shaft Nuts Shaft, Shift Fork Shaft, Lay Shaft, Power Cover Plate, Housing Lock Nut Plate. Thrust Bearing Nut	
)827 )971 )972 )973 )974 )975 )977	Gasket, Housing to Case (2 used) Washer, under Lay Shaft Nuts Shaft, Shift Fork Shaft, Lay Shaft, Power Cover Plate, Housing Lock Nut Plate, Thrust Bearing Nut Bushing Shift Lever	
0827 0971 0972 0973 0974 0975 0977	Gasket, Housing to Case (2 used) Washer, under Lay Shaft Nuts Shaft, Shift Fork Shaft, Lay Shaft, Power Cover Plate, Housing Lock Nut Plate, Thrust Bearing Nut Bushing, Shift Lever Folt Retginger Front and Rear Bearing	
0827 0971 0972 0973 0974 0975 0977 0978	Gasket, Housing to Case (2 used) Washer, under Lay Shaft Nuts Shaft, Shift Fork Shaft, Lay Shaft, Power Cover Plate, Housing Lock Nut Plate, Thrust Bearing Nut Bushing, Shift Lever Felt Retainer, Front and Rear Bearing	
0827 0971 0972 0973 0974 0975 0977 0978 0979R 0980R	Gasket, Housing to Case (2 used) Washer, under Lay Shaft Nuts Shaft, Shift Fork Shaft, Lay Shaft, Power Cover Plate, Housing Lock Nut Plate, Thrust Bearing Nut Bushing, Shift Lever Felt Retainer, Front and Rear Bearing Lever, Shift Lever, Hand Throw-Out	
9827 9971 9972 9973 9975 9975 9977 9978 9979 980R	Gasket, Housing to Case (2 used) Washer, under Lay Shaft Nuts Shaft, Shift Fork Shaft, Lay Shaft, Lay Cover Plate, Housing Lock Nut Plate, Thrust Bearing Nut Bushing, Shift Lever Felt Retainer, Front and Rear Bearing Lever, Shift Lever, Hand Throw-Out Pinion, Bevel Gear, Spur, Lay Shaft	
9827 1971 1972 1973 1974 1975 1977 1978 19979 1980 1981 1982	Gasket, Housing to Case (2 used) Washer, under Lay Shaft Nuts Shaft, Shift Fork Shaft, Lay Shaft, Power Cover Plate, Housing Lock Nut Plate, Thrust Bearing Nut Bushing, Shift Lever Felt Retainer, Front and Rear Bearing Lever, Shift Lever, Hand Throw-Out Pinion, Bevel Gear, Spur, Lay Shaft Gear Bevel	
9827 19971 19972 19973 19974 19975 19977 19978 19980R 19980 19981 19982	Gasket, Housing to Case (2 used) Washer, under Lay Shaft Nuts Shaft, Shift Fork Shaft, Lay Shaft, Power Cover Plate, Housing Lock Nut Plate, Thrust Bearing Nut Bushing, Shift Lever Felt Retainer, Front and Rear Bearing Lever, Shift Lever, Hand Throw-Out Pinion, Bevel Gear, Spur, Lay Shaft Gear, Sliding	
9827 1971 1972 1973 1974 1975 1977 1978 1980 1980 1981 1982 1983 1984 1986	Gasket, Housing to Case (2 used) Washer, under Lay Shaft Nuts Shaft, Shift Fork Shaft, Lay Shaft, Power Cover Plate, Housing Lock Nut Plate, Thrust Bearing Nut Bushing, Shift Lever Felt Retainer, Front and Rear Bearing Lever, Shift Lever, Hand Throw-Out Pinion, Bevel Gear, Spur, Lay Shaft Gear, Bevel Gear, Sliding Cover, Lay Shaft Bearings	
9827 1971 1972 1973 1974 1975 1977 1977 1979 1980 1981 1982 1983 1984 1986 1984 1986 1987	Gasket, Housing to Case (2 used) Washer, under Lay Shaft Nuts Shaft, Shift Fork Shaft, Lay Shaft, Power Cover Plate, Housing Lock Nut Plate, Thrust Bearing Nut Bushing, Shift Lever Felt Retainer, Front and Rear Bearing Lever, Shift Lever, Hand Throw-Out Pinion, Bevel Gear, Spur, Lay Shaft Gear, Bevel Gear, Bevel Gear, Bevel Gear, Shiding Cover, Lay Shaft Bearings Cover Rear Power Shaft Bearing	
827 1971 1972 1973 1974 1975 1977 1978 1979 1980 1981 1982 1983 1984 1986 1986 1986 1987 1988	Gasket, Housing to Case (2 used) Washer, under Lay Shaft Nuts Shaft, Shift Fork Shaft, Lay Shaft, Power Cover Plate, Housing Lock Nut Plate, Thrust Bearing Nut Bushing, Shift Lever Felt Retainer, Front and Rear Bearing Lever, Shift Lever, Hand Throw-Out Pinion, Bevel Gear, Spur, Lay Shaft Gear, Sliding Cover, Lay Shaft Bearings Cover, Rear Power Shaft Bearing Cover Front Power Shaft Bearing	
827 971 972 973 974 975 977 978 979R 980R 981 9881 9982 9983 9984 9987R 9987R 9987R	Gasket, Housing to Case (2 used) Washer, under Lay Shaft Nuts Shaft, Shift Fork Shaft, Lay Shaft, Power Cover Plate, Housing. Lock Nut Plate, Thrust Bearing Nut Bushing, Shift Lever Felt Retainer, Front and Rear Bearing Lever, Shift Lever, Hand Throw-Out Pinion, Bevel Gear, Spur, Lay Shaft Gear, Spur, Lay Shaft Gear, Sliding Cover, Lay Shaft Bearings Cover, Lay Shaft Bearings Cover, Front Power Shaft Bearing Nut, Adjusting, Thrust Bearing Nut, Adjusting, Thrust Bearing Bracket, Rear Bearing	
827 971 972 973 974 975 977 978 979R 980R 981 982 988 9983 9987 9987 9988 9988 9989 9989	Gasket, Housing to Case (2 used) Washer, under Lay Shaft Nuts Shaft, Shift Fork Shaft, Lay Shaft, Power Cover Plate, Housing Lock Nut Plate, Thrust Bearing Nut Bushing, Shift Lever Felt Retainer, Front and Rear Bearing Lever, Shift Lever, Hand Throw-Out Pinion, Bevel Gear, Spur, Lay Shaft Gear, Bevel Gear, Sliding Cover, Lay Shaft Bearings Cover, Lay Shaft Bearings Cover, Rear Power Shaft Bearing Nut, Adjusting, Thrust Bearing Bracket, Rear Bearing Bracket, Rear Bearing Bracket, Rear Bearing	
827 971 972 973 974 975 977 977 978 980R 981 982 9983 9984 9986 9987 9984 9987 9988 9990 9990 9990 9991	Gasket, Housing to Case (2 used) Washer, under Lay Shaft Nuts Shaft, Shift Fork Shaft, Lay Shaft, Power Cover Plate, Housing Lock Nut Plate, Thrust Bearing Nut Bushing, Shift Lever Felt Retainer, Front and Rear Bearing Lever, Shift Lever, Hand Throw-Out Pinion, Bevel Gear, Spur, Lay Shaft Gear, Sliding Cover, Lay Shaft Bearings Cover, Lay Shaft Bearings Cover, Rear Power Shaft Bearing Cover, Front Power Shaft Bearing Nut, Adjusting, Thrust Bearing Bracket, Rear Bearing Fork, Gear Shift Can Screw Special Socket Head. Housing To Case	
827 971 972 973 974 975 977 978 979R 980R 981 982 983 986R 987R 988R 9988R 9990R 9991R	Gasket, Housing to Case (2 used) Washer, under Lay Shaft Nuts Shaft, Shift Fork Shaft, Lay Shaft, Power Cover Plate, Housing Lock Nut Plate, Thrust Bearing Nut Bushing, Shift Lever Felt Retainer, Front and Rear Bearing Lever, Shift Lever, Hand Throw-Out Pinion, Bevel Gear, Spur, Lay Shaft Gear, Bevel Gear, Sliding Cover, Lay Shaft Bearings Cover, Rear Power Shaft Bearing Cover, Front Power Shaft Bearing Nut, Adjusting, Thrust Bearing Bracket, Rear Bearing Fork, Gear Shift Cap Screw, Special Socket Head, Housing To Case Spring. Gear Shift Fork	
827 971 972 973 974 975 977 977 978 980 981 983 984 986 987 987 9988 9988 9988 9988 9990 9990 9	Gasket, Housing to Case (2 used) Washer, under Lay Shaft Nuts Shaft, Shift Fork Shaft, Lay Shaft, Power Cover Plate, Housing Lock Nut Plate, Thrust Bearing Nut Bushing, Shift Lever Felt Retainer, Front and Rear Bearing Lever, Shift Lever, Hand Throw-Out Pinion, Bevel Gear, Spur, Lay Shaft Gear, Spur, Lay Shaft Gear, Spur, Lay Shaft Gear, Shiding Cover, Lay Shaft Bearings Cover, Rear Power Shaft Bearing Cover, Front Power Shaft Bearing Nut, Adjusting, Thrust Bearing Nut, Adjusting, Thrust Bearing Fork, Gear Shift Cap Screw, Special Socket Head, Housing To Case Spring, Gear Shift Fork	
827 971 971 972 973 974 975 9978 9979 980R 9981 9983 9983 9984 9986 9986 9987 9988 9989 9999 9999 9999	Gasket, Housing to Case (2 used) Washer, under Lay Shaft Nuts Shaft, Shift Fork Shaft, Lay Shaft, Power Cover Plate, Housing. Lock Nut Plate, Thrust Bearing Nut Bushing, Shift Lever Felt Retainer, Front and Rear Bearing Lever, Shift Lever, Hand Throw-Out Pinion, Bevel Gear, Spur, Lay Shaft Gear, Spur, Lay Shaft Gear, Sliding Cover, Lay Shaft Bearings Cover, Lay Shaft Bearing Cover, Front Power Shaft Bearing Nut, Adjusting, Thrust Bearing Nut, Adjusting, Thrust Bearing Bracket, Rear Bearing Fork, Gear Shift Cap Screw, Special Socket Head, Housing To Case Spring, Gear Shift Fork Spacer, Gear Felt Washer, Front Bearing	
827 1971 1972 1973 1974 1975 1977 1978 1977 1978 1980 1981 1982 1983 1986 1986 1987 19981 19981 19981 19981 19981 19981 19981 19981 19991 19991 19992 19993 19996 19997	Gasket, Housing to Case (2 used) Washer, under Lay Shaft Nuts Shaft, Shift Fork Shaft, Lay Shaft, Power Cover Plate, Housing Lock Nut Plate, Thrust Bearing Nut Bushing, Shift Lever Felt Retainer, Front and Rear Bearing Lever, Shift Lever, Hand Throw-Out Pinion, Bevel Gear, Spur, Lay Shaft Gear, Sliding Cover, Lay Shaft Bearings Cover, Rear Power Shaft Bearing Cover, Rear Power Shaft Bearing Nut, Adjusting, Thrust Bearing Nut, Adjusting, Thrust Bearing Bracket, Rear Bearing Fork, Gear Shift Cap Screw, Special Socket Head, Housing To Case Spring, Gear Shift Fork Spacer, Gear Felt Washer, Front Bearing Folt Washer, Rear Rearing	
827 1971 1972 1973 1974 1975 1977 1978 1979 1980 1981 1981 1982 1983 1984 1986 1988 1988 1988 1998 1999 1999 1999 1995 1995 1996 1997 1999	Gasket, Housing to Case (2 used) Washer, under Lay Shaft Nuts Shaft, Shift Fork Shaft, Lay Shaft, Power Cover Plate, Housing Lock Nut Plate, Thrust Bearing Nut Bushing, Shift Lever Felt Retainer, Front and Rear Bearing Lever, Shift Lever, Hand Throw-Out Pinion, Bevel Gear, Spur, Lay Shaft Gear, Sliding Cover, Lay Shaft Bearings Cover, Rear Power Shaft Bearing Cover, Rear Power Shaft Bearing Nut, Adjusting, Thrust Bearing Bracket, Rear Bearing Fork, Gear Shift Cap Screw, Special Socket Head, Housing To Case Spring, Gear Shift Fork Spacer, Gear Felt Washer, Front Bearing Felt Washer, Rear Bearing Felt Washer, Rear Bearing Felt Washer, Rear Bearing Felt Washer, Rear Bearing Fornust Bearing.	
9827 1971 1972 1973 1974 1975 1977 1977 1977 1977 1980 1980 1981 1982 1983 1984 1988 1988 1988 19987 1998 19991 19991 19995 19996 19997 19999 10000	Gasket, Housing to Case (2 used) Washer, under Lay Shaft Nuts Shaft, Shift Fork Shaft, Lay Shaft, Power Cover Plate, Housing Lock Nut Plate, Thrust Bearing Nut Bushing, Shift Lever Felt Retainer, Front and Rear Bearing Lever, Shift Lever, Hand Throw-Out Pinion, Bevel Gear, Spur, Lay Shaft Gear, Spur, Lay Shaft Gear, Sliding Cover, Lay Shaft Bearings Cover, Lay Shaft Bearing Cover, Front Power Shaft Bearing Nut, Adjusting, Thrust Bearing Nut, Adjusting, Thrust Bearing Fork, Gear Shift Cap Screw, Special Socket Head, Housing To Case Spring, Gear Shift Fork Spacer, Gear Felt Washer, Front Bearing Felt Washer, Front Bearing Felt Washer, Rear Bearing Felt Washer, Rear Bearing Felt Washer, Rear Bearing Felt Washer, Rear Bearing Thrust Bearing, Complete, Bevel Gear Gasket, Think, Lay Shaft Bearing Cover	
0827 0971 0972 0973 0974 0975 0978 0978 0978 0981 0982 0984 0988 0988 0988 0998 09991 09991 09995 09995 09997 09997 00999 001000	Gasket, Housing to Case (2 used) Washer, under Lay Shaft Nuts Shaft, Shift Fork Shaft, Lay Shaft, Lay Shaft, Power Cover Plate, Housing Lock Nut Plate, Thrust Bearing Nut Bushing, Shift Lever Felt Retainer, Front and Rear Bearing Lever, Shift Lever, Hand Throw-Out Pinion, Bevel Gear, Spur, Lay Shaft Gear, Sliding Cover, Lay Shaft Bearings Cover, Lay Shaft Bearings Cover, Front Power Shaft Bearing Nut, Adjusting, Thrust Bearing Nut, Adjusting, Thrust Bearing Bracket, Rear Bearing Fork, Gear Shift Cap Screw, Special Socket Head, Housing To Case Spring, Gear Shift Fork Spacer, Gear Felt Washer, Front Bearing Thrust Bearing, Complete, Bevel Gear Gasket, Thin, Lay Shaft Bearing Cover Gasket, Thick, Lay Shaft Bearing Cover Gasket, Housing Cover Plate	
9827 19971 19972 19973 19974 19975 19978 19978 19980 19981 19982 19984 19986 19987 19987 19991 19992 19993 19996 19997 19999 101000 101001 101002	Gasket, Housing to Case (2 used) Washer, under Lay Shaft Nuts Shaft, Shift Fork Shaft, Lay Shaft, Power Cover Plate, Housing Lock Nut Plate, Thrust Bearing Nut Bushing, Shift Lever Felt Retainer, Front and Rear Bearing Lever, Shift Lever, Hand Throw-Out Pinion, Bevel Gear, Spur, Lay Shaft Gear, Sliding Cover, Lay Shaft Bearings Cover, Rear Power Shaft Bearing Cover, Rear Power Shaft Bearing Nut, Adjusting, Thrust Bearing Nut, Adjusting, Thrust Bearing Fork, Gear Shift Cap Screw, Special Socket Head, Housing To Case Spring, Gear Shift Fork Spacer, Gear Felt Washer, Front Bearing Folt Washer, Front Bearing Thrust Bearing, Complete, Bevel Gear Gasket, Thin, Lay Shaft Bearing Cover Gasket, Housing Cover Plate Bolt Plate. Rear Bracket	
0827 0971 0972 0973 0974 0975	Gasket, Housing to Case (2 used) Washer, under Lay Shaft Nuts Shaft, Shift Fork Shaft, Lay Shaft, Power Cover Plate, Housing Lock Nut Plate, Thrust Bearing Nut Bushing, Shift Lever Felt Retainer, Front and Rear Bearing Lever, Shift Lever, Hand Throw-Out Pinion, Bevel Gear, Spur, Lay Shaft Gear, Bevel Gear, Sliding Cover, Lay Shaft Bearings Cover, Lay Shaft Bearing Cover, Front Power Shaft Bearing Nut, Adjusting, Thrust Bearing Bracket, Rear Bearing Fork, Gear Shift Cap Screw, Special Socket Head, Housing To Case Spring, Gear Shift Fork Spacer, Gear Felt Washer, Front Bearing Felt Washer, Front Bearing Felt Washer, Rear Bearing Thrust Bearing, Complete, Bevel Gear Gasket, Thick, Lay Shaft Bearing Cover Gasket, Thick, Lay Shaft Bearing Cover Gasket, Housing Cover Plate Bolt Plate, Rear Bracket	
9827 1971 1971 1973 1974 1975 1977 1977 1978 1978 1980 1981 1983 1984 1986 19988 19984 19988 19981 19988 19981 19981 19981 19985 19995 19995 19997 10000 101001 101002 101017	Gasket, Housing to Case (2 used) Washer, under Lay Shaft Nuts Shaft, Shift Fork Shaft, Lay Shaft, Power Cover Plate, Housing Lock Nut Plate, Thrust Bearing Nut Bushing, Shift Lever Felt Retainer, Front and Rear Bearing Lever, Shift Lever, Hand Throw-Out Pinion, Bevel Gear, Spur, Lay Shaft Gear, Sliding Cover, Lay Shaft Bearings Cover, Rear Power Shaft Bearing Cover, Rear Power Shaft Bearing Nut, Adjusting, Thrust Bearing Nut, Adjusting, Thrust Bearing Fork, Gear Shift Cap Screw, Special Socket Head, Housing To Case Spring, Gear Shift Fork Spacer, Gear Felt Washer, Front Bearing Folt Washer, Front Bearing Thrust Bearing, Complete, Bevel Gear Gasket, Thin, Lay Shaft Bearing Cover Gasket, Housing Cover Plate Bolt Plate. Rear Bracket	

Part Number	NAME AND DESCRIPTION	Serial Number	P
	REPAIRS FOR AD350 HEAVY DUTY POWER		
11000	SHAFT—Continued		١.
21663 $2142$	Spacer, Power Shaft (Housing to Main Case) Plug, Oil Filter and Drain.	· · · · · · · · · · · · · · · · · · ·	
D7003	Grease Cup, 1/8"		
D7210	Cone with Rollers, Lay Shaft Bearing.		1
D7260	Cup. Lay Shaft Bearing		1 -
D7490	Uter Race, Bevel Gear Bearing		1
D7540	Roller Assembly, Bevel Gear Bearing Bearing, Complete, Front and Rear, Power Shaft		
D7670 D5R	Ball, Shift Fork		
	REPAIRS FOR AD780 POWER SHAFT		
D867	Universal Joint Guard Power Shaft	109944-	
D876	Bearing Collar Halves with Screws	 	
1038	Washer, Plain, Guard to Bracket, Upper Bolts, Control Lever		İ
1439	Washer, Oil Seal, Cork, Power Shaft Shifter		İ
$993 \\ 1247$	Spring, Shift Fork Lock, Power Shaft Gasket, Rear, Power Shaft Opening Cover		
1324	Nut, Spindle (Special) Power Shaft.	· · · · · · · · · · · · · · · · · · ·	
1330	Shim, Power Shaft Spindle (16 Halves)		1
1332	Shim, Power Shaft Quill Bearing Adjusting Cover (Steel)		1
1385	Shim, Bearing Cage, Thick (6)	l	1
1386	Shim, Bearing Cage, Thin (4)		
$1740 \\ 1830$	Gasket, Side, Power Shaft Cover		
1831R	Shift Fork, Power Shaft		
1832R	Gear, Drive, Power Shaft		
1833	Shifter, Power Shaft		
1834	Spindle, Power Shaft		
1835	Gear, Bevel, Power Shaft		
$1836 \\ 1840 { m R}$	Gear, Idler, Power Shaft Housing, Power Shaft		
1841	Lock Nut, Bevel Gear, Power Shaft		
1842	Lock Washer, Bevel Gear, Power Shaft		
1843	Cap Screw, Bevel Gear Lock Nut (Drilled Head)		
1844R	Cage, Bearing, Power Shaft		
1847	Shift Shaft, Power Shaft		l
1849R 1857R	Shift Lever, Power Shaft		
1858R	Quill, Power Shaft, Rear		
2036	Bracket, Guard, Power Shaft, Control Lever		
2037	Shim, Quill Bearing, Adjusting Cover, Power Shaft (Paper)		
2038	Screw, Collar, Power Shaft, 5/16"x1-3/8"	<b></b>	
2039 2040	Lever, Hand Control, Power Shaft		
$2040 \\ 207$	Rod, Control, Power Shaft, Control Lever		
7207	Cone, with Rollers, Quill		1
7214	Cone, with Rollers, Idler Gear, Inner		1
7231	Cone, with Rollers, Bevel Gear, Rear		
07262	Cup, Quill		
07282 07297	Cup, Bevel Gear, Rear		
07350	Cup, Bevel Gear, Front Cone, with Rollers, Bevel Gear, Front		
7351	Cone, with Rollers, Idler Gear, Outer (Long Cone)		
07759	Cone, with Rollers, Idler Gear, Outer (Long Cone)		
~ TO	locally)		
5R 50R	Ball, Shift Fork Pipe Plug, Spindle, Power Shaft, 1/4"	• • • • • • • • • • • • • • • • • • • •	:
9017	Tipe Flug, Spinule, Tower Shart, 1/4	• • • • • • • • • • • • • • • • • • • •	
	"DI" POWER CONTROL		
572	Snap Ring, Power Control, Drive Shaft Pinion	TP100-	
676	Key, Pinion	TP100-	
376	Key, Clutch Shaft	TP100-	
376 D1000	Key, Countershaft	TP100-	
D1288	Housing Cover with Bushings, Power Control	TP100- TP100-	
D1293 D1294	Gear with Bushing, ClutchSprocket, with Bushing, Clutch	TP100- TP100-	
D1294 D1296	Chain, Power Control, Reverse Drive	TP100-	
<del>-</del>	Frame, Side Seat	TP100-	

Part Number	NAME AND DESCRIPTION	Serial Number	Pla
	"DI" POWER CONTROL—Continued		
D1300	Clutch Lever with Extension	TP100-	1
	Guard, Power Control.	TP100-	1.
D1325	Oil Seal, Clutch Shaft	TP100-	1.
D1327	Housing with Bushing and Plug, Power Control	TP100-	1.
D1333	Housing with Busning and Flug, Fower Control	TP100-	1 î
2469	Gasket, Power Control Housing	TP100-	1
2470	Drive Shaft, Power Control	TP100-	1.
2471	Pinion, Power Control, Drive		
2472	Clip Power Control Bearing Retainer	TP100-	1.
2473	Countershaft Power Control	$ ext{TP}100-$	1.
2474	Pinion Countershaft Power Control	TP100-	1
2475	Sprocket Countershaft, Power Control	$\mathrm{TP}100-$	1
2476	Gear, Countershaft, Power Control	$\mathrm{TP}100-$	1
	Shaft, Clutch Shifter, Power Control.	TP100-	1
2477	Pin, Shifter to Shifter Shaft.	$\mathrm{TP}100-$	1
2478	Pin, Shifter to Shifter Shait	TP100-	1
2480	Shifter, Long, Clutch	TP100-	1
2486	Block, Platform Spacer		1
2487	Bracket, Control Lever.	TP100-	
2488	Lever Control	TP100-	1
2489	Link Control Lever	$\mathrm{TP}100-$	1
2490	Pivot, Control Lever	$\mathrm{TP}100-$	1
	Washer, Control Lever Pivot.	TP100-	1
2491	Lever, Long, Throttle	TP100-	1
2493	Bracket, Side Seat	TP100-	1
2495	Dracket, blue beat		
	PURCHASE FROM "CATERPILLAR" TRACTOR		
	COMPANY, PEORIA, ILLINOIS Their		
	Number	m70 4 0 0	
2518	Shifter, Short, Clutch 1A6260	TP100-	1
2520	Shaft, Clutch	TP100-	1
	Washer, Clutch Shaft 1A4512	$\mathrm{TP}100-$	1
2521	Clutch, Sliding 1A6264	$\mathrm{TP}100-$	1
2522	Spring, Shifter Lock. 1B1983	TP100-	1
02523	Spring, Shifter Lock 1A6292	$ ext{TP100}-$	1
02527		$ ilde{ ext{TP100}}-$	1
02527		$ ext{TP100}$	li
02528	Bushing, Power Control Housing Cover, Long		
2529	Bushing, First Clutch Gear	TP100-	1
2529	Bushing, Second Clutch Sprocket	TP100-	1
1076	Ding Plug Shifter Lock Opening 3/8"	TP100-	1
	Pipe Plug, Shifter Lock Opening, 3/8"		1
2207	Voy Power Shaft Shifter Lever	TP100-	1
$\begin{array}{c} 2207 \\ D7214 \end{array}$	Key, Power Shaft Shifter Lever	TP100- TP100-	1
2207 D7214 D7231	Key, Power Shaft Shifter Lever Cone, with Rollers, Power Shaft Idler Gear (Inner) Rearing Cone, Rear, Power Shaft, Beyel Gear.	TP100- TP100- TP100-	]
2207 D7214 D7231 D7282	Key, Power Shaft Shifter Lever Cone, with Rollers, Power Shaft Idler Gear (Inner) Bearing Cone, Rear, Power Shaft, Bevel Gear Bearing Cup, Rear, Power Shaft, Bevel Gear	TP100- TP100- TP100- TP100-	]
2207 D7214 D7231 D7282	Key, Power Shaft Shifter Lever Cone, with Rollers, Power Shaft Idler Gear (Inner) Bearing Cone, Rear, Power Shaft, Bevel Gear Bearing Cup, Rear, Power Shaft, Bevel Gear Bearing Cup, Front, Power Shaft, Bevel Gear	TP100- TP100- TP100- TP100- TP100-	
2207 D7214 D7231 D7282 D7297	Key, Power Shaft Shifter Lever Cone, with Rollers, Power Shaft Idler Gear (Inner) Bearing Cone, Rear, Power Shaft, Bevel Gear Bearing Cup, Rear, Power Shaft, Bevel Gear Bearing Cup, Front, Power Shaft, Bevel Gear Bearing Cone, Front, Power Shaft, Bevel Gear	TP100- TP100- TP100- TP100- TP100- TP100-	
2207 D7214 D7231 D7282 D7297 D7350	Key, Power Shaft Shifter Lever Cone, with Rollers, Power Shaft Idler Gear (Inner) Bearing Cone, Rear, Power Shaft, Bevel Gear Bearing Cup, Rear, Power Shaft, Bevel Gear Bearing Cup, Front, Power Shaft, Bevel Gear Bearing Cone, Front, Power Shaft, Bevel Gear Cone and Roller Outer Bearing Power Shaft. Idler Gear	TP100- TP100- TP100- TP100- TP100- TP100- TP100-	
2207 D7214 D7231 D7282 D7297 D7350 D7351	Key, Power Shaft Shifter Lever Cone, with Rollers, Power Shaft Idler Gear (Inner) Bearing Cone, Rear, Power Shaft, Bevel Gear Bearing Cup, Rear, Power Shaft, Bevel Gear Bearing Cup, Front, Power Shaft, Bevel Gear Bearing Cone, Front, Power Shaft, Bevel Gear Cone and Roller, Outer Bearing Power Shaft, Idler Gear Bearing Power Control Drive Shaft	TP100- TP100- TP100- TP100- TP100- TP100- TP100- TP100-	
2207 D7214 D7231 D7282 D7297 D7350 D7351 D7664	Key, Power Shaft Shifter Lever Cone, with Rollers, Power Shaft Idler Gear (Inner) Bearing Cone, Rear, Power Shaft, Bevel Gear Bearing Cup, Rear, Power Shaft, Bevel Gear Bearing Cup, Front, Power Shaft, Bevel Gear Bearing Cone, Front, Power Shaft, Bevel Gear Cone and Roller, Outer Bearing Power Shaft, Idler Gear Bearing Power Control Drive Shaft	TP100- TP100- TP100- TP100- TP100- TP100- TP100-	
2207 D7214 D7231 D7282 D7297 D7350 D7351 D7664 2R	Key, Power Shaft Shifter Lever Cone, with Rollers, Power Shaft Idler Gear (Inner) Bearing Cone, Rear, Power Shaft, Bevel Gear Bearing Cup, Rear, Power Shaft, Bevel Gear Bearing Cup, Front, Power Shaft, Bevel Gear Bearing Cone, Front, Power Shaft, Bevel Gear Cone and Roller, Outer Bearing Power Shaft, Idler Gear Bearing, Power Control, Drive Shaft Washer, Power Shifter, 25/32" Inside Diameter.	TP100- TP100- TP100- TP100- TP100- TP100- TP100- TP100- TP100- TP100-	
2207 D7214 D7231 D7282 D7297 D7350 D7351 D7664 2R 05R	Key, Power Shaft Shifter Lever Cone, with Rollers, Power Shaft Idler Gear (Inner) Bearing Cone, Rear, Power Shaft, Bevel Gear Bearing Cup, Rear, Power Shaft, Bevel Gear Bearing Cup, Front, Power Shaft, Bevel Gear Bearing Cone, Front, Power Shaft, Bevel Gear Cone and Roller, Outer Bearing Power Shaft, Idler Gear Bearing, Power Control, Drive Shaft Washer, Power Shifter, 25/32" Inside Diameter Ball Shift Fork, 3/8"	TP100- TP100- TP100- TP100- TP100- TP100- TP100- TP100- TP100- TP100-	
2207 D7214 D7231 D7282 D7297 D7350 D7351 D7664 2R 05R	Key, Power Shaft Shifter Lever Cone, with Rollers, Power Shaft Idler Gear (Inner) Bearing Cone, Rear, Power Shaft, Bevel Gear Bearing Cup, Rear, Power Shaft, Bevel Gear Bearing Cup, Front, Power Shaft, Bevel Gear Bearing Cone, Front, Power Shaft, Bevel Gear Cone and Roller, Outer Bearing Power Shaft, Idler Gear Bearing, Power Control, Drive Shaft Washer, Power Shifter, 25/32" Inside Diameter Ball, Shift Fork, 3/8" Washer, Control Lever Link, 3/8"x7/8"	TP100- TP100- TP100- TP100- TP100- TP100- TP100- TP100- TP100- TP100- TP100-	
2207 D7214 D7231 D7282 D7297 D7350 D7351 D7664 2R 05R	Key, Power Shaft Shifter Lever Cone, with Rollers, Power Shaft Idler Gear (Inner) Bearing Cone, Rear, Power Shaft, Bevel Gear Bearing Cup, Rear, Power Shaft, Bevel Gear Bearing Cup, Front, Power Shaft, Bevel Gear Bearing Cone, Front, Power Shaft, Bevel Gear Cone and Roller, Outer Bearing Power Shaft, Idler Gear Bearing, Power Control, Drive Shaft Washer, Power Shifter, 25/32" Inside Diameter Ball, Shift Fork, 3/8" Washer, Control Lever Link, 3/8"×7/8" Pipe Plug, Oil Hole, 1/2"	TP100- TP100- TP100- TP100- TP100- TP100- TP100- TP100- TP100- TP100-	
2207 D7214 D72131 D7282 D7297 D7350 D7351 D7664 2R 05R 29R 452R	Key, Power Shaft Shifter Lever Cone, with Rollers, Power Shaft Idler Gear (Inner) Bearing Cone, Rear, Power Shaft, Bevel Gear Bearing Cup, Rear, Power Shaft, Bevel Gear Bearing Cup, Front, Power Shaft, Bevel Gear Bearing Cone, Front, Power Shaft, Bevel Gear Cone and Roller, Outer Bearing Power Shaft, Idler Gear Bearing, Power Control, Drive Shaft Washer, Power Shifter, 25/32" Inside Diameter Ball, Shift Fork, 3/8" Washer, Control Lever Link, 3/8"x7/8" Pipe Plug, Oil Hole, 1/2"  LIGHTING FOUIPMENT	TP100- TP100- TP100- TP100- TP100- TP100- TP100- TP100- TP100- TP100- TP100- TP100- TP100-	
2207 D7214 D7231 D7282 D7297 D7350 D7351 D7664 22R 05R 29R 452R	Key, Power Shaft Shifter Lever Cone, with Rollers, Power Shaft Idler Gear (Inner) Bearing Cone, Rear, Power Shaft, Bevel Gear Bearing Cup, Rear, Power Shaft, Bevel Gear Bearing Cup, Front, Power Shaft, Bevel Gear Bearing Cone, Front, Power Shaft, Bevel Gear Cone and Roller, Outer Bearing Power Shaft, Idler Gear Bearing, Power Control, Drive Shaft Washer, Power Shifter, 25/32" Inside Diameter Ball, Shift Fork, 3/8" Washer, Control Lever Link, 3/8"x7/8" Pipe Plug, Oil Hole, 1/2"  LIGHTING EQUIPMENT	TP100- TP100- TP100- TP100- TP100- TP100- TP100- TP100- TP100- TP100- TP100- TP100- TP100-	
2207 D7214 D7231 D7282 D7297 D7350 D7351 D7664 22R 05R 29R 452R	Key, Power Shaft Shifter Lever Cone, with Rollers, Power Shaft Idler Gear (Inner) Bearing Cone, Rear, Power Shaft, Bevel Gear Bearing Cup, Rear, Power Shaft, Bevel Gear Bearing Cup, Front, Power Shaft, Bevel Gear Bearing Cone, Front, Power Shaft, Bevel Gear Cone and Roller, Outer Bearing Power Shaft, Idler Gear Bearing, Power Control, Drive Shaft Washer, Power Shifter, 25/32" Inside Diameter Ball, Shift Fork, 3/8" Washer, Control Lever Link, 3/8"x7/8" Pipe Plug, Oil Hole, 1/2"  LIGHTING EQUIPMENT Clip, Cable	TP100- TP100- TP100- TP100- TP100- TP100- TP100- TP100- TP100- TP100- TP100- TP100- TP100-	
12207 D7214 D72131 D7282 D7297 D7350 D7351 D7664 2R 05R 29R 452R	Key, Power Shaft Shifter Lever Cone, with Rollers, Power Shaft Idler Gear (Inner) Bearing Cone, Rear, Power Shaft, Bevel Gear Bearing Cup, Rear, Power Shaft, Bevel Gear Bearing Cup, Front, Power Shaft, Bevel Gear Bearing Cone, Front, Power Shaft, Bevel Gear Cone and Roller, Outer Bearing Power Shaft, Idler Gear Bearing, Power Control, Drive Shaft Washer, Power Shifter, 25/32" Inside Diameter Ball, Shift Fork, 3/8" Washer, Control Lever Link, 3/8"x7/8" Pipe Plug, Oil Hole, 1/2"  LIGHTING EQUIPMENT Clip, Cable Lamp, Complete. Double Contract Plug and Cap	TP100- TP100- TP100- TP100- TP100- TP100- TP100- TP100- TP100- TP100- TP100- TP100- TP100-	
2207 D7214 D7231 D7282 D7287 D7350 D7351 D7664 2R 05R 29R 452R	Key, Power Shaft Shifter Lever Cone, with Rollers, Power Shaft Idler Gear (Inner) Bearing Cone, Rear, Power Shaft, Bevel Gear Bearing Cup, Rear, Power Shaft, Bevel Gear Bearing Cup, Front, Power Shaft, Bevel Gear Bearing Cone, Front, Power Shaft, Bevel Gear Cone and Roller, Outer Bearing Power Shaft, Idler Gear Bearing, Power Control, Drive Shaft Washer, Power Shifter, 25/32" Inside Diameter Ball, Shift Fork, 3/8" Washer, Control Lever Link, 3/8"×7/8" Pipe Plug, Oil Hole, 1/2"  LIGHTING EQUIPMENT Clip, Cable Lamp, Complete Double Contact Plug and Cap. Split Pulloy, Complete	TP100- TP100- TP100- TP100- TP100- TP100- TP100- TP100- TP100- TP100- TP100- TP100-	
12207 D7214 D72131 D7282 D7297 D7350 D7351 D7664 2R 05R 29R 452R	Key, Power Shaft Shifter Lever Cone, with Rollers, Power Shaft Idler Gear (Inner) Bearing Cone, Rear, Power Shaft, Bevel Gear Bearing Cup, Rear, Power Shaft, Bevel Gear Bearing Cone, Front, Power Shaft, Bevel Gear Cone and Roller, Outer Bearing Power Shaft, Idler Gear Bearing, Power Control, Drive Shaft Washer, Power Shifter, 25/32" Inside Diameter Ball, Shift Fork, 3/8" Washer, Control Lever Link, 3/8"x7/8" Pipe Plug, Oil Hole, 1/2"  LIGHTING EQUIPMENT Clip, Cable Lamp, Complete Double Contact Plug and Cap. Split Pulley, Complete	TP100- TP100- TP100- TP100- TP100- TP100- TP100- TP100- TP100- TP100- TP100- TP100-	
2207 D7214 D7231 D7282 D7282 D7297 D7350 D7351 D7664 22R 05R 29R 452R	Key, Power Shaft Shifter Lever Cone, with Rollers, Power Shaft Idler Gear (Inner) Bearing Cone, Rear, Power Shaft, Bevel Gear Bearing Cup, Rear, Power Shaft, Bevel Gear Bearing Cup, Front, Power Shaft, Bevel Gear Bearing Cone, Front, Power Shaft, Bevel Gear Cone and Roller, Outer Bearing Power Shaft, Idler Gear Bearing, Power Control, Drive Shaft Washer, Power Shifter, 25/32" Inside Diameter Ball, Shift Fork, 3/8" Washer, Control Lever Link, 3/8"x7/8" Pipe Plug, Oil Hole, 1/2"  LIGHTING EQUIPMENT Clip, Cable Lamp, Complete Double Contact Plug and Cap. Split Pulley, Complete Trouble Light, Socket, Complete Level Wester Lone Holder Screw	TP100- TP100- TP100- TP100- TP100- TP100- TP100- TP100- TP100- TP100- TP100- TP100-	
11976 12207 D7214 D7214 D72181 D7282 D7297 D7350 D7351 D7664 2R 05R 29R 452R	Key, Power Shaft Shifter Lever Cone, with Rollers, Power Shaft Idler Gear (Inner) Bearing Cone, Rear, Power Shaft, Bevel Gear Bearing Cup, Rear, Power Shaft, Bevel Gear Bearing Cup, Front, Power Shaft, Bevel Gear Bearing Cone, Front, Power Shaft, Bevel Gear Cone and Roller, Outer Bearing Power Shaft, Idler Gear Bearing, Power Control, Drive Shaft Washer, Power Shifter, 25/32" Inside Diameter Ball, Shift Fork, 3/8" Washer, Control Lever Link, 3/8"x7/8" Pipe Plug, Oil Hole, 1/2"  LIGHTING EQUIPMENT Clip, Cable Lamp, Complete Double Contact Plug and Cap Split Pulley, Complete Trouble Light, Socket, Complete Lock Washer, Lens Holder Screw Preserved.	TP100- TP100- TP100- TP100- TP100- TP100- TP100- TP100- TP100- TP100- TP100- TP100-	
12207 D7214 D7231 D7282 D7297 D7350 D7351 D7664 22R 05R 29R 452R 11225 1A832 1A835 1A862 1A862 1D862 D603	Key, Power Shaft Shifter Lever Cone, with Rollers, Power Shaft Idler Gear (Inner) Bearing Cone, Rear, Power Shaft, Bevel Gear Bearing Cup, Rear, Power Shaft, Bevel Gear Bearing Cone, Front, Power Shaft, Bevel Gear Cone and Roller, Outer Bearing Power Shaft, Idler Gear Bearing, Power Control, Drive Shaft Washer, Power Shifter, 25/32" Inside Diameter Ball, Shift Fork, 3/8" Washer, Control Lever Link, 3/8"x7/8" Pipe Plug, Oil Hole, 1/2"  LIGHTING EQUIPMENT Clip, Cable Lamp, Complete Double Contact Plug and Cap. Split Pulley, Complete Trouble Light, Socket, Complete Lock Washer, Lens Holder Screw Bracket, Lamp	TP100- TP100- TP100- TP100- TP100- TP100- TP100- TP100- TP100- TP100- TP100- TP100-	
12207 D7214 D7281 D7282 D7297 D7350 D7351 D7664 2R 05R 29R 452R 11225 1A832 1A835 1A835 1A862 1D100 D1100	Key, Power Shaft Shifter Lever Cone, with Rollers, Power Shaft Idler Gear (Inner) Bearing Cone, Rear, Power Shaft, Bevel Gear Bearing Cup, Rear, Power Shaft, Bevel Gear Bearing Cone, Front, Power Shaft, Bevel Gear Cone and Roller, Outer Bearing Power Shaft, Idler Gear Bearing, Power Control, Drive Shaft Washer, Power Shifter, 25/32" Inside Diameter Ball, Shift Fork, 3/8" Washer, Control Lever Link, 3/8"x7/8" Pipe Plug, Oil Hole, 1/2"  LIGHTING EQUIPMENT Clip, Cable Lamp, Complete Double Contact Plug and Cap. Split Pulley, Complete Trouble Light, Socket, Complete Lock Washer, Lens Holder Screw Bracket, Lamp	TP100- TP100- TP100- TP100- TP100- TP100- TP100- TP100- TP100- TP100- TP100- TP100-	
12207 D7214 D7231 D7282 D7282 D7297 D7350 D7351 D7664 2R 05R 29R 452R 11225 A832 A832 A835 A835 A862 D603 D1100 D1101	Key, Power Shaft Shifter Lever Cone, with Rollers, Power Shaft Idler Gear (Inner) Bearing Cone, Rear, Power Shaft, Bevel Gear Bearing Cup, Rear, Power Shaft, Bevel Gear Bearing Cone, Front, Power Shaft, Bevel Gear Cone and Roller, Outer Bearing Power Shaft, Idler Gear Bearing, Power Control, Drive Shaft Washer, Power Shifter, 25/32" Inside Diameter Ball, Shift Fork, 3/8" Washer, Control Lever Link, 3/8"x7/8" Pipe Plug, Oil Hole, 1/2"  LIGHTING EQUIPMENT Clip, Cable Lamp, Complete Lamp, Complete Trouble Light, Socket, Complete Lock Washer, Lens Holder Screw Bracket, Lamp Spring, Lamp Bracket Wester Lamp Ranket	TP100- TP100- TP100- TP100- TP100- TP100- TP100- TP100- TP100- TP100- TP100- TP100-	
12207 D7214 D7231 D7282 D7297 D7350 D7351 D7664 2R 05R 29R 452R 1225 1A832 1A835 1A862 1D862 D603 D1100 D1101 D1102	Key, Power Shaft Shifter Lever Cone, with Rollers, Power Shaft Idler Gear (Inner) Bearing Cone, Rear, Power Shaft, Bevel Gear Bearing Cup, Rear, Power Shaft, Bevel Gear Bearing Cone, Front, Power Shaft, Bevel Gear Cone and Roller, Outer Bearing Power Shaft, Idler Gear Bearing, Power Control, Drive Shaft Washer, Power Shifter, 25/32" Inside Diameter Ball, Shift Fork, 3/8" Washer, Control Lever Link, 3/8"x7/8" Pipe Plug, Oil Hole, 1/2"  LIGHTING EQUIPMENT Clip, Cable Lamp, Complete Lamp, Complete Double Contact Plug and Cap. Split Pulley, Complete Trouble Light, Socket, Complete Lock Washer, Lens Holder Screw Bracket, Lamp Spring, Lamp Bracket. Washer, Lamp Bracket. Useh Rulb DC 9V-27 CP	TP100- TP100- TP100- TP100- TP100- TP100- TP100- TP100- TP100- TP100- TP100- TP100-	
12207 D7214 D7231 D7282 D7282 D7297 D7350 D7351 D7664 2R 05R 29R 452R 11225 A832 A832 A835 A835 A862 D603 D1100 D1101	Key, Power Shaft Shifter Lever Cone, with Rollers, Power Shaft Idler Gear (Inner) Bearing Cone, Rear, Power Shaft, Bevel Gear Bearing Cup, Rear, Power Shaft, Bevel Gear Bearing Cone, Front, Power Shaft, Bevel Gear Cone and Roller, Outer Bearing Power Shaft, Idler Gear Bearing, Power Control, Drive Shaft Washer, Power Shifter, 25/32" Inside Diameter Ball, Shift Fork, 3/8" Washer, Control Lever Link, 3/8"x7/8" Pipe Plug, Oil Hole, 1/2"  LIGHTING EQUIPMENT Clip, Cable Lamp, Complete Lamp, Complete Trouble Light, Socket, Complete Lock Washer, Lens Holder Screw Bracket, Lamp Spring, Lamp Bracket Wester Lamp Ranket	TP100- TP100- TP100- TP100- TP100- TP100- TP100- TP100- TP100- TP100- TP100- TP100-	

Part Number	NAME AND DESCRIPTION	Serial Number	Pl N
	LIGHTING EQUIPMENT—Continued		
01116	Strap, Cable Clip		. 1
21117	Cable Complete for Lighting Outfit		
01120	Leather Belt with Clipper Hooks		
02139 02141	Diacket, Danio Wounting		1 -1
02142	Moulding, Lamp. Reflector, Lamp		$\cdot \mid 1$
2143	wiring, Lamp		- 4
2144	Body, Lamp		1 4
2145	Clip, Lamp Holder		1 1
2146	LOUIS WASHEL LAMID		
$02147 \\ 02148$	Lens, Lamp.		.   ]
2149	Spring, Lens Retaining Moulding Screw		.   :
$\frac{2057}{2057}$	Luanie Ulin Stran Screw Washer		
2064	Screw, Caple Clip Strap		1 -
2094	I NOL Lens Donder Screw		1 -
383R	I Belt Ulipper Hooks		
364R	Rawnide Fin, Delt Connection		
190R	Screw, Lens Holder		
	AD479 GENERATOR		
1124	Annular Bearing (Ball Bearing)		
1125	Oil Cups in Annular End Piece.	• • • • • • • • • • • • • • • • • • • •	
1126	Rotor Cover (Case)		
1127	Bracket Cusnion Springs		
1128	Stem Dinging Post, Long		
1129	Stem Binding Post, Snort	· ·	1
$1130 \\ 1131$	Pole Case		1
1131 $1132$	Magnet Clamp Annular End Piece Collar (Distributor End)		
1133	Rotor Shaft Adjusting Nut	· · · · · · · · · · · · · · · · · · ·	
1134	LINDEOF STRILE		1 .
1135	Binding Post		1 .
1136	ripre bridge (Drilled)		1 -
1137			
$egin{array}{ccc} 1138 &   \ 1140 &   \ \end{array}$	Stem Binding Post Lock Nut.		
1141	Binding Post Washers. Fibre Bridge Screw, 6-32x1" Round Head (Brass).	• • • • • • • • • • • • • • •	
1142	Annular con Piece Linner Hole Screwe 12-24v1/2// Eilligton Hood		
1143			
1145	Fibre Binding Post Mount Screw, 8-32x1/4", Fillister Head  Pole Case End Screws, 8-32x1/4", Fillister Head  Pole Case Conter Screys, 6-32x1/4", Fillister Head		:
1146	Pole Case End Screws, 8-32x1/4", Fillister Head		
1147 1148	Pole Case Center Screws, 6-32x1/4", Fillister Head		:
1149	Magnet Clamp Lower Screws, 12-24x5/8", Fillister Head		:
150			
1151			
151	Bracket, Top Upper Hole Screws.		
152	Bracket, Top Upper Hole Screws. Bracket, Top Lower Hole Screws, 12-24x1-3/8", Fillister Head.		:
153 154	Magnetical	1	1 1
155	Pole Piece, Complete		:
156	Rotor Shaft Washer. Bracket Clamp		
157	Taper note Bett Pulley		
158			
159	winding A Special	1	1 1
1160	Shart, Dracket		1 1
1161 1666	Dracket 10D	I	1 1
1667	Annular End Piece (Plain)	i	1
	Annular End Piece		]
	PREST-O-LITE GAS LIGHTING UNIT		1
C579	Complete Units and Repair Parts are to be Ordered Direct from Prest-O-Lite Co., Inc., Indianapolis, Indiana. Billings are Direct from Manufacturer to Branch House.		

Order Part Number	For Attaching	NAME AND DESCRIPTION	Size	Quan- tity Used	Plate No.
		CAP SCREWS			
Cone	A515	Oil Filter Body to Head	5/16''x9/16''	3	
C806 1671R	AC119	Hub Cap to Front Wheel.	3/8"x1-1/4"	3	
D328	AD32	Right Main Bearing to Case (Drilled)	1/2"x1"	6	
1683R	AD33	Left Main Rearing to Case	1/2''x1-1/4''	6	
1667R	AD84	Tannet Lever Oiler Pipe to Case	5/16''x1''	1	
1670R	AD107	Carburetor to Manifold	3/8"XI"	$\begin{vmatrix} 2\\3 \end{vmatrix}$	
1669R	AD166	Magneto to Bracket	3/8"x1-1/4"	4	
1671R	AD179	Tappet Lever Clamp Screw	$3/8'' \times 3/4''$	3	
1669R	$egin{array}{c} AD220 \ AD221 \end{array}$	Front Fan Bearing Cover to Water Pipe	3/8"x1"	2	
$1670{ m R} \ 1684{ m R}$	AD222	Unner Water Pine to Radiator	1/2"x1-1/2"	2	
1670R	AD287	Carburetor to Manifold	3/8"XI"	2	
1669R	AD295	Magneto to Bracket	3/8 X3/4	3	
1669R	AD300	Governor Case to Main Case	3/8"x3/4"	8	
1688R	AD308	Power Shaft Gear to Spline Shaft	3/4"x1-3/4"	1 1	
D901	AD342	Seat Spring and Leaf to Case	3/4''x2-1/4'' 3/8''x3/4''	$\frac{1}{4}$	
D916	AD352	Dust Shield to Gear Cover (Drilled) Drawbar to Case, Front, (Serial No. 46457 and Up)		$\frac{1}{2}$	
D941	$egin{array}{c} AD365 \ AD365 \end{array}$	Drawbar to Case, Front, (Serial No. 46457 and Up).  Drawbar to Case, Rear, (Serial No. 46457 and Up).	3/4''x1-1/2"	$\frac{1}{2}$	1
$\begin{array}{c}  ext{D508} \\  ext{D992} \end{array}$	AD379	Power Shaft Housing to Case (Special Head)	1/2"x1-1/2"	4	
D942	AD380	Clutch Driving Disk Clamp Screw	<b>5</b> /8''XZ-1/4''	2	
D333	AD380	Clutch Driving Disk to Crankshaft	3/4''x1-1/4''	1	
1684R	AD393	Unner Water Pine to Radiator	1 1 /2''X1-1 /2''	2	
1686R	AD401	Rear Axle Lock Nut Clamp Screw	1/2"X2-1/2"	1 1	
D1029	AD408	Right Bracket to Case, Front	1''x1-3/4'' 1''x1-3/4''	1	
D1029	AD409	Left Bracket to Case, Front Carburetor to Manifold		$\frac{1}{2}$	
$1670{ m R} \ 1682{ m R}$	AD411 AD415	Inortia Cleaner to Air Cleaner	1/2"x1"	$\overline{2}$	1
1671R	AD413 AD452	Front Wheel Bearing Nut Clamp Screw	3/8''x1-1/4''	1	
1669R	AD453	Oil Indicator Body to Case	3/8"x3/4"	2	
1682R	AD465	Horizontal Twister Cleaner to Air Cleaner	1/2"x1"	2	
1684R	AD466	Tannet Case to Cylinder Head	1/2"x1-1/2"	$\begin{vmatrix} 2\\1 \end{vmatrix}$	
D901	AD474	Seat Spring and Leaf to Case	3/4"x2-1/4" 1/2"x3/4"	1	
D466	AD543	Front Bracket to Water Pipe	$1/2$ $\times 3/4$ $1/2$ $\times 1$ $\times 1$	$\frac{1}{2}$	
1682R	AD544 AD545	Upper Water Pipe to Radiator.		$, \overline{2}$	
$1684\mathrm{R} \ \mathrm{D328}$	AD703	R. H. Main Bearing to Case (Drilled)	1/2"x1"	6	
1683R	AD733	I. H. Main Bearing to Case	1/2''x1-1/4''	6	
D1564	AD749	Clutch Driving Disk (Fixed) Clamp Screws	.   5/8''x2-1/2''	2	
D901	AD758	Seat Spring and Leaf to Case	.   3/4''x2-1/4''	$\begin{vmatrix} 1 \\ 3 \end{vmatrix}$	
$1669\mathrm{R}$	AD796	Rear Fan Shaft Bearing to Governor Case	3/8''x3/4'' 1/2''x1-1/4''	4	
1683R	AD801	Steering Worm Housing to Steering Gear Housing Muffler and Spark Arrester to Manifold	1/2 x1-1/4 1/2"x1-1/2"	4	
1684R	${ m AD823} \ { m AD827}$	Air Cleaner Container to Carburetor		$\tilde{2}$	
$1671\mathrm{R} \ \mathrm{D475}$	AD827	Air Cleaner Container to Cylinder	5/8"x1-1/2"	1	
1670R	AD830	Carburetor to Manifold	. 3/8′′x1′′	2	
1683R	AD843	I. H. Front Dust Shield Support to Main Bearing	3		
		Housing	.   1/2′′x1-1/4′′	$\frac{1}{2}$	
1684R	AD860	Upper Water Pipe to Radiator	$1/2'' \times 1 - 1/2''$	$\frac{2}{2}$	
$\mathbf{E}2290$	AD883	Oil Filter Body and Base to Case	3/8"x2-1/2 5/16"x9/16"	4	
C806	AD1022	Fan Shroud to Radiator	3/4''x1-3/4''	4	
1688R	$\begin{array}{c} \mathrm{AD1054} \\ \mathrm{AD1218} \end{array}$	Air Cleaner to Bracket	.   3/8′′x2-1/2′′	$\bar{4}$	1
${f E2290} \ {f 1683R}$	AD1288	Power Control Cover to Housing	.   1/2''x1-1/4''	7	
D1564	AD1333	Offset Radius Rod to Radius Rod Pivot	5/8''x2-1/2''	2	
A313	AD1333	Power Control Housing to Case	$.   5/8'' \times 1 - 3/4''$	3	
B562	AD1475	Power Control Housing to Platform Support	.   5/8''x2-3/4''	$\frac{1}{c}$	
$1682\mathrm{R}$	D4R	Front Cover to Case	1/2"x1"	6 6	
1682R	D5R	Rear Cover to Case (Grey Iron)	. 1/2"x1" 1/2"x3/4"	6	
D466	D5R	Rear Cover to Case (Steel)	1/2 x3/4 $1/2$ "x1-1/4"	4	: : :
1683R	D6R	Steering Shaft Bearing to Case	.   1/2"X1-1/2"	2	
$1684 m{R}\ 1669 m{R}$	$_{ m D10R}^{ m D20R}$	R H Governor Rearing Housing to Governor Case.	. 3/8"x3/4"	3	
1669R	D11R	I. H. Governor Bearing Housing to Governor Case.	. 3/8"X3/4"	3	
1674R	D12R	Clutch Fork Bearing to Gear Cover	$.   3/8'' \times 1 - 3/4''$	4	1
1670R	D14R	Oil Pump Body to Case	.   3/8"x1"	4	
$1669\mathrm{R}$	D15R	Oil Indicator Body to Case	.\3/8''x3/4''	$\begin{vmatrix} 2\\6 \end{vmatrix}$	1
1671R	D24R	I III A Clare Clares to Tannot Cago		n	

Order Part For Number Attaching		NAME AND DESCRIPTION Size		Quan- tity Used	Plate No.
		CAP SCREWS—Continued			
1683R	D28R	Pulley and Spline Gear Cover to Case	1/9//21 1/4//	9	
1670R	D29R	Ull Pump Gear Cover to Oil Pump	$3/8'' \times 1''$	2	
D333	D30R	Clutch Driving Disk to Crankshaft	$\frac{1}{3} \frac{3}{4} \frac{4}{2} = \frac{1}{4} \frac{1}{4} \frac{1}{4}$	1	
D474	D32R	Radiator Elbow to Cylinder Head	$1/2'' \times 1 = 3/4''$	$\frac{1}{4}$	
1683R D474	D49R	Differential Quill to Case	1/2//v1_1///	7	
1683R	D49R D49R	L. H. Differential Quill to Case (See D664R)	1/2'' x 1-3/4''	1	
C1096	D50R	Differential Quill to Case	1/2"x1-1/4"	8	
1683R	D51R	R. H. Spline Quill to Case (Drilled) L. H. Spline Quill to Case	1/2"x1" 1/2"x1-1/4"	4	
D475	D78R	Fender Bracket to Case	5/9//1 1/9//	4 4	
1669R	D127	Dust Shield to Gear Cover	3 /8"x3 /4"	4	
D328	D140	Uuter Thrust Washer to Differential Shaft (Drilled)	1/2//v1//	4	
D333	D141	Washer to Crankshaft	9/4//	Î	
1671R 1683R	D169	Tappet Lever Socket to Tappet Lever	2/8//21 1/4//	1	
1683R	$\begin{array}{c}  ext{D208R} \\  ext{D224} \end{array}$	Gear Shift Gate to Case	$1/2'' \times 1 - 1/4''$	2	
1671R	D244 D244	Clutch Operating Rod Clip to Case	1/2"x1-1/4"	1	
1682R	D252	Shift Fork Shaft End. Rear Tank Bracket to Governor Case	3/8"x1-1/4"	1	
D466	D253	Front Tank Bracket to Governor Case  Front Tank Bracket to Pipe (Serial No. 43724 and up)	1/2"x1"	2	
D <b>50</b> 8	D256	Drawbar to Case	1/2''x3/4'' 3/4''x1-1/2''	1	
D474	D266	Quadrant to Case	1/2''x1-3/4''	$\begin{array}{ c c }\hline 4\\ 2\end{array}$	
1684R	D281R	Tappet Case to Cylinder Head	1/2 x1-3/4 $1/2$ x1-1/2"	$\frac{2}{2}$	
1674R	D485	Steering Worm Cover to Axle	3/8"x1-3/4"	3	
1670R	D491R	Magneto Bracket to Case	3/8′′x1′′	3	
D <b>5</b> 08 D <b>5</b> 08	$ \begin{array}{c} D647 \\ D648 \end{array} $	Drawbar to Case (Serial No. 31280 to 46456)	3/4''x1-1/2''	4	
D <b>5</b> 08	D648 D649	Platform Support to Case	3/4''x1-1/2''	2	
D916	D650	Platform Support to Case	3/4"x1-1/2"	2	
684R	D663R	Dust Shield to Gear Cover (Drilled) Upper Steering Shaft Bearing to Case.	3/8"x3/4"	4	
0474	D664R	Lower Steering Shaft Bearing to Case.	1/2''x1-1/2'' 1/2''x1-3/4''	2	
671R	D671	Shift Fork Shaft End	9/8//v1 1/4//	$\begin{vmatrix} 1\\1 \end{vmatrix}$	
C1096	D673	R. H. Spline Quill to Case (Drilled)	1/2"x1-1/4	$\frac{1}{4}$	
0466	D674	L. H. Spline Cover to Case	1/2'' x $3/4''$	4	
.683R	D676R	Pulley and Spline Gear Cover to Case	1/2''x1-1/4''	9	
.683R .684R	${}^{ m D710}_{ m D733R}$	Citrus Grove Fender Braces to Case	1/2''x1-1/4''	2	
.672R	D748R	Steering Shaft and Power Shaft Support to Case.	1/2''x1- $1/2''$		
683R	D752R	Cover to Steering Shaft and Power Shaft Support Clamp Ring to Bearing Housing	3/8"x1-1/2"	3	
667R	D753R	Throw Out Lever to Bearing Housing.	1/2"x1-1/4"	1 0	
684R	D755R	Housing, to Case Power Shaft.	0/10"XI" 1/9"v1 1/9"		
683R	D759	Cover to Housing Power Shaft	$1/2'' \times 1_{-1}/4''$	1 7 1	• • • •
684R	D768R	Steering Segment Cover to Axle	$1/2''$ x 1_1_2''	1 4	
670R	D798R	Magneto Bracket to Case	3/8"v1"		
688R	D804	R. H. Bracket to Case	$3/4''$ v1_3/4''	1 5 1	
688R 669R	${ m D805} \ { m D815R}$	L. H. Bracket to Case	3/11/21 2/11/1	1	
669R	D824R	Oil Indicator Body to Case	$3/8'' \times 3/4''$	2	
670R	D831	R. H. Governor Bearing Housing to Case. L. H. Governor Bearing Cover to Case.	3/8"x3/4"		
0333	D834R	Clutch Driving Disk to Crankshaft.	3/8''X1''	1 - 1	
0466	D836	Front Cover Strap to Case	0/4"X1-1/4" 1/9//w9/4//	$\frac{1}{2}$	
	D837	Front Cover to Case	1/2"x3/4"	4	
683R	D914R	Pulley and Spline Gear Cover to Case	$1/2'' v 1_1 1/4''$	0	
683R	D929R	Spark Arrester Flange to Elbow	1/2'' <b>x</b> 1-1/4''	0	
	D951	L. H. Spline Shaft Cover to Case	1/9//-2///	1 4 1	
	D974	Cover Plate to Power Shaft Housing	1 ////v1/9//		
$671\mathrm{R}$	$_{ m D975}$ $_{ m D980R}$	LOCK Nut Plate to Power Shaft Housing	1/4''x $1/2''$	1 - 1	
	D986R	Hand Throw Out Lever to Shift Lever	3/8"x1-1/4"	1	
	D987R	Lay Shaft Bearing Cover to Housing	3/8"x1"		
	D988R	Rear Bearing Cover to Bracket Front Bearing Cover to Housing	δ/δ''Xl''	3	
0475	D1003	Fender Bracket to Case	3/8"x1" 5/8"x1-1/2"		
671R	D1033R	Air Cleaner Outlet Pipe to Carburetor	$\frac{3}{8}$ $\frac{x_1-1}{2}$ $\frac{x_1}{4}$		
	D1033R	Air Cleaner Outlet Pipe to Air Cleaner	$1/2'' \times 1''$	0	
	D1054R	L. H. Main Bearing Cover to Main Bearing	3/8′′x1′′		
	D1093R	Auxiliary Air Cleaner Elbow to Air Cleaner	1/2′′x1′′		
	D1246 D1342R	Rear Power Shaft Opening Cover to Case	5/8//+2/4//	1 4 1	
	171342R	Lillien Hork Rearing to Coon Corren	0.1011 4 0.1111		
	D1563	Clutch Fork Bearing to Gear Cover.  Tappet Case Cover to Tappet Case.	$3/8'' \times 1 - 3/4''$	$\begin{vmatrix} 4 \\ 6 \end{vmatrix}$	

Order Part Number	For Attaching	NAME AND DESCRIPTION	Size	Quan- tity Used	Plate No.
		CAP SCREWS—Continued			
1020	D1609	Drawbar Bracket to Case	1''x1-3/4''	2	
01029		Governor Case to Main Case	$3/8'' \times 3/4''$	7	
669R	D1690R	Governor Case to Main Case	3/8''x1- $3/4''$	1	1
674R	D1690R	R. H. Governor Bearing Housing to Case	3/8"x1"	3	1
670R	D1695R	Magneto Bracket to Case	3/8''x $3/4''$	3	
669R	D1733	Power Shaft Opening Cover to Case.	$1/2'' \times 3/4''$	8	
0466	D1739	Power Shaft Opening Cover to Case	$1/2'' \times 1''$	Ĭ	
682R	D1739	Power Shart Opening Cover to Case	3/8''x1-1/4''	1	
671R	D1774_	Shift Shaft End to Case	$3/8'' \times 1''$	$\frac{1}{4}$	
)459	D1778R	Dust Shield to Gear Cover (Drilled)	1"x1-1/2"	$\frac{1}{2}$	
941	D1779	Drawbar to Case (Front)	1/2''x1-3/4''	$\frac{1}{2}$	
0474_	D1781R	Gear Shift Quadrant to Case	$3/8'' \times 1''$	6	
670R	D1783	Left Main Bearing Cover to Bearing Housing.		4	
0508	D1798	Platform Support to Case, R. H. and L. H.	$1/2'' \times 1 - 1/4''$	$\frac{1}{2}$	
683R	D1834R	Spindle to Housing, Power Shaft	1/4 X1-1/4	7	
683R	D1840R	Housing to Main Case, Power Shaft	1/2"x1-1/4"	2	
22152	D1840R	Housing to Main Case, Power Shaft	1/2′′x2-1/4′′	4	
01843	D1841	Lock Nut, Bevel Gear to Cage, Power Shaft	F 13 011 111		
	2 2 2 2 2	(Drilled)	9/10XI	2	
0459	D1844R	Bearing Cage to Housing, Power Shaft (Drilled)	3/8"x1"	4	
672R	D1849R	In Shifter Lever, Power Shaft	3/8"x1-1/2"	1	
01210	D1858R	Quill to Main Case, Power Shaft	5/8''x1-1/2''	4	
669R	D1866	Front Fan Bearing Housing Cover to Upper Water			
00016	D1000	Pipe	3/8"x3/4"	2	
0466	D1967	Rear Transmission Cover to Case	$1/2'' \times 3/4''$	12	
	D1867	Steering Shaft Support to Case	1/2"x1-3/4"	2	1
0474	D1876	Gear Shift Quadrant to Case	$1/2'' \times 1 - 3/4''$	2	
0474	D1899R	Pulley and Spline Gear Cover to Case	1/2''x1-1/4''	8	1
683R	D1909R	Pulley and Spline Gear Cover to Case	1/2"x1-1/2"	1	1
684R	D1909R	Tuney and Spinie Gear Cover to Case	$1/2'' \times 3/4''$	8	
0466	D1910	Transmission Front Cover to Case	1/2 10/4		1
0916	D1962	Governor Lever Shaft Support to Governor Case	3/8"x3/4"	1	1
		(Drilled)	0 1011 4 4 1011	$\frac{1}{2}$	1:::
.672R	D1987R	Oil Filter Body to Base		4	1
$.670\mathrm{R}$	D1989R	Oil Filter Head to Body		2	
0941	D2030	Drawbar to Case (Front)	1"x1-1/2"	1	
02032	D2033R	Throttle and Spark Lever Adjusting Screw	3/16"x2"		
02067	D2033R	Throttle Control Lever Adjusting Screw	5/16"x2-1/4"	1	
.672R	D2036	Bracket to Quill, Power Shaft	3/8"x1-1/2"	3	
683R	D2162R	Clutch Fork Cover to Cover	1/2"x1-1/4"	6	
671R	D2173R	Control Quadrant to Case	3/8''x1-1/4''	2	
670R	D2191R	L. H. Governor Bearing Housing and Fuel Pump	• [		
.01010	10210110	Bracket to Case	3/8"X1"	2	
D2317	D2191R	L. H. Governor Bearing Housing and Fuel Pump	)		
52011	D213110	Bracket to Case	3/8"X3-1/4"	1	
1670R	D2275R	Oil Indicator Body to Case	3/8"XI"	2	
1670R	D2275R $D2265R$	Water Pump Cover to Body	3/8"x1-1/4"	6	
.671K D474		Water Inlet Manifold to Cylinder Head		4	
	D2300R	Oil Filter Base to Case	7/16"x1-1/4"	4	
1676R	D2305R	Steering Shaft Support to Case	1/2''x1-3/4''	2	
0474	D2359	Torque Brace, Washer Plate to Transmission Case	3/4"x2-1/2"	6	
02614	D2410R	Timing Plate to Flange	$3/8'' \times 3/4''$	2	
669R	D2547	Imming Trace to Frange	-,,-		
686R	D2615	Owners Hors to High	1/2"x2-1/2"	6	
	132R	Overpulley to Hub	$1/2'' \times 2''$	i	1
624R	All Over-	Brake Control Bracket to Fender Bracket		1	1
234R	pulleys	Seat Pivot Bearing to Seat Bracket	1/2''x1-3/4''	1	
	1	and acdema clid bolks			
*		SET SCREWS—CUP POINT	1 /0// 1 /4//	1	
1786R	AD25	Pulley Brake Adjustment	1/2''x2-1/4''	1	
D622	D22R	Reverse Shaft Collar to Shaft (Drilled)	.   1/2''x1-1/2''	1	
1778R	D87R	Throttle Control Lever	.   3/8''X1-3/4''	1	
1786R	D190	Cam Follower Shaft to Case	.   1/2''x2-1/4''	1	
1783R	D193	Tannet Lever Shaft to Case	.   1/2′′x1-1/2′′	2	
1786R	D197	Reverse Shaft to Case	1/2"x2-1/4"	1	
D622	D244	Shifting Fork Shaft to Case (Drilled)	1/2''x1-1/2''	1	
		Control Tube to Quadrant	.   3/8"XI"	1	
1775R	D247	Reverse Shaft to Case	1/2''x2-1/4''	1	
1786R	D621	Shifting Fork Shaft to Case (Drilled)	1/2''x1- $1/2''$	1	
D622	D671	Clamp to Sarapor Rar	$5/8'' \times 2''$	ī	1
1791R	D771R	Clamp to Scraper Bar		ī	
1775R	D971	Shift Fork Shaft to Housing	.   U/U A1	1 -	1

Order Part Number	For Attaching NAME AND DESCRIPTION		Size	Quan- tity Used	
		SET SCREWS—CUP POINT—Continued			
1771R	D1696	Governor Arm to Inside Governor Lever Shaft	5/16"x1/2"	1	
786R	D1773	Cam Follower Shaft to Case	1/2"x2-1/4"	î	
D1871	D1847	In Shift Shaft Power Shaft (Drilled)	1/2"x2"	ī	
		SET SCREWS—FLAT POINT			
0174	AD32	R. H. Main Bearing Cap.		1	
D175 D559	${ m D33} \ { m D35R}$	L. H. Main Bearing Cap		1	ļ
)559 )559	D1959R	Governor Speed Control Fork to Control Crank Speed Change Lever Set Screw	3/8"x1" 3/8"x1"	1	
		SET SCREWS—DOG POINT	0/0 11	1	
D1086	AD706	Pulley Brake Adjustment	1/9//	1	
0334	$\overline{\mathrm{D}223}$	Piston Pin to Piston (Drilled).	1/2 x2-1/4 1/2"x2-1/4"	$\frac{1}{2}$	
0334	D762	.005" Oversize Piston Pin to Piston (Drilled)	1/2''x2-1/4''	$\frac{2}{2}$	
		SET SCREWS-OVAL POINT			
21091	AD379	Power Shaft Housing Adjusting Screw Steering Gear Housing to Vertical Steering Shaft	1/2''x2''	2	
C <b>977</b>	D1203R	Steering Gear Housing to Vertical Steering Shaft			
		(Headless Round Point)	5/8"x1-1/2"	1	
2004	I Dicc	CARRIAGE BOLTS WITH SQUARE NUTS			
)324 )324	AD122	R. H. Fender to Platform Plank	5/16''x2-1/4''	4	
)324 )324	$^{\rm AD123}_{\rm AD370}$	L. H. Fender to Platform Plank Right Fender to Platform Plank	5/16''x2-1/4''	4	
0324	AD371	Left Fender to Platform Plank	5/16''x2-1/4'' 5/16''x2-1/4''	$\frac{4}{4}$	٠.
322	AD488	Right Fender to Platform	5/16"v1"	4	٠.
322	AD489	Left Fender to Platform	5/16"v1"	$\overset{4}{4}$	
2496	AD1298	Seat to Seat Bracket	1/2"x1-1//"	$ar{2}$	
1411	D233	4" Spade Lug to Rear Wheel	3/4"x1_7'/8"	1	
0323 584R	$\begin{array}{c} D236 \\ D369 \end{array}$	Hood Clamp to Tank Bracket	5/16''x2''	4	
0324	D370	Wood Clamp for Spark Plug Wires Platform Plank to Support	1/4''x1-1/2''	$\frac{3}{4}$	
0322	D462	Fender Reinforcing Strap to Fender	5/16"v1"	3	
0411	D530	Grouser to Rear Wheel	3 /4"v1_7 /8"	$\overset{\circ}{2}$	
0411 0411	D531	Grouser to Rear Wheel	3/4"-1-7'/8"	2	
)411 )411	$\begin{array}{c}  ext{D573} \\  ext{D574} \end{array}$	6" Spade Lug to Rear Wheel Grouser to Rear Wheel	3/4"x1-7/8"	1	
0411	D575	Grouser to Rear Wheel.	3/4"x1-7/8" 3/4"x1-7/8"	2	
0411	D576	Grouser to Rear Wheel	9/11/21 7/9//	$\frac{\overline{2}}{2}$	
0411	D577	Grouser to Rear Wheel	3/4"x1-7/8"	2	
2411	D578	Grouser to Rear Wheel	3 /11/21-7/811	$\frac{1}{2}$	
)411 )411	D579	Grouser to Rear Wheel	3/4"x1-7/8"	2	
)411 )411	${f D580R} \ {f D581R}$	Road Lug to Rear Wheel Road Lug to Rear Wheel	3/4"x1-7/8"	2	
411	D600	Grouser to Rear Wheel.	3/4''X1-'(/8'' 9/4'/1 7/9'/	$\frac{2}{2}$	
411	D601	Grouser to Rear Wheel	$3/4 \times 1-7/8$	$\frac{2}{2}$	
411	D713	Extension Rim Clip	3/11/21_7/21/	$\begin{bmatrix} 2\\2\\2 \end{bmatrix}$	
$\frac{411}{411}$	D726	Herringbone Road Lug to Rear Wheel	2/11/21 7/911	2	
477	${f D730} \ {f D867}$	Road Band Support to Rear Wheel	3/4"x1-7/8"		
322	D958	Seat to Seat Spring. Fender to Reinforcing Strap to Fender.	7/16"x1"	1	• • •
411	D1056	Road Band Support to Rear Wheel	9/16"X1" 9/4"v1 7/9"	$\begin{array}{c c} 3 \\ 1 \end{array}$	• • •
411	D1078	5" Spade Lug to Rear Wheel	2/11/21 7/21		
324	D1288	Platform to Supports Reinforcing Strap to Platform End	5/16"x2-1/4"	8	
$322 \\ 317$	D1290	Reinforcing Strap to Platform End	5/16"x1"	4	
317 234R	$egin{array}{c}  ext{D1796} \  ext{D2265R} \end{array}$	Seat to Channel	5/8''x2-1/2"		
2603	D2602	Seat Pivot Bearing to Seat Bracket	1/2"x2-3/4" 7/16"x2-3/4"	$\begin{bmatrix} 1 \\ 4 \end{bmatrix}$	
			1/10 14-0/4	*	
893R	AD495	CARRIAGE BOLTS WITH HEX. NUTS Citrus Grove Fender to Cross Angle	F /1 0//-1 1 /0//		
893R	AD496	Citrus Grove Fender to Cross Angle	5/16''x1-1/2'' 5/16''x1-1/2''	$\begin{bmatrix} 2 \\ 2 \end{bmatrix}$	
585	D583	Rim Clamp to Front Wheel	1/2"x3"	- 1	
585	D584R	Rim Clamp to Front Wheel	1/2"x3"	î	
		CARRIAGE BOLTS WITHOUT NUTS			
563	D564	Radiator Curtain Bracket, R. H., to Curtain Roller	3/8"x1"	1	
563	D572	Radiator Curtain Bracket, L. H., to Curtain Roller.	3/8"x1"	1	

0744 638R 611R 0595					Pla N	
638R 611R		MACHINE BOLTS WITH SQUARE NUTS				
638R 611R	AD98	Cam Shaft Gear to Shaft (Drilled)	1/2"x3"	2	l	
611R	AD100	Rear Axle Quill to Case	5/8''x2-1/2''	$1\overline{6}$	::	
	AD112	Radiator Bottom Tank to Core	5/16''x1-1/8''	10	::	
	AD112	Radiator Bottom Tank to Core	5/16''x7/8''	$\tilde{1}\tilde{2}$	::	
623R	AD122	Right Fender to Bracket	$1/2'' \times 1-3/4''$	2	::	
623R	AD123	Left Fender to Bracket	1/2''x1-3/4''	$\frac{1}{2}$	::	
0498	AD211	Swinging Link to Drawbar (Drilled)	5/8"x3"	$\frac{1}{2}$	::	
745	AD216	Rear Axle Quill to Case	3/4''x2-3/4''	16		
591	AD251	Extension Wheel Scraper to Wheel Scraper	5/8''x3-3/4''	$\frac{1}{2}$	::	
745	AD269	Rear Axle Quill to Case	3/4''x2- $3/4''$	$1\overline{6}$	1.	
323R	AD370		1/2''x1-3/4''	2	1.	
523R	AD371	Left Fender to Bracket		$\bar{2}$	.	
614R	AD822	Auxiliary Air Cleaner Flange to Air Cleaner Cover.	3/8"x1"	4		
614R	AD826	Air Cleaner Cover to Flange	3/8"x1"	1 1		
888	AD852	Flywheel to Crankshaft Bolts	3/4"x5-1/2"	$-\bar{2}$	.	
498	AD997	In Swinging Drawbar Link	5/8''x3''	1	:	
745	AD1017	Crank Case to Skid	3/4''x2- $3/4''$	$\hat{3}$	1.	
595	D53R	Radiator Top Tank to Radiator Core	5/16''x7/8''	$2\overset{\circ}{4}$	1.	
333 311R	D55R	Radiator Side to Top and Bottom Tanks	5/16"x1-1/8"	6		
)1110	D61R					
338R	D63R	Rear Axle Quill Clamp to Case	5/8"x2-1/2"	1		
618R	D87R	Spark and Speed Lever to Quadrant	3/8"x3"	î		
	D248	Guide Band to Front Wheel	1/2"x1"	$\frac{1}{4}$	:	
544	D492R	Air Cleaner Elbow to Bracket	$\frac{3}{8}$ "x1-1/2"	3	:	
320R		Cross Member to Drawbar	5/8"x2"	2		
336R	D496	Platform Support to Drawbar	1/2''x1-1/4''	$\frac{1}{2}$	:	
321R	D522	Guide Band to Front Wheel	1/2 x1-1/4 1/2"x1"	4		
544	D529		$\frac{1}{5}/16''$ x1-1/8''	1		
311R	D564	Radiator Curtain Bracket to Radiator		$\frac{1}{2}$		
622R	$D_{567}$	Plow Shift Quadrant to Angle	1/2"x1-1/2"	1 1	-	
624R	D570	Plow Shift Connecting Link to Lever.	1/2"x2"	1	-	
625R	D570	Plow Shift Connecting Link to Swinging Drawbar	$1/2'' \times 2 - 1/2''$	1	-	
611R	D572	Radiator Curtain Bracket to Radiator	5/16"x1-1/8"	$\frac{1}{2}$	1.	
625R	D604	Guard Support Bracket to Platform	$1/2'' \times 2 - 1/2''$	$\frac{2}{2}$		
621R	D614	Platform Support to Drawbar	$1/2'' \times 1 - 1/4''$			
745	D629R	Rear Axle Quill Clamp to Case	3/4"x2-3/4"	1		
0571	D698	Plow Shift Lever to Quadrant	1/2''x3-3/4''	1	-	
638R	D769	Scraper Bar to Bar	5/8"x2-1/2"	$\begin{vmatrix} 2\\4 \end{vmatrix}$	-	
636R	D770	Support to Platform Angle	5/8"x2"	2	1.	
640R	D773	Extension Scraper Bar to Bar	5/8"x3"	$\frac{2}{2}$	•	
$636\mathrm{R}$	D803	Guide Bar to Bracket	5/8''x2''	Z	-	
$620\mathrm{R}$	D819R	Air Cleaner Elbow to Bracket (Use with AD287 Car-	9/9//1 1/9//	3		
	2010	buretor)	3/8"x1-1/2"		-	
544	D849	Listed Guide Band to Front Wheel	1/2"x1"	4	.	
624R	D859	Cross Angle Brace to Tractor Drawbar	1/2′′x2′′	1	-	
624R	D860	Extension Drawbar Brace, L. H., to Fender Cross	1 1011 011		ı	
		Angle	1/2"x2"	1		
624R	D860	Extension Drawbar Brace to Extension Drawbar	1/2"x2"	1	1.	
622R	D861	Extension Drawbar Brace, R. H., to Fender Cross	1 1011 1 1 1011			
		Angle	1/2"x1-1/2"	1		
624R	D861	Extension Drawbar Brace to Extension Drawbar	1/2"x2"	1	.	
$651\mathrm{R}$	$D862_{-}$	Extension Drawbar to Tractor Drawbar	3/4′′x3′′	1	-	
$618\mathrm{R}$	D990R	Rear Bearing Bracket to Platform	3/8"x3"	4	.	
$615\mathrm{R}$	$ \mathrm{D}1032\mathrm{R}$	Air Cleaner Bracket to Magneto Bracket		3	.	
)544	D1050	Guide Band to Front Wheel	1/2"x1"	4	1.	
613R	D1095	Guard Support to Rear Power Shaft Bracket	3/8"x1-1/4"	2		
595	D1453	Air Stack Brace to Bracket		4	.	
44R	D1613R	In Drawbar Carrier Bracket	1/2"x4-1/2"	6	١.	
636R	D1613R	Drawbar Carrier to Bracket	5/8"x2"	4	Ι.	
640R	D1618R	In Drawbar End Spacer Block	5/8"x3"	2	1.	
02R	D1619R	In Drawbar End (Drilled)	3/4"x3"	1	١.	
625R	D1769R	Steering Worm Clamp Bolt	1/2"x2-1/2"	1	١.	
625R	D1877R	Steering Shaft Bearing to Steering Support	1/2"x2-1/2"	1	١.	
M21	D2034	Guard to Bracket, Power Shaft	3/8′′x3/4′′	4	1.	
5595	D2216	Magneto Ground Wire Clips to Rear Tank Bracket.	5/16"x7/8"	2		
624R	D2251R	Brake Control Bracket to Fender Bracket	1/2"x2"	1		
642R	D2547	Adjusting Link to Pivot Cap		1		
02575	D2571	In Drawbar Link	5/8"x3-3/4"	1	١.	
3848	D2571	In Drawbar Link		2		

Order Part Number	For Attaching			Quan- tity Used	Plat No.
		MACHINE BOLTS WITH HEX. NUTS			
1903R	AC954	Oil Filter Body to Base	9 /9//9//		
1893R	AD232	Citrus Grove Fender to Cross Angle	3/8''x2''   5/16''x1-1/2''	2	
1893R	AD233	Citrus Grove Fender to Cross Angle.	5/16"x1-1/2" 5/16"x1-1/2"	$\begin{vmatrix} 2\\2 \end{vmatrix}$	
1893R	AD416	Citrus Grove Fender to Cross Angle	5/16 X1-1/2" 5/16"x1-1/2"	$\begin{vmatrix} \frac{2}{2} \end{vmatrix}$	
1893R	AD417	Citrus Grove Fender to Cross Angle	5/16"x1-1/2"	$\frac{2}{2}$	
1929R	AD466	Tappet Case to Head	$1/2'' \times 2''$	4	
1928R	AD1203	Muffler and Spark Arrester to Manifold.	1/2''x1-3/4''	4	
C1981	C1983	In Seat Spring	3/11/28_1/11/	Î	
D597	D184R	Arm to Gear Shift Lever	3/8"x1-3/4"	1	
D597	D220	Gear Shift Lever to Arm	3/8"x1-3/4"	1	
$_{ m D597}^{ m D597}$	D619	Gear Shift Lever to Arm.	3/8''x1-3/4''	1	
1932R	$egin{array}{c}  ext{D620R} \  ext{D1014} \end{array}$	Arm to Gear Shift Lever	3/8"x1-3/4"	1	
1894R	D1237R	Fork to Shaft Clamp Bar Fender Bracket to R. H. and L. H. Dust Shields	1/2"x2-3/4"	1	
1944R	D1611R	Drawbar Guide to Bracket	5/8"x2"	4	
D1767	D1769R	In Steering Worm Housing	1/2"x3"	$\begin{array}{c c} 2 \\ 1 \end{array}$	
1928R	D2176R	Exhaust Flange to Manifold	1/2/x3 1/9//x1 9/4//	4	
1971R	D2182	Wheel Weight	3/4"x6"	2	
D2544	D2494R	In Drawbar Link Extension	3/4"x3-1/4"	1	
1932R	D2494R	In Drawbar Link Extension	1/2''x2-3/4''	1 1	
			1/2 A2 0/4	1	
D000	1.000	MACHINE BOLTS WITHOUT NUTS			
D888	AD305	Flywheel to Crankshaft		2	
D888	AD383	Flywheel to Crankshaft	3/4''x5-1/2''	2	
D616 D616	AD408	R. H. Bracket to Case, Rear	3/4''x2- $3/4''$	2	
D616 D616	${ m AD408} \ { m AD409}$	L. H. Bracket to Case, Rear.	3/4"x2-3/4"	2	
D616	AD409 AD409	Drawbar Bracket to Case	3/4''x2-3/4''	1 0 1	
D888	AD661	Drawbar Bracket to Case Flywheel to Crankshaft	3/4''XZ-3/4''		
A327	AD852	For Attaching Wheel Weights	3/4"x4-3/4"		
D1617	AD1470	In Drawbar Latch	7/16''x8''		
A326	D1615R	In Front End Support.	3/4"x2-1/4"		 
D888	D2271R		3/4''x5-1/2''	1 5 1	
		STOVE BOLTS AND MACHINE SCREWS			
E2065	A1225	Lighting Outfit Cable Clip to Strap	1/4"-20"x3/8"	1	
E2064	A1247	Heat Indicator Bracket to Governor Case	1/4"x1/2"	1 0 1	
2334R	AD243	Radiator Guard to Radiator	5/16"x1"	1 0 1	
D602	AD288	Air Cleaner Outlet Pipe to AD287 Carburetor	10-32x1/4''	1	
D1024	AD410	Front Bearing Collar to Power Shaft	1/4-20x1''		
2334R 2336R	AD813	Radiator Guard to Radiator Side (2 per Side)	5/16"x1"		
D2319	AD843 AD1030	Dust Shield Support to Fender	1/4"x1"		
E2064	AD1225		5/16''x3/4''	1 0 1	
2334R	AD1495		1/4"x1/2"	1 . 1	
2393R	D516		5/16''x1'' 1/4''x7/8''	5	
2392R	D517		1/4"x5/8"	2	
2392R	D518		1/4"x5/8"	_ 1	
2392R	D519	Left Rear Dust Shield to Fender	1/4"x5/8"	i 5	
2490R	D1107	Lens Holder to Lamp (Brass)	8/32x5/8''	1 1	
	D1909	Inside Governor Lever to Shaft	10/32x7/16"	$ \tilde{2} $	
D1144	D1298	Inside dovernor never to bilate			
2392R	D1818	Rear Dust Shield, R. H. to Fender	1/4"x5/8"	-	
		Rear Dust Shield, R. H. to Fender		5 2	
2392R 2392R	D1818 D1819	Rear Dust Shield, R. H. to Fender Rear Dust Shield, L. H. to Fender  HEXAGON NUTS	1/4''x5/8''	5 .	
2392R 2392R .520R	D1818 D1819 A518	Rear Dust Shield, R. H. to Fender Rear Dust Shield, L. H. to Fender  HEXAGON NUTS  Oil Filter Stud.	1/4''x5/8''	5 2	
2392R 2392R -520R -493R	D1818 D1819 A518 A1225	Rear Dust Shield, R. H. to Fender Rear Dust Shield, L. H. to Fender  HEXAGON NUTS  Oil Filter Stud. On Electric Light Cable Clip.	1/4"x5/8" 1/4"x5/8"	5 2 1	,
2392R 2392R 520R 493R 506R	D1818 D1819 A518 A1225 AD25	Rear Dust Shield, R. H. to Fender Rear Dust Shield, L. H. to Fender  HEXAGON NUTS  Oil Filter Stud On Electric Light Cable Clip Pulley Brake Adjusting Set Screw	1/4"x5/8" 1/4"x5/8" 1/2" 3/8" 1/2"	5 2 1 2	
2392R 2392R 520R 493R 506R 513R	D1818 D1819 A518 A1225 AD25 AD32	Rear Dust Shield, R. H. to Fender Rear Dust Shield, L. H. to Fender  HEXAGON NUTS  Oil Filter Stud. On Electric Light Cable Clip. Pulley Brake Adjusting Set Screw. R. H. Main Bearing Adjusting Screw	1/4"x5/8" 1/4"x5/8" 1/2" 3/8" 1/2" 3/4"	1 2 1 1 1 1 1 1 1 1 1 1 1 1 1 1 1 1 1 1	
520R 493R 506R 513R 513R	D1818 D1819 A518 A1225 AD25 AD32 AD33	Rear Dust Shield, R. H. to Fender Rear Dust Shield, L. H. to Fender  HEXAGON NUTS  Oil Filter Stud. On Electric Light Cable Clip. Pulley Brake Adjusting Set Screw. R. H. Main Bearing Adjusting Screw. L. H. Main Bearing Adjusting Screw.	1/4"x5/8" 1/4"x5/8" 1/2" 3/8" 1/2" 3/4" 3/4"	1	
520R 520R 520R 5506R 5513R 513R 513R	D1818 D1819 A518 A1225 AD25 AD32 AD33 AD34	Rear Dust Shield, R. H. to Fender Rear Dust Shield, L. H. to Fender  HEXAGON NUTS  Oil Filter Stud. On Electric Light Cable Clip. Pulley Brake Adjusting Set Screw. R. H. Main Bearing Adjusting Screw. L. H. Main Bearing Adjusting Screw. Cylinder Head to Cylinder Studs	1/4"x5/8" 1/4"x5/8" 1/2" 3/8" 1/2" 3/4" 3/4" 3/4"	5 2 1 2 1 2 1 1 1 1 1 9 1	
2392R 2392R 520R 493R 506R 513R 513R 513R 506R	D1818 D1819 A518 A1225 AD25 AD32 AD33 AD34 AD46	Rear Dust Shield, R. H. to Fender Rear Dust Shield, L. H. to Fender  HEXAGON NUTS  Oil Filter Stud. On Electric Light Cable Clip. Pulley Brake Adjusting Set Screw. R. H. Main Bearing Adjusting Screw. L. H. Main Bearing Adjusting Screw. Cylinder Head to Cylinder Studs. Oil Pump Strainer to Oil Pump Stud.	1/4"x5/8" 1/4"x5/8"  1/2" 3/8" 1/2" 3/4" 3/4" 1/2"	5 2 1 2 1 1 1 2 	
2392R 2392R 520R 493R 506R 513R 513R 513R 513R 513R	D1818 D1819 A518 A1225 AD25 AD32 AD33 AD34 AD46 AD60	Rear Dust Shield, R. H. to Fender Rear Dust Shield, L. H. to Fender  HEXAGON NUTS  Oil Filter Stud. On Electric Light Cable Clip. Pulley Brake Adjusting Set Screw. R. H. Main Bearing Adjusting Screw. L. H. Main Bearing Adjusting Screw. Cylinder Head to Cylinder Studs. Oil Pump Strainer to Oil Pump Stud. Cylinder Head to Cylinder Stud.	1/4"x5/8" 1/4"x5/8"  1/2" 3/8" 1/2" 3/4" 3/4" 1/2" 3/4" 1/2" 3/4"	1	
2392R 2392R 520R 493R 506R 513R 513R 513R 513R 513R 513R	D1818 D1819 A518 A1225 AD25 AD32 AD33 AD34 AD46 AD60 AD64	Rear Dust Shield, R. H. to Fender Rear Dust Shield, L. H. to Fender  HEXAGON NUTS  Oil Filter Stud. On Electric Light Cable Clip. Pulley Brake Adjusting Set Screw. R. H. Main Bearing Adjusting Screw. L. H. Main Bearing Adjusting Screw. Cylinder Head to Cylinder Studs. Oil Pump Strainer to Oil Pump Stud. Cylinder Head to Cylinder Stud. Cylinder to Case Stud.	1/4"x5/8" 1/4"x5/8"  1/2" 3/8" 1/2" 3/4" 3/4" 3/4" 3/4" 3/4" 3/4" 3/4" 3/4	5 2 1 1 1 9 2 9	
520R 493R 550R 493R 5513R 5513R 5513R 5513R 5513R 5513R 5513R 5513R	D1818 D1819 A518 A1225 AD25 AD32 AD33 AD34 AD46 AD60 AD64 AD103	Rear Dust Shield, R. H. to Fender Rear Dust Shield, L. H. to Fender  HEXAGON NUTS  Oil Filter Stud. On Electric Light Cable Clip. Pulley Brake Adjusting Set Screw. R. H. Main Bearing Adjusting Screw. L. H. Main Bearing Adjusting Screw. Cylinder Head to Cylinder Studs. Oil Pump Strainer to Oil Pump Stud. Cylinder Head to Cylinder Stud. Cylinder to Case Stud. Muffler to Manifold Clamp.	1/4"x5/8" 1/2" 3/8" 1/2" 3/8" 1/2" 3/4" 3/4" 3/4" 1/2" 3/4" 5/16"	5 2 1 1 1 9 9 9 9 9	
5292R 3992R 520R 493R 506R 513R 513R 513R 513R 513R 513R 513R 513	D1818 D1819 A518 A1225 AD25 AD32 AD33 AD34 AD46 AD60 AD64	Rear Dust Shield, R. H. to Fender Rear Dust Shield, L. H. to Fender  HEXAGON NUTS  Oil Filter Stud. On Electric Light Cable Clip. Pulley Brake Adjusting Set Screw. R. H. Main Bearing Adjusting Screw. L. H. Main Bearing Adjusting Screw. Cylinder Head to Cylinder Studs. Oil Pump Strainer to Oil Pump Stud. Cylinder Head to Cylinder Stud. Cylinder to Case Stud. Muffler to Manifold Clamp Upper Water Pipe to Cylinder Stud. Exhaust Elbow to Manifold Clamps	1/4"x5/8"  1/2" 3/8" 1/2" 3/4" 3/4" 1/2" 3/4" 1/2" 3/4" 1/2" 5/16" 1/2"	5 2 1 1 1 9 9 9 9 9	
2392R 2392R 2520R 493R 506R 513R 513R 506R 513R 513R 506R 513R 555R	D1818 D1819 A518 A1225 AD25 AD32 AD33 AD34 AD46 AD60 AD64 AD103 AD103 AD222	Rear Dust Shield, R. H. to Fender Rear Dust Shield, L. H. to Fender  HEXAGON NUTS  Oil Filter Stud. On Electric Light Cable Clip. Pulley Brake Adjusting Set Screw. R. H. Main Bearing Adjusting Screw. L. H. Main Bearing Adjusting Screw. Cylinder Head to Cylinder Studs. Oil Pump Strainer to Oil Pump Stud. Cylinder to Case Stud. Muffler to Manifold Clamp. Upper Water Pipe to Cylinder Stud. Exhaust Elbow to Manifold Clamps.	1/4"x5/8" 1/2" 3/8" 1/2" 3/8" 1/2" 3/4" 3/4" 3/4" 1/2" 3/4" 5/16"	1 1 1 1 1 1 1 1 1 1 1 1 1 1 1 1 1 1 1	

Order Part Number	For Attaching	NAME AND DESCRIPTION	Size	Quan- tity Used	Plate No.
		HEXAGON NUTS—Continued			
1515R	AD341	Seat Spring to Case Studs	7/8′′	2	
1513R	AD342	Seat Spring to Case Studs	$3/4^{\prime\prime}$	2	
1535R	AD348	Spark Arrester to Manifold Clamp	5/16''	2	
1513R	AD383	Flywheel to Crankshaft, Bolt	3/4''	2	
513R	AD391	Cylinder, 6-3/4" to Case Stud	3/4"	9	
506R	AD393	Upper Water Pipe to Cylinder Stud	1/2"	4	
506R	AD466	Tannet Lever Case to Head Stud	1/2''	2	
513R	AD474	Seat Spring and Leaf to Case Studs	3/4''	2	
513R	AD477	Front End Support to Studs	3/4	5	
506R	AD545	Unper Water Pine to Cylinder	1/2"	4	1
506R	AD700	Oil Pump Strainer to Oil Pump Stud	1/2"	2	
C1201	AD700	Oil Pump Strainer Flange	15/16"	1	
$506\mathrm{R}$	AD706	Pulley Brake Adjusting Set Screw	1/4	$\begin{array}{ c c }\hline 1\\ 2 \end{array}$	
516R	AD721	Radius Rod to Front Axle	1'' 7/8''		
515R	AD721	Radius Rod Pivot End to Case	0/4//	$\frac{1}{2}$	
1513R	AD758	Seat Spring and Leaf to Case Studs	3/4′′	9	
508R	AD788	Cylinder to Case Studs	3/4'' 3/4''	9	• • • •
$.508\mathrm{R}$	AD789	Cylinder Head to Cylinder Stud		9	
.508R	AD790	Cylinder Head to Cylinder Stud	3/4"   1/2"	5	
506R	AD860	Upper Water Pipe to Cylinder Stud	$\begin{vmatrix} 1/2 \\ 1/2'' \end{vmatrix}$	1	
506R	AD1023	Pulley Brake Adjusting Set Screw		6	
512R	C719	Wedge Ring Stud		6	
512R	C1479	Rim Clamp Stud		$\frac{1}{2}$	
506R	D22R	Reverse Shaft Collar Set Screw		$\frac{1}{2}$	
506R	D32R	Radiator Elbow to Radiator Stud	1/4		
1493R	$ \mathrm{D35R} $	Governor Speed Control Fork to Control Crank Set	3/8"	1	
FOAD	DAOD	Screw	1/2"	4	
.506R	D42R	Manifold to Cylinder Head Stud		i	
.513R	D46R	Radius Rod Pivot to Case Stud		9	
512R	D74R	Sprocket to Rear Axle Bolt		ĭ	
493R	D87R	Adjusting Pin to Tie Rod	3/4"	Î	
513R	D105	Taper Bolt to Steering Wheel	5/16"	Î	
492R	D156	Taper Bolt to Steering Wheel Taper Bolt to Knuckle Pivot Pin.	5/16"	l î	
1492R	$\begin{array}{c} \mathrm{D156} \\ \mathrm{D157} \end{array}$	Rod End to Spark and Speed Rod	1/4"	3	
D528	D163	Radius Rod Pivot to Case Stud	7/8"	í	
1515R 1506R	D103 D190	Cam Follower Shaft Set Screw		Ī	
506R	D190 D193	Tappet Lever Set Screw	1/2''	$\bar{2}$	
506R	D193 D197	Reverse Shaft Set Screw	1/2''	1	1
D528	$D_{209}^{137}$	Rod End Spark and Speed Control.		2	1
1535R	D213	Clamp to Muffler and Exhaust Elbow	$\bar{5}/\bar{1}6''$	2	
1514R	D216	Clutch Operating Rod Bolt	9/16''	1	1
D397	D217	Radius Rod Ends	7/8"	2	
513R	$\overline{\mathrm{D219}}$	Tie Rod to End	3/4"	1	
1512R	D211	Clutch Lever to Quadrant	5/8"	1	
495R	D223	Piston Pin Set Screw Locknut	1/2"	1	
1506R	D244	Shifting Fork Shaft to Case	1/2"	1	
493R	D247	Control Tube Set Screw	3/8"	1	
1512R	D330	Clutch Operating Lever Bolt	5/8"	1	
512R	D331	Rear Axle Sprocket Bolt	1 5/8"	1	
1513R	D409	Rim Clamp Stud	3/4"	8	
513R	D411	Spade Lug Bolt to Wheels	3/4"	1	
506R	$\widetilde{\mathrm{D621}}$	Reverse Shaft Set Screw	1/2"	1	
1516R	$\overline{\mathrm{D632}}$	Radius Rod Ends	1 1"	2	
1506R	D671	Shifting Fork Shaft to Case Set Screw	$1/2^{\prime\prime}$	1	
1512R	D727R	Rear Axle Sprocket, 22-Tooth to Bolt	5/8"	9	
512R	D728R	Rear Axle Sprocket, 28-Tooth to Bolt	5/8"	9	
1506R	D762	.005" Oversize Piston Pin to Piston Set Screw	$1/2^{\prime\prime}$	1	
1512R	D771R	Scraper Bar Clamp Set Screw	5/8"	1	
1516R	D922	Tie Rod to End. Power Shaft Housing Adjusting Screw.	1"	1	
1506R	D1091	Power Shaft Housing Adjusting Screw	1/2"	$\frac{1}{2}$	
1492R	D1157	Lighting Generator Pulley to Shaft	9/16"	2	
1506R	D1203R	Steering Gear Housing to Case	$1/2^{\prime\prime}$	4	
1521R	D1203R	Steering Gear Housing Adjusting Screw	5/8"	1	
$1506\mathrm{R}$	D1671	On Shift Shaft Set Screw, Power Shaft	1/2"	1	
$1512\mathrm{R}$	D1673	Steering Arm. R. H., to Knuckle Studs	.   5/8"	$\frac{2}{2}$	
1512R	D1674	Steering Arm. L. H., to Knuckle Studs	.   5/8"	$\begin{vmatrix} 2\\2 \end{vmatrix}$	
C985	D1703	Tie Rod to Tie Rod Ends	17/8"		
D1771	D1770	Steering Wheel to Steering Shaft Cam Follower Shaft Set Screw.	3/4"	$\begin{vmatrix} 1 \\ 1 \end{vmatrix}$	
1506R	D1773	I diama Dallaman Obath Dat Camere	1 1 1777	1 1	١

Order Part Number	For Attaching	NAME AND DESCRIPTION	Size	Quan- tity Used	Plate No.
		HEXAGON NUTS—Continued			
1506R	D1891	Manifold to Cylinder Head Studs	1/2"	6	
1518R	D1898	Steering Arm Stud	5/8"	2	
1512R	D1899	Control Quadrant to Case Studs	5/8"	$\frac{2}{2}$	
1493R	D1899	Control Quadrant Throttle Arm Set Screw	3/8"	1	
D528	D1926	Throttle Rod Ends	1/4"	$\frac{1}{2}$	
1493R	D1959R	Speed Change Lever Set Screw	3/8"	1	
1513R	D2184	Wheel Weight Bolt	3/4''	Ĩ	
C760	D2312	Clutch Operating Lever Bolt	5/8"	1	
$1506\mathrm{R}$	D2420	Water Pump Packing Stud	1/2"	1	
1518R	D2520	Clutch Shaft Power Control	5/8"	2	
1495R	1686R	Overpulley to Hub Screws		6	
E2094	2490R	Lens Holder Screw to Lamp	8/32''	1	
		HEXAGON NUTS—CASTELLATED			
D1661	AD49	Fan Spider with Blades to Fan Shaft	9/16''	1	
D1662	AD174	Idler Spindle to Case	1"	1	
C760	AD470	Clutch Adjusting Disk to Pulley	5/8"	3	
C760	AD696	Brake Band End to Case	5/8"	1	
D1661	$_{ m D36R}$	Magneto Drive Flange to Governor Shaft	9/16"	1	
C760	$_{ m D168}^{ m D66R}$	Clutch Adjusting Disk to Pulley	5/8"	3	
D1661	D168	Fan Shaft Ends	9/16''	2	
D1661	$egin{array}{c} \mathrm{D171} \\ \mathrm{D203} \end{array}$	Governor Shaft Ends	9/16'' 5/8''	2	
$C760 \\ D1661$	D203 D396	Clutch Adjusting BoltFan Drive Disk to Fan Shaft	9/16''	1 1	
C760	D423	Brake Band End to Case	5/8"	1	
D1662	D484	Steering Knuckle Bolt to Front Axle.		1	
D1661	D823	Magneto Drive Flange to Governor Shaft		1	
D1661	D829	Governor Shaft Ends	9/16''	$\frac{1}{2}$	
C760	D835	Clutch Adjusting Disk to Pulley	5/8"	3	
C760	D847	Spiral Driven Gear to Shaft	5/8"	i	
C1104	D1255	Both Ends Vertical Steering Shaft	7/8′′	$\tilde{2}$	
D336	D1684	R. H. and L. H. Main Bearing Clamp Bolts (4 per			
		Bearing)	9/16''	8	
C1200	D1691	On Rear End of Fan Shaft	$9/16^{\prime\prime}$	1	
D1661	D1827	Governor Shaft Ends	9/16''	2	
D1930	D1927	Pulley Dust Cover to Studs	1/2"		
C760	$\begin{array}{c} \mathrm{D2031} \\ \mathrm{D2294} \end{array}$	Clutch Operating Lever Bolt Bearing to Lay Shaft, Power Shaft	5/8''	$\begin{vmatrix} 1 \\ 2 \end{vmatrix}$	
$C760 \\ C1200$	JD7310	Water Pump Shaft	9/16''	$\begin{vmatrix} 2\\1 \end{vmatrix}$	
		RIVETS—R. I. HEAD			
D479	AD745	In Air Cleaner Cover Bail	1/4''x3/4''	4	
D431	AD752	Clutch Facing Disk Reinforcing to Disk	3/16''x3/4''		
D430	AD768	Pulley Guard to Support	3/16''x5/8''	5	
D430	AD843	Forward Dust Shield to Support	3/16''x $5/8''$		
D430	AD1068	Gasoline Tank to Support	$3/16'' \times 5/8''$		
D478	C941	Hood Clamp to Hood	3/16"x3/8"	1 4 1	
D439	D58R	Steering Segment to Knuckle	3/8"x2-1/4"		
D435	D60R	Governor Weight to Governor Gear	1/4"XZ"	$\begin{vmatrix} 1 \\ 10 \end{vmatrix}$	
D940	D121	High Speed Gear to DifferentialLow Speed Gear to Differential		12	
D940	$egin{array}{c}  ext{D133} \  ext{D225} \end{array}$	Control Arm to Magnete	7/16''x3-1/2''	12	
$\begin{array}{c} \mathrm{D430} \\ \mathrm{D506} \end{array}$	D241	Control Arm to Magneto	3/16''x5/8'' 5/8''x1-7/8''	$\begin{vmatrix} 2\\2 \end{vmatrix}$	• • • •
D500 $D507$	D241 D241	Spoke to Wheel Hub.	5/8''x2-1/8''	$\begin{vmatrix} 2\\2 \end{vmatrix}$	
D436	D251	Fender Cross Angle to Platform Support	3/8"x1"		
D479	D422	Brake Band Loop	1/4''x $3/4''$	$\begin{vmatrix} 2 \\ 4 \end{vmatrix}$	
D479	D423	End to Brake Band.	1/4''x3-4''	4	
D432	D492	Elbow to Air Cleaner.	$1/4'' \times 1/2''$	7	
D432	D819R	Elbow to Air Cleaner.	$1/4'' \times 1/2''$	8	
D478	D832	Oil Trough to Governor Case	$3/16'' \times 3/8''$	$\begin{vmatrix} 0 \\ 2 \end{vmatrix}$	
D430	D929R	Spark Arrester Flange to Stack	3/16''x5/8''		
$\overline{\mathrm{D}1079}$	D959	Fender Cross Angle to Platform Support	3/8''x1-1/4''	$\begin{vmatrix} 0 \\ 2 \end{vmatrix}$	
$\overline{\mathrm{D431}}$	D959	Fender to Brace and Angle	3/16''x3/4''	$\bar{6}$	
D478	D961	Oil Trough to Governor Case	3/16''x3/8''	3	
1561R	D1005	Drawbar Hammer Strap to Drawbar	1/2''x2-1/4''	2	
D432	D1032R	Bracket to Air Cleaner	1/4''x1/2''	7	
D439	D1535R	Steering Segment to Knuckle	3/8"x2-1/4"		
D1762	D1759	Reinforcement to Clutch Facing Disk	3/16"x7/8"		
D478	D1808	Fender to Angle	3/16"x3/8"		
D478	D1809	Fender to Angle	3/16"X3/8"	4	· · · ·

Order Part Number	For Attaching	NAME AND DESCRIPTION	Size	Quan- tity Used	Plate No.
D430 D430 D355 D2545 D430 1580R 1580R 1580R	D1810 D1811 D2039 D2494 D2539 533R 534R 535R	RIVETS—R. I. HEAD—Continued Fender to Brace. Fender to Brace. Control Lever Pin, Power Shaft (Drilled). In Drawbar Link Extension. Bracket to Mud Guard. Pulley Counterweights to Pulley Rim. Rulley Counterweights to Pulley Rim. Pulley Counterweights to Pulley Rim.	3/16"x5/8" 3/16"x5/8" 1/2"x2-1/2" 1"x4" 3/16"x5/8" 1/4"x1-1/4" 1/4"x1-1/4"	9 9 1 1 6	
D262 D2462 D1624 D1416	D245 D1258 D1623 D2617	RIVETS—C. S. HEAD Yoke to Sliding Gear Fork Fork to Yoke, Sliding Gear Drawbar Lower Member to Yoke In Brake Latch.	3/8"x1" 1/2"x2-3/4"	2 4 2 1	
D1820 D558	AD775 D1040R	RIVETS—FLAT HEAD  Cover, Air Cleaner to Bail  Outlet Flange to Air Cleaner	3/8"x1-3/4" 1/4"x1/2"	1 6	
D1520 D1520 D2309 D695 D695 D1520 D695 D1761 D695 D1592 D2593	AD543 AD544 AD752 D385 D424 D424 D468 D1760 D1932 D1932 D2592	RIVETS—BRASS  In Fuel Tank Bracket. In Fuel Tank Bracket. Clutch Facing to Disk. Lining to Pulley Brake. Lining to Brake Band. In Brake Band. Fuel Tank Cushion to Bracket. Clutch Facings to Clutch Facing Disk. Pulley Brake Lining to Pulley Brake. In Pulley Brake and Lining. Brake Facing to Shoe	9/64"x5/16" 3/16"x5/16" 5/32"x1/2" 5/32"x1/2" 9/64"x5/16" 5/32"x1/2" 3/16"x7/16" 9/64"x7/16" 9/64"x7/16"	8 8 24 4 12 12 12 2 12 6 6 18	
2338R 2338R	D81R D91R	TINNERS' RIVETS Gas Outlet Flange to Tank Kerosene Outlet Flange to Tank	5 lbs. 5 lbs.	$\frac{2}{4}$	





#### LOCK WASHERS

Size	No.
3/64''	C1320
3/16"	D603
7/32''	D2003
1/4′′	1729R
5/16"	1721R
3/8′′	1722R
7/16''	1723R
1/2"	1724R
5/8"	1726R
11/16"	1727R
3/4"	1728R
7/8′′	1881R
1"	1882R

#### COTTER KEYS

			Diameter		
Length	3/32"	1/8"	3/16"	3/8"	1/4"
1/2′′	1730R				
5/8′′		1732R			
3/4′′		1733R	D339		
1''	1731R	1735R	1741R		
1-1/4′′		1736R	1742R		
1-1/2′′		1737R	1743R		
2''		1738R	2215R		1748F
2-1/2"				D340	

#### CASTINGS SOLD ONLY AS ASSEMBLIES FOR MODELS D AND DI TRACTORS

	AND DI TRACIORS			
Casting Number	NAME AND DESCRIPTION	Order Part Number	Page No.	Plate No.
AD87	Muffler, Complete	A D 100	000	110
D1R	Uase, Transmission Main	$\begin{array}{c} \mathrm{AD103} \\ \mathrm{AD76} \end{array}$	$\begin{array}{ c c c c c c c c c c c c c c c c c c c$	
$_{ m D2R}$	Cylinder, Complete, with Studs	AD64	238	
$_{ m D8R}^{ m D2R}$	Usunder with Pistons, Rings and Gaskets	AD901	238	
D21R	Main Bearing Housing, L. H Case, Governor with Oil Trough	AD33	236	
D25R	Duretential Solider and Shatt	$egin{array}{c} { m AD300} \ { m AD14} \end{array}$	$\begin{vmatrix} 239 \\ 249 \end{vmatrix}$	
$_{ m D33R}$	Flywheel with Bolts and Dowel Pin	$\overline{\mathrm{AD305}}$	236	108
${}^{ m D37R}_{ m D47R}$	Cam Shaft Gear with Bolts. Belt Pulley with Bushing Cone and Gear.	AD98	238	111
D52R	Willi, Rear Axie with Shap Rings	AD36	246	
D54R	Dollom Tank Radiator With Stilds	$^{\rm AD100}_{\rm AD112}$	$\begin{array}{ c c } 249 \\ 244 \end{array}$	$\frac{125}{120}$
D62R	Pulley Brake with Lining	$\overline{\mathrm{AD25}}$	$\frac{247}{247}$	$\frac{120}{122}$
${}^{ m D71R}_{ m D88R}$	Gear, Governor Idler with Bushing	AD99	240	113
D92R	Tappet Lever with Rivet Fan Spider with Blades	AD179	239	111
D103	Fan Spider with Blades. Connecting Rod and Cap with Piston Pin Bushing.	$^{ m AD49}_{ m AD35}$	$\begin{array}{ c c }\hline 245\\ 237\end{array}$	$\begin{array}{c} 113 \\ 109 \end{array}$
D103	T Connecting Boo. Complete	AD101	237	
$rac{ ext{D104}}{ ext{D187R}}$	Cranksnait, with Gear	AD600	237	109
D198R	Fork, Shift, Low and Reverse, Complete Fork, Shift, High, Complete	AD92	248	123
D280R	Village Head with Valve (finder	$^{\rm AD93}_{\rm AD34}$	$\begin{array}{ c c } 248 \\ 238 \end{array}$	$\frac{123}{110}$
D280R	Cylinder Head, Complete, with Valves	AD60	238	110
D281R D363R	Tappet Case, with Piligs	AD466	239	111
D363R	Screw Head with Stud, Fuel Tank Filler Cap Screw Head with Stud, Radiator Filler Cap	AD97	244	117
D628R	Quill, Rear Axie with Snap Rings	$\begin{array}{c} \mathrm{AD97} \\ \mathrm{AD216} \end{array}$	$\begin{bmatrix} 244 \\ 249 \end{bmatrix}$	$\frac{120}{125}$
D630	Muckle, Steering, R. H., with Nilt and Coffer	AD274	253	$\begin{array}{c} 125 \\ 133 \end{array}$
$\begin{array}{c}  ext{D630} \\  ext{D631} \end{array}$	Knuckle, Steering, R. H., with Nut and Cotter	AD276	253	133
D631	Knuckle, Steering, L. H., with Nut and Cotter. Knuckle, Steering, L. H., with Nut and Cotter.	AD275	253	133
$\overline{\mathrm{D639R}}$	Main Bearing Housing, R. H.	$egin{array}{c}  ext{AD277} \  ext{AD32} \end{array}$	$\begin{array}{c} 253 \\ 236 \end{array}$	$\begin{array}{c} 133 \\ 109 \end{array}$
D653R	Uover, with reit washer and Retainer, Front Fan Rearing	AD32 $AD221$	$\begin{array}{c} 230 \\ 245 \end{array}$	$\frac{109}{113}$
${}^{ m D654R}_{ m D660R}$	I flousing with fielt washer and Ketainer Front Fan Roaring	$\overline{\mathrm{AD220}}$	245	113
D670R	Belt Pulley with Bushing, Cone and Gear Case, Transmission, Main	AD292	246	121
D681R	Water Pipe, Cylinder to Radiator	$egin{array}{c}  ext{AD209} \  ext{AD222} \end{array}$		120
D731R	Exhaust Elbow, Complete	AD241	239	$\frac{120}{112}$
${ m D765R} \ { m D765R}$	Quill, Rear Axle, with Snap Rings	AD269	249	$\overline{125}$
D776R	Quill, Rear Axle, with Snap Ring. Front Axle, with Bushing	AD1252	249	125
D833R	Delt Fulley, with Busning. Cone and Gear	$egin{array}{c}  ext{AD253} \  ext{AD292} \end{array}$	$\begin{array}{c} 253 \\ 246 \end{array}$	$\frac{133}{121}$
D833R	Belt Pulley, with Bushing, Cone and Gear	AD346	$\frac{246}{246}$	$\frac{121}{121}$
D833R D962R	Belt Pulley, with Bushing Cone and Coar	AD368	246	121
D962R	Cylinder, Complete, with Studs, 6-3/4". Cylinder with Pistons, Rings and Gaskets	AD391	238	110
D965R	water Pipe. Cylinder to Radiator	$egin{array}{c}  ext{AD902} \  ext{AD393} \end{array}$		120
D985R	Power Shait Housing with Bushing	AD379		148
${f D1026R} \ {f D1053R}$	Front Axle with Bushing	AD253	253	$\overline{133}$
D1162	Flywheel with Bolts and Dowel Pin. Crankshaft with Gear	AD383	236	108
D1205R	Crankshaft with Gear. Fork, with Yoke, Sliding Gear, High and Intermediate.	$egin{array}{c}  ext{AD382} \  ext{AD530} \end{array}$	$\begin{array}{c} 237 \\ 248 \end{array}$	$\begin{array}{c} 109 \\ 123 \end{array}$
D1206R	TOIR, WILL TOKE, SHOULD GEAR, LOW AND REVERSE	AD531		123
D1218R D1366R	water Pipe, Cylinder to Radiator	AD545	245	$\overline{120}$
D16001	Bearing Housing, Fan Shaft, Rear, with Felt Washer and Retainer Crankshaft with Gear and Race.	AD796		113
D1601	Connecting Rod and Cap with Piston Pin Rijshing	AD647 AD644		$\begin{array}{c} 109 \\ 109 \end{array}$
D1601	Connecting Rod. Complete	AD656	$\frac{237}{237}$ .	100
${}^{ m D1606R}_{ m D1670R}$	rlywheel, with Bolts. Nuts. and Dowel Pin	AD661	236	108
D1686R	Strainer, Oil Pump, Complete. Pulley Brake with Lining.	AD700		114
D1706R	Pulley with Gear and Studs	$ \begin{array}{c c} AD706 \\ AD832 \end{array} $		$\frac{122}{121}$
D1716R	Pulley with Gear and Studs. Cylinder, Complete with Studs, 6-3/4".	AD788	238	110
D1716R D1718R	Uvillider with Pistons. Rings and Gaskets	AD903	238 .	
D1718R	Cylinder Head with Valve Guides and Studs. Cylinder Head, Complete with Valves and Springs.	AD789		110
D1725R	Main Bearing, L. H., with Cap. Bolts and Nuts	AD790 AD733	$\begin{vmatrix} 238 \\ 236 \end{vmatrix}$ .	109
D1750R	Cranksnait with Gear, Inner Race, and Balance	AD838		$109 \\ 109$
D1754R D1784R	Disk, Clutch Driving with Cap Screws	AD749	247	122
D1879R	Upper Water Pipe, Cylinder to Radiator Knuckle with Bushing	AD860		$\frac{120}{122}$
D1912R	Air Cleaner Container with Gasket	AD821 AD827		$\frac{133}{146}$
			2001	× × 0

#### CASTINGS SOLD ONLY AS ASSEMBLIES FOR MODELS D AND DI TRACTORS

D1913R         Air Cleaner Cover with Bail         AD7           D1920R         Stack and Flange, Muffler         AD8           D1947R         Top Tank, Radiator         D53           D1970R         Flywheel with Bolts, Nuts, Lock Washers and Dowel Pin         AD8           D1985R         Main Bearings, R. H., with Cap, Bolts and Nuts         AD7           D1987R         Body with Bolts, Oil Filter         AC9           D2056R         Base, Oil Filter with Drain Plug         AC9           D2056R         Base, Oil Filter with Drain Plug         AD8           D2061R         Elbow with Studs, Muffler, and Spark Arrester, Lower         AD8           D2123R         Spacer with Oil Seal Washer, Flywheel         AD9           D2240         Case, Transmission, Main         AD7           D2255R         Muffler and Spark Arrester         AD1           D2409R         Pulley Brake with Lining         AD1           D2402R         Gear with Spider, Low Speed         AD1           D2402R         Gear with Spider, Low Speed         AD1           D2417R         Case, Transmission, Main         AD1           D2459R         Quill with Oil Seal, Rear Axle         AD1           D2468R         Cover with Bushings, Housing         AD1		No.
D1920R	5   263	146
D1947R		
D1970R	_	
D1985R         Main Bearings, R. H., with Cap, Bolts and Nuts.         AD7           D1987R         Body with Bolts, Oil Filter         AC9           D2056R         Base, Oil Filter with Drain Plug.         AD8           D2061R         Elbow with Studs, Muffler, and Spark Arrester, Lower.         AD8           D2123R         Spacer with Oil Seal Washer, Flywheel.         AD9           D2240         Case, Transmission, Main.         AD7           D2255R         Muffler and Spark Arrester.         AD1           D2400R         Pulley Brake with Lining.         AD1           D2402R         Gear with Spider, Low Speed.         AD1           D2402R         Gear with Spider, Low Speed.         AD1           D2405R         Differential Spider with High Drive Gear and Shaft.         AD1           D2417R         Case, Transmission, Main.         AD1           D2459R         Quill with Oil Seal, Rear Axle.         AD1           D2468R         Cover with Bushings and Plug, Power Control.         AD1           D2482         Gear with Bushing, Clutch.         AD1           D2483         Sprocket with Bushing, Clutch.         AD1           D2512R         Drive Wheel, with Studs and Nuts.         AD1           D2549R         Ouill with Oil Seal Rear Axle.		
D1987R         Body with Bolts, Oil Filter         AC9           D2056R         Base, Oil Filter with Drain Plug         AD8           D2061R         Elbow with Studs, Muffler, and Spark Arrester, Lower.         AD8           D2123R         Spacer with Oil Seal Washer, Flywheel.         AD9           D2240         Case, Transmission, Main.         AD7           D2255R         Muffler and Spark Arrester.         AD1           D2289R         Pulley Brake with Lining.         AD1           D2400R         Intermediate Drive Gear and Spider.         AD1           D2402R         Gear with Spider, Low Speed.         AD1           D2405R         Differential Spider with High Drive Gear and Shaft.         AD1           D2417R         Case, Transmission, Main.         AD1           D2459R         Quill with Oil Seal, Rear Axle.         AD1           D2467R         Housing with Bushings and Plug, Power Control.         AD1           D2482         Gear with Bushing, Clutch.         AD1           D2483         Sprocket with Bushing, Clutch.         AD1           D2512R         Drive Wheel, with Studs and Nuts.         AD1           D2549R         Ouill with Oil Seal Rear Axle.         AD1	_	
D2056R   Base, Oil Filter with Drain Plug.   AD8		
D2061R         Elbow with Studs, Muffler, and Spark Arrester, Lower.         AD8           D2123R         Spacer with Oil Seal Washer, Flywheel.         AD9           D2240         Case, Transmission, Main.         AD7           D2255R         Muffler and Spark Arrester.         AD1           D2400R         Pulley Brake with Lining.         AD1           D2402R         Gear with Spider, Low Speed.         AD1           D2402R         Gear with Spider, Low Speed.         AD1           D2405R         Differential Spider with High Drive Gear and Shaft.         AD1           D2417R         Case, Transmission, Main.         AD1           D2459R         Quill with Oil Seal, Rear Axle.         AD1           D2467R         Housing with Bushings and Plug, Power Control.         AD1           D2468R         Cover with Bushings, Housing.         AD1           D2482         Gear with Bushing, Clutch.         AD1           D2483         Sprocket with Bushing, Clutch.         AD1           D2512R         Drive Wheel, with Studs and Nuts.         AD1           D2549R         Ouill with Oil Seal Rear Axle.         AD1		
D2123R         Spacer with Oil Seal Washer, Flywheel.         AD9           D2240         Case, Transmission, Main.         AD7           D2255R         Muffler and Spark Arrester.         AD1           D2289R         Pulley Brake with Lining.         AD1           D2400R         Intermediate Drive Gear and Spider.         AD1           D2402R         Gear with Spider, Low Speed.         AD1           D2405R         Differential Spider with High Drive Gear and Shaft.         AD1           D2417R         Case, Transmission, Main.         AD1           D2459R         Quill with Oil Seal, Rear Axle.         AD1           D2467R         Housing with Bushings and Plug, Power Control.         AD1           D2468R         Cover with Bushings, Housing.         AD1           D2482         Gear with Bushing, Clutch.         AD1           D2483         Sprocket with Bushing, Clutch.         AD1           D2512R         Drive Wheel, with Studs and Nuts.         AD1           D2549R         Quill with Oil Seal Rear Axle.         AD1		112
D2240   Case, Transmission, Main   AD7		
D2255R         Muffler and Spark Arrester         AD1           D2289R         Pulley Brake with Lining         AD1           D2400R         Intermediate Drive Gear and Spider         AD1           D2402R         Gear with Spider, Low Speed         AD1           D2405R         Differential Spider with High Drive Gear and Shaft         AD1           D2417R         Case, Transmission, Main         AD1           D2459R         Quill with Oil Seal, Rear Axle         AD1           D2467R         Housing with Bushings and Plug, Power Control         AD1           D2468R         Cover with Bushings, Housing         AD1           D2482         Gear with Bushing, Clutch         AD1           D2483         Sprocket with Bushing, Clutch         AD1           D2512R         Drive Wheel, with Studs and Nuts         AD1           D2549R         Ouill with Oil Seal Rear Axle         AD1		
D2289R         Pulley Brake with Lining.         ADI           D2400R         Intermediate Drive Gear and Spider.         ADI           D2402R         Gear with Spider, Low Speed.         ADI           D2405R         Differential Spider with High Drive Gear and Shaft.         ADI           D2417R         Case, Transmission, Main.         ADI           D2459R         Quill with Oil Seal, Rear Axle.         ADI           D2467R         Housing with Bushings and Plug, Power Control.         ADI           D2468R         Cover with Bushings, Housing.         ADI           D2482         Gear with Bushing, Clutch.         ADI           D2483         Sprocket with Bushing, Clutch.         ADI           D2512R         Drive Wheel, with Studs and Nuts.         ADI           D2512R         Ouill with Oil Seal Rear Axle.         ADI	03 239	
D2400R         Intermediate Drive Gear and Spider.         AD1           D2402R         Gear with Spider, Low Speed         AD1           D2405R         Differential Spider with High Drive Gear and Shaft.         AD1           D2417R         Case, Transmission, Main.         AD1           D2459R         Quill with Oil Seal, Rear Axle.         AD1           D2467R         Housing with Bushings and Plug, Power Control.         AD1           D2468R         Cover with Bushings, Housing.         AD1           D2482         Gear with Bushing, Clutch.         AD1           D2483         Sprocket with Bushing, Clutch.         AD1           D2512R         Drive Wheel, with Studs and Nuts.         AD1           D2549R         Quill with Oil Seal Rear Axle.         AD1	$23 \mid 247$	122
D2402R D2405R Differential Spider, Low Speed D2405R Differential Spider with High Drive Gear and Shaft AD1 D2417R Case, Transmission, Main AD1 D2459R Quill with Oil Seal, Rear Axle AD1 D2467R Housing with Bushings and Plug, Power Control AD1 D2468R Cover with Bushings, Housing AD1 D2482 Gear with Bushing, Clutch AD1 Sprocket with Bushing, Clutch AD1 D2483 Sprocket with Bushing, Clutch AD1 D2512R Drive Wheel, with Studs and Nuts AD1 D2512R Drive Wheel, with Studs and Nuts AD1 D2512R Drive Wheel, with Studs and Nuts AD1	40 249	124
D2417R         Case, Transmission, Main         AD1           D2459R         Quill with Oil Seal, Rear Axle         AD1           D2467R         Housing with Bushings and Plug, Power Control         AD1           D2468R         Cover with Bushings, Housing         AD1           D2482         Gear with Bushing, Clutch         AD1           D2483         Sprocket with Bushing, Clutch         AD1           D2512R         Drive Wheel, with Studs and Nuts         AD1           D2549R         Quill with Oil Seal Rear Axle         AD1	42 249	124
D2417R         Case, Transmission, Main         AD1           D2459R         Quill with Oil Seal, Rear Axle         AD1           D2467R         Housing with Bushings and Plug, Power Control         AD1           D2468R         Cover with Bushings, Housing         AD1           D2482         Gear with Bushing, Clutch         AD1           D2483         Sprocket with Bushing, Clutch         AD1           D2512R         Drive Wheel, with Studs and Nuts         AD1           D2549R         Quill with Oil Seal Rear Axle         AD1	$39 \mid 249$	124
D2459R Quill with Oil Seal, Rear Axle	$35 \mid 236$	<b>;</b>
D2467R Housing with Bushings and Plug, Power Control.  D2468R Cover with Bushings, Housing.  D2482 Gear with Bushing, Clutch.  D2483 Sprocket with Bushing, Clutch.  D2512R Drive Wheel, with Studs and Nuts.  D2549R Ouill with Oil Seal Rear Axle.  AD1	$76 \mid 249$	125
D2468R         Cover with Bushings, Housing         AD1           D2482         Gear with Bushing, Clutch         AD1           D2483         Sprocket with Bushing, Clutch         AD1           D2512R         Drive Wheel, with Studs and Nuts         AD1           D2549R         Ouill with Oil Seal Rear Axle         AD1	$33 \mid 267$	149
D2482 Gear with Bushing, Clutch. AD1 D2483 Sprocket with Bushing, Clutch. AD1 D2512R Drive Wheel, with Studs and Nuts. AD1 D2549R Quill with Oil Seal Rear Axle AD1	$88 \mid 266$	149
D2483 Sprocket with Bushing, Clutch	$93 \mid 266$	149
D2512R Drive Wheel, with Studs and Nuts	$94 \mid 266$	149
D2549R   Quill with Oil Seal Rear Axle ADI	71  251	130
Day of the Carry with the Carry and the Carry and the Carry and the Carry and the Carry and the Carry and the Carry and the Carry and the Carry and the Carry and the Carry and the Carry and the Carry and the Carry and the Carry and the Carry and the Carry and the Carry and the Carry and the Carry and the Carry and the Carry and the Carry and the Carry and the Carry and the Carry and the Carry and the Carry and the Carry and the Carry and the Carry and the Carry and the Carry and the Carry and the Carry and the Carry and the Carry and the Carry and the Carry and the Carry and the Carry and the Carry and the Carry and the Carry and the Carry and the Carry and the Carry and the Carry and the Carry and the Carry and the Carry and the Carry and the Carry and the Carry and the Carry and the Carry and the Carry and the Carry and the Carry and the Carry and the Carry and the Carry and the Carry and the Carry and the Carry and the Carry and the Carry and the Carry and the Carry and the Carry and the Carry and the Carry and the Carry and the Carry and the Carry and the Carry and the Carry and the Carry and the Carry and the Carry and the Carry and the Carry and the Carry and the Carry and the Carry and the Carry and the Carry and the Carry and the Carry and the Carry and the Carry and the Carry and the Carry and the Carry and the Carry and the Carry and the Carry and the Carry and the Carry and the Carry and the Carry and the Carry and the Carry and the Carry and the Carry and the Carry and the Carry and the Carry and the Carry and the Carry and the Carry and the Carry and the Carry and the Carry and the Carry and the Carry and the Carry and the Carry and the Carry and the Carry and the Carry and the Carry and the Carry and the Carry and the Carry and the Carry and the Carry and the Carry and the Carry and the Carry and the Carry and the Carry and the Carry and the Carry and the Carry and the Carry and the Carry and the Carry and the Carry and the Carry and the Carry and the Carry and the Carry and the Carry and the Carr	$56 \mid 250$	125
D2566R High Drive Gear with Differential Spider and Shaft	$68 \mid 249$	124
D2568R Intermediate Drive Gear with Differential Spider AD1	$371 \mid 249$	124
D2570R Solid Drive Wheel with Studs and Nuts	$172 \mid 251$	1 130
D2584R Brake Shoe Carrier with Retaining Pin	$130 \mid 252$	
D2591R Brake Shoe with Facing. AD1		
D2618R Drive Wheel with Studs and Nuts		
D2622R Dual Drive Wheel with Studs and Nuts		
D2623R Extension with Studs and Nuts, Dual Wheel AD1	$150 \mid 251$	1 131

# REPAIR PARTS FOR MODELS D AND DI TRACTORS TRANSMISSION CASE

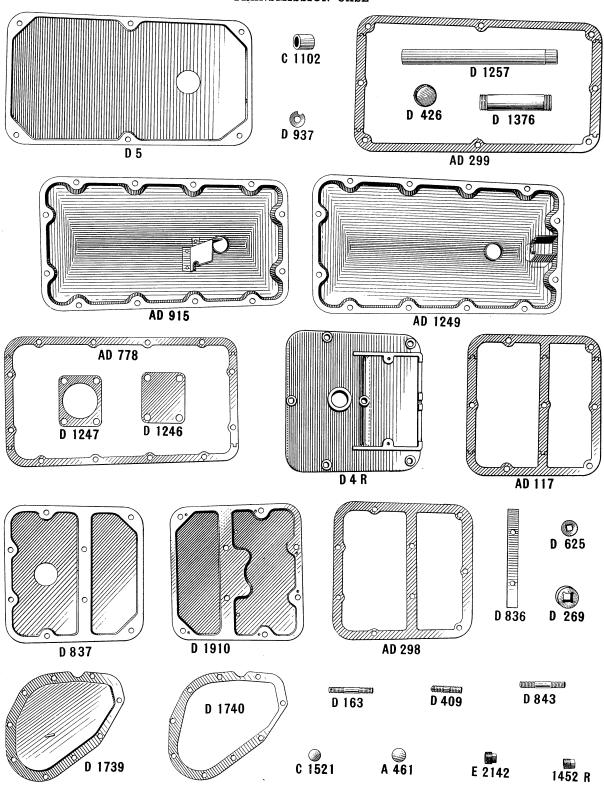
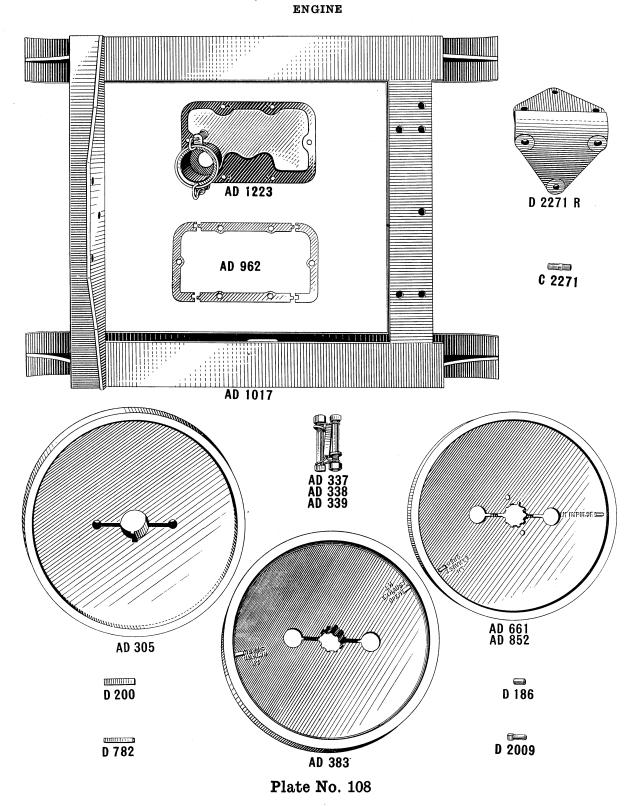


Plate No. 107



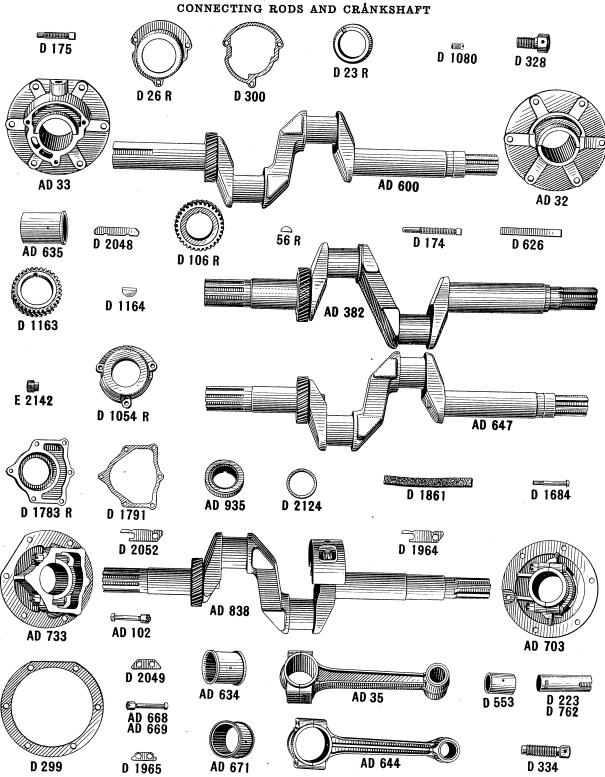
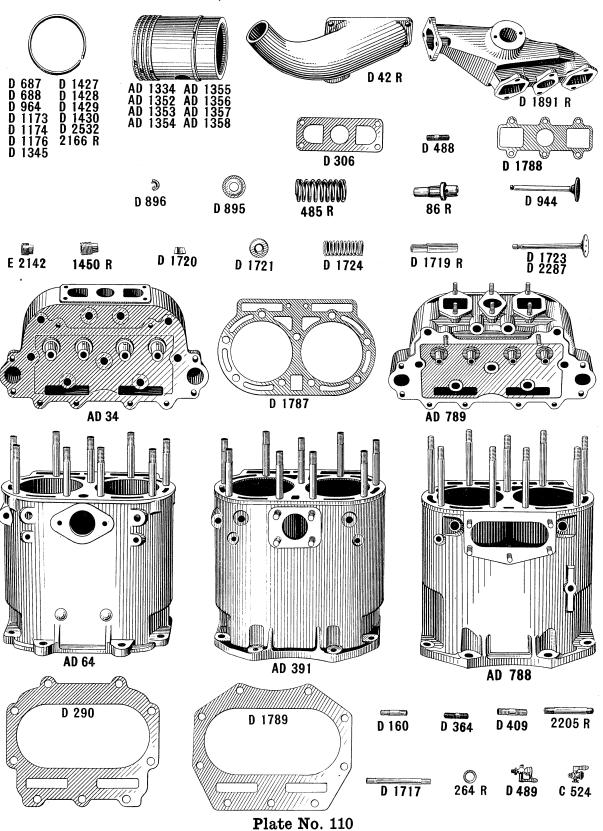


Plate No. 109

# REPAIR PARTS FOR MODELS D AND DI TRACTORS CYLINDER, CYLINDER HEAD AND MANIFOLD



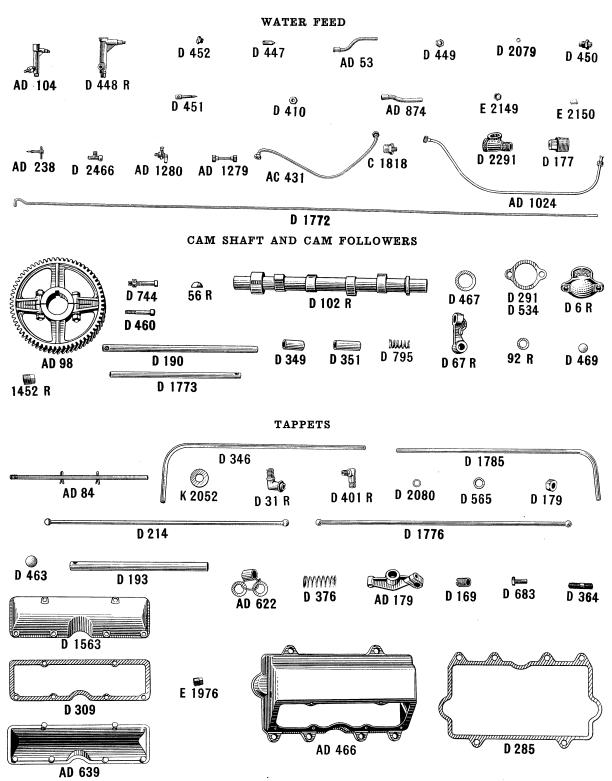
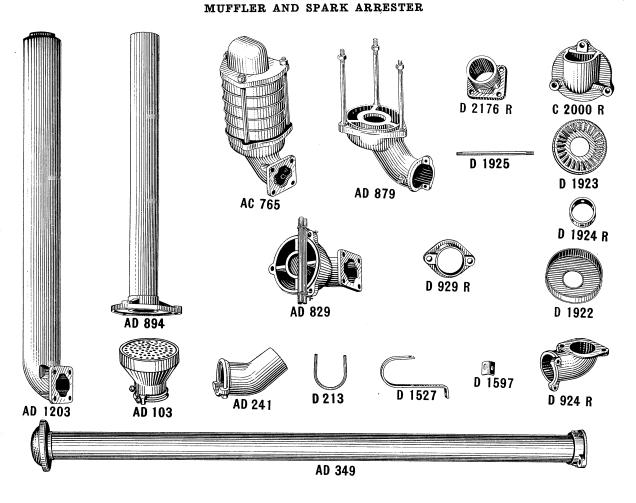


Plate No. 111



#### CRANK CASE VENTILATOR



#### CRANK CASE BREATHER

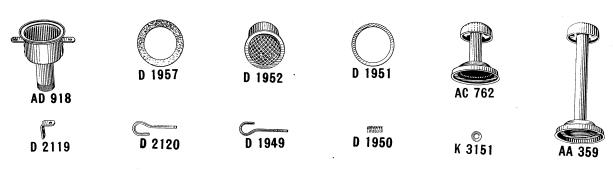
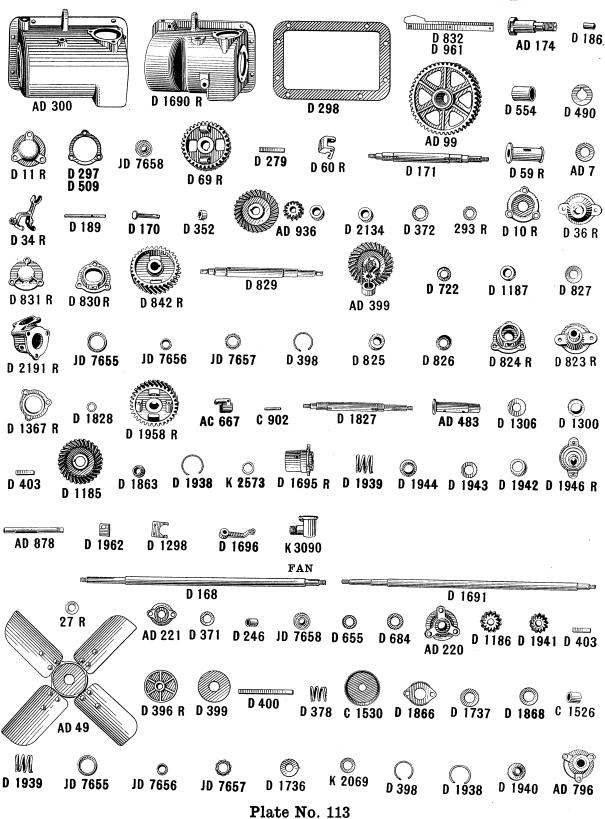


Plate No. 112

# REPAIR PARTS FOR MODELS D AND DI TRACTORS GOVERNOR GOVERNOR IDLER GEAR



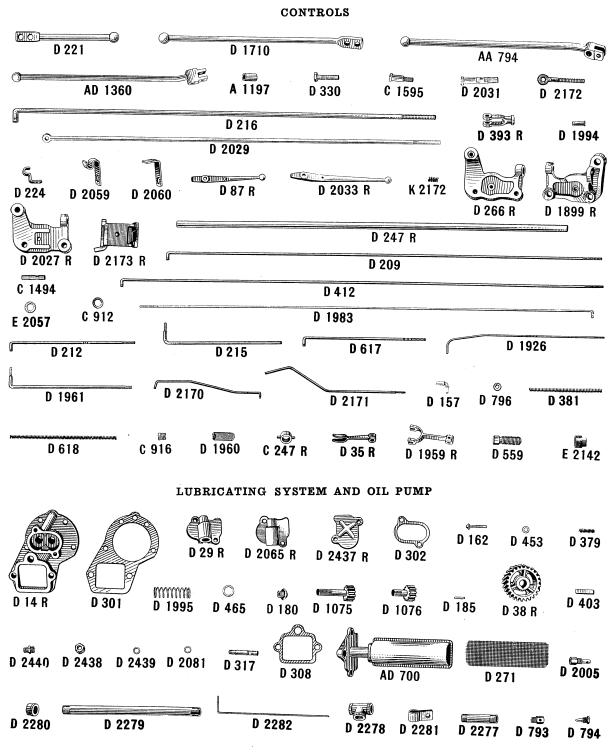


Plate No. 114

#### OIL FILTER AND INDICATOR

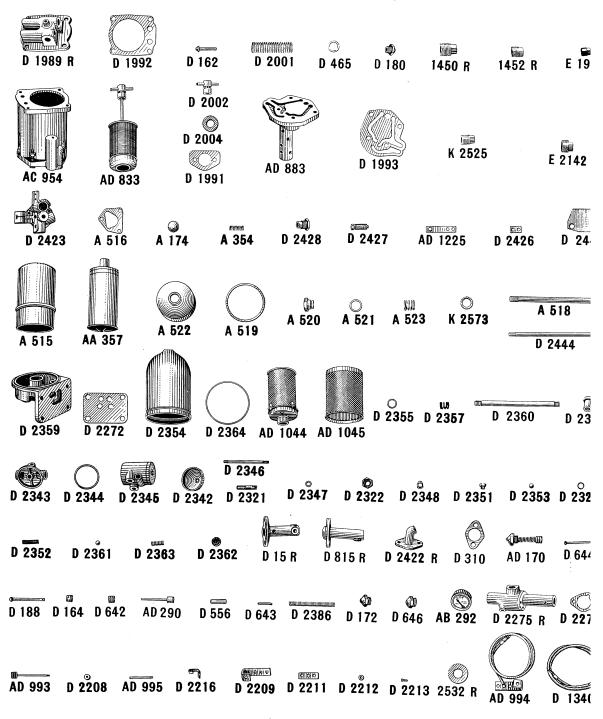


Plate No. 115

#### OIL PIPES AND FITTINGS AD 41 D 274 AD 44 AC 431 AD 841 AD 1035 AD 1228 AD 1019 AD 853 AD 828 **AD** 1020 AD 1229 AD 1231 AD 1034 **AD** 1227 AD 1226 AD 1230 D 1936 & A 465 Å 258 B 256 D 456 R **©** D 457 D 818 ® A 374 ø A 375 D 392 D 2434 E 2150 © D 458 © B 258 D 2429 E 2149 D 1935 C 972 D 417

TOOLS

D 1083

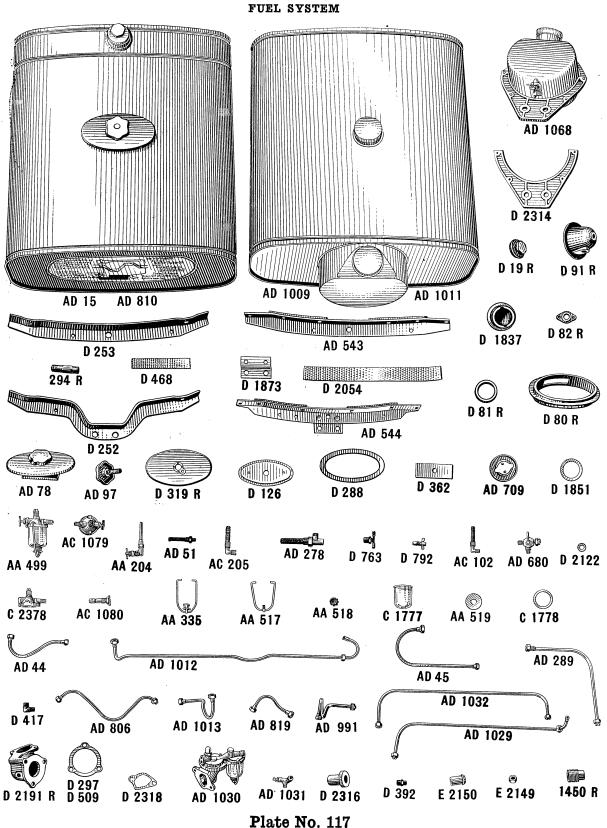
D 586

D 510

D 2063

D 2064

Plate No. 116



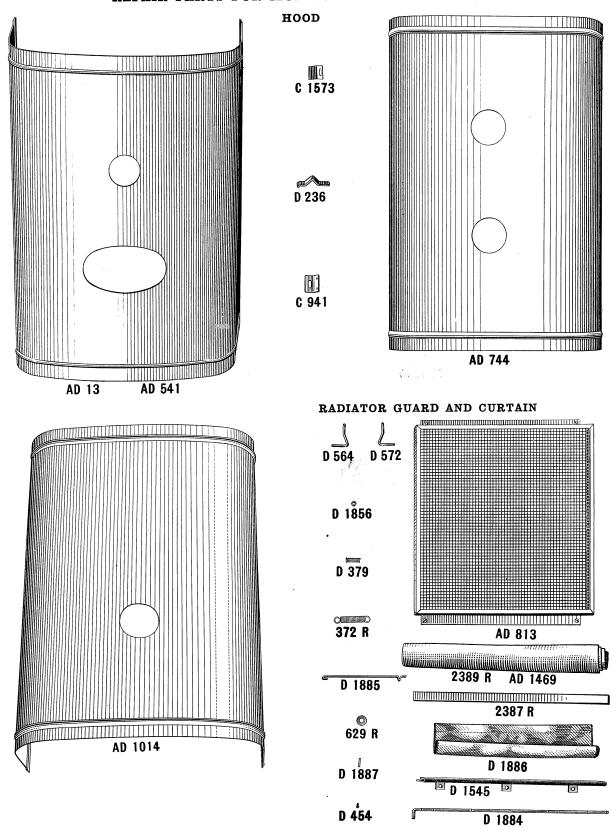
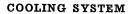
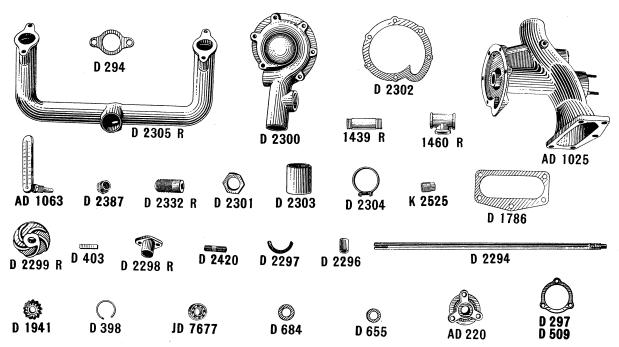


Plate No. 118





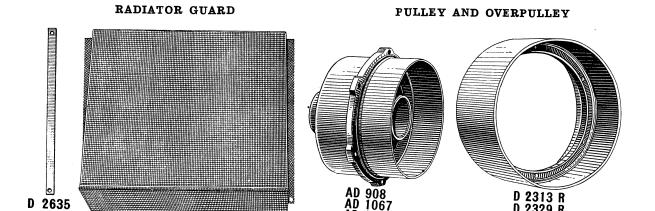

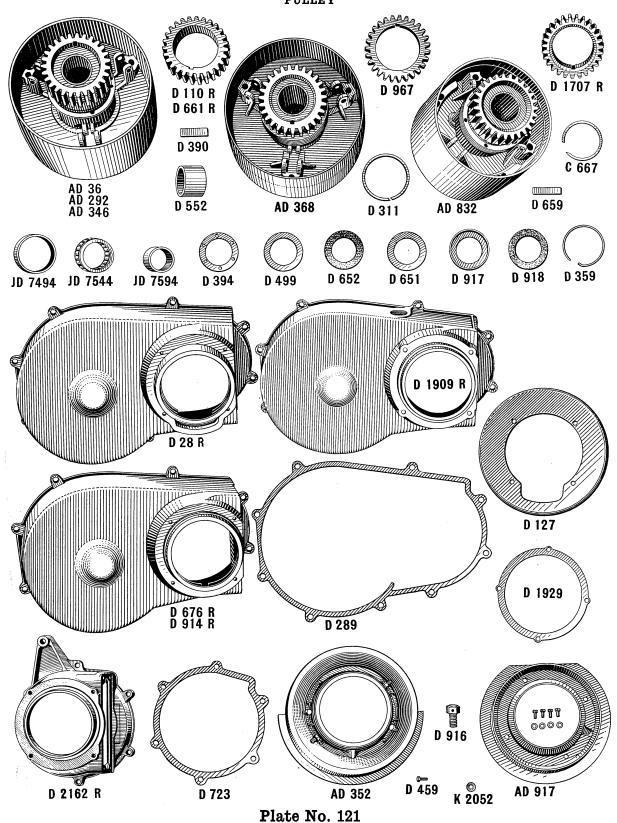


Plate No. 119


AD 1495

COOLING SYSTEM—Continued





# REPAIR PARTS FOR MODELS D AND DI TRACTORS CLUTCH PARTS



#### CLUTCH FORK BEARING AND PULLEY BRAKE

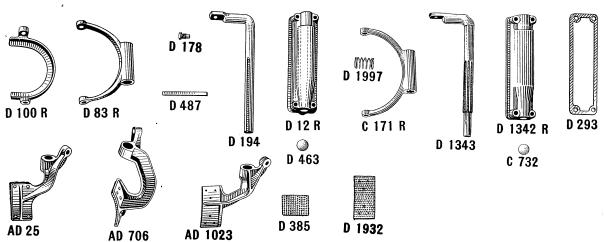
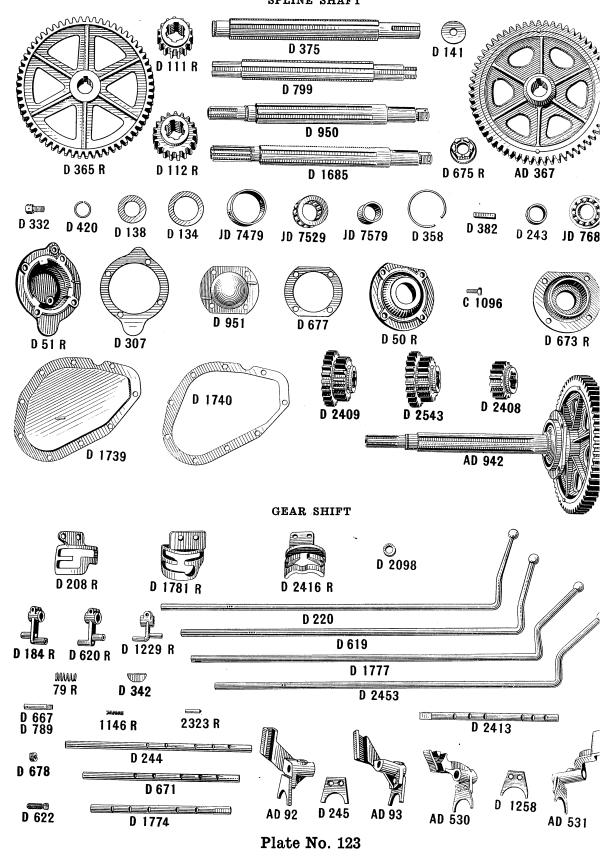
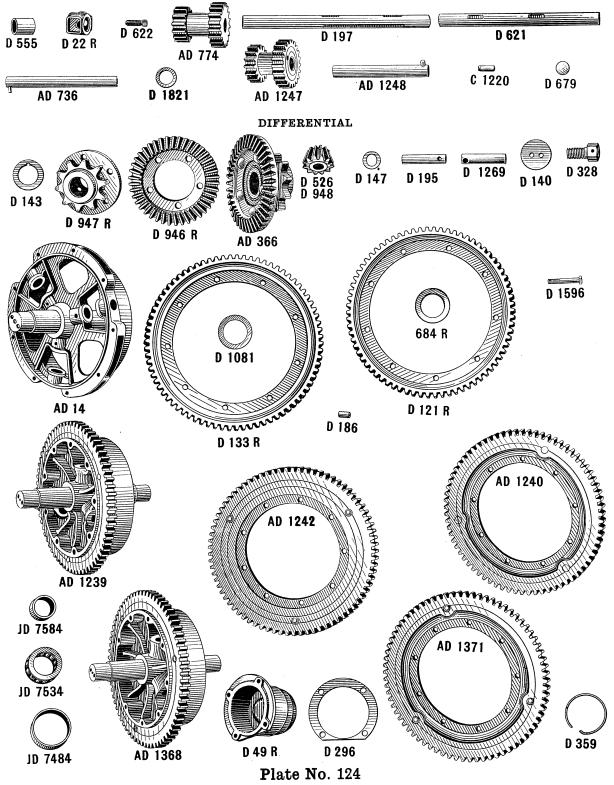


Plate No. 122

# REPAIR PARTS FOR MODELS D AND DI TRACTORS SPLINE SHAFT



### REVERSE SHAFT



#### FINAL DRIVE

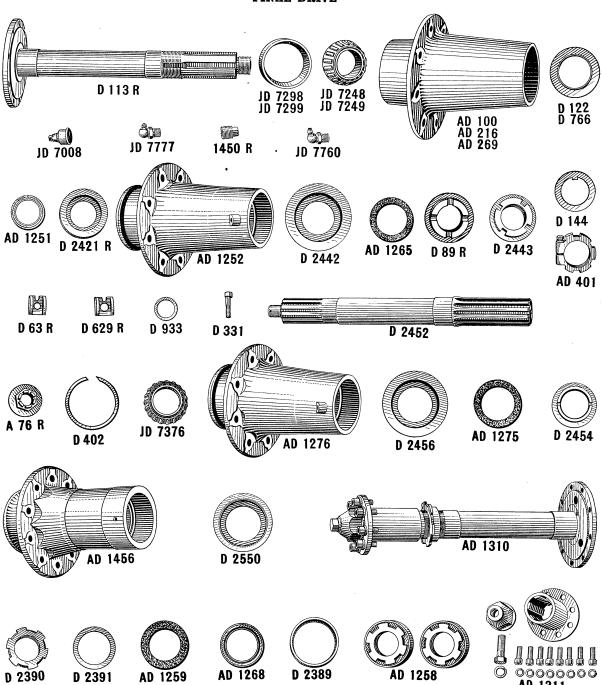
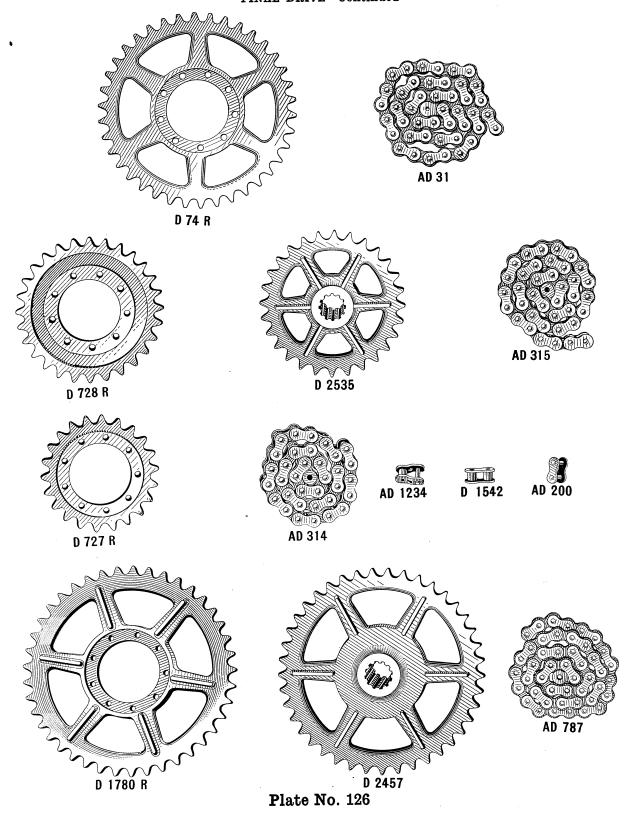
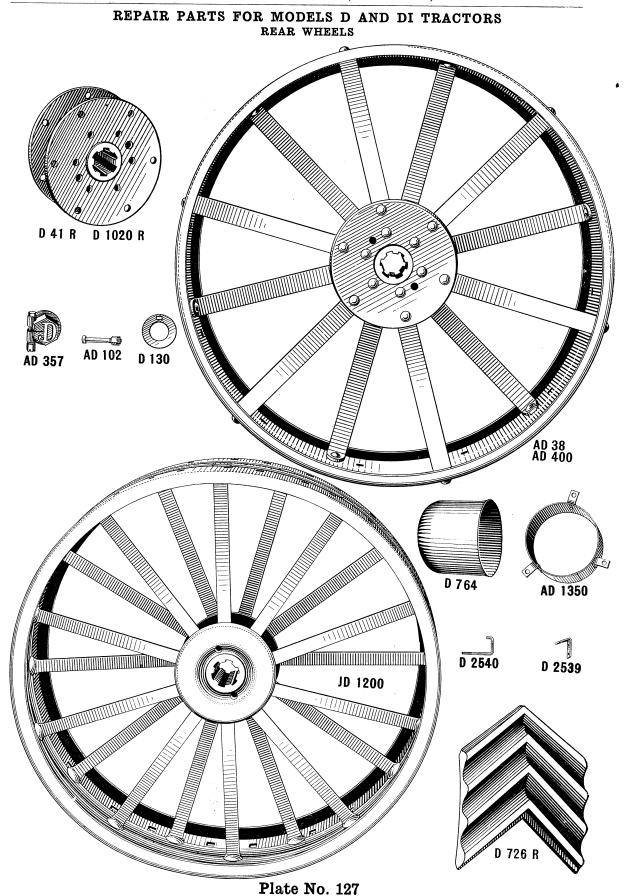
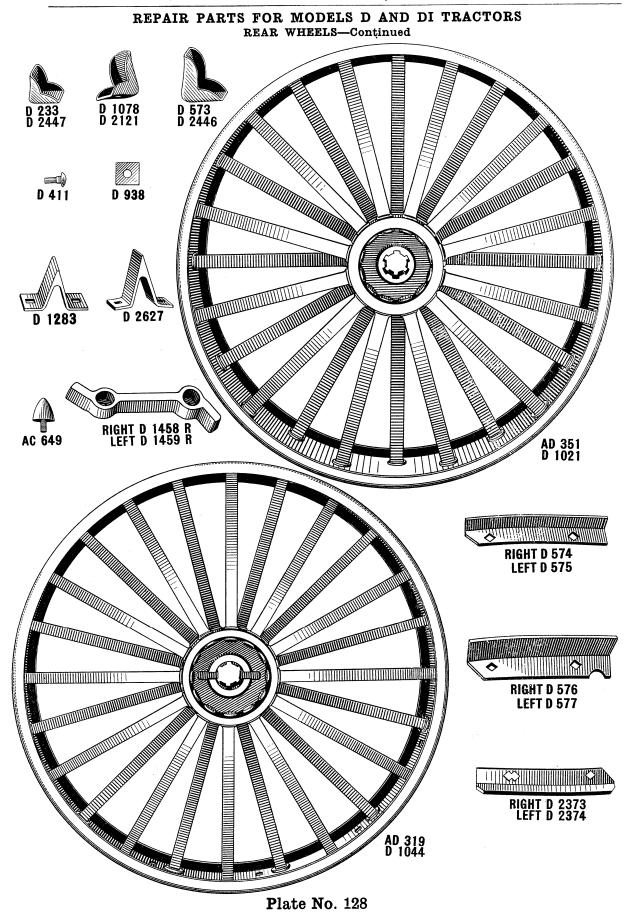


Plate No. 125

# REPAIR PARTS FOR MODELS D AND DI TRACTORS FINAL DRIVE—Continued







#### REAR WHEELS-Continued




Plate No. 129

#### REAR WHEELS—Continued

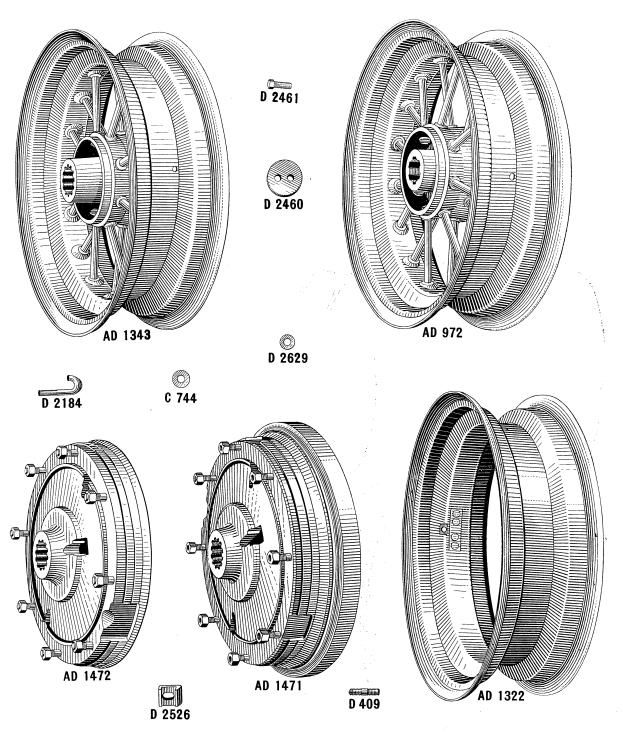



Plate No. 130



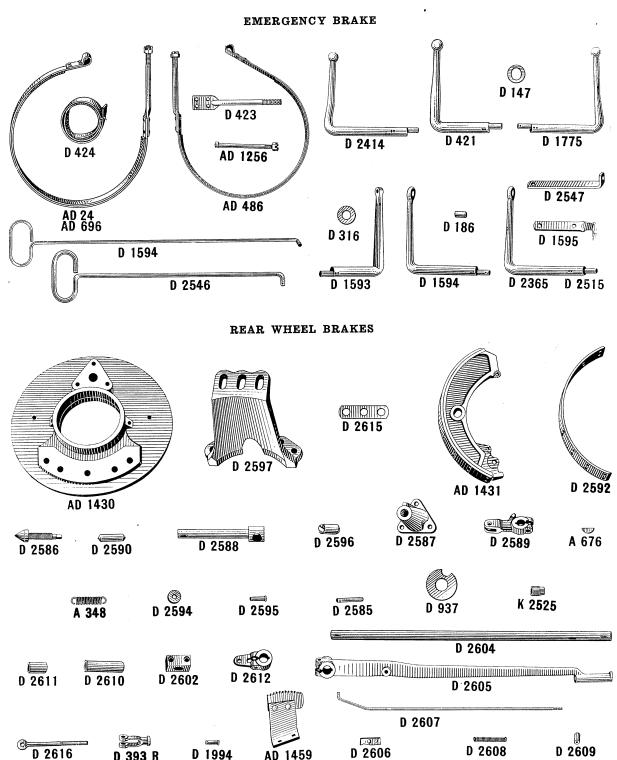


Plate No. 132

AD 1459

D 1994

D 393 R

FRONT AXLE AND FRONT END SUPPORT Cincil Cinnil D 217 D 632 D 409 AD 282 D 46 R D 634 R D 1391 R D 353 D 486 AD 477 D 844 D 163 AD 275 AD 274 D 843 D 777 D 156 AD 721 **AD 276 AD 277** D 1898 D 1881 AD 1475 **O** D 1888 JD **77**59 JD 7003 AD 821 D 2630 D 1701 AD 113 AD 253 D 1969 D 1250 D 196 0 D 136 D 484 D 1702 R

Plate No. 133

### FRONT WHEELS AND EQUIPMENT

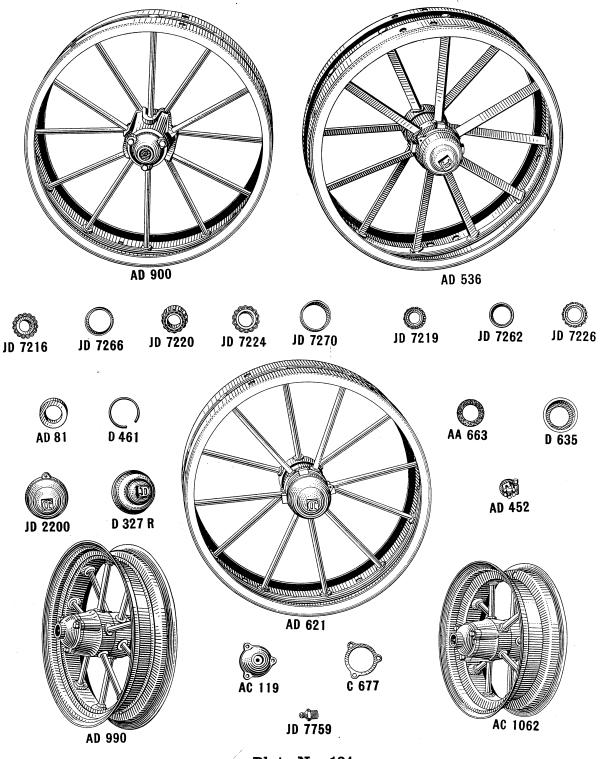


Plate No. 134

# REPAIR PARTS FOR MODELS D AND DI TRACTORS FRONT WHEELS AND EQUIPMENT—Continued

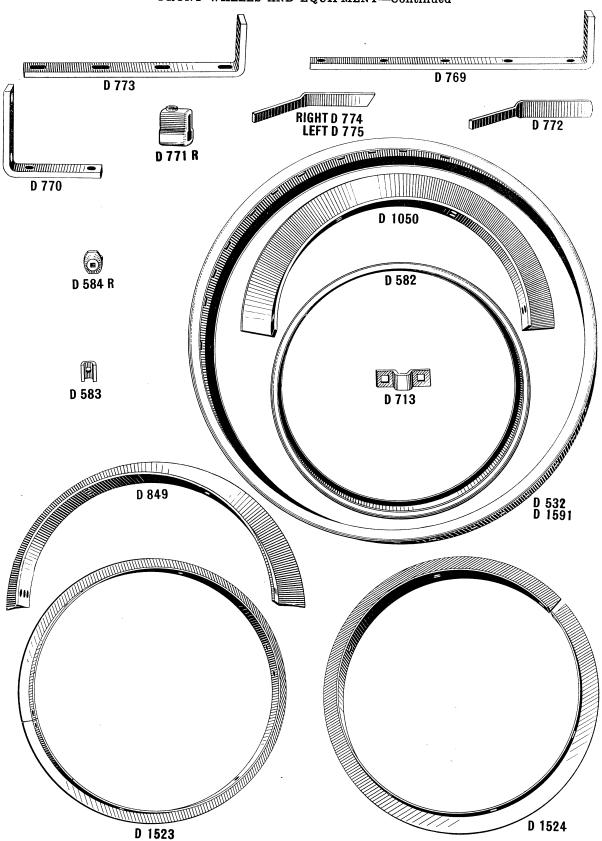
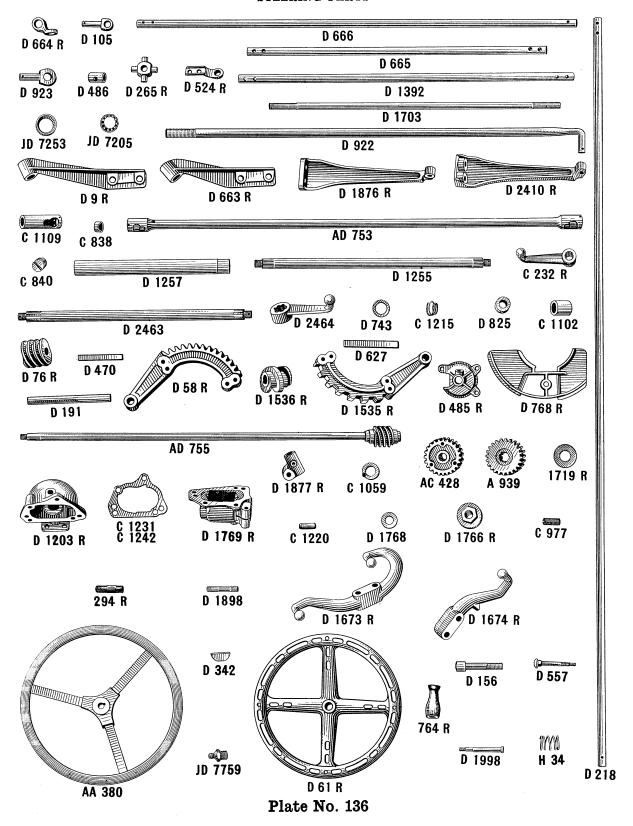
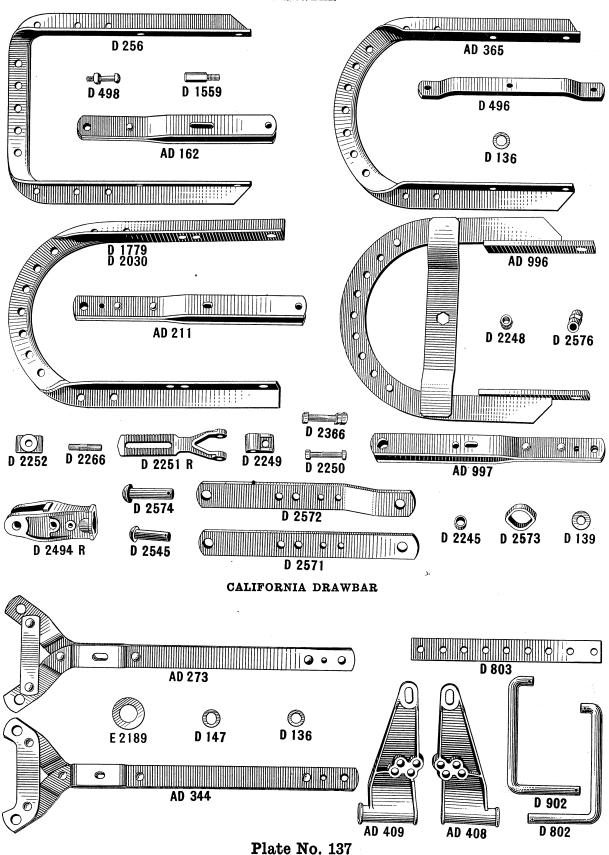


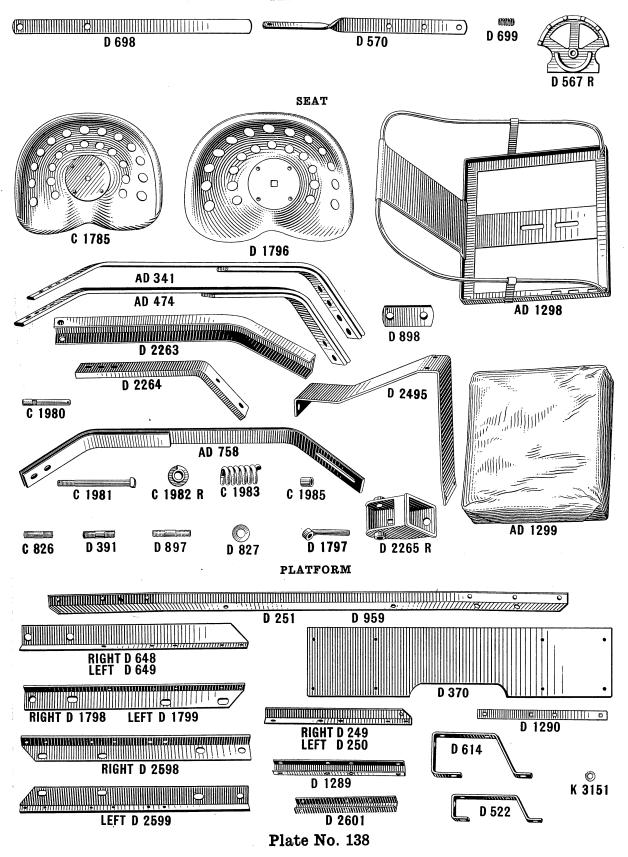
Plate No. 135

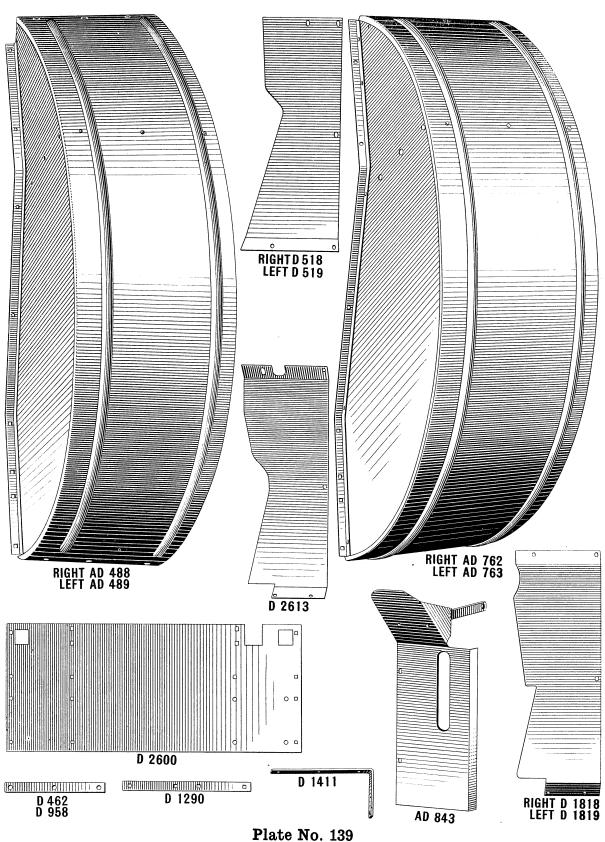
# REPAIR PARTS FOR MODELS'D AND DI TRACTORS STEERING PARTS





# REPAIR PARTS FOR MODELS D AND DI TRACTORS PLOW SHIFT





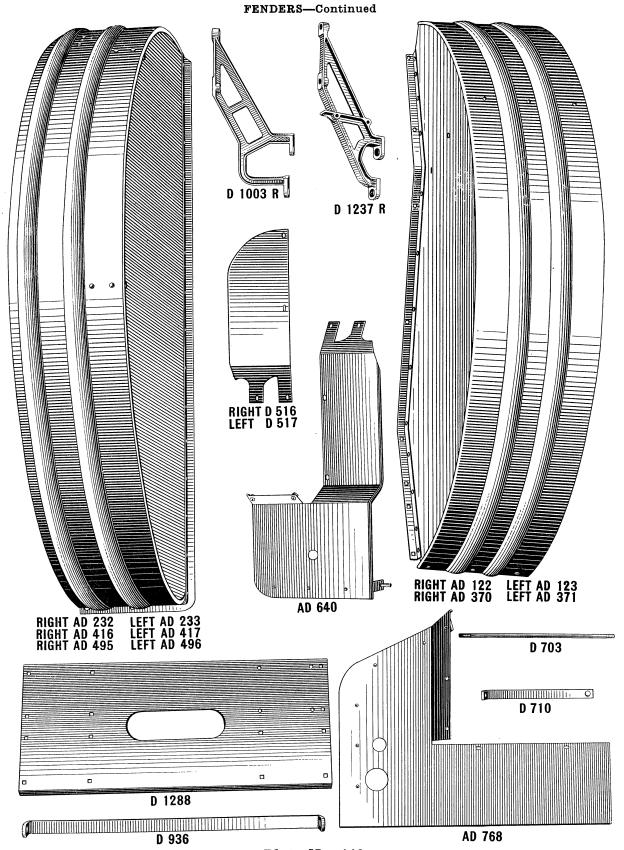


Plate No. 140

#### MAGNETO

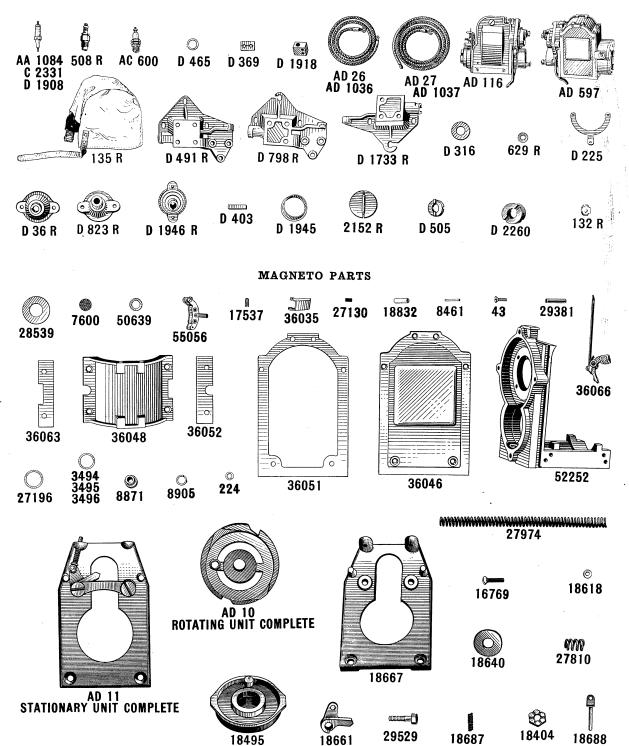


Plate No. 141

#### MAGNETO PARTS—Continued

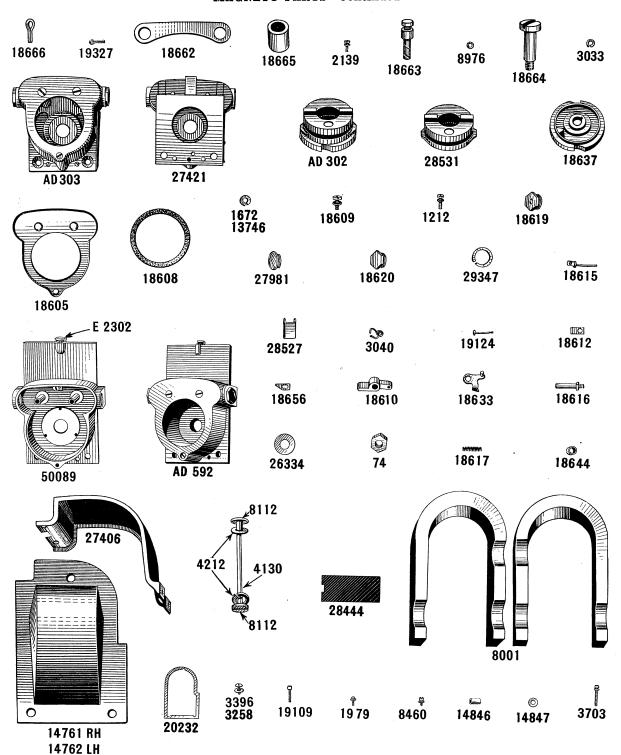


Plate No. 142

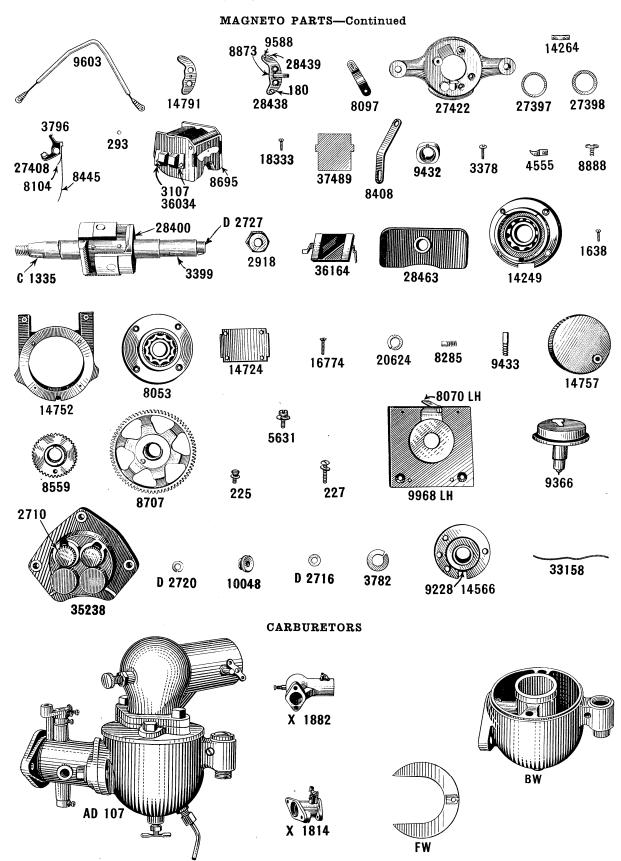


Plate No. 143

#### CARBURETORS—Continued




Plate No. 144

#### CARBURETORS—Continued 34 W 35 W mmm S 1121 65 W 52 W 39 W 45 W 49 W 37 W 40 W © 63 W SI-18 33 W P 348 58 W 60 W []iiii)≕⊃ 51 W 70 W 18-0 10 W 31 W 55 W 11 W S 1490 17 W 97 W AD 1330 C 2507 B 449 78 W AD 830 46 W B 450 X 2462 B 457 77 W 83 W **○** 73 W 90 W 94 W C 2501 91 W 75 W 69 W X 2460 63 W SI-18 Quuuu 121 W 57 W X 2458 65 W B 451 123 W 18-0 17 W X 2487 10 W 96 W C 2502 92 W 67 W C 2504 C 2500 321 R 76 W 81 W 70 W D 392 D 2530 C 2505

Plate No. 145

#### AIR CLEANER





Plate No. 146



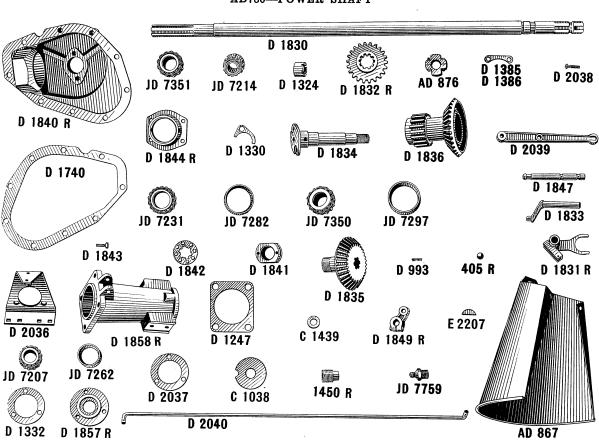


Plate No. 147

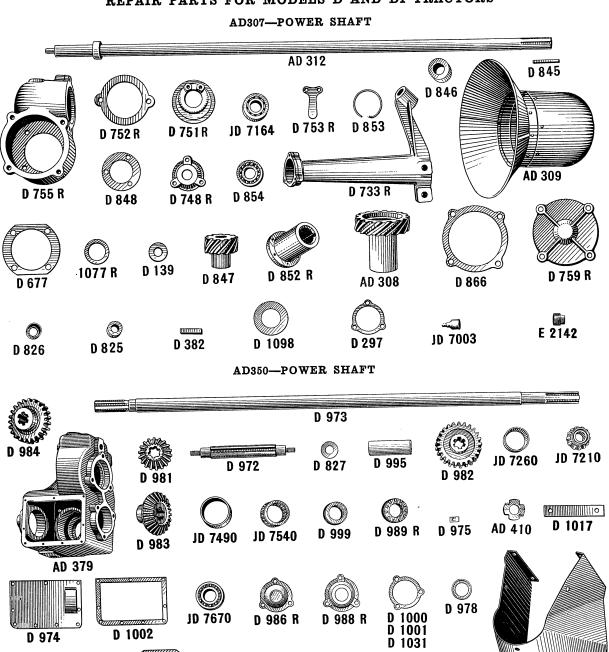


Plate No. 148

D 971

D 980 Ř

D 1668

D 991 R

D 1018

D 993 405 R

D 1595

O D 996

D 997

D 992

D 990 R

D 1663

D 1022

D 977

D 979 R

D 316

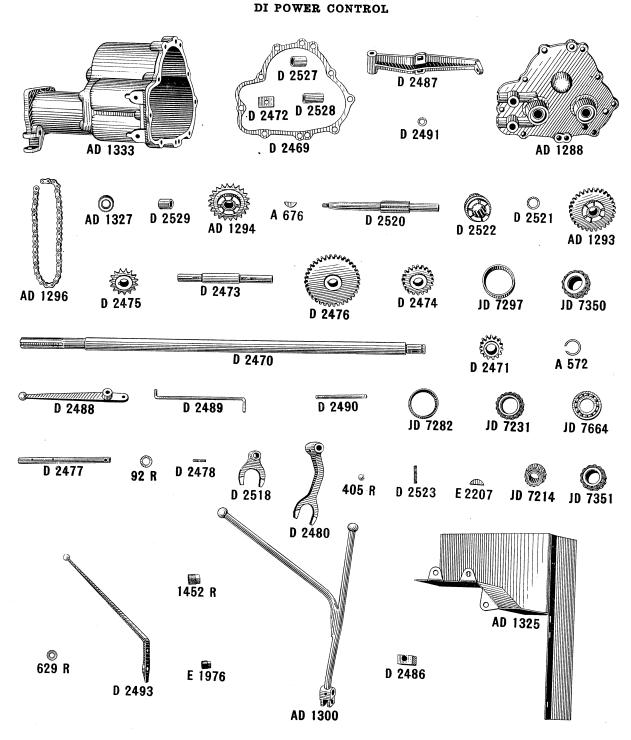
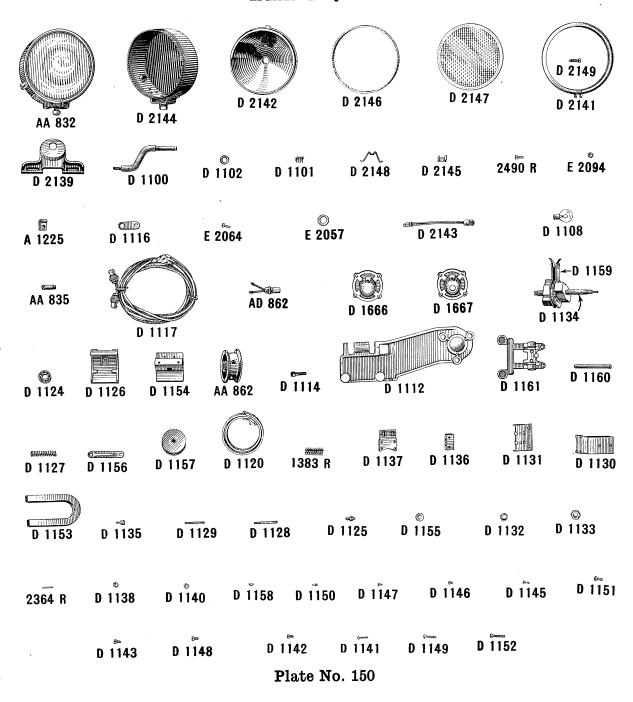


Plate No. 149

### LIGHTING EQUIPMENT




			\$. \$.	
			·	
•				
		·		
·				
	·			


# For E and EK Engines—1-1/2-, 3- and 6-H. P.

SUBJECT	Page	SUFJECT Page
(Battery) Engine Parts	331	Igniter
Battery Parts	331	Illustrations
Casting List	335	
Connecting Rod and Piston	327	Magneto330
Crankshaft	327	(Magneto) Engine Parts329
Cylinder	326	Magneto Parts
Cylinder Head	326	Mixer (Fuel)328
Exhaust Rod	327	Movable Timer
Friction Clutch Pulley	329	
Fuel System	<b>32</b> 8	Piston and Connecting Rod 327
Governor	327	Plain Pulley
· · · · · · · · · · · · · · · · · · ·	000	Stationary Timer
Hand Trucks—Engine		m TITE Floring Doube
Hardware List	333	Type EK Engine Parts332

•



Magneto Side of Type E 3-H. P. Engine



John Deere Type EK Engine

Part Number	H. P. Size	NAME AND DESCRIPTION	Pla No
AE29 AE85	1-1/2 1-1/2	CYLINDER  Cover, Crank Case, E60R, with Oil Guard  Cylinder, E103R, with Studs, Main Bearings, Caps and Bushings	1 1 5
AE86 AE171 AE218	3 1-1 2	Cylinder, E77R, with Studs, Main Bearings, Caps and Bushings. Cylinder, E7R, with Studs, Main Bearings, Caps and Bushings. Bearing, Main (2 Halves).	15
AE220 AE222	3 6	Bearing, Main (2 Halves)  Bearing, Main (2 Halves)	15
AE229 C524	1-1/2	Cover, Crank Case, E127R, with Oil Guard and Ventilator after Serial No. 326571	1,
58 68	6	Priming Cup. Sub-base. Cover, Crank Case.	16
E10R E53R E54R	1-1/2 1-1/2	Cap, Main Bearing Cap, Main Bearing Sub-base	14
279R 286R 292R	3 3	Cap, Main Bearing	15
E128 E1946	1-1/2 1-1/2	Sub-base. Spacer, Ventilator. After Serial No. 326571 Cover Ventilator. After Serial No. 336571	15
E1947 E2012 E2019	1-1/2	Ventilator Valve (Leather). After Serial No. 326571 Gasket, Oil Drain Gasket, Crank Case Cover	15 15
2020 2031	6 6	Shim, Main Bearing, Thin	16   18   18
2035 2037 2045	6 6 6	Snim, Main Bearing, Medium. Shim, Main Bearing, Thick. Stud, Cylinder Head, 3/4"x5-1/4"	1 1 1
2135 2136 2183	1-1/2 3	Gasket, Crank Case Bottom Gasket, Crank Case Bottom Gasket, Crank Case Cover	1
2187 2196	1-1/2 1-1/2	Shim, Main Bearing, Thick	14
22198 22220 22229	$\begin{array}{c c} 1-1/2 \\ 1-1/2-3-6 \\ 3 \end{array}$	Shim, Main Bearing, Medium Washer, Packing, Cover Cap Screw Stud, Cylinder Head, 5/8x4-5/8"	15
2230 2245 2247	3 3 3	Shim, Main Bearing, Thick. Shim, Main Bearing, Medium. Gasket, Crank Case Cover	18 18
2258 2270	1-1/2	Shim, Main Bearing, Thin Shim, Main Bearing, Thin Shim, Main Bearing, Thin Stud, Cylinder Head, 1/2''x3-1/8'' Stud, Cylinder Head, 1/2''x3-1/8''	$egin{bmatrix} 1 & 1 & 1 & 1 & 1 & 1 & 1 & 1 & 1 & 1 $
(2002 (200 <b>3</b> 29R	1-1/2 1-1/2 1-1/2-3	Washer, Crank Case Cover Screw	16
705R	6	Washer, Crank Case Cover Screw	18
E73 E89	3 1-1/2	Head, Cylinder, E78R, with Valves and Springs Head, Cylinder, E93R, with Valves and Springs	1 1 5
E159 15R 78R	$\begin{bmatrix} & & 6 \\ & 6 \end{bmatrix}$	Head, Cylinder, E15R, with Valves and Springs. Head only, Cylinder. Head only, Cylinder.	1:
93R 1973 1974	1-1/2 1-1/2 3	Valve. Intake and Exhaust	18   18   18
$1975 \\ 2021$	6 6	Valve, Intake and Exhaust Valve, Intake and Exhaust Gasket, Cylinder Head	1:
2221 2251 2006	1-1/2 3 1-1/2-3	Gasket, Cylinder Head Gasket, Cylinder Head Spring, Intake Valve	14
2007 2025 2073	1-1/2-3	Spring, Exhaust Valve	$\begin{vmatrix} 1 & 1 \\ 1 & 1 \end{vmatrix}$
$2136 \\ 3146$	6 6	Spring, Cushion, Intake Valve Spring, Intake Valve Spring, Exhaust Valve	18 18 18
3147 3148	6 6	Retainer, Exhaust Valve Spring Pin, Exhaust Valve Spring	18 18

Part Number	H. P. Size	NAME AND DESCRIPTION	PI N
		CRANKSHAFT	
E18	1-1/2	Crankshaft with Gear	1
.E60	3	Crankshaft with Gear	
E150	6	Crankshaft with Gear	
2049	6	Gear, Crankshaft	1
2168	1-1/2	Gear, Crankshaft	
$\frac{2207}{2228}$	1-1/2-3-6	Key, Crankshaft GearGear, Crankshaft	
4446	9	Gear, Grankshart	1
		PISTON AND CONNECTING ROD	
$\Xi 40$	1-1/2	Connecting Rod, E49R, with Bearings	
$\mathbb{E}75$	3	Connecting Rod, E50R, with Bearings	
E155	6	Connecting Rod, E3R, with Bearings	
E217	1-1/2	Bearing, Connecting Rod (2 Halves)	
5219 $5221$	6	Bearing, Connecting Rod (2 Halves)	
34	6	Set Screw, Piston Pin, 1/2"x2-1/4", Dog Point	
R	6	Piston	
0R	1-1/2	Piston	
1R	3	Piston.	
24R	1-1/2	Piston, 1/16" Oversize.	
25R	3	Piston, 1/16" Oversize	
26R	6	Piston, 1/16" Oversize.	
954	1-1/2	Ring, Piston, 1/16" Oversize	
955	3	Ring, Piston, 1/16" Oversize	
956	6	Ring, Piston, 1/16" Oversize	
$011 \\ 032$	6	Bushing, Piston Pin	
034 036	6	Shim, Connecting Rod, Medium	
038	6	Shim, Connecting Rod, Thick	
075	1-1/2	Bushing, Piston Pin.	
076	3	Bushing, Piston Pin	
169	1-1/2	Pin, Piston	
197	1-1/2	Shim, Connecting Rod, Thick	
199	1-1/2	Shim, Connecting Rod, Medium	
231	3	Shim, Connecting Rod, Thick	
246	3	Shim, Connecting Rod, Medium	
$259 \\ 271$	1-1/2	Shim, Connecting Rod, Thin	
271 879R	1-1/2	Ring, Piston, 3-1/2"x1/4"	
881R	3	Ring, Piston, 4-1/2"x5/16"	
383R	6	Ring, Piston, 6"x5/16"	
2024	3-6	Pin, Piston Pin Bushing used on 3-H. P. to Serial No. 240087	
2117	3	Pin, Piston	.
2185	6	Pin, Piston	.
		ENTIATION DOD	
7R	c	EXHAUST ROD Lever. Exhaust	
1R	3	Lever, Exhaust.	
06R	1-1/2	Lever, Exhaust	
023	6	Spring, Exhaust Lever	.
046	l ő	Pin, Exhaust Lever Pivot	
048	6	Pin, Exhaust Lever to Rod	.
051	6	Rod, Exhaust	
165	1-1/2	Rod, Exhaust	-
205	1-1/2-3	Pin, Exhaust Lever to Rod	.
224	3	Rod, Exhaust	
292	1-1/2-3	Spring, Exhaust Lever	
$\frac{293}{302}$	$\begin{array}{ c c c c c c c c c c c c c c c c c c c$	Oiler Cup	
2010	1-1/2-3-6	Screw, Exhaust Lever Adjusting.	
1142	6	Screw, Exhaust Lever Adjusting.	
	1	,	
F94	1 1/9	GOVERNOR Lever, Hookup, E66R, with Plate	
E24 E66	1-1/2	Lever, Hookup, E85R, with Plate	1
100 E162	6	Lever, Hookup, E20R, with Plate	
E232	1-1/2	Plunger, Governor with Oil Slinger (after Serial No. 326571)	.
169	1-1/2 $-3-6$	Welsh Plug, Top of Hook-up Lever Shaft, 1-1/2- and 3-H. P. after Seria	1
-	,- 0 0	No. 265811	.
$^{3}$ R	6	Gear, Cam Shaft	- 1

Part Number	H. P. Size	NAME AND DESCRIPTION	P
9R		GOVERNOR—Continued	
18R	6	Shaft, Cam	:
19R	6	Shaft, Governor.	
56R	1-1/2-3	Cover, Governor	
61R	$\frac{1-1/2}{1-1/2}$	Shaft, Governor Cover, Governor	
62R	1-1/2	Gear, Cam Shaft	
30R	3	Gear, Cam Shaft	İ
34R	3	Cover, Governor	
102R	1-1/2-3	Shart, Cam	1
109R	1-1/2-3-6	Weight, Governor	1
33R	1-1/2	weight, Governor (after Serial No. 326571)	1
979	6	Key, Cam Shait Gear (after Serial No. 265316)	1
2018	6	Gasket, Governor Cover	1
2024 $2042$	6	Plunger, Governor	1
2042	6 6	Shaft, Hookup Lever, 7/16"x9-1/8".	1
044	6	Bushing, Cam Shaft.	
047	6	Bushing, Governor Shaft.	
055	6	Shaft, Cam Follower	
128	1-1/2-3	Follower, Cam Gasket, Hookup Lever Shaft Hole (prior to Serial No. 265812)	
171	1-1/2	Shaft, Hookup Lever, 7/16"x6-7/16".	
175	1-1/2-3-6	Screw, Hookup Lever Adjusting.	
176	1-1/2-3-6	Screw, Speed Change	
184	1-1/2	Gasket, Governor Cover. Washer, Governor Thrust, 1-7/16" O. D.x25/32" I. D.	
189	1-1/2-3-6	Washer, Governor Thrust, 1-7/16" O. D.x25/32" I. D.	
203	1-1/2-3	Dusning, Governor and Cam Shaft	1
206	1-1/2-3	Flunger, Governor	1
207	1-1/2-3-6	Key, Cam Shaft Gear (used on 6-H. P. prior to Serial No. 265317)	ı
220	1-1/2-3-6	Washer, Packing, Speed Change Nut.	
223	3	Shait, Hookup Lever, $7/16''x7-7/16''$	
$225 \\ 248$	3 3	Shait, Cam Follower	1
$\frac{240}{260}$	1-1/2-3	Gasket, Governor Cover	1
262	1-1/2-3	Follower, Cam.	
266	1-1/2-3-6	Shaft, Cam Follower.	
272	3	Nut, Speed Change. Spring, Cam Follower Spacer.	
295	1-1/2-3-6	Spring, Governor Plunger	
296	1-1/2-3-6	Spring, Speed Change.	:
2342	1-1/2-3-6	Plate, Hookiin Lever	
80R	1-1/2-3-6	Nut, Hex. Jam, Governor, 3/4" U. S. S., L. H. Thread	:
E35	1-1/2-3	Welve Needle MIXER	
2160	6	Valve, Needle	
2R	$\ddot{6}$	Body, Mixer	
9R	3 ~	Body, Mixer	3
029	6	Seat, Needle Valve	:
160	1-1/2-3	Seat. Needle Valve	:
250	3	Lasket, Mixer to Cylinder Head	1
269	1 - 1/2 - 3	Air Snutter	:
396	1-1/2-3-6	Spring, Air Snutter	:
452	6	Air Shutter	:
480	1-1/2-3-6	Spring, Needle Valve	
R	6	Gasket, Mixer to Cylinder Head	
1.0	1 1 /0	FUEL SYSTEM	
16	$\frac{1-1}{2}$	Top, Fuel Tank, with Oil Pan	
17 58	1-1/2	Tank, Fuel, with Drain and Plug	
58 <b>59</b>	3	1 100, Fuel Tank, with Oil Pan	
$\begin{array}{c} 59 \\ 102 \end{array}$	3 3	Tank, Fuel, with Drain and Plug	
105	1-1/2	Fuel Line, Complete	-
120	$\frac{1-1}{2}$ $\frac{1-1}{2}$ $\frac{2}{3}$ $\frac{3}{6}$	Fuel Line, Complete Check Valve Body with Strainer	
149	6	Top, Fuel Tank with Oil Pan	]
167	$\overset{\mathtt{o}}{6}$	Fuel Line, Complete	]
169	$\ddot{6}$	Tank, Fuel, with Drain	]
230	1-1/2	Top Fuel Tank, with Oil Pan (after Serial No. 326571)	1
7R	1 - 1/2 - 3 - 6	Plug. Filler. Wing. 3/4" Pine Thread	1
976	1 - 1/2 - 3 - 6	Plug, Fuel Tank Drain, $3/8''$	

Part Number	H. P. Size	NAME AND DESCRIPTION	Pla N
		FUEL SYSTEM—Continued	
2056	1-1/2-3-6	Flange, Fuel Drain (1-1/2-H. P., after Serial No. 250422, 3-H. P. after	1
2157	1-1/2-3-6	No. 252843)	1
158	1-1/2-3-6 1-1/2-3-6	Gland, Solder Bushing, 1/4"	$\begin{vmatrix} 1\\1 \end{vmatrix}$
252 257	1-1/2-3-6	Flange. Fuel Drain (1-1/2-H. P. prior to Serial No. 250423, 3-H. P. prior	
304	1-1/2-3-6	to No. 252844)	1 1
457	1-1/2-3-6	Nut, Compression, Fuel Line Cylinder Bushing	1
		(MAGNETO) ENGINE PARTS	
230 269	1-1/2	Flywheel, E47R, with Crank	]
270	1-1/2-3	Muffler	-
E80 E13 <b>9</b>	1-1/2-3	Crankshaft Extension	
E164	6	Flywheel, E1R, with Crank Flywheel, Pulley Side.	
l1R l6R	1-1/2	Flywheel Pulley Side	
5R	1-1/2	Spacer, Flywheel Spacer, Flywheel	
3R 11R	3	Flywheel Pulley Side	
$^{0014 m R}_{0028}$	6	Crankshaft Extension.	
2071	1-1/2-3-6	Set Screw, Headless, Crank to Flywheel, 1/4"x1-15/16"	
125 $127$	$\begin{array}{ c c c c c c c c c c c c c c c c c c c$	Funnel Key, Flywheel, 3/8"x2-3/8" (Long) Skid	
2144	1-1/2	SkidSkid	
$2145 \\ 2299$	$\begin{array}{c c} & 3 \\ 1-1/2-3-6 \end{array}$	Crank Starting 1/4" Holo	
2301 2191	1-1/2-3	Set Screw, Headless, Crank to Flywheel, 5/16"x1-3/4"  Key, Flywheel	
		PLAIN PULLEY	
E4	1-1/2-3	Pulley E100R, 6"x5" Face, with Bolts	
E5 E6	$\begin{array}{c c} 1-1/2-3 \\ 1-1/2-3 \end{array}$	Pulley, E98R, 8"x5" Face, with Bolts	
E7	1-1/2-3	Pulley E2134 4-3/4"x4" Face, with Bolts	.
E106 E107	$\begin{array}{ c c c c c c c c c c c c c c c c c c c$	Pulley, E36R, 12"x5" Face, with Bolts	.
E108	1-1/2-3	Pulley, E38R, 16"x5" Face, with Bolts	.
E141 K455	6 6	Pulley, K249R, 20"x8", with Set Screw. Pulley, K291R, 16"x8", with Set Screw. Pulley, K291R, 16"x8", with Set Screw.	
K488	1 1 /9	Pulley, K291R, 16"x8", with Set Screw	
$2153 \\ 2190$	1-1/2	Key, Belt Pulley	
		FRICTION CLUTCH PULLEY	
E142	6	Pulley, Friction Clutch, Complete, 12"x8"	
E143 K152	6	Pulley Friction Clutch Complete 20"x8"	.
136 186	6 6	Washer on Operating Shaft.  Pin, Operating Shaft, 1/4" Rd. x1/2"	
100 114R	6	Rim Pulley 12x8"	
$276\mathrm{R} \ 278\mathrm{R}$	6 6	Finger, Clutch Guard	
$280\mathrm{R}$	6	Adjusting Nut	.
$285\mathrm{R} \ 286\mathrm{R}$	6	Rim, Pulley, 16"x8". Rim, Pulley, 20"x8".	٠.
$295\mathrm{R}$	6	Sleeve Hand Wheel	.
297R 299R	6 6	Collar	:
2037	6	Collar Grease Cup, No.0x1/4" Key, Belt Pulley, 5/8"x1/2"x3-3/8"	
$2190 \\ 2852$	6	Pin, Clutch Finger	
2853	6 6	Shaft, Clutch Operating	
$2855 \\ 2856$	6	Pin, Clutch Finger Shaft, Clutch Operating Key, Collar to Pulley, 1/2"x1/2"x13/16" Set Screw, Headless, 1/4"x1/2"	
2858	6	Disk, Clutch	

Part Number	H. P. Size	NAME AND DESCRIPTION	Pla No
•		HAND TRUCK FOR ENGINES	
AE82 AE83 AG54 AG55 D147 E42R E48R E44R E45R E2007 E2131 E2133 K3054 M37 1716R	$ \begin{array}{c} 1\text{-}1/2\text{-}3 \\ 1\text{-}1/2\text{-}3 \\ 6 \\ 6 \\ 6 \\ 1\text{-}1/2\text{-}3 \\ 1\text{-}1/2\text{-}3 \\ 1\text{-}1/2\text{-}3 \\ 1\text{-}1/2\text{-}3 \\ 1\text{-}1/2\text{-}3 \\ 1\text{-}1/2\text{-}3 \\ 6 \\ 6 \\ 6 \\ 6 \end{array} $	Front Axle, Complete with E45R Turntable Rear Axle, Complete with E43R Rear Bolster Bolster Rear Axle Front Axle Washer, on Axles Bolster, Front Bolster, Rear Wheel Turntable Plate, Bolster Handle Brace, Rear Axle Tongue Wheel Washer, on King Pin	1: 1: 1: 1: 1: 1: 1: 1: 1: 1: 1: 1: 1: 1
4 F10.0	11/22	MAGNETO	16
AE36 C1197 E16R E76R E88R E2185 E2213 E2218 E2223	$ \begin{array}{c cccc}  & 1-1/2-3-6 \\  & 1-1/2 & 6 \\  & 1-1/2 & 3 \\  & 1-1/2-3-6 \\  & 1-1/2 & 3-6 \\  & 1-1/2-3-6 & 3-6 \\  & 3-6 & 3-6 \\ \end{array} $	Magneto only. Felt, Magneto Oil Seal (after Serial No. 326571) Gear, Magneto Drive. Gear, Magneto Drive. Gear, Magneto Drive. Gasket, Magneto Cover Plate. Cable, Magneto Plate, Magneto Cover. Cable, Magneto	15 15 15 15 15
E2302	1-1/2-3-6	Oilor Cup MAGNETO PARTS	
1493R HCT HKZ HLS HLW HMT HSF KHM NYH D2706 PGG PGP PGR	1-1/2-3-6 1-1/2-3-6 1-1/2-3-6 1-1/2-3-6 1-1/2-3-6 1-1/2-3-6 1-1/2-3-6 1-1/2-3-6 1-1/2-3-6 1-1/2-3-6 1-1/2-3-6 1-1/2-3-6 1-1/2-3-6 1-1/2-3-6	Oiler Cup. Nut, Drive Shaft, 3/8" U. S. S. Frame. Key, Drive Shaft. Nut, Binding Post (Brass) 10/32" Frame End. Strap, Magnet. Armature, Complete. Washer, Armature Thrust. Magnet. Screw, Frame End, 10/32"x1/2" Screw, Frame End, 10/32"x1/4" Collector Brush with Spring Ground Brush with Spring Binding Post and Brush Holder with HLS.	15 15 15 15 15 15 15
AE25	1 1/9 9 6	IGNITER	
A E38 A E38 A E134 E4R E99R E2057 E2163 E2227 E2284 E2263 E2268 E2274 E2275 E2275 E2276 E2276 E2276 E2276 E2276 E2278 E2282 E2294 E2298 E2318	$\begin{array}{c} 1\text{-}1/2\text{-}3\text{-}6 \\ 1\text{-}1/2\text{-}3\text{-}6 \\ 1\text{-}1/2\text{-}3\text{-}6 \\ 1\text{-}1/2\text{-}3\text{-}6 \\ 1\text{-}1/2\text{-}3\text{-}6 \\ 1\text{-}1/2\text{-}3\text{-}6 \\ 1\text{-}1/2\text{-}3\text{-}6 \\ 1\text{-}1/2\text{-}3\text{-}6 \\ 1\text{-}1/2\text{-}3\text{-}6 \\ 1\text{-}1/2\text{-}3\text{-}6 \\ 1\text{-}1/2\text{-}3\text{-}6 \\ 1\text{-}1/2\text{-}3\text{-}6 \\ 1\text{-}1/2\text{-}3\text{-}6 \\ 1\text{-}1/2\text{-}3\text{-}6 \\ 1\text{-}1/2\text{-}3\text{-}6 \\ 1\text{-}1/2\text{-}3\text{-}6 \\ 1\text{-}1/2\text{-}3\text{-}6 \\ 1\text{-}1/2\text{-}3\text{-}6 \\ 1\text{-}1/2\text{-}3\text{-}6 \\ 1\text{-}1/2\text{-}3\text{-}6 \\ 1\text{-}1/2\text{-}3\text{-}6 \\ 1\text{-}1/2\text{-}3\text{-}6 \\ 1\text{-}1/2\text{-}3\text{-}6 \\ 1\text{-}1/2\text{-}3\text{-}6 \\ 1\text{-}1/2\text{-}3\text{-}6 \\ 1\text{-}1/2\text{-}3\text{-}6 \\ 1\text{-}1/2\text{-}3\text{-}6 \\ 1\text{-}1/2\text{-}3\text{-}6 \\ 1\text{-}1/2\text{-}3\text{-}6 \\ 1\text{-}1/2\text{-}3\text{-}6 \\ 1\text{-}1/2\text{-}3\text{-}6 \\ 1\text{-}1/2\text{-}3\text{-}6 \\ 1\text{-}1/2\text{-}3\text{-}6 \\ 1\text{-}1/2\text{-}3\text{-}6 \\ 1\text{-}1/2\text{-}3\text{-}6 \\ 1\text{-}1/2\text{-}3\text{-}6 \\ 1\text{-}1/2\text{-}3\text{-}6 \\ 1\text{-}1/2\text{-}3\text{-}6 \\ 1\text{-}1/2\text{-}3\text{-}6 \\ 1\text{-}1/2\text{-}3\text{-}6 \\ 1\text{-}1/2\text{-}3\text{-}6 \\ 1\text{-}1/2\text{-}3\text{-}6 \\ 1\text{-}1/2\text{-}3\text{-}6 \\ 1\text{-}1/2\text{-}3\text{-}6 \\ 1\text{-}1/2\text{-}3\text{-}6 \\ 1\text{-}1/2\text{-}3\text{-}6 \\ 1\text{-}1/2\text{-}3\text{-}6 \\ 1\text{-}1/2\text{-}3\text{-}6 \\ 1\text{-}1/2\text{-}3\text{-}6 \\ 1\text{-}1/2\text{-}3\text{-}6 \\ 1\text{-}1/2\text{-}3\text{-}6 \\ 1\text{-}1/2\text{-}3\text{-}6 \\ 1\text{-}1/2\text{-}3\text{-}6 \\ 1\text{-}1/2\text{-}3\text{-}6 \\ 1\text{-}1/2\text{-}3\text{-}6 \\ 1\text{-}1/2\text{-}3\text{-}6 \\ 1\text{-}1/2\text{-}3\text{-}6 \\ 1\text{-}1/2\text{-}3\text{-}6 \\ 1\text{-}1/2\text{-}3\text{-}6 \\ 1\text{-}1/2\text{-}3\text{-}6 \\ 1\text{-}1/2\text{-}3\text{-}6 \\ 1\text{-}1/2\text{-}3\text{-}6 \\ 1\text{-}1/2\text{-}3\text{-}6 \\ 1\text{-}1/2\text{-}3\text{-}6 \\ 1\text{-}1/2\text{-}3\text{-}6 \\ 1\text{-}1/2\text{-}3\text{-}6 \\ 1\text{-}1/2\text{-}3\text{-}6 \\ 1\text{-}1/2\text{-}3\text{-}6 \\ 1\text{-}1/2\text{-}3\text{-}6 \\ 1\text{-}1/2\text{-}3\text{-}6 \\ 1\text{-}1/2\text{-}3\text{-}6 \\ 1\text{-}1/2\text{-}3\text{-}6 \\ 1\text{-}1/2\text{-}3\text{-}6 \\ 1\text{-}1/2\text{-}3\text{-}6 \\ 1\text{-}1/2\text{-}3\text{-}6 \\ 1\text{-}1/2\text{-}3\text{-}6 \\ 1\text{-}1/2\text{-}3\text{-}6 \\ 1\text{-}1/2\text{-}3\text{-}6 \\ 1\text{-}1/2\text{-}3\text{-}6 \\ 1\text{-}1/2\text{-}3\text{-}6 \\ 1\text{-}1/2\text{-}3\text{-}6 \\ 1\text{-}1/2\text{-}3\text{-}6 \\ 1\text{-}1/2\text{-}3\text{-}6 \\ 1\text{-}1/2\text{-}3\text{-}6 \\ 1\text{-}1/2\text{-}3\text{-}6 \\ 1\text{-}1/2\text{-}3\text{-}6 \\ 1\text{-}1/2\text{-}3\text{-}6 \\ 1\text{-}1/2\text{-}3\text{-}6 \\ 1\text{-}1/2\text{-}3\text{-}6 \\ 1\text{-}1/2\text{-}3\text{-}6 \\ 1\text{-}1/2\text{-}3\text{-}6 \\ 1\text{-}1/2\text{-}3\text{-}6 \\ 1\text{-}1/2\text{-}3\text{-}6 \\ 1\text{-}1/2\text{-}3\text{-}6 \\ 1\text{-}1/2\text{-}3\text{-}6 \\ 1\text{-}1/2\text{-}3\text{-}6 \\ 1\text{-}1/2\text{-}3\text{-}6 \\ 1\text$	Igniter, Complete. Electrode, Movable, with Point. Electrode, Stationary, with Point and Nuts Body, Igniter, E108R, with Pin Bracket, Igniter Trip. Bracket, Igniter Trip. Washer, on Stationary Electrode, 1/2" O. D. x9/32" I. D. Pin, Igniter Torsion Spring, 3/16"x1/2" Hammer, Igniter Gasket, Igniter. Point, Igniter Spark Igniter Trip. Spring, Igniter Trip Finger Anvil, Igniter Pin, Igniter Anvil Spring, Igniter Main Pin, Igniter Trip Finger Spring, Igniter Torsion Pin, Igniter Torsion Pin, Igniter Torsion Pin, Igniter Torsion Pin, Igniter Torsion Spring, 1/8"x1/2" Mica Washers, Igniter (Set) Terminal, Magneto Cable	156 156 156 156 156 156 156 156 156 156

Part Number	H. P. Size	NAME AND DESCRIPTION	Plat No.
		BATTERY PARTS	
AE109 AE111 AE114 E2068 E2097 E2100 E2101 E2102 E2103 E2104 E2105 E2106 E2118 E2119 E2119 K2318 K2330 K2807 K2807 K2807	$ \begin{array}{c} 1\text{-}1/2\text{-}3 \\ 1\text{-}1/2\text{-}3 \\ 1\text{-}1/2\text{-}3 \\ 1\text{-}1/2\text{-}3 \\ 1\text{-}1/2\text{-}3 \\ 1\text{-}1/2\text{-}3 \\ 1\text{-}1/2\text{-}3 \\ 1\text{-}1/2\text{-}3 \\ 1\text{-}1/2\text{-}3 \\ 1\text{-}1/2\text{-}3 \\ 1\text{-}1/2\text{-}3 \\ 1\text{-}1/2\text{-}3 \\ 1\text{-}1/2\text{-}3 \\ 1\text{-}1/2\text{-}3 \\ 1\text{-}1/2\text{-}3 \\ 1\text{-}1/2\text{-}3 \\ 1\text{-}1/2\text{-}3 \\ 1\text{-}1/2\text{-}3 \\ 1\text{-}1/2\text{-}3 \\ 1\text{-}1/2\text{-}3 \\ 1\text{-}1/2\text{-}3 \\ 1\text{-}1/2\text{-}3 \\ 1\text{-}1/2\text{-}3 \\ 1\text{-}1/2\text{-}3 \\ 1\text{-}1/2\text{-}3 \\ 1\text{-}1/2\text{-}3 \\ 1\text{-}1/2\text{-}3 \\ 1\text{-}1/2\text{-}3 \\ 1\text{-}1/2\text{-}3 \\ 1\text{-}1/2\text{-}3 \\ 1\text{-}1/2\text{-}3 \\ 1\text{-}1/2\text{-}3 \\ 1\text{-}1/2\text{-}3 \\ 1\text{-}1/2\text{-}3 \\ 1\text{-}1/2\text{-}3 \\ 1\text{-}1/2\text{-}3 \\ 1\text{-}1/2\text{-}3 \\ 1\text{-}1/2\text{-}3 \\ 1\text{-}1/2\text{-}3 \\ 1\text{-}1/2\text{-}3 \\ 1\text{-}1/2\text{-}3 \\ 1\text{-}1/2\text{-}3 \\ 1\text{-}1/2\text{-}3 \\ 1\text{-}1/2\text{-}3 \\ 1\text{-}1/2\text{-}3 \\ 1\text{-}1/2\text{-}3 \\ 1\text{-}1/2\text{-}3 \\ 1\text{-}1/2\text{-}3 \\ 1\text{-}1/2\text{-}3 \\ 1\text{-}1/2\text{-}3 \\ 1\text{-}1/2\text{-}3 \\ 1\text{-}1/2\text{-}3 \\ 1\text{-}1/2\text{-}3 \\ 1\text{-}1/2\text{-}3 \\ 1\text{-}1/2\text{-}3 \\ 1\text{-}1/2\text{-}3 \\ 1\text{-}1/2\text{-}3 \\ 1\text{-}1/2\text{-}3 \\ 1\text{-}1/2\text{-}3 \\ 1\text{-}1/2\text{-}3 \\ 1\text{-}1/2\text{-}3 \\ 1\text{-}1/2\text{-}3 \\ 1\text{-}1/2\text{-}3 \\ 1\text{-}1/2\text{-}3 \\ 1\text{-}1/2\text{-}3 \\ 1\text{-}1/2\text{-}3 \\ 1\text{-}1/2\text{-}3 \\ 1\text{-}1/2\text{-}3 \\ 1\text{-}1/2\text{-}3 \\ 1\text{-}1/2\text{-}3 \\ 1\text{-}1/2\text{-}3 \\ 1\text{-}1/2\text{-}3 \\ 1\text{-}1/2\text{-}3 \\ 1\text{-}1/2\text{-}3 \\ 1\text{-}1/2\text{-}3 \\ 1\text{-}1/2\text{-}3 \\ 1\text{-}1/2\text{-}3 \\ 1\text{-}1/2\text{-}3 \\ 1\text{-}1/2\text{-}3 \\ 1\text{-}1/2\text{-}3 \\ 1\text{-}1/2\text{-}3 \\ 1\text{-}1/2\text{-}3 \\ 1\text{-}1/2\text{-}3 \\ 1\text{-}1/2\text{-}3 \\ 1\text{-}1/2\text{-}3 \\ 1\text{-}1/2\text{-}3 \\ 1\text{-}1/2\text{-}3 \\ 1\text{-}1/2\text{-}3 \\ 1\text{-}1/2\text{-}3 \\ 1\text{-}1/2\text{-}3 \\ 1\text{-}1/2\text{-}3 \\ 1\text{-}1/2\text{-}3 \\ 1\text{-}1/2\text{-}3 \\ 1\text{-}1/2\text{-}3 \\ 1\text{-}1/2\text{-}3 \\ 1\text{-}1/2\text{-}3 \\ 1\text{-}1/2\text{-}3 \\ 1\text{-}1/2\text{-}3 \\ 1\text{-}1/2\text{-}3 \\ 1\text{-}1/2\text{-}3 \\ 1\text{-}1/2\text{-}3 \\ 1\text{-}1/2\text{-}3 \\ 1\text{-}1/2\text{-}3 \\ 1\text{-}1/2\text{-}3 \\ 1\text{-}1/2\text{-}3 \\ 1\text{-}1/2\text{-}3 \\ 1\text{-}1/2\text{-}3 \\ 1\text{-}1/2\text{-}3 \\ 1\text{-}1/2\text{-}3 \\ 1\text{-}1/2\text{-}3 \\ 1\text{-}1/2\text{-}3 \\ 1\text{-}1/2\text{-}3 \\ 1\text{-}1/2\text{-}3 \\ 1\text{-}1/2\text{-}3 \\ 1\text{-}1/2\text{-}3 \\ 1\text{-}1/2\text{-}3 \\ 1\text{-}1/2\text{-}3 \\ 1\text{-}1/2\text{-}3 \\ 1\text{-}1/2\text{-}3 \\ 1\text{-}1/2\text{-}3 \\ 1\text{-}1/2\text{-}3 \\ 1\text{-}1/2\text{-}3 \\ 1\text{-}1/2\text{-}3 \\ 1\text{-}1/2\text{-}3 \\ 1\text{-}1/2\text{-}3 \\ 1\text{-}1/2\text{-}3 \\ 1\text{-}1/2\text{-}3 \\ 1\text{-}1$	Battery Spacer Battery Box. Coil Box, with Contact Clips. Washer, Coil Box Insulator, Spark Plug Cable. Coil. Cable, Spark Plug Wire, Coil to Battery. Wire, Switch to Timer Wire, Coil to Ground Connection Insulator for Switch. Side Insulator for Battery. Bottom Insulator for Battery. Bottom Strip (Wood) Battery Box Support, Battery Box Cover, Battery Box Terminal, Ground Connection Switch. Wire, Battery to Switch Battery, Connectors. Washer, Ground Connection	15
10010	1-1/2 0	STATIONARY TIMER	
AE115 AE118 E2107 E2108 E2109 K2316 1708R	$\begin{array}{c} 1\text{-}1/2 \\ 3 \\ 1\text{-}1/2\text{-}3 \\ 1\text{-}1/2\text{-}3 \\ 1\text{-}1/2\text{-}3 \\ 1\text{-}1/2\text{-}3 \\ 1\text{-}1/2\text{-}3 \\ 1\text{-}1/2\text{-}3 \end{array}$	Stationary Timer Bracket, E32R, Complete Stationary Timer Bracket, E30R, Complete Timer Point Timer Stud Cap Timer Stud Mica Washers (Set) Washer, under Timer Nut	. 1. 1. 1. 1. 1.
		MOVABLE TIMER	
AE116 E2107	1-1/2-3 1-1/2-3	Movable Timer Bracket, E35R, Complete	. 1
		(BATTERY) ENGINE PARTS	
AE117 E29R E31R E34R E2098 E2227 508R	1-1/2 3 1-1/2-3 1-1/2-3 1-1/2-3 1-1/2-3	Cover, Crank Case, E33R, with Oil Guard. Cover, Crank Case. Plate, Spark Plug. Shaft, Cam. Safety Nipple, Spark Plug. Gasket, Spark Plug Plate. Spark Plug.	. 1 . 1 . 1 . 1

## REPAIRS FOR MODEL EK ENGINES

Type EK Engine parts other than those listed below are same as used for Type E Engine.

Part Number	H. P. Size	NAME AND DESCRIPTION	Pla
AE186	1-1/2	Soot Air Volve F117D -: 41 Div	
AE187	1-1/2-3-6	Seat, Air Valve, E117R with Pin.	15
AE188	1-1/2	Lever, Throttle, E23R with Pin.	$  1 \rangle$
AE193	1-1/2	I Head. Cyllider, Fizzk with valves and Shringe	1 1
	,	Seat, Air valve, Ellak with Pin	1 1
E198	6	Beat, Air vaive, E119K with Pin	1 1
221R	3	Dracket, Control Shart	1 1
22R	1-1/2	ilead, only, Cylinder	1 1
24R	1-1/2-3	Lever, Control	l i
25R	1-1/2-3-6	Lever, Governor.	1
116R	6	Bracket, Control Shaft	1
120R	1-1/2	Body Carburator	1
121R	3	Body, Carburetor	1
122R	6	Body, Carburetor	1
123R	6	Body, Carburetor	1
1982		Lever, Control	1 1
1983	1-1/2	Spacer, Control Snart	1 1
	1-1/2	Shart, Control	1 1
1984	1-1/2-3-6	Dowl, Carpuretor	1 1
1985	1-1/2-3-6	Gasket, Drain valve	1 1
1986	1-1/2	Gasket, body to Cylinder Head	1 1
1987	1-1/2-3-6	Spring, Throttle Stem.	1
1988	6	Spring, Air Valve	1
1989	1-1/2-3	Spring Air Valva	1
1991	1-1/2-3-6	Spring, Air Valve	1
1992	1-1/2-3-6	Drain Plug with Handle	1
1993	1-1/2-3-6	Drain Valve	1
1994	1-1/2-3-6	Staple, Throttle Valve	1
1995		Body, Solder Busning	1 1
1995 1996	6	valve, infolle	1
	3	valve, infolde	1
1997	1-1/2	valve, infollie	l ī
1998	6	All valve	Î
1999	3	Air Valve	i
2000	1-1/2	Air Valve	1
2001	· 6 •	Shaft, Control	
2002	3	Shaft, Control	1
2003	6	Shaft, Control.	1
2004	1-1/2-3	Stem, Throttle	1
2057	6	Stem, Throttle.	1
2480	1-1/2-3-6	washer, Air valve Stem	1
32R		Spring, Needie valve	1
	1-1/2-3-6	washer, speed Change Screw	
$\mathbf{W}$	1-1/2-3-6	Screw, Throttle Stem	1

### HARDWARE LIST FOR MODEL E AND EK ENGINES



90° MALLEABLE ELBOW

Size	No.
1/4′′	1472R



PLAIN STEEL WASHERS

Size	No.
3/16′′	2532R
7/16''	1704R
9/16''	1706R



SET-SCREWS—CUP POINTS

Length		Diameter	
	1/4′′	3/8′′	1/2′′
1/2"	1770R		
1-1/4''		1776R	1782R
1-3/4''		1778R	



## MACHINE BOLTS WITH SQUARE HEAD AND SQUARE NUT

Length	Dia	meter
	3/8"	1/2"
1-1/4"	1613R	
1-1/2"	1620R	
1-3/4''	1615R	
2''	1616R	1624R
2-1/4"	1610R	
2-1/2"		1625R
3''		1629R
3-1/2''		1935R with Hex. Nut
3-3/4′′		D571



### COTTER KEYS

Length		Dian	neter	
	3/32''	1/8"	3/16"	1/4"
1/2′′	1730R			
5/8′′		1732R		
3/4′′		1733R		
1''			1741R	
1-1/4''			1742R	
1-1/2"			1743R	1745R
2''				1748R

### HEXAGON NUTS







Plain

Semi-Finished

Jam

	U. S. S. Th	read		S. A. E. Thread
Size	Plain	S. F.	Jam S. F.	S. F.
No. 6-NC2	1499R			
No. 8-NC2	Brass E2094			
3/16''		E1990		
1/4"				G259
3/8′′		1493R		
7/16''		1494R		
1/2"	1506R		1520R	
5/8′′	. 1512R		1521R	
3/4''	1513R		1215R	



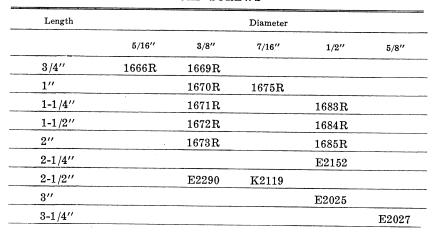
## CARRIAGE BOLTS WITH SQUARE NUT

Length		Diameter	
	5/16"	3/8′′	$1/2^{\prime\prime}$
1''	D322		
4′′		1592R	
4-1/4"	E2089		
6-1/4"			E1980

## HARDWARE LIST FOR MODEL E AND EK ENGINES



### CAP SCREWS





### LOCK WASHERS

Size	No.
1/4′′	1729R
5/16′′	1721R
3/8"	1722R
7/16''	1723R
1/2"	1724R
5/8′′	1726R
3/4"	Thin E2126



### RIVETS, O. H.

Length	Diameter
	1/4"
1/2"	D432



### MACHINE SCREWS

Length	Diameter			
	6-32	8-32	1/4-20	5/16-18
1/2"			E2064	E2062
5/8′′	1700R Countersunk Head	2490R Brass		
3/4"			E2063	





RIVETS, C. H.

Length	Diameter
	3/16"
3/4′′	E2303



### PLUGS, CAST-IRON, B. P.

Size	No.
1/4"	1450R
1/2′′	1452R
3/4′′	E2142

### NIPPLES, B. P., T. B. E.

Size	No.	_
1/4" x 2-1/2"	1417R	




#### PIPE CAPS

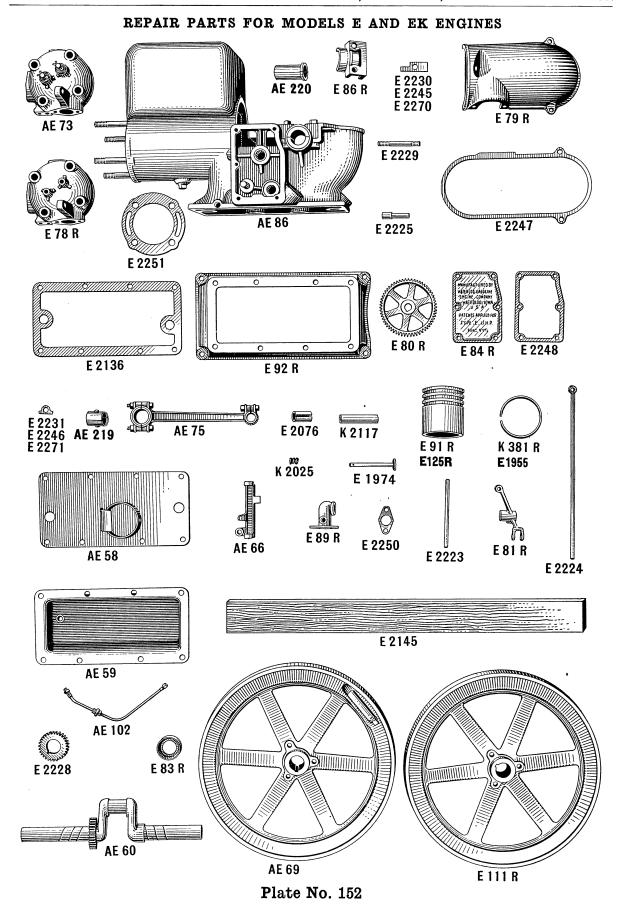
Size	No.
1/4"	D345

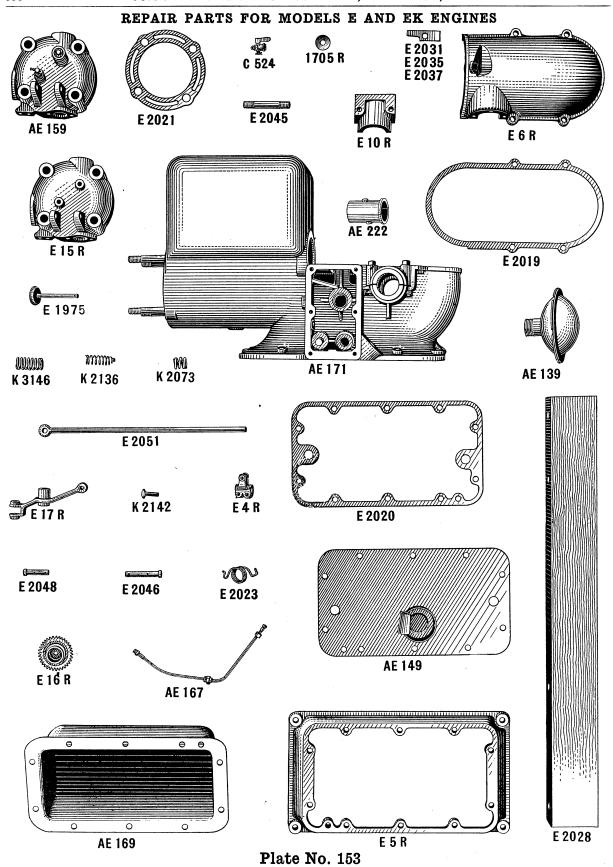
## CASTINGS SOLD ONLY AS ASSEMBLIES FOR MODEL E AND EK ENGINES

In order to assist in the interpretation of repair orders, when a customer orders from the numbers on casting and these numbers do not appear in this repair list, this list is made up showing the number of casting forming a part of an assembly and showing the correct assembly to use for the repair.

For example, the number cast on the 1-1/2-H. P. Crank Case Cover is E60R, but the cover is furnished as a repair including oil guard, which changes the E60R to AE29.







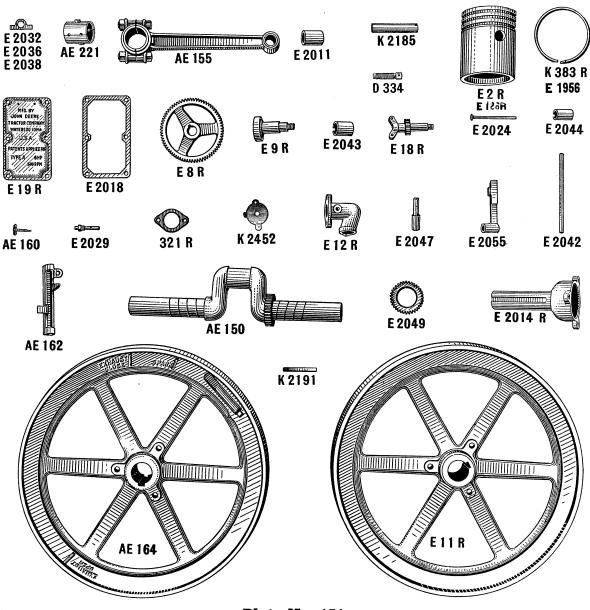
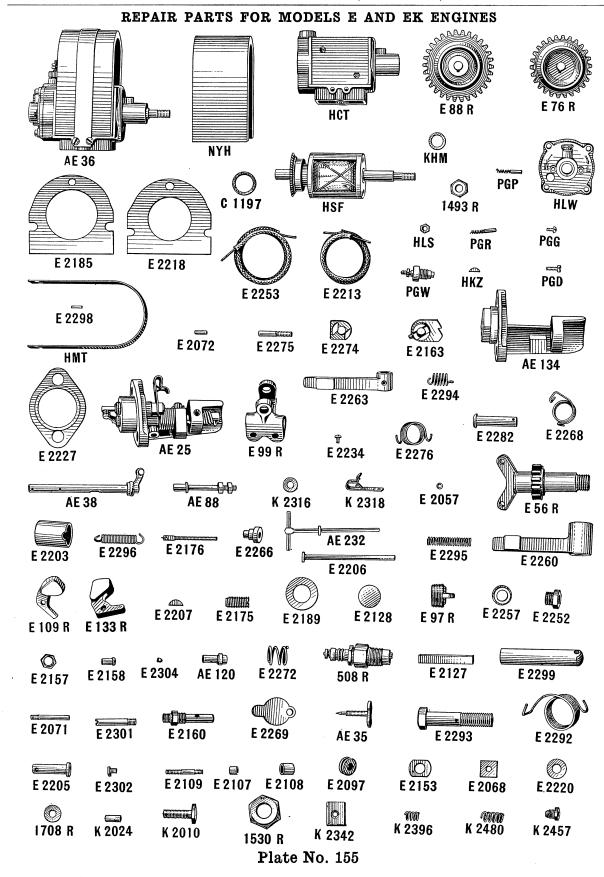


Plate No. 154



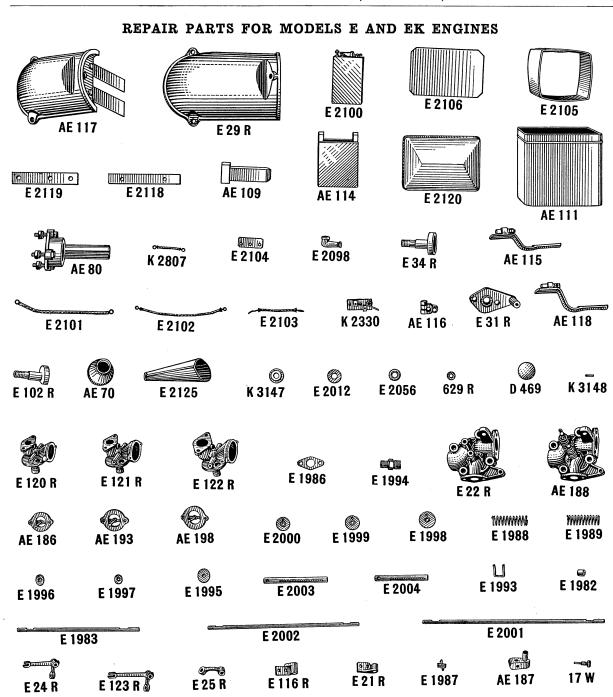


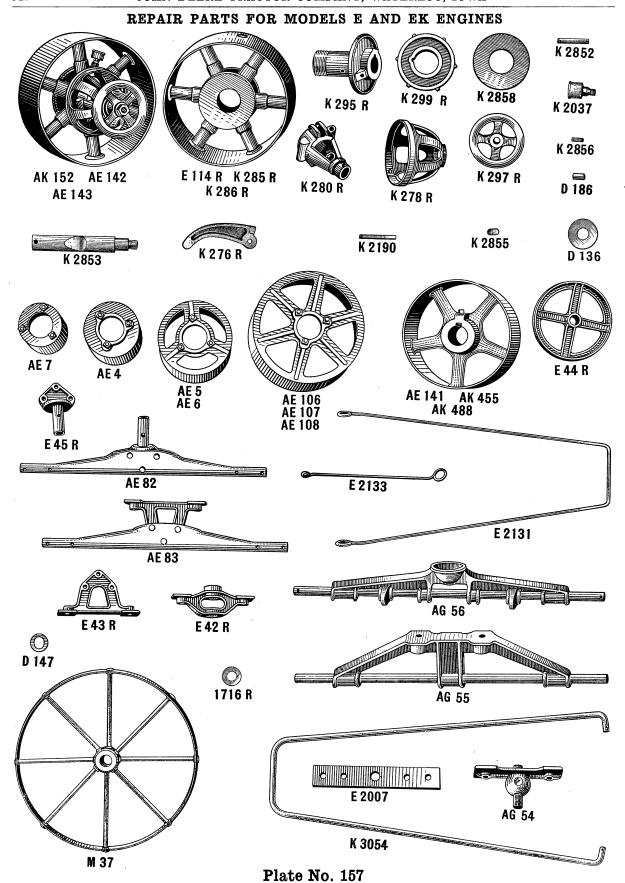
Plate No. 156

E 1991

E 1992

E 1985

E 1984




# **INDEX**


# For No. 111 and No. 113 Type W Engines

SUBJECT	Page	SUBJECT	Page
Air Cleaner and Stack	356	Gas Fuel System	. 356
		Governor	346
Breather, Crank Case	347	Governor Idler Gear	346
Cam Followers	344	Hood	349
Cam Shaft		Lubricating System and Oil Pump	. 347
Carburetor	355	Magneto	352
Casting Numbers	357	Magneto Ground	349
Clutch Fork Bearing and Pu	lley	Magneto Parts	353
Brake	352	Manifold and Cylinder Head	346
Clutch Parts	352	Oil Filter, Cooler and Indicator	348
Controls	346	Oil Pipes and Fittings	
Cooling System		Pistons, Connecting Rods, and Crankshaft	
Crank Case Ventilator		Pulley	
Cylinder	345	Radiator Guard and Curtain	351
Cylinder Head, Valves and Manif	old 346	Tappets	345
The state of	044	Tools	356
Engine	344	Valves	346
Fan	351	Water Feed	345
Fuel System	349	Water Pump and Piping	350

.



Type W No. 111 Stationary Engine



Type W No. 113 Stationary Engine

Part Number	NAME AND DESCRIPTION	Serial Number		
		No. 111 Type W	No. 113 Type W Special Pumping	Pla No
	CRANK CASE			
D948	Skid, Complete	1000-1097	,,,,	
D962	Gasket, Complete, Crank Case Cover	1000-	1098–	1
AD963 AD1017	Crank Case with Studs	1000-1097 $1000-$	1098-	i
D1017 D1054	Crank Case with Studs	1000-	1098-	
D1223	Cover, with Breather Body, Crank Case	1000-	1098-	1
22271	Stud, Skid to Case, 3/4"x2-1/2"	1000-1097 1000-	1000	1
D937 D2271R	Washer, Front and Rear Covers	1000-	1098- 1098-	1 1
	ENGINE			
$\Delta D635$	Bushings, Main Bearing (2 Halves)	1000-	1098-	10
$\Delta D703$	Housing, D1985R, R. H., Main Bearing with Cap, Bolts and Nuts	1000-	1098-	10
AD733 AD852	Housing, D1725R, L. H., Main Bearing with Cap, Bolts and Nuts Flywheel, D1970R, with Bolts and Dowel Pin	1000- 1000-	1098 1098	1 1
AD832 AD935	Spacer, Flywheel, with Oil Seal Washer	1000-	1098-	
0299	Gasket, L. H., Main Bearing	1000-		1
D <b>32</b> 8	Cap Screw, R. H., Main Bearing to Case (Drilled)	1000-	1098-	10
01080	Screw, Flywheel, Locating	1000- 1000-	1098- 1098-	10
D1684 D1717	Bolt, Main Bearing (4 used per Bearing)	1000-	1098-	1
D1783R	Cover. L. H., Main Bearing	1000-	1098-	1
01791	Gasket, L. H., Main Bearing Cover	1000-	1098-	1
01861	Felt, R. H., Main Bearing	1000- 1000-	1098- 1098-	1
D1964 D2009	Dowel Pin, Flywheel	1000-	1098-	1
D2052	Shim, Laminated, L. H., Main Bearing.	1000-	1098-	Î
D2124	Washer, Oil Seal in Flywheel Spacer	1000-	1098-	1
E2142 E2142	Plug, 3/4", Crank Case, Drain	1000- 1000-	1098- 1098-	1
32142	PISTONS, CONNECTING RODS, AND CRANKSHAFT	1000	1000	-
AD644	Connecting Rod, D1601R, and Cap, with Piston Pin Bushing	1000-	1098-	10
AD656	Connecting Rod, D1601R, Complete	1000-	1098-	
AD669	Connecting Rod Bolt with Nut and Cotter (4 used per Rod)	1000-	1098-	10
AD838	Crankshaft, D1750R, with Gear, Bearing Inner Race and Balance	1000- 1000-	1098- 1098-	10
AD1334 AD1355	Piston, with Rings, 6-3/4"125 Oversize Piston, with Rings, 6-3/4"	1000-	1098-	1
AD1356	Piston, with Rings, 6-3/4", .045 Oversize	1000-	1098-	1
AD1357	Piston, with Rings, 6-3/4", .045 Oversize	1000-	1098-	1
AD1358	Piston, with Rings, 6-3/4", High Altitude 4.24 Compression Ratio	1000- 1000-	1098- 1098-	1:
D223 D334	Pin, Piston	1000-	1098-	1
0553	Bushing, Piston Pin	1000-	1098-	1
0762	Pin, Piston, .005 Oversize	1000-	1098-	10
0964	Ring, 6-3/4" Piston (5 used per Piston)	1000-	1098-	1
D1163 D1164	Gear, Crankshaft	1000-	1098- 1098-	$\begin{vmatrix} 10 \\ 10 \end{vmatrix}$
D1173	Ring, 6-3/4", .045 Oversize (5 used per Piston)	1000-	1098-	Î
D1174	Ring, 6-3/4", .090 Oversize (5 used per Piston)	1000-	1098-	1
01345	Ring, Oil Control, 6-3/4".  Ring, Oil Control, 6-3/4", .045 Oversize.  Ring, Oil Control, 6-3/4", .090 Oversize.	1000- 1000-	1098- 1098-	$\begin{array}{ c c } 1 \\ 1 \end{array}$
D1429 D1430	Ring, Oil Control, 6-3/4", .049 Oversize	1000-	1098- 1098-	1
01965	Shim, Laminated, Connecting Rod	1000-	1098-	1
02532	Ring, 6-3/4", .125 Oversize (5 used per Piston)	1000-	1098–	1
0.00 D	CAM FOLLOWER	1000	1000	4
D67R D349	Cam Follower	1000- 1000-	1098- 1098-	$\begin{vmatrix} 1 \\ 1 \end{vmatrix}$
D349 D469	Welsh Plug, Cam Follower Shaft Hole	1000-	1098-	1
D <b>795</b>	Spring, Cam Follower Spacer	1000-	1098-	1
01773	Shaft, Cam Follower	1000-	1098-	1
92R 1452R	Washer, Cam Follower Spacing	1000- 1000-	1098- 1098-	1 1
	TODE LOS 177 CAM PONOWER 30AH, FIORE	1000-	1000	

Part Number	NAME AND DESCRIPTION	Serial Number		
		No. 111 Type W	No. 113 Type W Special Pumping	Plate No.
	TAPPETS			
AD84 AD179 AD466 AD622 D31R D169 D179 D193 D285 D309 D364 D376 D463 D565 D683 D1766 D1785 D1785 D2080	TAPPETS  Oiler Pipe. Tappet Lever, D88R, with Rivet Tappet Case, D381R, with Plugs Tappet Lever Spacer and Washer. Elbow, Tappet Case End. Socket, Tappet Lever. Nut, Packing, Feed Pipe. Shaft, Tappet Lever. Gasket, Tappet Case to Cylinder Head. Gasket, Tappet Case Cover. Stud, Tappet Case to Head. Spring, Tappet Lever Spacer. Elbow, Governor Case End. Welsh Plug, End of Shaft. Gasket on Elbow, Tappet Case End. Rivet, Tappet Lever. Cover, Tappet Lever. Cover, Tappet Case (Steel) Tappet Rod. Feed Pipe, Governor to Tappet Case Packing Washer, Tappet Feed Pipe (8 used)	1000- 1000- 1000- 1000- 1000- 1000- 1000- 1000- 1000- 1000- 1000- 1000- 1000- 1000- 1000- 1000- 1000-	1098- 1098- 1098- 1098- 1098- 1098- 1098- 1098- 1098- 1098- 1098- 1098- 1098- 1098- 1098- 1098- 1098- 1098-	111 111 111 111 111 111 111 111 111 11
E1976 K2052	Pipe Plug, Tappet Case, 3/8"	1000- 1000-	1098 1098	111 111
	WATER FEED			
AC431 AD104 AD238 AD1024 AD1279 AD1280 C1818 D410 D447 D448R D450 D452 D2291 D2466 E2149 E2150	Pipe with Gland, Water Feed (Long). Water Valve Body, Complete. Needle Valve, Water Feed. Pipe with Gland, Water Feed. Pipe with Gland, Water Feed (Short). Cock, Drain. Bushing, Water Connection. Nut, Packing, Water Needle Valve. Check, Water Valve. Body, Water Valve. Bushing, Water Valve. Cap, Water Valve. Cap, Water Valve Body. Tee, Cylinder Drain and Water Feed Line. Tee, Water Line to Air Vent Cock Connection. Nut, Solder Bushing, Pipe to Body, 5/16". Gland, Solder Bushing, Water Feed Pipe, 5/16".	1448- 1098- 1098- 1098-1447 1448- 1098- 1000- 1000- 1000- 1000- 1000- 1000- 1000- 1000- 1000- 1000- 1000- 1000- 1000- 1000- 1000- 1000- 1000- 1000- 1000- 1000- 1000- 1000- 1000- 1000- 1000- 1000- 1000- 1000- 1000- 1000- 1000- 1000- 1000- 1000- 1000- 1000- 1000- 1000- 1000- 1000- 1000- 1000- 1000- 1000- 1000- 1000- 1000- 1000- 1000- 1000- 1000- 1000- 1000- 1000- 1000- 1000- 1000- 1000- 1000- 1000- 1000- 1000- 1000- 1000- 1000- 1000- 1000- 1000- 1000- 1000- 1000- 1000- 1000- 1000- 1000- 1000- 1000- 1000- 1000- 1000- 1000- 1000- 1000- 1000- 1000- 1000- 1000- 1000- 1000- 1000- 1000- 1000- 1000- 1000- 1000- 1000- 1000- 1000- 1000- 1000- 1000- 1000- 1000- 1000- 1000- 1000- 1000- 1000- 1000- 1000- 1000- 1000- 1000- 1000- 1000- 1000- 1000- 1000- 1000- 1000- 1000- 1000- 1000- 1000- 1000- 1000- 1000- 1000- 1000- 1000- 1000- 1000- 1000- 1000- 1000- 1000- 1000- 1000- 1000- 1000- 1000- 1000- 1000- 1000- 1000- 1000- 1000- 1000- 1000- 1000- 1000- 1000- 1000- 1000- 1000- 1000- 1000- 1000- 1000- 1000- 1000- 1000- 1000- 1000- 1000- 1000- 1000- 1000- 1000- 1000- 1000- 1000- 1000- 1000- 1000- 1000- 1000- 1000- 1000- 1000- 1000- 1000- 1000- 1000- 1000- 1000- 1000- 1000- 1000- 1000- 1000- 1000- 1000- 1000- 1000- 1000- 1000- 1000- 1000- 1000- 1000- 1000- 1000- 1000- 1000- 1000- 1000- 1000- 1000- 1000- 1000- 1000- 1000- 1000- 1000- 1000- 1000- 1000- 1000- 1000- 1000- 1000- 1000- 1000- 1000- 1000- 1000- 1000- 1000- 1000- 1000- 1000- 1000- 1000- 1000- 1000- 1000- 1000- 1000- 1000- 1000- 1000- 1000- 1000- 1000- 1000- 1000- 1000- 1000- 1000- 1000- 1000- 1000- 1000- 1000- 1000- 1000- 1000- 1000- 1000- 1000- 1000- 1000- 1000- 1000- 1000- 1000- 1000- 1000- 1000- 1000- 1000- 1000- 1000- 1000- 1000- 1000- 1000- 1000- 1000- 1000- 1000- 1000- 1000- 1000- 1000-	1448- 1098- 1098- 1098- 1448- 1448- 1098- 1098- 1098- 1098- 1098- 1098- 1098- 1098- 1098- 1098- 1098- 1098- 1098-	111 111 111 111 111 111 111 111 111 11
	CAM SHAFT			
AD98 D6R D102R D291 D467 D534 D744 56R 1452R	Cam Shaft Gear, D37R, with Bolts Bearing, Cam Shaft Cam Shaft Gasket, Cam Shaft Bearing, Thick Washer, Cam Shaft Spacer Gasket, Cam Shaft Bearing, Thin Bolt, in Cam Gear, 1/2"x3" Drilled Woodruff Key, Cam Gear Pipe Plug, 1/2", Cam Gear Sump Drain.	1000- 1000- 1000- 1000- 1000- 1000- 1000- 1000- 1000-	1098- 1098- 1098- 1098- 1098- 1098- 1098- 1098- 1098-	111 111 111 111 111 111 111 111 111
	CYLINDER			
AD788 AD903 C524 D364 D409 D1717 D1789 D2291 E2142 1450R	Cylinder, D1716R, Complete with Studs. Cylinder, AD788, with Pistons, Rings and Gaskets. Priming Cup. Stud, Water Pipe to Cylinder, 1/2"x2-3/16" Stud, Front End Support, 3/4"x3-1/4" Stud for Cylinder Head, 3/4"x7-7/16" Gasket, Cylinder to Case Tee, Water Outlet Plug, 3/4", Cylinder Drain. Plug, 1/4", in Water Feed Opening	1000- 1000- 1000- 1000- 1000- 1000- 1000- 1000- 1000- 1000-	1098- 1098- 1098- 1098- 1098- 1098- 1098- 1098- 1098- 1098-	110 110 110 110 110 110 111 110 110

			Serial Number	
Part Number	NAME AND DESCRIPTION	No. 111 Type W	No. 113 Type W Special Pumping	Plate No.
AD789 AD1056 D488 D1719R D1720 D1721 D1724 D1787 D1788 D1891R D2176R D2271R D2287 264R	CYLINDER HEAD, VALVES AND MANIFOLD  Cylinder Head, D1718R, with Valve Guides and Studs.  Cylinder Head, D1718R, Complete with Valves and Springs.  Stud, Manifold, 1/2"x2".  Guide, Valve.  Lock Washer, Valve Stem (Use 2 with 1 D1721).  Cap, Valve Spring.  Spring, Valve.  Gasket, Cylinder Head.  Gasket, Manifold to Head.  Manifold.  Exhaust Flange.  Support, Front End.  Valve, Exhaust and Inlet.  Lead Washer, Cylinder Head Stud (9 used per Head).	1000- 1000- 1000- 1000- 1000- 1000- 1000- 1000- 1000- 1000- 1000- 1000- 1000-	1098- 1098- 1098- 1098- 1098- 1098- 1098- 1098- 1098- 1098- 1098- 1098- 1098-	110 110 110 110 110 110 110 110 110 110
	GOVERNOR			
AC667 AD483 AD878 C902 D279 D279 D297 D298 D403 D509	Weight, Governor (1 only) (2 used per Engine) Sleeve, Governor Shaft Shaft, Governor Lever with Screws Pin, Governor Weight Key, Governor Drive Gear to Shaft, 3/16"x1-1/4" Key, Magneto Drive Flange Gasket, Governor Bearing Housing to Case, Thick Gasket, Governor Case to Crank Case Key, Bevel Gear to Governor Shaft Gasket, Governor Bearing Housing to Case, and Fan Shaft Rear	1000- 1000- 1000- 1000- 1000- 1000- 1000- 1000- 1000-	1098- 1098- 1098- 1098- 1098- 1098- 1098- 1098- 1098-	113 113 113 113 113 113 113 113
D831R D1185 D1298 D1300 D1306 D1367R D1690R D1695R D1695R D1695R D19827 D1828 D1863 D1938 D1938 D1939 D1942 D1943 D1944 D1946R D1958R D1962 D2191R JD7655 JD7655 JD7657 K2573	Bearing Housing to Case. Cover, Bearing Housing, L. H., Governor Shaft. Gear, Fan and Water Pump Drive, Spiral Bevel. Lever, Inside Governor. Thrust Bearing, Governor Fork Washer, Governor Sleeve Housing, L. H., Governor Shaft. Case, Governor. Housing, R. H., Governor Shaft. Arm, Governor. Shaft, Governor. Shaft, Governor Spacer, L. H., Governor Bearing. Spacer, R. H., Governor Bearing Snap Ring, Governor Bearing Retainer. Spring, R. H., Governor Bearing Tension Felt Retainer, Governor Shaft, R. H. Felt Washer, Governor Shaft, R. H. Washer, Oil Seal, Governor Bearing. Flange, Magneto Drive. Gear, Governor Drive. Support, Governor Lever Shaft. Housing, L. H., Governor Shaft Bearing. Cone, Governor Shaft Bearing. Retainer with Balls, Governor Shaft Bearing. Thrust Washer, Governor Shaft.	1000- 1000- 1000- 1000- 1000- 1000- 1000- 1000- 1000- 1000- 1000- 1000- 1000- 1000- 1000- 1000- 1000- 1000- 1000- 1000- 1000- 1000- 1000- 1000- 1000- 1000- 1000- 1000- 1000- 1000- 1000- 1000- 1000- 1000- 1000- 1000- 1000- 1000- 1000-	1098- 1098- 1098- 1098- 1098- 1098- 1098- 1098- 1098- 1098- 1098- 1098- 1098- 1098- 1098- 1098- 1098- 1098- 1098- 1098- 1098- 1098- 1098- 1098- 1098-	113 113 113 113 113 113 113 113 113 113
AD99 AD174 D186 D490 D554	GOVERNOR IDLER GEAR  Gear, D71R, Governor Idler with Bushing.  Spindle, Idler Gear.  Dowel Pin, 1/4"x1/2".  Washer, Idler Gear Thrust.  Bushing, Idler Gear.	1000- 1000- 1000- 1000- 1000-	1098- 1098- 1098- 1098- 1098-	113 113 113 113 113
Δ1107	CONTROLS	1 500	1500	111
A1197 AA794 C247R C916 D87R	Bushing, Clutch Lever Pin. Lever, Clutch, with Pivot Bushing. Trunnion, Speed Change. Sleeve, Speed Change Spring. Lever, Spark and Speed Control.	1502- 1000- 1000- 1000- 1000-	1502- 1098- 1098- 1098- 1098-	114 114 114 114 114

Part Number	NAME AND DESCRIPTION	Serial Number		
		No. 111 Type W	No. 113 Type W Special Pumping	Plate No.
	CONTROLS—Continued			
D157 D393R D559 D1926 D1959R D1960 D1961	End, Throttle, and Speed Rod Yoke, Clutch Operating Rod. Set Screw, Speed Control Fork Rod, Carburetor Control Fork, Governor Speed Control Spring, Speed Change. Crook, Governor Control	1000- 1000- 1000- 1000- 1000- 1000- 1000-	1098- 1098- 1098- 1098- 1098- 1098- 1098-	11 11 11 11 11 11
D1994 D2031 D2170 D2171 D2172 D2173R E2057	Crank, Governor Control Pin, Clutch Rod Yoke, 5/8"x1-5/8" Bolt, Clutch Lever Pivot Rod, Spark Control Rod, Speed Control Rod, Clutch Operating Quadrant, Control Washer, Throttle Rod	1000- 1000- 1000- 1000- 1000- 1000- 1000-	1098- 1098- 1098- 1098- 1098- 1098- 1098-	11 11 11 11 11 11
K2172	Spring, Control Lever Friction	1000-	1098–	11
AC762 AD1223 D1950 D1951 D1952 D1957 D2120 K3151	Stack, Crank Case Breather. Cover, with Breather Body, Crank Case. Spring, Clamp, Crank Case Breather. Felt Gasket, Filter, Crank Case Breather. Filter Core, Crank Case Breather. Felt Gasket, Cover, Crank Case Breather. Clamp, Crank Case Breather. Washer, Clamps, Breather Stack.	1000- 1000- 1000- 1000- 1000- 1000- 1000- 1000-	1098- 1098- 1098- 1098- 1098- 1098- 1098- 1098-	11 10 11 11 11 11 11
	CRANK CASE VENTILATOR			
A535 C1705 D179 D1916R D1917 D2080	Packing, Ventilator Pipe. Gland, Ventilator Pipe Packing. Nut, Ventilator Pipe Packing. Elbow, Ventilator Pipe Pipe, Ventilator, Governor Case to Air Cleaner. Packing Washer, Ventilator Pipe Intake End, 4 used, Discharge End, 6 used. Pipe, Ventilator, Governor Case to Air Cleaner.	1198- 1000- 1000- 1000- 1000-1197 1000-1197 1198-	1198- 1098- 1098- 1098- 1098-1197 1098-1197 1198-	
	LUBRICATING SYSTEM AND OIL PUMP			
AD700 D14R D38R D162 D180 D271 D301 D302 D308 D317 D403 D453 D465 D1075 D1075 D1076 D1671 D1995 D2065R D2277 D2278 D2278 D2278 D2280 D2281 D2282 E2142	Strainer, C1670R, Complete. Body, Oil Pump. Gear, Oil Pump Drive. Valve, Relief, Oil Pump Cover. Nut, Relief Valve. Screen, Oil Strainer Gasket, Cork, Oil Pump Body to Case. Gasket, Oil Pump Gear Cover, .015", Thick Gasket, Strainer Flange. Stud, Oil Pump Strainer. Key, Drive Gear to Shaft, 3/16"x7/8". Washer, Relief Valve Pressure (3 used). Gasket, Oil Relief Valve Nut. Oil Pump Drive Shaft with Gear. Oil Pump Idler Shaft with Gear. Washer, Oil Strainer Flange, Lead (1 3/8" x 31/32") Spring; Relief Valve. Cover, Oil Pump Gear Washer, Packing, Oil Discharge Elbow Nipple, Oil Level Gauge, 3/4"x3-1/2". Tee, Oil Level Gauge, 3/4"x3/4"x3/4" Gauge Pipe, Oil Level, 3/4"x16". Cap, Oil Level Gauge, 3/4" Clip, Oil Level Gauge Pipe. Oil Level Gauge Pipe. Oil Level Gauge Pipe. Oil Level Gauge	1000- 1000- 1000- 1000- 1000- 1000- 1000- 1000- 1000- 1000- 1000- 1000- 1000- 1000- 1000- 1000- 1000- 1000- 1000- 1008- 1098- 1098- 1098- 1098- 1098- 1098- 1098-	1098- 1098- 1098- 1098- 1098- 1098- 1098- 1098- 1098- 1098- 1098- 1098- 1098- 1098- 1098- 1098- 1098- 1098- 1098- 1098- 1098- 1098- 1098- 1098- 1098- 1098- 1098- 1098- 1098- 1098- 1098- 1098- 1098- 1098- 1098- 1098- 1098- 1098- 1098- 1098- 1098- 1098- 1098- 1098- 1098- 1098- 1098- 1098- 1098- 1098- 1098- 1098- 1098- 1098- 1098- 1098- 1098- 1098- 1098- 1098- 1098- 1098- 1098- 1098- 1098- 1098- 1098- 1098- 1098- 1098- 1098- 1098- 1098- 1098- 1098- 1098- 1098- 1098- 1098- 1098- 1098- 1098- 1098- 1098- 1098- 1098- 1098- 1098- 1098- 1098- 1098- 1098- 1098- 1098- 1098- 1098- 1098- 1098- 1098- 1098- 1098- 1098- 1098- 1098- 1098- 1098- 1098- 1098- 1098- 1098- 1098- 1098- 1098- 1098- 1098- 1098- 1098- 1098- 1098- 1098- 1098- 1098- 1098- 1098- 1098- 1098- 1098- 1098- 1098- 1098- 1098- 1098- 1098- 1098- 1098- 1098- 1098- 1098- 1098- 1098- 1098- 1098- 1098- 1098- 1098- 1098- 1098- 1098- 1098- 1098- 1098- 1098- 1098- 1098- 1098- 1098- 1098- 1098- 1098- 1098- 1098- 1098- 1098- 1098- 1098- 1098- 1098- 1098- 1098- 1098- 1098- 1098- 1098- 1098- 1098- 1098- 1098- 1098- 1098- 1098- 1098- 1098- 1098- 1098- 1098- 1098- 1098- 1098- 1098- 1098- 1098- 1098- 1098- 1098- 1098- 1098- 1098- 1098- 1098- 1098- 1098- 1098- 1098- 1098- 1098- 1098- 1098- 1098- 1098- 1098- 1098- 1098- 1098- 1098- 1098- 1098- 1098- 1098- 1098- 1098- 1098- 1098- 1098- 1098- 1098- 1098- 1098- 1098- 1098- 1098- 1098- 1098- 1098- 1098- 1098- 1098- 1098- 1098- 1098- 1098- 1098- 1098- 1098- 1098- 1098- 1098- 1098- 1098- 1098- 1098- 1098- 1098- 1098- 1098- 1098- 1098- 1098- 1098- 1098- 1098- 1098- 1098- 1098- 1098- 1098- 1098- 1098- 1098- 1098- 1098- 1098- 1098- 1098- 1098- 1098- 1098- 1098- 1098- 1098- 1098- 1098- 1098- 1098- 1098- 1098- 1098- 1098- 1098- 1098- 1098- 1098- 1098- 10	111 111 111 111 111 111 111 111 111 11

		Serial Number			
Part Number	NAME AND DESCRIPTION	No. 111 Type W	No. 113 Type W Special Pumping	Plate No.	
	OIL FILTER, COOLER, AND INDICATOR				
AD1044	Element, Oil Filter, Inner	1098-	1098-	11	
AD1045	Element, Oil Filter, Outer	1098-	1098-	11	
D2001 D2272	Spring, Oil Filter Valve By-Pass	1000- 1098-	1098- 1098-	11	
02272 $02275$ $R$	Body, Oil Indicator.		1098-	11	
D2276	Gasket, Oil Indicator.		1098-	11	
D2321	Pipe, Oil Cooler Mounting	<b></b>		11	
D2322	Lock Nut, Nipple, Oil Cooler Mounting	· · · · · · · · · · · · ·	1098-	11	
D2323 D2342	Gasket, Oil Cooler to Crank Case		1098- 1098-	11	
D2343	Base, Oil Cooler			111	
D2344	Gasket, Oil Cooler			11	
D2345	Body, Oil Cooler		1098-	11	
D2346	Stud, Oil Cooler, Tie Rod (Brass) 3/8"x5-1/4"		1098-	11	
D2347 D2348	Gasket, Oil Cooler, Tie Rod (Copper)		1098- 1098-	111	
D2351	Plug, Oil Cooler, By-Pass (Brass) 9/16".		1098-	11	
D2352	Spring, Oil Cooler, By-Pass		1098-	11	
D2353	Ball, Oil Cooler	<b></b>	1098-	11	
D2354	Case, Oil Filter	1098-	1098-	11	
D2355 D2356	Gasket, Case Retaining Nut.	$1098-\ 1098-$	1098- 1098-	11	
D2357	Spring, Retaining Nut.	1098-	1098-	111	
D2359	Base, Oil Filter.	1098-	1098-	11	
D2360	Stud, Base Retaining Bar (Special)	1098-	1098-	11	
D2361	Ball, Blow Off	1098-	1098-	11	
D2362 D2363	Screws, Blow Off Cover	1098- 1098-	1098- 1098-	11	
D2364	Gasket, Oil Filter Case.	1098-	1098-	11	
D2386	Spring, Oil Indicator	1000-	1098-	11	
D2425	Button, Coil Spring Centering	1000-	1098-	11	
E1976 l450R	Pipe Plug, Oil Filter Drain, 3/8"	1000- 1000-	1098- 1098-	1 ; ;	
1450 R 1452 R	Pipe Plug, Oil Filter Drain, 1/4"	1000-	1098-	11	
	OIL PIPES AND FITTINGS				
A374	Nut, Solder Bushing, Oil Filter to Indicator Pipe	1000-		11	
A374	Nut, Solder Bushing, Oil Pump Discharge Pipe	1000-		11	
A374 A374	Nut, Solder Bushing, Cooler, Discharge Pipe Nut, Solder Bushing, Cooler, Intake Pipe	· • • • • • • • • • • • • • • • • • • •	1098- 1098-	11	
A374	Nut, Solder Bushing, Cooler, Intake Pipe	1000-	1098-	11	
A375	Nut, Solder Bushing, Governor Oil Pipe	1000-	1098-	11	
A375 ·	Nut. Solder Bushing, L. H., Main Bearing Oil Pipe	1000-	1098-	11	
A465	Body, Solder Bushing, Oil Filter to Cooler Oil Line	1000 1440	1098-	11	
AC431 AD828	Oil Pipe, GovernorOil Pipe, R. H., Main Bearing	1000-1448 $1000-$	1098-1448 1098-	11	
AD841	Pipe, Oil Pump Discharge.	1000-1097		11	
AD853	Oil Pipe, L. H., Main Bearing	1000-	1098-	1	
AD993	Oil Indicator, Piston and Rod	1000-	1098-	11	
AD1019	Oil Line Filter to Indicator	1098-	1098-	11	
AD1020 AD1034	Oil Line Pump DischargeOil Line, Cooler, Intake	1098-	1098- 1098-	11	
AD1035	Oil Line, Cooler, Discharge		1098-	11	
C <b>972</b>	Oil Jet, Governor Case	1000-	1098-	13	
2392	Solder Bushing, 5/16", L. H., Main Bearing Oil Pipe	1000-1448			
D417 D456R	Elbow, 5/16", L. H., Main Bearing and Governor Oil Pipe	1000- 1000-	1098-	$\begin{vmatrix} 11\\11 \end{vmatrix}$	
2456R	Elbow, Discharge Pipe, 3/8"Elbow, Oil Pump Discharge Line	1000- 1000-	1098- 1098-	11	
0456R	Elbow, Filter to Indicator Line.	1000-	1098-	11	
D <b>45</b> 8	Nut. Packing, Oil Pump Discharge Pipe	1000-	1098-	1	
01935	Gland, Solder Bushing, Oil Pump Discharge Pipe	1000-	1098-	1	
D1935 D1935	Gland, Solder Bushing, 3/8", Cooler, Intake Pipe	$1000-\ 1000-$	1098- 1098-	11 11	
D1936	Bushing, 3/8", R. H., Main Bearing Oil Pipe	1000-	1098-	11	

		Serial Number		
Part Number	NAME AND DESCRIPTION	No. 111 Type W	No. 113 Type W Special Pumping	Plate No.
	OIL PIPES AND FITTINGS—Continued			ļ
E2150 E2150	Gland, Solder Bushing, L. H., Main Bearing Oil Pipe, 5/16" Gland, Solder Bushing, Governor Oil Jet Pipe, 5/16"	1000- 1000-	1098- 1098-	116 116
	MAGNETO GROUND			
AD993 AD994 AD995 D1340 D2001 D2208 D2209 D2211 D2212 D2213 D2215 D2216 D2275R 2532R	Oil Indicator Piston and Rod, Complete Bracket, Magneto Ground, Complete Magneto Ground Plunger, Complete Wire, Magneto Ground Spring, Magneto Ground Plunger Cap, Oil Indicator Rod Bracket, Magneto Ground Insulator, Magneto Ground (Hard Fiber) Bushing, Magneto Ground Screws (Hard Fiber) Screw, Magneto Ground to Oil Filter Body Tip, Magneto Ground Plunger (part of AD995) Clip, Magneto Ground Wire Body, Oil Indicator Washer, on Magneto Ground to Oil Filter Body Screws	1098- 1098- 1098- 1000- 1000- 1098- 1098- 1098- 1098- 1093- 1098- 1098- 1098-	1098- 1098- 1098- 1098- 1098- 1098- 1098- 1098- 1098- 1098- 1098- 1098- 1098- 1098-	115 115 115 115 115 115 115 115 115 115
	FUEL SYSTEM			
AA204 AA335 AA499 AA517 AA518 AC102 AC1079 AC1080 AD543 AD680 AD709 AD991 AD1011 AD1012 AD1013 AD1029 AD1030 AD1031 AD1032 AD1068	Valve, Gasoline, Shut-Off Clamp, Fuel Filter Bowl Fuel Filter Bail, Fuel Filter Nut, with Washer, Fuel Filter, Adjusting Screen, Fuel Filter Strainer Elbow, Gasoline Valve, Fuel Filter Body and Shut-Off Valve, Fuel Filter Shut-Off Bracket with Cushions, Fuel Tank, Front Bracket with Cushions, Fuel Tank, Rear Three-Way Cock Filler Cap, Gasoline and Fuel Tank Fuel Line Fuel Line Fuel Line Gasoline Line Fuel Pump, Complete (parts for Fuel Pump not sold alone) Fuel Pump Shut-Off Cock Fuel Line (Also used on No. 111 Engine with Overpulley) Gasoline Tank with Bracket	1000-1197 1000- 1198- 1198- 1000- 1098- 1000- 1000- 1000- 1000- 1000- 1000- 1008- 1098- 1098- 1098- 1098- 1000- 1000-	1098- 1098- 1098- 1098- 1098- 1098- 1098-	117   117   117   117   117   117   117   117   117   117   117   117   117   117
C1777 C1778 C2378 D297 D417 D417 D509 D1873 D2191R D2314 D2316 D2318 E2149 E2149 E2150 E2150 1450R	Sediment Bowi, Fuel Filter Gasket, Cork, Fuel Filter Body, Fuel Filter Gasket, Fuel Pump Bracket to Governor Case (Thick) Elbow, Fuel Line to Carburetor Elbow, Gasoline Line to Carburetor Gasket, Fuel Pump Bracket to Governor Case (Thin) Clip, Fuel Tank Bracket Bracket, L. H., Governor Bearing Housing and Fuel Pump Bracket, Gasoline Tank Cam, Fuel Pump Gasket, Fuel Pump to Bracket Nut, Solder Bushing, Fuel Pipe Nut, Solder Bushing, Gasoline Line Gland, Solder Bushing, Fuel Pipe Gland, Solder Bushing, Gasoline Line Pipe Plug, Fuel Pump Bracket  HOOD	1000- 1000-	1098- 1098- 1098- 1098- 1098- 1098- 1098- 1098- 1098- 1098- 1098- 1098- 1098- 1098-	117
AD1014 C980 C1573	Hood, Complete  Bolt (Special Head) Hood to Bracket  Clamp, Hood	1098- 1000- 1000-		118

		Serial 1	Number		
Part Number	NAME AND DESCRIPTION	No. 111 Type W	No. 113 Type W Special Pumping	Plat No.	
	COOLING SYSTEM				
A1247 A1248	Bracket, Heat IndicatorBushing, Heat Indicator Tube	1502- 1502-		120 120	
A1284	Bracket, Heat Indicator	$oxed{1000-1501}\ 1502-$		120	
AA883 AA952	Heat Indicator, Complete	1502-		12	
$\Delta D86$	Filler Can. Radiator. Complete	1000-		12	
AD97 AD112	Screw Head, D363R, and Stud, Filler Cap	1000- 1000-			
D112 D860	Water Pipe, D1784R, Cylinder to Radiator	1000-		1	
D1022	Fan Shroud, Complete	1098-		12	
D1043 C1818	Core, Radiator, Complete	1098–   1098–	1098-	$\begin{vmatrix} 12 \\ 12 \end{vmatrix}$	
)32R	Elbow, Radiator to Cylinder Head.	1000-		12	
053R	Top Tank, Radiator	1000-		12	
D126 D228	Baffle, Filler CapStrap, Radiator, Top, Side	1000- 1000-		$\begin{vmatrix} 12 \\ 12 \end{vmatrix}$	
0229	Strap. Radiator, Top. Rear	1000-		12	
D230	Strap, Radiator, Bottom, Rear	1000-		12	
D231 D294	Strap, Radiator, Bottom and Top, Front	1000-	1098-	12	
0295	Gasket. Top of Water Pipe, Cylinder to Radiator	1000-	1098-	12	
0303	Gasket, Radiator, Top Tank	1000- 1000-		$\begin{vmatrix} 12 \\ 12 \end{vmatrix}$	
0304 0305	Gasket, Radiator Bottom Tank	1000-		1	
0319R	Cap, Radiator Filler	1000-		12	
0362	Clamp Bar, Radiator Filler Cap	1000- 1000-			
D473 D488	Gasket, Radiator Filler Cap Stud, Radiator Bottom Tank	1000-			
D1138	Nut, Heat Indicator Stud	1502-			
D1786 D228 <b>3R</b>	Gasket, Bottom of Water Pipe, Cylinder to Radiator	1000- 1098-			
D2284	Strap, Rear Bottom.	1098-			
27R	Washer, Radiator Elbow and Upper Water Pipe Cap Screws	1098-		12	
	WATER PUMP AND PIPING				
AD220	Housing, Water Pump Shaft Rear Bearing with Felt Washer and Retainer	1	1098-	11	
AD1025	Pump Body and Water Pipe, with Bushing and Studs	<b></b>	1098-	11	
AD1063	Thermometer, Complete	1000	1298- 1098-	11	
D294 D297	Gasket, Pump Shaft Rear Bearing Housing (Thick)		1098-	11	
D <b>39</b> 8	Snap Ring, Water Pump Shaft Rear Bearing	<b></b>	1098-	11	
D403 D509	Key, Water Pump Impeller		1098- 1098-	11	
D655	Felt Retainer, Rear Pump Shaft Bearing (2 used)	<b></b>	1098-	11	
D684	Felt Washer, Rear Pump Shaft Bearing (2 used)	<b></b>	1098-	11	
D1786 D1 <b>941</b>	Gasket, Bottom of Water Pipe and Pump Body Pinion, Water Pump Shaft Bevel	1000- 1000-	1098- 1098-	11	
D2294	Shaft, Water Pump Drive		1098-	11	
D2296	Bushing, Pump Shaft, Front		1098- 1098-		
D22 <b>97</b> D22 <b>98R</b>	Gland, Water Pump (4 used)		1098-	111	
D2299R	Impeller, Water Pump		1098-	11	
D2300R D2301	Cover, Water PumpLock Nut, Water Regulator		1098- 1098-	111	
D2301 D2302	Gasket. Water Pump Cover		1098-	11	
D2303	Hose, Water Pump		1098-	11	
D2304 D2305R	Clamp, Water Pump Hose		1098- 1098-	11	
D2305R D2332R	Regulator Plug, Water	<b></b>	1098-	11	
D2381	Set Screw in Water Pump Impeller		1098–	1 :-	
D2387 D2420	Bushing, Thermometer Attaching Stud, Water Pump Packing		1298- 1098-	111	
JD7677	Bearing, Water Pump Shaft, Rear		1098-	11	
K2525	Plug, Water, Level Test, 1/8"		1098-	111	
1439R					

		Serial	Number	
Part Number	NAME AND DESCRIPTION	No. 111 Type W	No. 113 Type W Special Pumping	Pl N
	WATER PUMP AND PIPING—Continued		,	
.460R			1298-	1
.517R	Tee, Water Outlet	· · · · · · · · · · · · · · · · · · ·	1098-	
523R	Jam Nut on Impeller Set Screw		1098-	
	DADIAMOD GUADD AND GUDMAIN			
70 - 10 -	RADIATOR GUARD AND CURTAIN			
D1495	Guard, Radiator, Complete	1000-		1
$\begin{array}{c} 454 \\ 1545 \end{array}$	Drive Screw, Curtain Roller	1000-		]
1885	Strap, Radiator Curtain	1000-		ا ا
1886		1000-		1
2635	Curtain, Radiator Support Strap, Radiator Guard	1000-		
2035 72R	Spring, Radiator Curtain.	1000-		
210 29R	Washer, Radiator Curtain Roller	1000- 1000-		1
1016	washer, itadiator Curtain itolier	1000-		1
	FAN		İ	
D49	Fan Spider, D92R, with Blades	1000-		1
D796	Housing, D1366R, with Felt Washer and Retainer, Rear Fan	1000		۱.,
1526	Bearing	1000-		]
	Spacer, Front Fan Bearing.	1000-		]
$1530 \\ 297$	Dust Shield, Front Fan Bearing	1000-	1098-	]
297 378	Gasket, Rear Fan Bearing Housing to Case	1000-		]
896R	Spring, Fan Friction	1000-		]
	Disk, Fan Drive.	1000-		]
398	Snap Ring, Rear Fan Bearing	1000-		_
399	Facing, Fan Friction	1000-		1
400	Key, Drive Disk	1000-		]
403	Key, Bevel Pinion, 3/16"x7/8"	1000-		]
509 655	Gasket, Fan Shaft Bearing (Thin) Felt Retainer, Fan Shaft Front and Rear Bearings	1000-		1
684	Felt Wesher For Cheft Front and Rear Dearings	1000-	1098-	_
1691	Felt Washer, Fan Shaft, Front and Rear Bearings	1000-	1098-	]
1736	Shaft, FanFelt Retainer, Front Fan Bearing, Small	1000-		1
1737	Felt, Front Fan Bearing, Outer	1000-		1
1866	Cover, Front Fan Bearing.	1000 1000-		1
1868	Felt Retainer, Large, Front Fan Bearing.			1
1938	Snap Ring, Fan and Governor Bearing Retainer.	1000- 1000-		1
1939	Spring, Fan Bearing Tension.			1
1940	Dust Shield, Rear Fan Bearing.	1000-		]
1940	Pinion, Fan and Water Pump Drive Bevel.	·1000-	1098-	]
7655	Cup, Fan Shaft Front Bearing	1000-	1090-	1
7656	Cone, Fan Shaft Bearing.	1000-		1
7657	Retainer with Balls, Fan Shaft Bearing.	$1000-\ 1000-$		1
7759	Alemite Zerk Fitting, Front Fan Bearing 1/8", Alemite Model	1000-		ı
	No. 1600	1000-		1
$\mathbf{R}$	Washer, Fan Shaft, Front	1000-		1
07R	Washer, 5/8", Fan Friction Spring.	1000-		
		1000		
2000	PULLEY	4000	·	4
D908 D1067	Pulley Hub, D1706R, with Bushing and PinPulley Hub, D2306R, with Bushing and Pin (also used on No. 111	1000-		1
21001	Engine with Overpulley)		1098-	1
01214	Pulley Hub with Bushing (for use with Overpulley)	1000-1097	1000	1
67	Snap Ring, Clutch Cone Stop.	1000-1097	1098-	1
59	Snap Ring, Bearing Retainer.	1000-	1098-	1
552	Bushing, Belt Pulley, Bronze.	1000-	1098	1
551	Washer, Pulley Bearing.	1000-	1098-	1
17	Felt Retainer, Pulley Bearing	1000-	1098-	1
18	Felt Washer, Pulley Bearing.	1000-	1098-	î
927R	Dust Cover, Pulley, Outside	1000-	1098-	1
928	Stud, Pulley, Dust Cover	1000-	1098-	1
2313R	Overpulley, 16"	1000-	1098-	i
2329R	Overpulley, 18"	1000-	1098-	1
2330R	Overpulley, 18". Overpulley, 20".	1000-	1098-	1
2331R	Overpulley, 22"	1000-	1098-	i

		Serial l	Number	
Part Number	NAME AND DESCRIPTION	No. 111 Type W	No. 113 Type W Special Pumping	Plate No.
	PULLEY—Continued			
JD7494 JD7544 JD7594	Outer Race, Pulley Bearing	1000- 1000- 1000-	1098- 1098- 1098-	121 121 121
	CLUTCH PARTS			
A352	Spring, Clutch Release (3 used) (Also used on No. 111 Engine with Overpulley)		1098-	122
A1197 AA794 AD749 AD752 AD917	Bushing, Clutch Lever Pivot Lever, Clutch, with Pivot Bushing Disk, A1754R, Clutch Driving, with Cap Screws Disk, Clutch Facing, with Lining Shield, Clutch, Dust, with Cap Screws	1502- 1000- 1000- 1000- 1000-	1502- 1098- 	114 114 122 122 121
AD1027	Disk, Clutch Facing, with Linings (2 used) (also used on No. 111)			
C74R C434 C614 D141	Engine with Overpulley) Clutch Dog Link, Clutch Dog Facing, Clutch (Loose) (2 used). Washer, Drive Disk to Crankshaft	1098- 1000- 1000- 1000-	1098- 1098- 1098- 1098- 1098-	$\begin{array}{c c} 122 \\ 122 \\ 122 \\ 122 \\ 122 \\ 122 \end{array}$
D158 D355 D377	Pin, Clutch Cone Drive, 1/2"x2" Pin, Clutch Dog. Spring, Clutch Release.	1000- 1000- 1000-	1098- 1098-	$\begin{array}{ c c c }\hline 122 \\ 122 \\ 122 \end{array}$
D459 D738 D1709	Spring, Clutch Release. Cap Screw, Dust Shield, 3/8"x1". Shim Washer, Clutch Driving Disk. Bolt, Clutch, Operating.	1000- 1000- 1000-	1098- 1098-	121 122 122
D1755R D1757R D1760	Disk, Clutch Drive, Sliding	1000- 1000- 1000-	1098-	$\begin{vmatrix} 122 \\ 122 \\ 122 \end{vmatrix}$
D1929 D1968R D2307	Gasket, Clutch Dust Shield Cone, Clutch, Operating Spring, Clutch, Operating Bolt (also used on No. 111 Engine with	1000- 1000- 1000-	1098- 1098- 1098-	121 121 122
D2310	Overpulley)		1098-	122
D2311R	with Overpulley)	<b></b>	1098-	122
D2312	Overpulley)Bolt, Clutch, Operating (also used on No. 111 Engine with		1098-	122
K2052	Overpulley)Lead Washer, Dust Shield Cap Screws	1000-	1098- 1098-	122 121
	CLUTCH FORK BEARING AND PULLEY BRAKE			
AD1023 C171R C732	Brake, Pulley, with Lining	1098- 1000- 1000-	1098- 1098- 1098-	122 122 122
D100R D178 D293 D723	Collar, Clutch, Bronze. Pivot, Clutch Fork (Drilled Cap Screw). Gasket, Clutch Fork Shaft Bearing. Gasket, Clutch Fork, Cover.	1000- 1000- 1000- 1000-	1098- 1098- 1098- 1098-	$ \begin{array}{c c} 122 \\ 122 \\ 122 \\ 121 \end{array} $
D1342R D1343 D1932	Bearing, Clutch Fork. Shaft, Clutch Fork, Spline. Lining, Pulley Brake.	1000- 1000- 1000-	1098- 1098- 1098-	122 122 122
D1997 D2162R	Spring, Clutch Fork	1000- 1000-	1098- 1098-	122 121
AA1084 AC600 AD26	MAGNETO           Porcelain, for AC600, No. 2 Spark Plug, 7/8"           Spark Plug, 7/8"           Wire, R. H., Spark Plug	1000- 1000-	1098-	141 141 141
AD27 AD597 AD1036 AD1037	Wire, L. H., Spark Plug.  Magneto, Complete, with Arm.  Wire, R. H., Spark Plug.  Wire, L. H., Spark Plug.	<b></b>	1098- 1098- 1098- 1098-	141 141 141 141
C2331 D225 D316	Porcelain, for AC600, C4 and 3X Plugs, 7/8"	1000-	1098- 1098- 1098-	141 141 141
D369	Wood Clamp, Spark Plug Wire (3 used)		1098-	141

		Serial	Number	
Part Number	NAME AND DESCRIPTION	No. 111 Type W	No. 113 Type W Special Pumping	Plate No.
	MAGNETO—Continued			
D403 D465 D1733R D1918 D1945 D1946R D2260	Key, Magneto Drive Flange, 3/16"x7/8" Gasket, Spark Plug Bracket, Magneto Support, Spark Plug Wires (Wood) (Large Hole) Dust Shield, Magneto Drive Flange Flange, Magneto Drive Collar, Magneto Drive	1000- 1000- 1000- 1000- 1000- 1000- 1000-	1098- 1098- 1098- 1098- 1098- 1098- 1098-	141 141 141 141 141 141 141
132R 135R 629R 2152R	Clamp, Timing Plate Hood, Magneto Washer, Slotted Hole, in Magneto Bracket Plate, Magneto Timing	$1000-\ 1000-\ 1000-\ 1000-$	1098- 1098- 1098- 1098-	141 141 141 141
	MAGNETO PARTS			
43 74 180 224 225 227 293 1638 1979 2710 3107	Screw for Top and Side Covers Nut, Plain, Armature Shaft Screw and Washer, Primary Lead Lock Washer for 225, 227, 5631 Screw, Distributor Bearing with Lock Washer Screw, with Lock Washer, Distributor Block Shim Washer under Breaker Bar Bearing Holder Screw (Short) Screw, for 8097, 8104, and 8445, to Breaker Base Thumb Nut, for Distributor Block Screw, with Lock Washer, Primary Lead	1000- 1000- 1000- 1000- 1000- 1000- 1000- 1000- 1000- 1000- 1000- 1000-	1098- 1098- 1098- 1098- 1098- 1098- 1098- 1098- 1098- 1098- 1098-	141 142 143 141 143 143 143 143 144 143
3378 3399 3494 3495 3496 3703 3794 3796	Screw, with Lock Washer for Ground Clip. Woodruff Key, for Distributor Pinion. Steel Shim for Rotor (.003" Thick). Steel Shim for Rotor (.005" Thick). Steel Shim for Rotor (.007" Thick). Steel Shim for Rotor (.007" Thick). Screw, with Washer, High Tension, Winding. Lock Washer, for 3378, 3796, 1979, 9588, 180, 3107. Screw, Breaker Bar Spring to Breaker Bar Lock Washer for Cam Screw.	1000- 1000- 1000- 1000- 1000- 1000- 1000- 1000- 1000-	1098- 1098- 1098- 1098- 1098- 1098- 1098- 1098- 1098-	$egin{array}{ c c c c c c c c c c c c c c c c c c c$
4212 4555 5631 7600 8001 8053 8097 8104	Strap, with Screw, Primary Lead. Screw, with Lock Washer, Short, Distributor Block. Drain Screen (Round). Magnets (Pair). Bearing Holder with Bearing Drive End. Finger Spring. Buffer Spring	1000- 1000- 1000- 1000- 1000- 1000- 1000-	1098- 1098- 1098- 1098- 1098- 1098- 1098-	148 148 141 142 148 148
8285 8338 8408 8445 8460 8559 8695	Thrust Button with Spring, Center of Distributor Block. Wick and Spring, Distributor Bearing. Ground Clip. Breaker Bar Spring. Screw, Breaker Base, Fastening. Distributor Pinion. Safety Gap Holder. Distributor Gear and Shaft.	1000- 1000- 1000- 1000- 1000- 1000- 1000-	1098- 1098- 1098- 1098- 1098- 1098- 1098- 1098-	148 148 148 148 148 148 148
8707 8873 8888 9228 9366 9432 9433	Ground Stud. Cam Screw. Holder with Wick. Distributor Disk, Complete. Cam, L. H. Collector Brush with Spring.	1000 - 1000 -	1098- 1098- 1098- 1098- 1098- 1098-	143 143 143 143 143 143
9588 9603 10048 14249 14264 14566	Lock Screw, Contact Screw Bracket Primary Lead Nut, Breaker Box Cover or Ground Stud Bearing Holder with Bearing Primary Lead Strap with Screw Distributor Bearing with Wick	1000- 1000- 1000- 1000- 1000- 1000-	1098- 1098- 1098- 1098- 1098- 1098-	14 14 14 14 14
14724 14752 14757 14791 14846 14847	Field Pole Cover Field Pole Structure. Breaker Box Cover, Complete. Insulation, Contact Screw Bracket Bushing, Bracket Insulation. Washer, Bracket Insulation.	1000- 1000- 1000- 1000- 1000- 1000-	1098- 1098- 1098- 1098- 1098- 1098-	14: 14: 14: 14: 14:

Da t		Serial	Number	Plat
Part Number	NAME AND DESCRIPTION .	No. 111 Type W	No. 113 Type W Special Pumping	P
	MAGNETO PARTS—Continued	700		
7537	Contact Screw with Point	1000	1098-	1
.8333	Screw, Safety Gap Holder	1000-	1098-	li
8832	Cam Wiper	1000-	1098-	1
9109	Screw, Contact Bracket, Fastening	1000-	1098-	1
6334	Washer, Armature Shaft (Tongued)	1000-	1098-	1
7196	Shim, Fiber, Distributor Gear	1000-	1098-	1
7397	Washer, Fiber, Retaining (for 27398)	1000-	1098-	1
7398 7422	Felt Washer, Breaker Base	1000-	1098-	1
8400	Breaker Base (replaces 14677)	1000-	1098- 1098-	1
8463	Spark Gap Protector (replaces 14428).	1000- 1000-	1098-	1 1
8539	Washer, Felt, for Back Plate (fits over Armature End)	1000-	1098-	
381	Dowel Pin for Back Plate	1000-	1098-	
3158	Felt Gasket for Distributor Block and Breaker Base	1000-	1098-	1
5238	Distributor Block	1000-	1098-	1
303 <b>4</b>	High Tension Winding	1000-	1098	1
035	Oil Hole Cover with Gasket	1000-	1098-	1
046	Side Plate with Gasket	1000-	1098-	1
048	Top Cover with Gasket	1000-	1098	1
051	Gasket for Side Plate	1000-	1098-	1
052	Gasket for Top Cover (Impulse End)	1000-	1098-	
063 066	Gasket for Top Cover (Distributor End)	1000-	1098-	]
164	Breaker Bar, Complete, with Point	1000-	1098- 1098-	1
489	Baffle, Micanite	1000- 1000-	1098-	
089	Housing and Back Plate.	1000-	1098-	ز ا
119	Gasket for Distributor Block.	1000-	1098-	
639	Washer, Oil Drain	1000-	1098-	l'i
252	Frame, Complete, with Oilers	1000-	1098-	1
056	Contact Screw Bracket, with Point	1000-	1098-	1
1335	Woodruff Key for Drive End	1000-	1098-	1
2003	Lock Washer for 3703 and 8460	1000-	1098-	
2716	Brass Washer for Ground Stud	1000-	1098-	1
2720	Lock Washer for Ground Stud	1000-	1098-	1
2727	Woodruff Key, Cam	1000-	1098-	1
2302	Oiler for Back Plate	1000-	1098-	1
	IMPULSE STARTER, ROTATING UNIT			
D302	Rotating Unit, Complete	1000-	1098-	1
637	Magneto Member, fits Armature Shaft	1000-	1098-	1
640 624	Washer (Special) for Coupling	1000-	1098 -	1
810	Lock Washer for 18404	1000	1098-	1
974	Cushion Spring (Short)	1000-	1098-	1
531 531	Cam Member	1000-	1098- 1098-	1 1
001		1000-	1090-	1
D 509	IMPULSE STARTER, STATIONARY UNIT	1000	1000	
D592 12	Stationary Unit, Complete Cover Screw, Bottom, with Lock Washer	1000-	1098- 1098-	1
372	Lock Washer for 1212, 18609 and 3258.	1000 1000	1098-	1 1
39	Screw with Lock Washer, Pawl Stop.	1000-	1098-	1
33	Lock Washer for 2139.	1000-	1098-	î
40	Spring, Oil Cover	1000-	1098-	Î
76	Flat Washer for 2139	1000-	1098-	li
746	Lock Washer for 29529	1000-	1098-	1
605	Cover, Housing with Felt	1000-	1098-	1
808	Felt Washer, Housing Cover	1000-	1098-	1
609	Head Screw with Lock Washer, Top Cover Plate	1000-	1098-	1
610	Pawl	1000-	1098-	1
615 616	Plunger	1000-	1098-	1
616 617	Pawl Pivot	1000-	1098-	1
618	Spring, Plunger Plunger Washer	1000-	1098- 1098-	1
619	Bearing, Plunger	1000- 1000-	1098-	1 1
620	Plug, Opposite Plunger Bearing.	1000-	1098-	1
	G, -FF	1000	1000	

		Serial Nu		P
Part Number	NAME AND DESCRIPTION	No. 111 Type W	No. 113 Type W Special Pumping	
	IMPULSE STARTER, STATIONARY UNIT—Continued			
633	Pawl Lever, Complete	1000-	1098-	]
644	Spacer. Pawl Lever	1000-	1098-	
656	Pawl Stop.	1000-	1098- 1098-	
124	Pin, Oil Čover	$1000-\ 1000-$	1098- 1098-	
981	Screw Plug, Inspection Hole	1000-	1098-	
$\frac{347}{529}$	Cap Screw, Starter Housing to Magneto	1000-	1098-	İ
089	Housing and Back Plate	1000-	1098-	
	AD830 CARBURETOR			
0830	Carburetor, Complete	1000-	$1098-\ 1599-$	
D1330	Body with Bushings	1599- 1599-	1599– 1599–	
149	Bowl, Casting	1599-	1599-	
$450 \\ 451$	Idle Plug	1000-	1098-	-
457	Gasket, Bowl Retaining Nut	1599-	1599-	
2500	Throttle Lever	1000-	1098-	
2501	Float Valve and Seat	1000-	1098-	
2502	Shaft, Throttle	1000- 1000-	1098- 1098-	
2504	Bushing, Throttle Shaft (Upper)Bushing, Throttle Shaft (Lower)	1000-	1098-1599	
2505 2507	Bushing, Throttle Shart (Lower)	1000-1599	1098-1599	
392	Pushing Fuel Line	1000-	1098-	
2530	Bushing, Throttle Shaft (Lower)	1599-	1599-	
348	Choker Disk	1000-	1098-	
3-0	Spring, Throttle Stop Pin	$1000-\ 1000-$	1098- 1098-	ĺ
I-18	Screw, Choker, Disk  Drain Cock	1000-	1098-	
1121 W	Float Washer and Screw	1000-	1098-	
)W	Clamp Scrow Throttle Lever, Adjusting	1000-	1098-	
7W	Retainer Screw. Throttle Lever and Bushing	1000-	1098-	ļ
ıw	Friction Bell	1000-	1098-	
5W	Screw Plug, Drilled Hole	$1000-\ 1000-1599$	1098- 1098-1599	
$_{ m 6W}$	Nut, Bowl, Retaining	1000-1555	1098-1098-	1
7W 3W	Lock Washer, Choker Disk Screw	1000-	1098-	
aw 4W	Gasket Bowl Nut	1000 - 1599	1098-1599	)
5W	Spring Nozzle Retainer	1000-	1098-	
7W	Stop Pin Throttle Lever	1000-	1098-	
$8\mathbf{W}$	Spring, Friction, Choker Lever	$1000-\ 1000-$	1098- 1098-	
$_{ m ow}$	Cork Float with Washer. Screw, Throttle Disk.	1000-	1098-	
0W 1W	Adjusting Screw, Throttle Lever	1000-	1098-	
$2\mathrm{W}$	Washer Choker Lever Friction Spring	1000-	1098-	1
$\ddot{s}\ddot{w}$	Gasket Float Valve Seat	1000-	1098-	
4W	Washer, Choker, Friction	1000-	1098-	1
5W	Lever, Float	1000- 1000-	1098- 1098-	1
6W	Disk, Throttle Gasket, Strainer	1000-	1098-	1
7 W 8 W	Gasket Rowl	1000-	1098-	١
9W	Pine Plug Hexagon Head	1000-	1098-	
0W	Pine Plug Headless	1000-	1098-	
$1 \mathrm{W}$	Lock Washer, Throttle Disk Screws	1000-	1098- 1098-	
3W	Drill Plug, 7/32"	1000- 1000-	1098- 1098-	
5W	Pin, Float Pivot	1000-	1098-	
$egin{array}{l} 0\mathbf{W} \ 1\mathbf{W} \end{array}$	Screw. Float. Bearing	1000-	1098-	
4W	Screw Choker Friction	1000-	1098-	
$\overline{7}\mathrm{W}$	Bowl. Casting	1000-1599	1098-159	9
21W	Nozzle	1000-	1098-	
23W	Idle Needle	1000- 1000-	1098- 1098-	
<b>Κ2458</b>	Load Needle		1098-	
ζ2460 ζ2462	Strainer Complete	1000-	1098-	
404	Gasket, Carburetor to Manifold	1000-	1098-	- 1

		Serial N	Jumber	
Part Number	NAME AND DESCRIPTION	No. 111 Type W	No. 113 Type W Special Pumping	Pl N
	AIR CLEANER AND STACK			
AD745	Cover Bail, Air Cleaner	1000-1197	1098-1197	1
AD775	Cover D1913R, with Bail, Air Cleaner	1098-1197	1098-1197	
AD827	Container, D1912R, with Filter Core Gasket	1098-1197	1098-1197	
AD949	Air Stack	1000-	1098-	l î
1D1002	Body, Air Cleaner	1098-1197	1098-1197	
D1003	Screen, Air Cleaner	1098-1197	1098-1197	
D1004	Filter Core. Air Cleaner	1098-1197	1098-1197	
D1218	Air Cleaner, Complete	1198-	1198-	lî
D1220	Body, Air Cleaner	1198-	1198–	i
D1221	Cup, Air Cleaner	1198-	1198-	1
1827	Washer, Cup, Retaining Bolt	1198-	1198-	ĺi
01747	Gasket, Filter Core	1000-1197	1098-1197	
)1748R	Hand Wheel, Ball Tightener	1000-1197	1098-1197	
1749	Bolt, Cover, Swivel	1000-1197	1098-1197	
1790	Gasket, Air Cleaner to Carburetor	1000-	1098-	
1829	Gasket, Air Cleaner to Cylinder	1000-1197	1098-1197	
1914	Gasket, Air Stack Flange to Air Cleaner	1000-1197	1098-1197	1
2220	Retainer, Air Cleaner Screen	1098-1197	1098-1197	
2375R	Support, Air Cleaner	1198-	1198-	1 -
2376R	Bracket, Air Cleaner Support	1198-	1198– 1198–	
2377	Gasket, Air Cleaner	1198-	1198– 1198–	
2378	Bolt, Cup, Retaining	1198-	1198- 1198-	
2379	Wing Nut, Cup, Retaining	1198-		
3151	Washer, Air Cleaner Cover Pin		1198-	]
7R	Washer, Air Cleaner Clamp Bolt.	1000-1197	1098-1197	
563R	Pin, Air Cleaner Cover to Body (Drilled)	$\substack{1000-1197\\1000-1197}$	1098-1197 $1098-1197$	
	TOOLS			
586	Gauge, Magneto Breaker Contact Points	1000	1000	١.
1083	Socket Wrench for Connecting Rod and Main Bearing Nut	1000-	1098-	]
2063	Flywheel Bolt Wrench	1000-	1098-	]
2064	Flywhool Bolt Wrongh Extension	1000-	1098-	]
2004	Flywheel Bolt Wrench Extension	1000-	1098–	:
258	GAS FUEL SYSTEM			
258	Solder Bushing, Carburetor	1098-	1098-	
D1305	Solder Bushing, Regulator	1098-	1098	1
D1306	Carburetor, Gas Fuel	1098-	1098-	١.,
D1306 $D1307$	Regulator without Primer	1098	1098-	١
D1307	Nipple, Restriction, Complete	1098	1098-	
	Hood, Gas Fuel, Complete	1098-		١
D13 <b>59</b> 392	Piston with Rings, 6-3/4", 5.5 Compression Ratio	1098-	1098-	1
	Solder Bushing, Fuel Regulator	1000-	1098-	1
417	Elbow, Regulator	1098-	1098	1
831	Cover, Governor Shaft, L. H., Bearing Housing	. <b></b>	1098	1
2497	Inlet, Manifold	1098-	1098-	
2498	Exhaust, Manifold	1098-	1098-	i
2149	Nut, Solder Bushing, Regulator Connection.	1098-	1098-	1
2149	Nut, Solder Bushing, Carburetor Connection	1098-	1098-	i
2150	Gland, Solder Bushing, Regulator Connection	1098-	1098-	i
2150	Gland, Solder Bushing, Carburetor Connection			

## CASTINGS SOLD ONLY AS ASSEMBLIES FOR MODELS NO. 111 AND NO. 113 TYPE W ENGINES

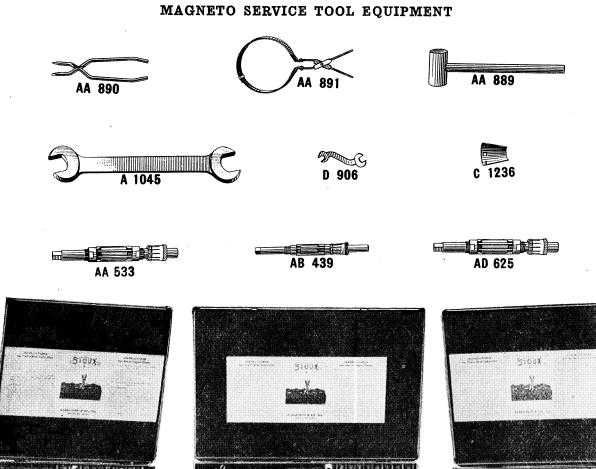
D54R Ge D71R Ge D88R Ta D92R Fa D281R Ta D319R Fil D363R Sc D654R Hc D1366R Hc D1601R Co D1670R Stu	ear with Bolts, Cam Shaft  ottom Tank with Studs, Radiator  ear with Bushing, Governor, Idler  appet Lever with Rivet  an Spider with Blades  appet Case with Plugs  iller Cap, Radiator, Complete  crew Head and Stud, Filler Cap  ousing, Water Pump Shaft, Rear Bearing, with Felt Washer and Retainer  ousing with Felt Washer and Retainer, Rear Fan Bearing.	AD112 AD99 AD179 AD49 AD466 AD86 AD97 	345 350 346 345 351 345 350 350 350	120 113 111 113 111 120 120
D54R Ge D71R Ge D88R Ta D92R Fa D281R Ta D319R Fil D363R Sc D654R Hc D1366R Hc D1601R Co D1670R Stu	ottom Tank with Studs, Radiator ear with Bushing, Governor, Idler appet Lever with Rivet an Spider with Blades appet Case with Plugs iller Cap, Radiator, Complete crew Head and Stud, Filler Cap ousing, Water Pump Shaft, Rear Bearing, with Felt Washer and Retainer ousing with Felt Washer and Retainer, Rear Fan Bearing.	AD112 AD99 AD179 AD49 AD466 AD86 AD97 	346 345 351 345 350 350	113 111 113 111 120 120
D71R	ear with Bushing, Governor, Idler appet Lever with Rivet an Spider with Blades appet Case with Plugs appet Cap, Radiator, Complete crew Head and Stud, Filler Cap ousing, Water Pump Shaft, Rear Bearing, with Felt Washer and Retainer ousing with Felt Washer and Retainer, Rear Fan Bearing.	AD99 AD179 AD49 AD466 AD86 AD97 - AD220 AD796	345 351 345 350 350 350	111 113 111 120 120
D88R Fa D92R Fa D92R Fa D319R Fil D363R Sc D654R Hc D1366R Hc D1601R Cc D1670R Stu	appet Lever with Rivet an Spider with Blades appet Case with Plugs iller Cap, Radiator, Complete crew Head and Stud, Filler Cap ousing, Water Pump Shaft, Rear Bearing, with Felt Washer and Retainer ousing with Felt Washer and Retainer, Rear Fan Bearing onnecting Rod and Cap with Piston Pin Bushing	AD179 AD49 AD466 AD86 AD97 - AD220 AD796	351 345 350 350 350	113 111 120 120 119
D92R Ta D281R Ta D319R Fil D363R Sc D654R Hc D1366R Hc D1601R Co D1670R Stu	an Spider with Blades. appet Case with Plugs iller Cap, Radiator, Complete crew Head and Stud, Filler Cap ousing, Water Pump Shaft, Rear Bearing, with Felt Washer and Re- tainer ousing with Felt Washer and Retainer, Rear Fan Bearing onnecting Rod and Cap with Piston Pin Bushing	AD49 AD466 AD86 AD97 - AD220 AD796	345 350 350 350	111 120 120 119
D281R Ta D319R Fil D363R Sc D654R Hc D1366R Hc D1601R Co D1670R St D1706R Pu	appet Case with Plugs Iller Cap, Radiator, Complete Frew Head and Stud, Filler Cap Fousing, Water Pump Shaft, Rear Bearing, with Felt Washer and Retainer Fousing with Felt Washer and Retainer, Rear Fan Bearing Foundation Rod and Cap with Piston Pin Bushing	AD220 AD796	350 350 350	120 120 119
D363R	erew Head and Stud, Filler Cap ousing, Water Pump Shaft, Rear Bearing, with Felt Washer and Re- tainer ousing with Felt Washer and Retainer, Rear Fan Bearing onnecting Rod and Cap with Piston Pin Bushing	AD97 AD220 AD796	350 350	120 119
D363R	erew Head and Stud, Filler Cap ousing, Water Pump Shaft, Rear Bearing, with Felt Washer and Re- tainer ousing with Felt Washer and Retainer, Rear Fan Bearing onnecting Rod and Cap with Piston Pin Bushing	AD220 AD796	350	119
D1366R Hc D1601R Co D1670R Str D1706R Pu	tainer ousing with Felt Washer and Retainer, Rear Fan Bearing onnecting Rod and Cap with Piston Pin Bushing	AD796		
D1366R Hc D1601R Co D1670R Str D1706R Pu	tainer ousing with Felt Washer and Retainer, Rear Fan Bearing onnecting Rod and Cap with Piston Pin Bushing	AD796		
D1601R Co D1670R Str D1706R Pu	onnecting Rod and Cap with Piston Pin Dusning	AD796	351	
D1601R Co D1670R Str D1706R Pu	onnecting Rod and Cap with Piston Pin Dusning			
D1670R Str D1706R Pu		AD644	344	
D1706R Pu	rainer. Oil Pump	AD700	347	
Diffood D	rainer, Öil Pumpulley Hub with Bushing and Pin	AD908	351	119
D1706R   Pu	ulley Hub with Bushing	ADIZI4	351	119
D1716R   Cv	vlinder. Complete, with Studs	AD788	345	
D1718R Cv	vlinder Head with Valve Guides and Studs	AD789	346	
D1725R   He	ousing, L. H., Main Bearing with Caps, Bolts and Nuts	AD733	344	
D1750R Cr	rankshaft with Gear, Bearing, Inner Race and Balance	AD838	344	
D1754R Di	isk, Clutch, Driving, with Cap Screws	AD749	352	122
D1784R. W	Vater Pipe, Cylinder, to Radiator	AD860	350	
D1912R   Co	ontainer with Core Gasket, Air Cleaner	AD827	356	146
D1913R   Co	over with Bail. Air Cleaner	AD775	356	146
D1970R   Fl	lywheel, with Bolts and Dowel Pin	AD852	344	108
D1985R H	ousing, R. H., Main Bearing with Caps, Bolts and Nuts	AD703	344	
D2123R FI	lywheel Spacer with Oil Seal Washer	AD935	344	
D2166R Cr	rank Case, Complete, with Studs	AD963	344	
D2270R Cr	rank Case, Complete, with Studs	AD1054	344	
D2289R Pr	ulley Brake with Lining	.  AD1023	352	122
D2295R Pu	ump Body and Water Pipe with Bushings and Studs	AD1025	350	
D2306R Pu	ulley Hub with Bushing and Pin	AD1067	351	119


Illustrations of repair parts for the Type W Engines are grouped with Model D Tractor Repair Parts. See pages 280 to 323 inclusive.

# SERVICE TOOL EQUIPMENT


Part Number	NAME AND DESCRIPTION	Plat No.
	SERVICE TOOL EQUIPMENT	
A1045 AA511 AA533 AA889 AA890 AA891 AB439 AD625 AD978 AD978 AD981 C1236 D906	Wrench, Rear Axle Bearing, Adjusting Reamers, Valve Seat, Combination Set (all Series of Models A and B Tractors) Expansion Reamer, Piston Pin (all Series Mödel A Tractors) Lead Hammer Expander, Piston Ring Compressor, Piston Ring Expansion Reamer, Piston Pin (all Series Model B Tractors) Expansion Reamer, Piston Pin (Model D Tractors and Type W Engines) Reamers, Valve Seat, Combination Set (Models D and GP Tractors and Type W Engines) Reamer, Valve Seat (Model D Tractors and Type W Engines) Compressor, Valve Spring (Model GP Tractor) Wrench, Carburetor (9/16"x5/8")	15 15 15 15 15 15 15 15 15 15 15

Part Number	NAME AND DESCRIPTION	Magneto Used On	Pla No
	MAGNETO SERVICE TOOL EQUIPMENT		
A743 A744 A745	Cupped Washer, Inserting Tool. Wood Washer, Inserting Tool. Collector Ring Driver.	R-2 R-2 R-2	15 15 15
A746	Contact Point Setting Gauge	R-2	15
1747	Armature Clamp	R-2 RV R-2 RV	
1748 1749	Impulse Coupling Wrench		18
A749 A750	Inner Race Driver		15
A751	Outer Race Driver	RV	
A752	Plate to Hold End Cap	RV	
1753	Tool to Press Out Distributor Race	RV	
754	Tool to Press On Distributor Race	RV RV	
1755	Adapter for Pulling Rotor Inner Race (Nut End)	RV	
1756 1757	Adapter for Pulling Rotor Inner Race (Gear End)	Split.	1
1757 1758	Cam Puller Sleeve Pins	Split.	1
1759	1 Lb. Can Grease	Split. R-2 RV	$' \mid 1$
1760 1760	1 Pt. Can Gasket Cement	Split. R-2 RV	1
761	1 Pt. Can Insulating Compound	Split. R-2	1
1762	1 Pt. Can Gun Metal Black Paint	Split. R-2	$\begin{bmatrix} 1 \\ 1 \end{bmatrix}$
1763	1 Pt. Can Clear Lacquer	Split. R-2 RV Split. R-2 RV	$r \mid \frac{1}{1}$
A764	No. 3 Rawhide Mallet	RV	$r \mid \frac{1}{1}$
11098	Contact Point Wrench	RV	
11099 1 A 443	Collector Ring Puller, Complete		1
AA443 AA444	Spring Coiling Tool	D 0 DT	
A445	Impulse Coupling Puller	R-2 RV	
A446	Impulse Coupling Nut Wrench	. R-2 RV	
A447	Outer Bearing Race Puller, Complete	RV	
A448	Inner Bearing Race Puller, Complete	RV	
AA449	Cam and Bearing Puller (2 Jaw)	Split.	, 1
A450	Snap Ring Pliers	R-2 RV	
AA451	Magnet Keepers (Set)	Split. R-2 RV	
A709	Charging Block	T.V	'   ¹









AD-978



AD-981

Plate No. 158




Plate No. 159

					**
					1 de 1 de 1 de 1 de 1 de 1 de 1 de 1 de
,					
					* . *.
				***	
					14.
				,	
					21 ( 34)
			,		
	8	*			
	3			1	

					No.	No.	No.	No.	No
A		A129	6	A263	15	A369	7	A488	39
A		A130	6	A264	16	,	12 13	A489	11:
5R	16	A131	6 18	A272A274	13 6	.·	13 14	A489	2
9R	23	A133	19	A275	21		87	A491R	21
10R	16		22		175		90 92	A492	34
11R	40 15	A134	19	A283	21	A370	12	A495R	
12R	40	A135	13	A284	5	A371	12	A496	9
		A136	7	A285	12	A374	10	A497	13
17R	40 13	A139	6 9	A286	12 90		162 243	A499	2
19R	40	A140	29	A288	21		348		102
20R	13		107				0.40	A505	2:
21R	13	A141	13	A289	21 22	A375	348 21	A506	2
22R	40	A142	14	A302	5	A378	14		100
23R	40	A144	12	A303	5	A382	12	A507	2
25R	9	A147	14 29	A307	10	A384	6 11	A508R	10 4
27R	5		92	A309	33		**	A509	1
			107		110	A386	6	A510	1
29R	40	A149	19		111	A388	9	1514	1:
80R	40 40	A150	15	A310	33 93	A389	22 11	A514	1
31R	40 6	A151	19		110	A393	12		24
6R	6		96		111		90	A516	
	_	A152	19	A311	33	A 204	91	A 510	24
1R 2R	7	A155	5 9	A312 A313	34 33	A394	21 175	A518	24
3R	7	A156	14	A313	34	A395	12	A519	
	24			,	110	A396	21	1	8
5R	7	A166	15		111 269	A399	5 5		24
6R	9	A169	15 12		403			A520	
1R	11	A172	6	A316	34	A403	7		8
2R	11	1	86	A317	35 101	A404	6 6	A521	24
3R	40 40	A173	6		178	A405	16	A341	2
5R	11	A174	9		272		18		8
		1	242	A318	35	A407	12		10
6R	21	A175	28 6	A319	5 35	A408	9	A522	24
87R	40 8	A176	9	A320	112	A408	16		8
9R	22	A178	6			A412	16	1.500	24
0R	23		86	A321	19 96	A413	18 19	A523	8
	101	A179	9	A324	96 36	A415	19 15		24
8R	40	A181	8	A324	113			A524R	
9R	14	A182	11	A326	37	A418	13		
'2R	40 7	A183	8	A327	274 37	A420	13 9	A525R	2 2
4R	7	A184	7	A341	113	A423	5	A527	2
	12	A187	16		274	A424	5	A531R	1
reD	10	A188	5 11	A329	23 37	A425	6	A532	9
6R	16 249	A189	5		31	A425	6		
7	16			A330	37	A428	7	A534	
8R	13	A192	11	1	113	A429	7	A535	24
9R	40 8	A198	13 15	A333	23 100	A432	11		34
OIL	87	A202	23		101	A433	11	A539	1
		A212	23	A334	23	A434	11	A540	1
31R	20			il	100 38	A435	21 7	A542	1
32R	98 13	A215	20 98	A335	38 38	A437A438	14	A543	1
5R	40	A216	23	ii .		1		A544	1
RR	19	A217	23	A337	38	A439	7 19	A545	1
9R	19	A222	23 101	A341	115 115	A441A442	19	A546K	i
4	14	A230	111	A343	3 <b>9</b>	1	89		
.01	12		90	A345	19	A443	10	A548R	1
02	40 5	A 224	6	A348	18 19	A444	28 187	A549	1
04	6	A234	7		96			A551	2
		A239	13	1	97	A445	11	A552	2
.05	6	A241	8		252	A446	11 28		10
.07	40 260		18 87	A350	13	A447	187	A554	2
10,,,	22	A242	15		92	A448	11	A556R	1
13	14			A351	13	A454	6	A557	1 2
14	15	A244	7 8	A352	13 352	A461	236	A330	10
15R	14	A245	6	A353	13	A464	7	A559	2
l <b>18.,,</b>	8	A253	6	A354	9	A465	10		10
19	14	A256	5	1	29 107		243 348	A561	2
	14 86	A257	21		242	A470	24	A562	2
		A258	243			1	102	A564	2
120	14		356	A355	6	A 471	24	A565R	2 2
124	15 6	A259	10 162	A356	6 8	A471	24 102	A567	2
		1200	162	A357	21	A473	16	A568	2
	6								
126	86	A260 A261	12		175		33	A569	
126	86			A363	175 16	A486	33 16 6	A569	4 2

Part No.	Page No.	Part No.	Page No.	Part No.	Page No.	Part No.	Page No.	Part No.	Par
A572		A643	30	A700	25	A722	25	A817R	30
	106 266	A644	107 30		26 102		26 102	A818	10
		l	107		103		104	A819	30
A574	29 106	A645	30 107	A701	182 25	A723	182 25	A821 A824	30 40
<b>4575</b>		A CACD		Alvan	26	A123	26		
<b>A577</b>	28	A646R	30 107		102 103		102 104	A825	13 92
A579R	12	A647	30 107	A 700	182	A724	182	A828R	40
		A648	30	A702	25 26	A724	25 12	A829	10
.581	15 15	A649R	107 30		102 103	A727	5 30	A832	2
<b>583</b>	15	li	107		182	A731	40	A836	1:
1584	87	A650	30 107	A703	25	A733	40	A837	1
<b>.585</b>	35	A652		11100	26	A734	37	A841	1
.586	8	A652	18 30		102 103	A743	113 359	A842R	1:
587R	87 40	A654	107 30	1.704	182	A744	359	A844	1:
<b>588</b>	6	li .	107	A704	25 26	A745	359 359	A845R	1:
594R	40 35	A655	30 107		102 103			A850R	2:
	40				182	A747	359 359		10
.596	13 14	A659	30 107	A 705	25	A749	359	A871	3
597	13	A660R	30	A705	26	A750	359 359		3- 11-
598 599	13 14	A661	107 30		102 103	A752	359	A875	11
600	14	i i	107		182	A753	359		2 9:
601	7	A662R	30 30	A706	25 26	A754	359 359	A876	2º
602	7				102	A756	359	A877	2
603	13 13	A664	30 30		103 182	A757	359		2 9
604	13 13	A667	30			A758	359		9
003.,,	92	A668	107 30	A707	25 26	A759	359 359	A879R	11
606R	13	A669	107 30		102	A761	359	A880	20
607	13	A005	107		104 182	A762	359	A881	9
608	92 13	A670	30	A708	25 26	A763	359 359	A882	9
000	29	1	107		102	A764	25	A882	9
	92 107	A671	30 30		104 182	A766	25 26	A886	9
609	16	A674	30	A709	25		102	A007	9
610	16 18	A675	34		26 102		104 182	A890	2
611	16	A676	19 30		104 182	1707		A891	9
	18		97			A767	25 26		2: 9
612	16 18		252 266	A710	25 26		32 103	A892	2 9
616R	6	A679	30		102		104	A893	2
617	23	A680	107 30		104 182		109 183	A894	9
	101		107	A711	25	A768	25	A034	2
619	23	A684R	17 17	A712	25		26 103		10 10
621	101		95		26		104		18
	107	A686	17		102 104	A769	183 25	A902R	
622R	29 29	A687	95 17	A 712	182		26	A903	
624	33		95	A713	25 25		103 104	A904	1
625R	29	A688	28 187	A715	25	A 770	183	A907	i
626	29	A690	28	A/15	26	A770	25 26	A908	
627R	29 29	A692	187 25		102 104		103 104	A909R	1
630	29		26		182		183	A910R	1
631	29		102 103	A716	25 26	A772	7	A911R	4
632	29		182		102	A774R	29		
633	107 29	A693	25		104 182	A775R	106 29	A913	1
634	33 111		182	A717	25		106	A917	1
635	30	A694	25 182		26 102	A776	21	A918	1. 2:
636	40	A695	25 26		104		99	1	
	116		102	A718	182 25	A777	20 98	A920R	4
637	30 107		103 182		26 102	A782A792R	10 24	A922	1
638	30	1.000			104	1	101	A923	1:
639	107 30	A698	25 26	A719	182 25	A800	30 107	A927	1
640	107		102	1	1	A808	11	A928 A929R	2
<del>01</del> 0	30 107		103 182	A720	25 25	A810	16	A929R	2
641	30	A699	25		26	A811	15	A932	i
642	107				102 104	A812 A813R	15 16	A933	
	30	· i			182	A815R	16		1

Part No.	Page No.	Part No.	Page No.	Part No.	Page No.	Part No.	Page No.	Part No.	Pa N
934	22	A1049	22	A1160	15	A1226	31	A1343	2
936	22	A1050R	41	A1161R	41	A1227	32 109	A1344	1
937R	22 22	A1051R	21 21	A1162 A1163	19 19	A1228	32	A1358	î
336		A1053	37				109	A1359	2
939	22 254		113	A1168	19 19	A1229	35 112	A1363R	1
940		A1055R	19	A1169	41				9
042R	8	A1056	19	A1171	7	A1230	32 109	A1364	1
	13 87	A1057	24	A1172	7	A1231	32	A1365	1
43	22	A1062 A1066	17 41	A1174R	7		109	A1366	]
44R	8	111000		A1175	7 12	A1232A1233	32 12	A1367	3
	87	A1078	24	A1176	12		32		
45	8	A1079	24 24	A1178	12	A1234	32	A1368	;
46R	22 99	A1081	24	A1180R	12	A1235R	20	A1369R	
47R	8	A1084R	18 95	A1181	12		98	A1370R	
48	8		33	A1182A1183	12 7	A1236R	20 98	A1371R	١,
49	•	A1085R	18	A1184	8	A1241	7	A1372	
50R		1.1000B	95 18	A1185	8	A1242	29 106	A1373R	
51	33 110	A1090R	95	A1186	7	A1247	11		
52 <b>R</b>	20	A1091	16	A1187	8		90	A1374	
55	20	A1098	359 359	A1188 A1189	8 8		244 350	A1375	
56		A1000			_				
58	8	A1100R	41	A1190	8 7	A1248	11 90	A1376	
59R	87 41		116 20	A1196	9		244	A1377	
63	24	A1101	97	A1197	8	11050	350	A1378	
68	24	A1102	25 26		13 87	A1252	10 35		1
	1		103		241	A1258	23	A1381	
70	28		104		346 352	A1259	23	A1382	
71	28 41	A1103	183. 25	A1198R	41	A1260	23	A1386	
75	18	AIIOS	26		116	A1265	18 18	A1387	١.
76R	18		103 104	A1200	32	A1266	18	A1401	
<b>31</b>	18		183		109	A1272R	41	A1402	
20	96 18	A1104	25	A1201	32 109	A1277R	41	A1403	
82 83	18		26 103	A1202	32	A1278	9	A1405	
	96		104	A1203	109 32	A1279R	9	A1406	
84R	1110		183	A1203	109	A1281	16	A1408	1
85	18	A1105	31	A1204	32		41	A1409	
	19 96	AIIO	108		109	A1282R	16	A1411	
	"	A1108	36 5	A1205	32	A1284	11	11410	
86	18	A1110 A1112 A1113	29	A1206	109 32		90 244	A1412	
	19 39	A1113	29		109		350	A1414	
	96		29	A1207	32	A1286	23 41	A1415	
87		A1114 A1116	29	A1208	109 32	A1289R	116		
88R	18 19	A1123	41		109		_	A1417R	
	96	A1128R	41	A1209	32 109	A1290	7 7	A1418	
89		A1129	21			A1293 A1297R	16	A1419	
96	44	A1130	21	A1210	32	A1297R	20 97	A1426R	
97		A1131	21 20	A1211	109 32	A1298	95	A1427R	
99	23 23	A1132	20	<b>I</b> .	109		20		1
000	23	A1133	37	A1212	32 109	A1300R	20 23	A1428R	1
002		A1134	102	A1213	32		100	A1429R	
oos D	_	A1141R	102 41		109 32	A1308	41 16	A1430R	1
003R		A1142	6	A1214	109	A1310	16	A1431	
006	41	A1143R	6	1.1015	i		16		1
010 013	10	A1144	9	A1215	32 109	A1311	16	A1432	
VAU	1	A1146R	41	A1216	32	A1316	23	1	1
014		A1147 A1148R	5 9	A1217	109 32	A1317	101 35	A1433	1
.020	23 100	A1149	9		35	li .	112	A1434	
025	39			A 1010	109 32	A1318	41	A1435	1
031	29	A1150R	9	A1218	31	A1319	18	1	1
032	29	A1152	9		108	1	96	A1436	1
033	29	A1153	15	A1220	31	A1321	18 18		
034	. 8	A1154	15		108	A1323	18	A1437	١.
1035 1036R		A1155R	15	A1221	32 32	A1324	96 41	A1438	1
037		A1156	15	A1222	32	1		1	1
	-	A1157		A1224		A1325	16	A1439	1
044R		A1159	15	A1225	31	A1326	94 23	A1440	
046	25			111111111111111111111111111111111111111	108	A1326	23		1
047R	183				191 267	A1341	23 23	A1441	1
	41	II .	1	11	401	ALUX4	1 20	II .	1 *

Part No.	Page No.	Part No.	Page No.	Part No.	Page No.	Part No.	Page No.	Part No.	Pag No
1442R	41	AA359	8	AA428	26	AA559	16	AA787	21
.1444	30 107		160 241		103 104	AA564	12	AA789	28 28
1445R	30 107	AA360	8 28		183	AA565	11	AA791	28
1446	30			AA429	26	AA567	22 99	AA792	14
1447	107 30	AA362	28 11	AA431	183 11	AA568	22 20	AA793	14 8
	107	AA371	13 10	AA432	31 11	AA577	10	ARIOT	13
1448	34	AA376	6	AA435	6	A A E 70			87 91
1449	110 30	AA379	23	AA437	6	AA578	27 28		346 352
	107	AA380	22	AA443	359	AA580	27 27	AA795	11
1450	30 107		175 254	AA444	359 359	AA582	18	AA796	90 11
1451 1452	34 30	AA381	21 5	AA446	359	AA583	10		90
1452	107	AA382	17	AA447	359	AA584	18 18	AA797	14
1453	30	AA392	28	AA448AA449	359 359	AA586	18 19	AA798	14 10
1433	107	AA393	28	AA450	359		96	I A A 804	
		AA394	28 187	AA451	359	AA587	7 13	AA807	19
		AA395	28	AA452	29			ll .	
AA		AA396	187 11	AA454	31 10	AA591	24 24	AA813	
		AA397	5	AA456	89 10	AA595	24	AA817	1:
<b>\</b> 200	27	AA397	18	AA459	28	AA596	24 23	AA818	1:
A201	24 10	AA401	171 30	AA461	106 10		23		
	349	AA402	30			AA599	10	AA823	
A205	12 14	AA404	30 107	AA462AA463	10 5	AA603	11 10	AA825	3: 10:
				AA464	6	AA604	10 23	AA826	3
A219	27 6	AA408	30 107	AA465	6 24		23	AA827	109
<b>A229</b>	7	AA414	25		101	AA607	23		10
A231	12 13		26 103	AA468	24	l	18 23	AA828	3:
A235	13		104 183	AA472	101 7	AA612	20 16	AA829	10
1237	5	AA415	25	AA474	28	AA618	5		10
\23 <b>9</b> \ \242	5 5		26 103	AA475	10 24	AA623	10	AA830	3: 10:
244	5		104	1		AA624	10 10	AA831	3
<b>A246</b>	5	AA416	183 25	AA478AA480	24 31	AA625AA631	29 20	AA832	10
<b>A248</b>	22 22		26 103	AA483 AA488	17	AA632	20 21		10
A249	11		104	AA498	31 31	AA633	20		19 26
<b>A255</b>	7	AA417	183 25	AA499	10	AA648	20 20	AA833	3
A266	10		26		89	AA649	97 97	AA834	3
A267 A268	10 12		103 104		162 243	AA650	97		10
A270	10 89		183	AA503	349 15	AA661	16	AA835	3
A271	10	AA418	25	AA504	16	AA663	20		108 26
<b>4</b> 272	10		26 103	AA505	16		98 172	AA836	108
<b>A280</b>	10		104	AA506	16		173	AA837	3
A281	10 10	AA419	183 25	AA508	96 5	AA664	254 18		10
A283	9		26 103	AA509	16	AA665	16 16	AA838	3
A286	5		104	AA511	359 10	li .	94	AA839	10
A295	22 20	AA421	183 25		89 162	AA670	9	AA840	10
<b>A299</b>	7	117341	183		243	AA692	24	AA843	!
A300	7	AA422	25		349	AA693	24 18	AA847	9
A314			26	AA518	10	l .	95		
4318	23 19		103 104		89 162	AA701	18 95	AA858	24 32
A320	23 5	AA423	183 25		243 349	AA702	7		267
		AATO	26	AA519	10	AA709	359	AA883	90
A325	11 12		103 104		89 162	AA729	20		244
A331	16		183		243	AA730	97 20	AA886	350 11
A335	10 89	AA424	25	AA520	349 16		97	AA887	28
	162		26	AA523	12	AA737	5 5	AA000	1
	243 349		103 104	AA524	12	AA743	27	AA889	359
A345		AA425	183 25	AA525	11 11	AA744	27	AA890	359 359
A348	28	AA425	26	AA533	3 <b>59</b>	AA755	21	AA899	17
A352			103 104	AA534	6 6	AA756	22 13	AA901	24
A354		1 1 426	183			ii .	14	AA902	24
A357	9	AA426	25 26	AA551	8 13	AA758	13 14	AA905	23 24
	88	II	1	AA556	14	I		AA908	24

Part No.	Page No.	Part No.	Page No.	Part No.	Page No.	Part No.	Page No.	Part No.	Pag No.
AA917	17	AB227	89	AB380	27	AB632	96	AC166	154
1.000	94	AB228	89		103 104	AB635	94 93	AC171	175 184
A933	17 9	AB229	90 90	AB383	27	AD636	93	AC176	166
	_	AB232	88		103	AB639	85	AC177	155
A945	17 11	AB233	88	AB384	104 27	AB641	97 98	AC178	163
A302	90	AB235	100	112001	103	AB643	89	AC181	157
	244 350	AB237 AB238	105 105		104	AB644	100	AC183	162 172
A956	23	AB239	105	AB385	103	AB649	105	AC188	173
A958	6	AB241	98	AB386	27 103	AB655	101 101	AC193	155
A970	20	AB243	99		104	AB659	101	AC194	155
A971	22	AB244	97	AB388	105	AB667	95	AC197	172 158
A973	23 23	AB246	85 85	AB389	105 105	AB676	96		130
	101	AB251	85	1 .	90	AB677	96 96	AC205	162 243
A976	19	AB253	85	AB403AB408	99	AB678	96	AC208	172
A977	19	AB256	91	AB410	99	AB688	98	AC210	189
A987	24	AB259	91 91	AB411	20 97	AB689	28	AC212AC213	168 168
A1002	16 5	AB262	92	AB415	98		106		170
A1021	24	AB264	87	AB417	90	AB690	93 85	AC226	159 162
		AB265	93	AB419	89	AB706	24	1 AC 222	189
A1022	24 23	AB271	86 86	AB427	98 99	AB707	102 27	AC229 AC237	166 166
A1027	24	AB273	96	AB428 AB429	97	AB/0/	104		
A1028	24 23			1	07	A D 710	94	AC242	178 178
A1032,	23	AB279	96 96	AB437 AB439	97 359	AB718	101	AC251	156
A1034	24	AB284	9	AB451	99	AB737	101	AC255	154
A1035	24 20	AB286	88 88	AB452	97 86	AB740	101 101	AC256	156
i	97	AB287	88	1				AC257	156
A 1046	20 6	AB288,	88	AB473	95 21	AB743	101 91	AC260	190 168
A1047	•	AB289	88		98	AB750	91	AC274	157
<b>A1050</b>	7	AB290	88	AB475	94	AB770	100	AC276	156 158
A1051	17	AB291	88 9	AB476	86 87	AB//1	97		130
1052	94 17		88			AB774	101	AC282	177
A1056	17		242	AB486	100 99	AB775AB777	105 96	AC283 AC284	158 179
	94	AB294	87	AB511	85	AB778	96	AC285	179
A1058	17	AB295	87 90	AB514	85 85	AB782	101	AC286	177
	94	AB297	90	Abdis	88	AB784	101	AC300	180
A1067	16 16	AB299	101	AB517	85	AB785	101 101	AC301	180 180
A1078	17	AB310	86	AB518	12	AB805	97	AC306	180
A1079	19	AB311	86	1	91	AB806	94	AC335	17 170
A1084	24	AB312	92 92	AB519	106 85	AB819	102		170
	102	AB318	90	AB543	85	AB820	102	AC344	158 173
	257 352	AB319	85	AB544	90	AB822	105 95	AC346 AC350	168
A1087	17	AB320	85	AB545	105	AB827	102	AC351	177
A1088	17 31	AB322	86 89	AB546	93 96	AB828	102	AC352	22
A1103	107	AB324	89	AB552	101	AB834	95	110002	100
A1104	31 107	ADon	87	AB560	93	AB846	108	AC371	175 173
	107	AB325	9	AB565	92			AC374	178
A1105	31	1 Door	88	AB566	92 96	AC		AC375	178 189
	107	AB327	105 96	AB567	96 96	AC			103
A1108	31 107		101	1		1.67	100	AC387	190
A1111	31	AB331	105	AB570	96 91	AC7AC48	168 172	AC388	190 190
A1121	15 13	AB332	105	AB579	100	AC49	165	AC397	168
		AB336	24 102	AB580	100 91	AC71	167	AC398	168
A1124	14 24	AB338	92			AC72	167	AC401	170
A1130	24	AB339	93 107	AB585AB590	92 90	AC73AC79	167 166	AC408AC416	174 174
		AB344	107	AB592	85	AC80	156	AC427	175
		AB345	107	AB594	91 87	AC81	156	AC428	175
<u> </u>		AB347	107			AC102	162	AC429	175
$\mathbf{AB}$		AB354	90 85	AB606AB609	89 10		243 349	AC431	162 243
		AB355	85 85		89	AC116	162		345
B209	86			AB610	90	AC119	21	AC422	348
B210	102	AB357	89 98	AB611	89 89		98 173	AC432	179 161
B212	99	AB360	93	l .			254	AC435	164
B213		AB361	94 95	AB613	89 85	AC123	163 154	AC436	169
	99			AB616	105	ll .		AC437	169
D010	99	AB378	98 27	AB618	97 101	AC130	166 168	AC438	158 173
B218	99	AB379	103			AC150	168	AC441	158
B221			104	AB625	101	AC161	154		179

Part No.	Page No.	Part No.	Page No.	Part No.	Page No.	Part No.	Page No.	Part No.	Page No.
AC445	9 161	AC745	188	AC971	157	AD41	162	AD289	244
AC446	166	AC752	188 169	AC977	165	AD44	243 162	AD290	161 242
AC451	161 169	AC753	169 164	AC988	162 187		243 244	AD292	246
AC456	155	AC762	160	AC1019	173 175	AD45	244	AD297	263 264
AC457	154	ACIOZ	241	AC1021	154	AD49	245	AD298	236
AC458 AC478	167 187	AC763	347 155	AC1032	179	AD51	351 244	AD299	236
AC491	163	AC764	155 239	AC1033	179 177	AD53 AD60	238 238	AD300 AD302	239 259
AC494 AC503	163 169	AC768	162	AC1054 AC1059	180	AD64	238	AD303	354 260
AC504	169	AC769	162	ii .	190 191	AD76	236		
AC513	21 173	AC770	162 163	AC1062	21 173	AD77	244 162	AD305 AD308	236 264
AC520	159	AC772AC774	163 173		254	AD81	244 254	AD309	264 264
AC559	169 179	AC775	175	AC1065	177	AD84	239	AD314	249
AC562	179	AC777	164	AC1067 AC1070	175 95		345	AD315	249
AC564	156	AC779	164 177	AC1079	170 10	AD86	163 244	AD319 AD320	250 162
AC566 AC567	156 156	AC782	164		89 162	AD87	350 278		244
AC570AC579	169 193	AC785	163		243	AD92	248	AD337AD338	236 236
\$	268	AC786AC787	163 162	AC1080	349 10	AD93	248 162	AD339	236
AC582	177	AC788AC789	163 168		89 162		163 244	AD341 AD343	256
AC583	177 171	:	189		244		350		189 264
AC592	171	AC790	177	AC1088	349 21	AD98	238	AD344AD346	256 246
AC594	190	AC799AC802	264 179		98 173	AD99	345 240	AD348	239
AC600	24 102	AC803	175 179	AC1093	188 188	AD100	346	AD349	239
4	157			AC1096	188	AD101	249 237	AD351 AD352	250 246
	179 257	AC811AC817	179 169	AC1097	188	AD102	155 237	AD357	250
AC602	352 178	AC818AC821	169 179	AC1103	170 169		250	AD365	256
AC603AC610	179	AC822	179	AC1107	169	AD103	239	AD366	249 247
AC611	185 159	AC826	178	AC1108	169	AD104	238 345	AD368	246
AC612	160	AC827AC828	179 179	AC1110	169 169	AD107AD110	260 263	AD370 AD371	257 257
AC619	156 156	AC830	173 21	AC1112 AC1113	155	AD112	244	AD379	265
AC623	159	ACOTI	173	AC1114	155 155		350	AD380	246 237
4.023	159	AC850	179	AC1115	155	AD113AD115	253 188	AD383	236
AC631AC639	173 155	AC851AC854	158 158	AC1116	155 155	AD116	263 257	AD391 AD393	238 245
AC640	167	AC855AC857	169 184	AC1118	155	AD117. AD119	236	AD399	239
AC644AC645	177 154			AC1166	162		264		245
CCAC	1	AC861	178 179	AC1167AC1168	189 188	AD122AD123	257 257	AD400	251 249
AC646	154 17	AC874AC885	179 21	AC1169	188 188	AD162AD170	256 242	AD408	
	95 170	ACCOUNTY TO THE PARTY OF THE PARTY OF THE PARTY OF THE PARTY OF THE PARTY OF THE PARTY OF THE PARTY OF THE PARTY OF THE PARTY OF THE PARTY OF THE PARTY OF THE PARTY OF THE PARTY OF THE PARTY OF THE PARTY OF THE PARTY OF THE PARTY OF THE PARTY OF THE PARTY OF THE PARTY OF THE PARTY OF THE PARTY OF THE PARTY OF THE PARTY OF THE PARTY OF THE PARTY OF THE PARTY OF THE PARTY OF THE PARTY OF THE PARTY OF THE PARTY OF THE PARTY OF THE PARTY OF THE PARTY OF THE PARTY OF THE PARTY OF THE PARTY OF THE PARTY OF THE PARTY OF THE PARTY OF THE PARTY OF THE PARTY OF THE PARTY OF THE PARTY OF THE PARTY OF THE PARTY OF THE PARTY OF THE PARTY OF THE PARTY OF THE PARTY OF THE PARTY OF THE PARTY OF THE PARTY OF THE PARTY OF THE PARTY OF THE PARTY OF THE PARTY OF THE PARTY OF THE PARTY OF THE PARTY OF THE PARTY OF THE PARTY OF THE PARTY OF THE PARTY OF THE PARTY OF THE PARTY OF THE PARTY OF THE PARTY OF THE PARTY OF THE PARTY OF THE PARTY OF THE PARTY OF THE PARTY OF THE PARTY OF THE PARTY OF THE PARTY OF THE PARTY OF THE PARTY OF THE PARTY OF THE PARTY OF THE PARTY OF THE PARTY OF THE PARTY OF THE PARTY OF THE PARTY OF THE PARTY OF THE PARTY OF THE PARTY OF THE PARTY OF THE PARTY OF THE PARTY OF THE PARTY OF THE PARTY OF THE PARTY OF THE PARTY OF THE PARTY OF THE PARTY OF THE PARTY OF THE PARTY OF THE PARTY OF THE PARTY OF THE PARTY OF THE PARTY OF THE PARTY OF THE PARTY OF THE PARTY OF THE PARTY OF THE PARTY OF THE PARTY OF THE PARTY OF THE PARTY OF THE PARTY OF THE PARTY OF THE PARTY OF THE PARTY OF THE PARTY OF THE PARTY OF THE PARTY OF THE PARTY OF THE PARTY OF THE PARTY OF THE PARTY OF THE PARTY OF THE PARTY OF THE PARTY OF THE PARTY OF THE PARTY OF THE PARTY OF THE PARTY OF THE PARTY OF THE PARTY OF THE PARTY OF THE PARTY OF THE PARTY OF THE PARTY OF THE PARTY OF THE PARTY OF THE PARTY OF THE PARTY OF THE PARTY OF THE PARTY OF THE PARTY OF THE PARTY OF THE PARTY OF THE PARTY OF THE PARTY OF THE PARTY OF THE PARTY OF THE PARTY OF THE PARTY OF THE PARTY OF THE PARTY OF THE PARTY OF THE PARTY OF THE PARTY OF THE PARTY OF THE PA	98	AC1176	179	AD174	240	AD409	256 256
AC651	251 173	AC886	173 1 <b>56</b>	AC1178	184		346	AD410	265
AC652	154	AC887	156	AC1179	184 179	AD179	239 345	AD411AD414	262 263
AC653	154	AC888	156 171			AD200	249	AD416	257
AC657	158	AC896	171			AD202 AD209	263 236	AD417	257
AC663AC665	189 170	AC901	156	AD		AD211	256	AD436AD452	251 174
AC667	7 158	AC909AC912	163 168	AD		AD216AD220	249 245	AD465	254 264
	239 346	AC918	17 170	AD7	220	l I	350	AD466	239
AC669	158	AC922	171	AD10	239 259	AD221AD222	245 245		345
AC684	169	AC923	171	AD11	260 244	AD232	257	AD470	247
AC694	156	AC932	162 165	AD14	249	AD233AD238	257 345	AD474AD477	256 253
AC720	166 191	AC934	154	AD15	244	AD241	239	AD483	239 346
AC723	164	AC953	160 163	AD24	252 247	AD248AD253	251 253	AD486	252
AC725	186	AC954	161 242	AD26	257 352	AD269	249	AD488	257
AC731	164 162	AC955	188	AD27	257 352	AD273AD274	256	AD489AD495	257 257
AC733	175 175	AC956	189	AD21		AD275	253 253	AD496AD530	257
		AC958	188 163	AD31	249 236	AD276	253		248
AC735AC736	175 175	AC959AC963	159 162	AD33AD34	236 238	AD277AD278	253 244	AD531AD536	248 254
AC737AC738	175 179	AC964	162	AD35	237	AD282	253	AD541	244
AC741	188	AC965	162	AD36	246	AD287AD288	261 263	AD543	244 349
	i	AC970	157	AD38	250	ı			

Part No.	Page No.	Part No.	Page No.	Part No.	Page No.	Part No.	Page No.	Part No.	Pag No.
AD544	244 349	AD825	189 264	AD1013	244 349	AD1311	251 251	AE107AE108	32 <b>9</b> 32 <b>9</b>
		AD827	263 356	AD1014	244 349	AD1325	267	AE109	331
AD545	245 260	AD828	243	AD1017	344	AD1327	267	AE111	331 331
AD597	354 35	AD829	348 157	AD1019	348	AD1330	262 355	AE114	331
1D397	257		239	AD1020	348 350	AD1333	267 237	AE116	331
AD600	352 237	AD830	262 355	AD1022 AD1023	247	AD1334	334	AE117	331 331
AD621	254	AD832	246	AD1024	352 345	AD1343	251	AE118 AE120	328
AD622	239	AD833	161 242	AD1025 AD1027	350 352	AD1350	250 237	AE134	330 329
AD625	345 359	AD838	237	AD1029	349	AD1353	237	AE141	329
AD634AD635	237 236	AD840	344 189	AD1030	349 349	AD1354	237	AE142	329
	344 239	AD841	264 243	AD1032	349	AD1355	237 344	AE143 AE149	329 328
AD639		AD041	348	AD1034	348	AD1356	237 344	AE150	327
AD640	257 237	AD843	257	AD1035	348 352	AD1357	237	AE155	327
AD647	344 237	AD852	236 344	AD1037	352	AD1358	344 237	AE159 AE160	326 328
AD656	237	AD853	243	AD1043	350 348	AD1359	344 356	AE162	327 329
AD658	344 247	AD860	348 245	AD1044 AD1045	348				
AD661	236	AD862	350 267	AD1054	344 346	AD1360	241 249	AE167	328 328
AD662	247	1	266	AD1063	350	AD1371	249 251	AE171	326 332
AD668	237 237	AD867AD874	238	AD1067	351	AD1390	251	AE187	332
	344 237	AD876AD878	266 240	AD1068	349 239	AD1430,	252	AE188	332
AD671		1	346	AD1214	351	AD1431	252 251	AE193 AE198	332 332
AD680	10 89	AD879	239	AD1218	263	AD1443	251	AE217,	327 326
	162 244	AD883	161 242	AD1220	356 263	AD1450	251	AE218	ł
	349	AD894	157	AD1221	356 263	AD1451	251 250	AE219 AE220	327 326
AD690		AD900	239 21	ii .	356	AD1459	252	AE221	327 326
AD700	241 347	AD901	254 238	AD1223	344 347	AD1462	251 245	AE222 AE229	326
		l	238	AD1225	242	AD1471	251	AE230	328
AD703	344	AD902AD903	238	AD1226	243	AD1472	251 251	AE232	
AD706	247 10	AD908	345 351	AD1227 AD1228	243 243	AD1473	251 253		
AD105,	89	AD915 AD917	236	AD1229	243 243	AD1495	351	AG	
	162 244	AD917	352			1122100			
AD721	349 253	AD918	160	AD1231	249			AG54	330
			241	AD1235 AD1239	236 249	AE		AG55	330
AD733	344	AD922	11 163	AD1240	249				
AD736	248	AD935	245 236	AD1242	249	AE4	329	AK	
AD744	244		344	AD1247 AD1248	248 249	AE5	329 329	AK	
	356	AD936	245	AD1249	236	AE7AE16	329 328	AK152	329
AD749	247 352	AD942	247	AD1251		1	1	AK455	329
AD752		AD948	344	AD1252 AD1256	249 249	AE17		AK488	329
. =		AD949	356 344	AD1258	249	AE24AE25	327	_	
AD753	254 254	AD963		AD1259 AD1265	249	AE29		В	
AD758	256 257	AD972	251	AD1268	249	AE30	329		
AD763		AD978	359	AD1275	249 249	AE35	328 330	B2	
AD768	257	AD981	254		250	AE38	330	<b>B4</b>	8
AD774AD775	248	AD991	349	AD1279		AE40	1	B5R	I
	356	AD993	348	AD1288	Į.	AE58	328 328	B7	11
AD778AD787	236 249	AD994	349	AD1293	266	AE60	327	B10	98
AD788	238	AD995	349	AD1294	266 266	AE66	327 329	B11	11
	345	AD996AD997	256 256	AD1298	23 101	AE70	329	B17R	11
AD789	346	1			256	AE73	326	B25R B29	. 9
AD790		AD1002	356		266	AE75	329	B30	9
AD796	245	AD1003	263 356	AD1299	23 101	AE82	330	B31	9
	351	AD1004			256	AE83	330	B32	
AD806		AD1007	263	AD1300		AE85AE86	326	В33	. 2
AD813	245	AD1009	244	AD1305	356	AE88AE89	330 326	B34	9
AD819	244	AD1011	244	AD1307		1	1	B35	
	173	I	349	AD1308	356	AE102		B36R	. 11
AD821	253	AD1012	244	AD1310	251	AE106	329		4

Part No.	Page No.	Part No.	Page No.	Part No.	Page No.	Part No.	Page No.	Part No.	Pa
337	22	B157	93	B242	88	B321	93	B400	9
	100	B158	91	B243	9	B322	93	B401	9
38	87 90	B159R	116	P044	88 9	Dana	02	B402	9
40	90	B160	91 93	B244	88	B323 B324	93 93	B403R	110
	••	B161	91		00	B325	93	D101	-
44	89	B162R	91	B245	9	B327	93	B406	9
52R	85 85	D102	115	D24C	88 9	B328	93	B408	9
54	88	B163	91	B246	88	B329	93	B409	9
55R	116	B165R	116	B247	9	B330	92	B413	8
	00	B166	92	1	88	B331R	92	B415	8
59	88 88	B167R	92	B250	9 88	В332	93 93	D410	10
66R	101	B168	92	B251	9		115	B419 B420R	10
67	101	B169	92		88	B333R	93	B421	8
68	101	B170	31 92	Daga	9	B334	92	B422	8
70	101		108	B252	88	<b>D</b> 334,	93	B423	8 9
71	101	B171R	92	B253R	9	B335	93		9
72	101	B172R	92		88	B338	92	Dia	
73R	86 86	B173	92	B254 B255R	88 88	B339 B340	93 93	B424	8
		B174	87	B256	243	B340	33	D423	8
76R	105	B175R	87	1		B341	92	_	10
77	105 105	B177	87	B258	10	B343	92	B426	9
78	105	B178	20 87		88 243	B344	93 116	B427	8
88R	116		97	B259	10	B346	94		10
				ll .	88			B428R	8
89	21 98	B179	94 87	B264	88 31	B347R	94 94	B430	
100R	116	B180	93	B268	108	B349	94 94	B430	8
101	99	B185	93	B269R	116	B351	94		8
102	98	B187	94	II .	0.77	B353	106	B431	8
103R	98	B188	94	B270 B271	87 7	B354R	116	B432	8
104	100	B189	94	1	87	B355	86	B433	8
105	100	B190	94	B272R	87	B356	86	B434	8
106	99 99	B191R	94 94	B273	8 87	B357R	116	B435R	8
107	99	B192	96	B274	8	D356K	86	B436	8
20021	-		50		87	B359	6	B438	ĺ
109	111	B193	94				85	1	8
110 111	100 22	B194	96 94	B275	35 112		86 93	B439	8
*************	100	D194	96	B276	7	B362	86	B440	11
112	20	B195R	86		87	B363	86		
	38 97	B196	86	B277	87 87	B364	86	B449	2
	114	B198R	86	B279R	91	B365	31 86		10 26
	115	B199R	86	B280	7		108		35
113	113	B200	86		87	Dage		B450	2
114	116	B201R	86 86	B281	7	B366	86 86		26 10
115	85	B205	86	2201	24	B368	86		35
118	85				87	B369	86	B451	10
119	85	B206 B207	86 86	B282R	102 87	B370R	116		26 35
120	85	B208	86	B283R	87	B371	92	B452	10
122	85	B209R	86	B284	87	B372	39	B453	10
123	85	B210	86	B286	91		115	Date	1.0
124R	110 116	B211R	116	B287R	91	B373	115 92	B456	10
126	85	B212	86	B289	91	B375	92	D437	10
		∥ B213	86	B290R	41	11			26
128 129R	85 116	B214 B215	86 86	B292	116 12	B376R	116 92	B459	35 10
130	85	D213	00	3232	91	B378	92	B459 B460	10
131R	85	B216	86	B293	12	B379	111	B462	8
132	85	B217	86		91	B380	92	D4C2D	
133R	116	B218R B219	116 96	B294	12	B381R	85	B463R	11 10
135	110	B220	96		91	B382R	92	B465R	2
136R	116	1		B295	91	B383	92	ll .	10
137R	91 91	B223 B224	96 96	B296	12 91	B384	92 92	B466	10
	31	B225	96	B298	12	2000	32	1	"
140	91	B226	96	ii .	91	B386	92	B468R	10
141	91	B227	96	B300	91 108	B387	92 92	B469	10
142	91 91	B228	96		109	B388R B389	92 22	B470R	10
143 144	91 91	B231	96	B301	87		100	B473	10
		B232	115	B302	87	B390R	8	D474	١ ـ
145R	91	B233 B234	96 96	B305	97 94	1	87	B474	10
146	91	l .	90	B307	106	B391	8	B475	10
147	91 93	B235	96	· <b>l</b> l		1	87	B476	10
1148R	93	II .	114	B308	94	B392R	22	B477	10
	33	B236R	97 97	B310	106 106	B393	100 85	B479	10
153	93	B237K	96	B314R	106	B393 B394R	90	B482	10
	108	ii .	97	B315	106	B395R	90	B482 B483R	10
154	93 111	B239	93	Base	100			<b>B484</b>	10
	111	II .	1	B316	106	B396R	90	B485	10
156	93	B240	93	B317	106	B397	90	B487	10

Part No.	Page No.	Part No.	Page No.	Part No.	Page No.	Part No.	Page No.	Part No.	Pag
489	31	B551	20	B708	92	B822	101	C243R	200
400D	108 31	Deta	98 98	B709	92 92	B829R	100 102	C246R	150 159
490R	108	B552	113	B711	92	B635		CDAIR	24
491R	31	B557	98	B713R	117	B836	102	COAOD	340
402	108 108	B559	98	B714R	117	B837	102 102	C248R	150 151
492		B562	110	B715	96	B839	102		
		i	269	B716R	117	B840	102	C251	157
495	86 95	B563	106 98	B717	96 96	B841	101	C253R	200 201
496R	37	D303	99	B719R	96	B842	98	C256R	163
	113	B567	86	1	0.0	B843R	87 87	C257R	163
500 504	95 6	B568	33	B721	96 96	B844	101	C258R	163
304	86	D300	110	B724	91			C259R	163
		B569	87	B729R	117 94	B846	113 101	C261R	86 159
505 507	86 26	B571 B572R	91 116	B730	34	B847	113	C264R	13
,,,,,,,,,,,,,,,,,,,,,,,,,,,,,,,,,,,,,,	27	B573	100	B731	94	1	273		9
	103	D==4D	116	B732	13 101	B855	105 101	C265R	17
	104 184	B574R	98	B733	94	B860	101	C2031C	100
508		B576	112	B734R	17	B861	101	C271	17:
	34	B578	95	DECED	117	B862	101 96	C272	17: 17:
	103 104	B584	113	B735R	91	B866	96	C276R	17
509		B586	106	B736	91	B868	96	C284R	19
	103	B587	106	B737	91	1	0.1		9
510	104 26	B588	106 94	B738	91 91	B870R	91 108		19 19
)IU	26	B593	27	B739	91	<b>D</b> 010	-00		
	103		103	I				C291R	9
	104 184		104	B741 B744R	91 92	С		C292R	20 20
	184	B595	27	B744R	92			C294R	20
514	27	2000	103	B748R	93			C295R	20
	103	7700	104	B749	91	C9R	166 168	C296R	16
	104 184	B596	106 116	B752	87	C20R	169	C297R	20
15	27	B599	106	B132	91	C27R	167	C299	15
	103	B601	85	B753R	117	C32R	200	C300R	20 20
	104 184	B603R	116	B754	100 117	C33R	200	CSUIK	20
516		B605	98	B757R	90	C35R	154	C302R	17
	103	B610R	116	l .		∥ C37R	156	C303R	20
	104	B611	93 116	B760	90 88	C74R	13 166	C304R	20 15
517	27 103	B619R	110	B761	96		247	C306R	20
	104	B620	93	B765	101		352	ll .	1.0
518	26	∥ B630	102 95	B767R	117	C84R	200	C307R	16 15
	27 103	B633 B634R	95	B768R	117	C85	167	1	16
	104	B635	95	B769R	94	C98R	167	C310R	16
	184	Decem	117	∥ B772R	86 117	C107R	167 175	C311R	15
519	26	B636R	117 117	B773R	117	C112R	166	C312R	16
<b>010</b>	27	B638	97	1		1		C315	18
	103	B639R	19	B777	113 106	C126R	200 200	C321R C322R	17 17
	104 184		96 97	B778R	100	C127R	200	C324R	20
520		B642R	97	B781	100	C133R	200		
	27			B782R	100	i	154	C325R	17
	103 104	B643R		D70¢	100	C138R	154 167	C326R	17 17
	184	B650		B786	100	C142R	166	C328	17
521	. 27	B651	97	B788	100	C148R	200	C331R	17
•	103 104	B657	96	<b>₿ B789</b>	100 87	C149R	200		
522		B658	- 95	B790		C150	155	C332R	16 20
	103	B660R	117	B791	87	C154R	189	C333R	4
E23	104 27	B661R	98 117	■ B797	89 117	C167R	41 117		20
523	103	B669R	94	B798R	117		200	C336R	20
	104	ll .		B803	100	C168R	161	C331K	17
524	. 27	B671	94 94	Pen4	100	C169R	161	C338R	17
J44	103	B672 B674R	94	B804	100	C171R	166	C340R	16
	104	B676R	117	B807	100		247	C341R	20 20
525	103	B678R	96	B808	100 98	C172R	352 166	C342R	18
	103	B679R	95	B809		C172R	200		-
531	. 93	B680	101	B810	98	C179R	200	C344R	20
532 533 <b>R</b>	92 116	B683	101 97	B811R	98 100	C184R	166	C345R	20
333K	110	B686	97	B812	98	C207	167	C346R	18 19
543R		1		B814	98	C210R	200	C350R	20
545	. 99	B688R	117		00	C211R	200 200		
547	. 20 97	B689	97 97	B815	98 98	C225R	200	C353R	20
548R		<b>B694R</b>	117	B817	20			C354R	17 17
	98	B700R	85		98	C228	167	C360R	16
E40	20	1		B818	98 101	C232	175 254		**
549	. 20 98	B701		B819	101	C237R	173	C362R	16
550	. 20	B706	92	B820	101	C241R	200	C363R	15
	98	B707R	117	B821	101	C242R	200	ii .	18

Part No.	Page No.	Part No.	Page No.	Part No.	Page No.	Part No.	Page No.	Part No.	Page No.
C364R	169	C591	167	C806	33	C985	38	C1118	184
C365R	201 161	C594	168 169	1	110		39	C1119	184
	170	C596	172		111 195		115 176	C1120	186 184
Coord		C597	169	Conc	269		199		186
C367R	170 170	C598	154	C826	154 178	C986	275 198	C1121	184 186
C369R	170	C602	154		256	C989	176		
C373R	201 201	C603	166 161			C994	159 7	C1122	184 184
Coron	201	C609	158	C834	34 166	C998	87	C1123	184
C377R	201	C614	13 166		194		158		186
C381R	165 201		247	C838	100	C1001	154	C1126	184 186
C384R	189		352		176	C1002	156	C1127	184
C385R	188	C616	164	C840	254 22	C1003 C1004	156 164		186
C387R	169	C617	164 154	C010	100	C1005	157	C1128	184
C388R	201	C618	167		176	C1006	156	C1129	184 184
C389R	201 201	C620	169		254	C1009	156		186
C391R	41	Cesa	156	C882	156	C1012	156 155	C1131	184 186
	201	C624 C629	162	C900	195	C1015	180	C1132	184
C397R	169	C636	172	C902	159 7				186
	201	C643	166 172		87	C1018	159 154	C1133	184
398R	189				158 239		159	C1134	184
401	169 161	C657	167		346	C1020	176 176	C1135	186 185
C404	13	C658	167 167	Cooc		C1023	164	C1136	185
	166	C662	173	C906	159 176	C1024	176	C1137	186 185
2413	170	C663	157	C910	188	C1024	17	CIIII	186
420	156	C666	167	Coto			171	C1138	185
422	167 172	C667	166	C912	159 241	C1028R	172 172	1	186
424	180		246 351	C915	176	C1030	17	C1139	185
1404		C672	168	C916	159 241		95 171	C1140	186 185
2434	166 247	C673	154 161	_	346			C1144	185
	352	C674	101	C918	176	C1031	86 169	C1145	186 185
437	168 159	C677	21	C321	155	C1032	178		186
443	167		98 174	C924	159	C1033	188	C1146	185
2447	159		254	C925	159	C1038	154 266		186
457	167	C678	176	C928	159 164	C1052	179	C1148	185 186
462	168	C684	198 167	C932	166	C1053	179	C1149	185
470	169	C690	154	C933	179	C1054	179		186
484	180 169		100	C934	176	C1055	171 171	C1150	185 185
		C691	189 168	C941	163	C1059	176	1	
485	172	C700	172	C943	244 178		255	C1152	185 186
493	167 169	C701	172	C945	178	C1060	167	C1153	185
494	168	C717	166	COAC		C1067	19	C1154	185 185
	172	C718	168	C946	178 178	ļ	96 190	C1164	190
496	167	C719	5 6	C950	158	G1000	191	C1174	156
524	238		17	C954	159 159	C1069	190 190	C1174	177
	345 326		85 86	<b>C500</b>	135	C1087	172	i	178
528	89		87	C956	159	C1089	164	C1181	157 158
	156 195		94	C957	159 154	C1090	164	C1194	165
	133		154 168	C961	154	C1091	159	C1195	158
529	34		189			C1096	196 111		165
	110 194	C722	251 99	C972	162 243		154	C1196	158 158
530	196		174		348		194 247		330
535	14	C725	161	C975	157 195	~	270	C1198	165
	15 38	C726	161	C977	22	C1098	167	C1199	165
ŀ	92	C732	166		100	C1099	155	C1200	158
	98 167		247 352		176 254	C1102	176 236	C1201	276 158
1	168	C740	173		272		255		275
	189 199	C744	17 95	C070		C1104	38	C1202	158 180
538	168		170	C978	176 176		114 176	C1204	180
1	169 199	C750	251	C980	35	C1105	276	C1207	165
542	115	C759	156		112 163	C1105	197	C1209	158
		C760	276		196	C1107	169	C1210	177
544 545	115 166	C783	154		244 349	C1108	173 22	C1211	177 177
546	200	C784	156 168	C981	37		100	1	
549	167				154		176 255	C1214	195 176
559	169	C787	168	C983	198 36	C1115	161	1	255
565	169	C788	168 168			C1116	189	C1216	190 165
578	168	C790	168		ŀ	C1117	184	C1217	189
581	173								

Part No.	Page No.	Part No.	Page No.	Part No.	Page No.	Part No.	Page No.	Part No.	Page No.
C1220	31 94	C1328	180 184	C1411	189 189	C1527	165 165	C1638R	176 176
	100 108	C1329	180 184	C1413 C1414	189 189	C1529	165 165	C1640	170 172
•	176 190	C1330	27 103	C1415	189	01000:	245 351	C1642	172
	249 255		104 184	C1416	189 190	C1533	16 168	C1643	172 201
C1224	19 31	C1331	26 180	C1420 C1421	190 190	C1534	191	C1646R	17 95
	96 108	C1332	184 180	C1422	190	C1535	191 191	C1647	171 35
C1225	172 157	C1333	184	C1423 C1424	190 190	C1537	172 170		112 196
C1228 C1229	171 171		181 184	C1425 C1426	190 190	C1539	34	C1648	179
C1231	22	C1334	26	C1427	190		173 195	C1661	199 189
	100 176		27 103	C1428	190 190	C1547	170 171	C1665	263 159
C1234	255 176		104 181	C1430	190 190	C1549	171 171	C1667R	201 173
C1235 C1236	171 359	C1335	184	C1432	190	C1551	171	C1672	174
C1238	174		27 31	C1433	190 190	C1556	170 171	C1673	174 173
C1242	100 176		103 104	C1435	190 190	C1561	191 191	C1676R	201 160
C1244	255 154		108 181	C1438	8 87	C1563	192	C1679	160
C1245	154 167		259 354		190	C1564	192 191	C1682	171
C1248	189 22	C1336	26 181	C1439	190 266	C1568	191 191	C1697R	170 179
24240	172	C1337	181 181	C1440	190 190	C1570	32	C1699	179
C1249	172 169	C1339	181	C1442	191 191	C1571	192 192	C1700R C1701R C1703R	201 157
C1252	179 171	C1341 C1342	181 181	C1446	191	C1572	28 106 192	C1705	188 8 88
C1269	189	C1343	181 181	C1449	191 169	C1573	11 90		160 241
C1270 C1271	173 173		181	C1454	169 175		163 244		347
C1272 C1273	195 195	C1345	181 181	C1456	175 197	C1574	349 185	C1706	160 155
C1274R	201	C1347	181	C1458	162	C1574	186	C1708	160 157
C1275R	175 174 190	C1349		C1469	165 169	C1576	191 35	C1716	17 95
C1277	157 190	C1350	181	C1474	169 169	C1579	196 189		170
C1287	172	C1352	181	C1476	168 169	C1586	191 28	C1718R	170 155
C1288 C1294	175 17	C1355	181	C1478	169	01001	189	C1721 C1723	155 157
C1295	171 17	C1356	181 181	C1479	6 17	C1592	31 109	C1729	164
C1300	171 24	C1358 C1359	181		95 99		156 199	C1732	21 99
	102 180	C1360	181	1	169 251	C1593	170 159	C1733R	174 201
C1302		C1361 C1362	181 181	C1480	155 164	C1596R	241 201	C1734R	201 166
C1303	180	C1363	181 184	C1484	164 9	C1597R	170	C1736R	166
C1305	180	C1364	158 181		161	C1598R	170 157	C1737R	201 166
C1307	180	C1366	181	C1493	154 169	C1603	180 180	C1/40R	201
C1308	180 180	C1367	181 181	C1495	241 191	C1604	156 156	C1741R	201
C1311 C1312	180 180	C1369 C1371	181 171	C1496 C1497	191 191	C1606	156	C1743R	154 154
C1313	180	C1372	172	C1498	174	C1611R	177 177	C1748	154 194
C1314	180	C1373 C1375	168	C1503	189 168	C1612R	177 177	C1749	195 160
C1316 C1317	180 180	C1378	172	C1510	170 171	C1616	177	C1751	188
C1318	180	C1381 C1382	175 175	C1514	171	C1617	177 177 177	C1753	188 180
C1319 C1320	40	C1385	175	C1515	171 171	C1619	167	C1759	171 155
	116 180	C1390	175	C1517	17 171	C1621	167 167	C1763	155
C1321	200 277 180	C1391	175 175	C1519	95 167	C1623	167 167 157	C1764	155 192
C1321	180	C1394	190	C1520	167 175	C1627R	156	C1769	192 155
C1324	180 180	C1404	155	C1521	236 164	C1628R	156 188	C1774	155
C1325	180 180 180	C1404	155	C1525 C1526	165 165	C1625K	180 191	C1776	192
C1021	184	C1710	103	C1020	245 351	C1637R	176		

Part No.	Page No.	Part No.	Page No.	Part No.	Page No.	Part No.	Page No.	Part No.	Pag No
C1777	11	C1898	181	C2014	198	C2176	178	C2279	160
	89 163	C1899	181 201	C2015	197	C2177	178 178	C2280	160 166
	244	C1900R	201	C2016	197			C2281	176
C1770	349	C1902	170	C2017	160	C2179	191	C2282	160 160
C1778	11 89	C1908R	157	C2020R	201 174	C2180	191 191	1	160
	163	C1909R	201	C2022R	173	C2182	19	C2284	160
	244 349	C1910R	164 164	C2023R	176		23 172	C2285	160 160
C1783	158	C1912	172	C2024R	176	C2183	177	C2290	164
C170E	177	C1916R	170	C2025	176 176	C2184	177	C2291	164
C1785	256	C1919	170	C2036	179	C2185	177	C2292	164
C1787	191	C1920	170	C2027	179	C2186	177 178	C2293	164 164
C1788 C1789R	191 191	C1921	170 201	C2037	178	C2187	178	C2295	201
C1790	191	C1924	155	C2041	178		170	C2296	165
C1791R	157	C1925	155	C2042R C2043R	178 178	C2189	178 178	C2299	157
C1793	154	C1929	163			C2191	178	C2300	157
C1794 C1795R	155 201	C1934	163 163	C2045	178 178	C2192	178 178	C2304	180 180
C1796	181	C1935	163	C2047	178	1		C2306	180
	101	1	104	C2050	. 179	C2194	178 178	C2307	178
C1797 C1798	181 181	C1940	164 164	C2051	179	C2195	18	C2308	174
C1799	164	C1944	165	C2053R	158		95	C2309	99
C1808R	154 164	C1945R	165 165	C2054	158 158	C2200	171 158	C2310	174 201
C1812	104	C1946	103	C2056R	160	C2201	158	C2312	176
C1813	164	C1947	165	C2057R	158	Canna	158	C2313	176
C1814	164 166	C1948	165 172		180	C2202	158	C2314	176
C1818	161	C1953	172	C2058	158	C2204	158	C2315R	176
	345 350	C1955	154	C2059	158 158	C2205	165 158	C2316	176 176
C1821R	201	C1964	179	C2060R	158	C2200			
		C1965	179	C2062	160	C2207	156 158	C2318	176 176
C1822R	201 6	C1966	179 179	C2063	160	C2208 C2209	158	C2320	176
	157	C1974	178	C2064	158	C2211	158	C2321	15
C1825 C1827	188 178	C1075D	178	C2067	158 158	C2212	158	C2324	176 176
	188	C1975R	178	C2069	158	C2213	159		
	263	C1977R	178	C2070	158	C2214	159 196	C2325	22 176
C1828	356 160	C1978	178 178	C2070	158	C2215	159	C2326	22
	188	1		C2072	93	C2218	182		176 22
C1829	160	C1980	23 101		115 158	C2219	159	C2327	176
C1831	179		178		199	C2220	22	C2328R	175
C1833	160 171	C1001	256 178	C2073	160 179	C2221	164 164	C2329R	175
C1841	186	C1981	256	l.		C2222	164	C2331	24
	100	CIOCOD	274	C2087 C2088	179 176	C2223	64		102 180
C1842		C1982R	23 101	C2089	164	C2226	160		257
C1844	186		178	C2090	172	C2227	160 160	C2347	352 191
C1845	186 186	C1983	256 178	C2091	172	C2228	160	C2348	192
	i	lit.	256	C2092	172	C2230	188	C2351	201
C1847	186 186	C1984R	178	C2093	172 172	C2234R	201	C2352	191
C1849	186	C1985	23	C2095	172	C2235	188	C2353	191
C1850	186		101	C2096	177	C2238	188 108	C2354	191 191
C1852	186		178 256	C2109	157	C2239	188	C2357	190
C1853	186	C1987R	188	C2110	157	C2240	188	C2358	191 190
C1854	186. 186	C1988R	160 188	C2118	190 158	C2241	188	C2330	191
C1856	186	C1991	181	C2131	168	C2242	196	G0070	•••
C1857	186	C1992	181	C2132	168	C2243 C2244	188 165	C2359	190 191
C1858	186	C1993	181	C2133	168	it i	188	C2360	190
1859	186 186	C1994	181 181	C2134 C2135	168 201	C2245	160	C2361R	19 19
C1861	186	C1995	181	C2136	170	C2246R	160		19
21863	186		101		170	C2247	160 163	C2367	174 176
C1864	186	C1997	181 181	C2137	170 172	C2254 C2257	164	l I	
C1865	164	C1999	181	C2144	155	C2266	160	C2371	170
C1866	181 181	C2000R	157	C2147	17 171	C2267	160	C2372	170
C1868	181		239	C2148	18	C2268	161		90
C1960	186	C2001R	168		91 171	C2269	161 161		163 244
C1869	34	C2002R	201			C2270	22		349
	194	C2004R	167	C2149R	168		178	C2379	16
C1875 C1876R	176 176	C2005R	172 172	C2167	165 201		344	C2380	160 183
C1877R	176	C2007R	189	C2170	173	C2272	179		
	201		264	C2172	161	C2273 C2276	179 179	C2381	180 155
C1878R	170	C2010	167	C2173	161	C2277	167	C2395	182
C1894	179	C2011	177 177	C2175	87 102	C2278	160	C2396	182 182
C1897	181	C2013							

Part No.	Page No.	Part No.	Page No.	Part No.	Page No.	Part No.	Page No.	Part No.	Pa N
2398	182	D35R	241	D136	19	D194	247	D298	24
2399	188	D36R	240		167	D195	249	1	34
2405 2406	188 188		257		168 190	D196 D197	253 249	D299	23 34
2414	170	D37R	278		191	D198R	278	D300	23
	170	Door	357		253	Daga	000	D301	24
2415 2417	170 155	D38R	242 347		256 329	D200 D202	236 166		34
<b>2421</b>	161	D41R	251	D138	248	D203	247	D302	16
2424	188	li l	020	D120	052	D208R	248		24
2425	188	D42R	238 253	D139	253 256	D209	241	D303	34 24
2427R	189	D47R	278		264	D212	241		35
2429 2430	188 170	D49R	249 247	D140 D141	249 166	D213 D214	239 239	D304	24 35
2431	170	DSUR	241	D141	247	D215	241	D305	16
2435	180	D51R	247		248	D216	241		24
	184	D52R	278 245	D143	352 249	D217	253	D306	35 23
2436	182		350	D144	250	D218	255	1	23
0.407	184	D54R	357		170	D219	255	D307	24
2437	182 184	D55R	278 245	D147	176 249	D220 D221	248 241	D308	24 34
2500	185				252			D309	23
	262	D58R	255		256	D223	237	Date	34
2501	355 27	D59R	240 240	D156	330 22	D224	344 241	D310	16 24
	105	D61R	255	<b>D100</b>	173	D225	258	D311	24
	185	D62R	278	;	177		352	1	
	187 262	D63R	250		253 255	D228	245 350	D316	17 18
	355	D64R	247	D157	8	D229	245		25
2502	27 105	■ D66R	247		87		350		25
	185	D67R	239 344		160 241	D230	245	,	26 35
	187	D69R	240		347	1	350	D317	24
	262 355		070	D158	247	D231	245	Daton	34
	355	D71R	278 357	D160	352 238	D233	350 18	D319R	1 9
2503		D74R	250	ll .		D200	95		16
2504	187 27	D76R	255	D161	247 161		171 251		16 24
304	185	D79R	247 163	D162	242	D236	244		24
	187	Door	244		347	D237	247		35
	262	Dorn	044	D163	236	Do40	0.40	D322	27
2505	355 27	D81R	244 163	D164	253 242	D243 D244	248 248		33
	185	H	244	1		D245	248	D323	27
	187 355	D83R	247 160	D168	245 239	D246 D247	245 241	D324 D327R	27
2506	27	D87R	241	D165	345	D249	257	D328	19
	185		346	D170	240	D250	257		23
2507	187 263	D88R	278 357	D171	240 242	D251	257 244		24 26
	355		337	D112		D253	244		27
2508	105	D89R	250	D174	154	Dore	250	D220	34
2308	185	D91R	244		236 272	D256 D262	256 277	D330	16 24
		D92R	201 278	D175	170	<b>■ D265R</b>	255	_	
D			357		236 272	D266R	241 236	D331	25
_				D177	238	D269	242	D332	24 19
1R		D96R	173 175	D178	13		347	1	26
2R 4R	278 236	D100R	166		92 166	D272 D274	245 243	D334	27 15
5	236		247		247	D279	13	2334	19
6R	238		352	Dane	352		166	1	23
	345	D102R	238	D179	161 239		240 346		32
8R		1	345	Į .	241	D280R	278		34
9R		D103	278		345		970	D336	27
10R 11R	239 240	D104	278 255		347	D281R	278 357	D339	4
		D105 D106R	237	D180	161	D285	239		11
12R	247				242		345		20
14R	241 347	D110R	246	D184R	347 248	D288	163 244	D340	27
15R	242	D111R D112R	248 248	D185	242	D289	246	D342	
19R	163 244	D113R	250	D186	20	D290	238		1
21R	278	D121R	249		88 98	D291	238		2
	1	D122	250		154	11	345		8
22R	249 236	D122 D126	250 11		155	D293	247		8
25R	236		90		236 237	D294	352 245		10
26R	236		163		246	H	350		15
28R	246		164 244		252	D295	245 350		10
29R	161		245		329 346	D296	350 249		17
	242	D127	350 247	D187R	278	D297	159		25
31R	238 345	J.21	241	D188	242		165 240	D345	33 23
32R	245	D130	251	D189	242		245		
	350	D133R	249	D190	239		264	D349	1.2
33R	278 240	D134	248	D191	255 239		346 349		10 23
	440	II .	1	D193	435	R	343	U	1 4

Part No.	Page No.	Part No.	Page No.	Part No.	Page No.	Part No.	Page No.	Part No.	Pag No
D351		D399	165	D454	35	D488	90	D574	
0353	253		245 351		112 245		94 97		171 252
D355	. 13	D400	165 245	D456R	351 161		106 157	D575	18 171
	166 247		351		162 242		164	DEZC	252
	277	D401R	161		243		238 346	D576	252
356	352 247		239 345	D457	348 243	D489 D490	238 167	D577	171 252
)357 )358	247	D402 D403	250 9	D458	10 161		240 346	D578	171 252
359	166	D403	12		243	D491R	258	D	
	168 246		91 159		348		264	D579	252
	351 249		165 177	D459	33 86	D492R	264 196	D582	21 254
362	1		180 240		89 106	2100	256	D583	21
7502	90		242		111	D499	273 246		174 254
	163 164		245 346		247 352	D505	258	D584R	21 174
	244 245		351 353	D460	238	D506	276 276	D585	254 35
	350	D409	17	D461 D462	257	D507 D508	33	D363	196
0363R	278		95 236	D463	5 85		269 270		272
364	357 238		238 251		154 239	D500	271	D586	264
304	239		253		247	D509	240 246	D591	356 273
365R	345 248	D410	345 157	D465	345 9		346 349	D595	36 37
369	180 258		238 345	2.00	24 102	Drio	351		112
	352				157	D510	264	_	197 273
370	257	D411	18 95		161 180	D516 D517	257 257	D597	198 274
371	245 240		171 196		242 258	D518	257	D600	171
375	248		251		347	D519 D522	257 257		252
376	7	D412	272 241		353	D524R	255	D601	171 252
	239 345	D414 D417	159 89	D466	33 34	D526	249	D602 D603	274 40
377	29	D417	162	ı	113	D528	38 39	D603	116
	106 166		243 348		195 269		115 199		200 267
	247 352		349 356	D467	22 100		275 276	D614	277 257
378	165	D420	248		238	D530	18		
	245 351	D421	252	D468	345 163	D531	251 18	D616	37 113
379	161 164	D423 D424	252 252	D469	244 31		251	D617	274 241
	242 245	D426	159	2100	108	D532	251	D618	241
380	9	D430	236 39		191 239	D534	238 345	D619	34 248
	161		115 199		327 344	D544	35 36	D620R	248
381	241 248		276 277	D470	255		112	D621 D622	249 196
	264			D473	11		196 197	D622	248
384 385	247 166	D431	115 276		90 164	D552	273 166		249 271
390	247 246	D432	39 115		245 350		246 351	D625	5 16
391			276	D474	33	D553	237		94
392	10	D434	334 115		34 111	·	344		154 157
	11 27	D435 D436	276 39		194 270	D554	240 346		159 236
	89		115	D475	33	D555	173	D626	154
	105 162		199 276		34 110	D556	249 242	D627	255
	185 187	D437	39		111 194	D557 D558	255 277	D628R	278
	243 263	D439 D443	276 39	D476	269 196	D559	241	D629R	250 278
202D	355	<b>₽773</b>	115	D476	196	₽335	272	D631 D632	278 253
393R	13	D447	200 238		272 273	D563	347 196		
	160 241	D448R	345 238	D478	39	D564	272 164	D634R	253 21
	252		345	J#10	115		245		99 172
394	347 246	D449	157 238		200 276	D565	239 345		174
395	1 1	D450	238 345	D479	39 115	D566	163 244	D639R	254 278
396R		D451	157		200	DECTD	li	D642	242 242
207	351		254	D484	253	D570	256		
397 398	275 240		238 345	D485R	255 20	D571	273 333	D646	242 242
	245	D453	9		253	D572	164	D648	257
	351	•	161		l	D573	252	D043	257
9396R 9397	165 245 351 275 240 245 350	D451	345 157 238 254 238 345 9 160		115 200 276 253 255 20	D567R. D570 D571	244 256 256 273 333 164 244	D642 D643 D644 D646.	

Part No.	Page No.	Part No.	Page No.	Part No.	Page No.	Part No.	Page No.	Part No.	F
651	166	D768R	255	D872	163	D986R	265	D1100	١,
	168	D769	252	D873	163	D987R	265		:
	246 351	D770 D771R	252 252	D874	163			D1101	1
		D772	252	D875	163	D988R	265 265	D1102	1
652	246 278	D773	252	D882	39 115	D990R	265	D1108	2
654R	278	D774 D775	252 252	D888	37	D991R D992	265 265		1
655	357 165	D776R	278		39 273		269		:
	246	D777	253	Door	274	D000		D1112	1
	350 351	D778	264	D895	238	D993	29 106	D1114	1
659	156 246	D782 D789	236 167	D896	238		167 265		1 2
	240	D792	240	D897	178 256		266	D1116	1 2
660R		D793	9	D898 D901	256	D995	265 265	D1117	2
663R	255		88 161		194 269	D997	265	D1120 D1124	2
664R 665			242	D902	256	D999	265	<b>D1124</b>	1
000		D794	9	D906	359	D1000	265		1 2
666		D194	88	D914R	246	D1001	265	Diior	1
667	278		161 242	D915R	247 111	D1002 D1003R	265 257	D1125	2
671	248 248	D795	239		247			D1126	1 2
		D796	344 241		269 270	D1013		D1127	1
675R	248	D798R	258	D917	166 246	D1017 D1018	265 265	D1128	1
676R	248	D799	264 248		351				2
678	265			D918	166	D1020R	251	D1129	1
	167	D802 D803	256 256		246	D1021	251 265	D1120	
	190 248	D815R	161	D922	351 255	D1024	274	D1130	1
679	175		201 242	D923 D924R	255 239	D1026R	278	D1131	1
	191 249	D818	162	D929R	239 239	D1029	269	D1132	1
		D819R	243 264	D931	264	D1031	271 265	D1133	2
681R	278 239			D933	250	D1032R	264	D1133	]
	345	D823R	240 258	D934 D936	264 257	D1033R	264	D1134	
684	165 246	D824R	240	D937	236	D1034	28		2
	350	D825	165 177		252 344		106 175	D1135	:
0687	351 237		240 255	D938	18		188		
688	237		265	D936	95	D1036R	264 264	D1136	:
0695	200	D826	165 240	D940	252 276	D1037	188	D1137	
	277		265	D941	269	D1040R	264 188	D1138	•
)698 )699	256 256	Deez	95	D942	271 33	D1044	264 251		١.
)703 )710	257	D827	178		195	D1044	251		:
7710	257		240 256	D944	269 238	D1050	21	D1140	:
713			265	D946R		D1051	254 188		:
0722	240 246	D829 D830R	240 240	D947R	249 249	1	264	D1141	:
)723	352	D831R	240	D948 D950	249 248	D1053R D1054R	278 236	D1142	
0726R 0727R	252 250		346 356	D951	248			l l	1 :
		D832		D958	252	D1056	252 242	D1143	
)728R )730	250 252	D833R	278	l .	257	1	347	D1144	'
0730 0731R	278	D836	236	D959	252 257	D1076	242 347		
0733R 0738	247	D837 D842R	236 240	D960 D961	96	D1078	18 95	D1145	1
	352	D843	20 236	D962R	240 278		171	D1146	
0743	177		253	D964	237	D1079	252 276	D1147	
	255	Post	-	1	344				
0744	345	D844	20 253	D965R	278 245	D1080	5 85	D1148	
0745	273	D845	265	D967 D971	246		154	D1149	
748R	265	D846 D847	265	<u>U</u>	265		236 344	D1150	
751R	265	D848	265	D972 D973	265 265	D1081	249		
752R	265	D849	21	D974	265	D1082R	201 28	D1151	
753R	265	1	254	D975 D977	265 265		189	D1152	
755R	265 256	D852R	265	H			264 356		1
		D854		D978 D979R	265 265	D1086	13 272	D1153	1
0762	237	D866	265	D980R	265	1	212	D1154	
763	244	D869	163	D981 D982	265 265	D1088	270	D1155	
D764 D765R	.   250	D870	163	D983	265	D1091 D1093R	272 264		
0766	250	D871		D984	265	D1098	265	D1156	
				D985R	278			D1157	

Part No.	Page No.	Part No.	Page No.	Part No.	Page No.	Part No.	Page No.	Part No.	Pa N
01158	32	D1415	188	D1701	20	D1772	238	D1866	1
	109 193		264		173 253	D1773	239		24 35
	268	D1416	39	D1702R	253 253	D1773	344	D1868	1
1159	93 268		115 200	D1703 D1706R	255 278	D1774	248		24
1160	192		200 277	D1706K	357	D1775 D1776	252 23 <b>9</b>	D1871	35 27
	268	D1427	237	D1707R	246		345	D1873	24
1161	193	D1428	237 237	D1708R	247	D1777	248		34
	268		344	D1709	247	D1779 D1780R	256	D1876R	25
1162 1163	278	D1430	237 344		352	D1780R	250 248	D1877R D1879	25 4
1163	237 344	_		D1710	241 278	D1783R	236		27
1164	29	D1440	157 157	D1515	357	D1784R	344 278	D1881	9
	156 237	D1442	157	D1717	238 344	DITOTIC	357		17
	344	D1443R D1458R	157 252		345	D1785	239	D1884	25 24
1165	251			D1710D	278	1	345		
1166	251	D1459R	252 188	D1718R	357	D1786	245 350	D1885	24 35
1169	247	D1513	264	D1719R	238	D1787	238	D1886	24
1173	237 344	D1520	3 <b>9</b>	D1720	346 12		346		35
1174	237		115 200	<b>D</b> 1120	91	D1788	238 346	D1887	1 16
	344		277		238 346	D1789	238		24
1176	237	D1523	254 21	D1721	157		345	D1888	17
1185	240	D1524	254		238	D1790	188		25
1186	346 246	Diror	239	D1723	346 238		264 356	D1891R	23 34
187	240	D1527 D1535R	255			D1791	236	,	34
		D1536R	255	D1724	238		344	D1898	. 2
203R	255 278	D1542 D1545	250 245	D1725R	346 278	D1796	23 101		17 25
206R	278	21010	351	1 i	357		178	Dicco	25
218R	278	D1550	35	D1733R	258 353	D1797	256 23	D1899R	24 25
229R	248	D1551	21	D1736	246	<b>D1.0.</b>	101	D1909R	24
237R	257	D1559	256 239		351		178 256	D1910	23
246	236	D1563	345	D1737	246	D1798	257	D1912R	27
1247	236 266	D1564	269	D1720	351 236	l · .	257	D1913R	35 27
250	20	D1591	252	D1739	248	D1799 D1818	257	1	35
	173 253	D1592	39	D1740	236	D1819	257	D1914	18
1255	255		115 200		248 266	D1820	188 264		35
1027	026		277	D1744	264	Denne	277	D1915	24
1257	236 255	D1593 D1594	252 252	D1747	264 356	D1821	19 249	D1916R	26 24
1258	248	D1595	252	D4=10D					34
1269	249 18		265	D1748R	188 2 <b>64</b>	D1827	240 346	D1917	24
	95	D1596	249		356	D1828	159	1	34
	252	D1597	239 278	D1749	188 264		240 346	D1918	25 35
1288	257	D1600 D1601R	278		356	D1829	264	D1919R	20
1289	257		357	D1750R	278 357	D1020	356 266	D1920	20 27
1290	252 257	D1606R	278	D1754R	278	D1830 D1831R	266	D1922	41
1298	240	D1617	274	il I	357	1	000		15
300	346 240	D1624 D1661	277 165	D1755R	247 352	D1832R	266 266		23
1300	346	D1001	199	D		D1834	266	D1923	
		D1662	276 276	D1757R	247 352	D1835	266 266		15 23
1306	240 346			D1760	247		_55	D1924R	
1324	266	D1663	266 193	D1761	352 277	D1837	163		15 23
1330 1332	266 266	D1666	268	D1762	276	D1840	244 266	D1925	
1340		D1667	193 268	D1766R	22 100	D1841	266		15 23
		D1668	265		255	D1842 D1843	266 266	D1926	24
342R		D1670R	278 357	D1767	36	21010	271	D1927R	34 24
343	352 247		357	D1767	113			D1927K	35
	352	D1671	242		172 177	D1844R	266 266	D1928	
345	237 344	D1673R	347 22		198	D1849R	266		24 35
1366R	278		255	D1760	274	D1851 D1856	244 11	D1929	24
367R	357 240	D1674R	22 255	D1768	22 100		90	D1930	35 27
	346	D1684	236	Dizcon	255		165 245	D1932	1
		D1685	344 248	D1769R	22 100		275		24 35
1376	236			n	255	D1857R	266	D1935	1
1385 1386	266 266	D1686R D1690R	278 240	D1771	22 100	D1858R	266 237		16 24
1391R	253		346		114		344	ļ	34
1392	255	D1691	246		177 198	D1863	240 346	D1936	24
1411	257	D1695R	351 240	.	275		340	D1936	34
414	188		346		-	D1865	. 6		
	264	D1696	240	H		ı l	157	ı	

Part No.	Page No.	Part No.	Page No.	Part No.	Page No.	Part No.	Page No.	Part No.	Pa No
D1938	12	D1994	8	D2102	11	D2212	349	D2342	34
	240 246		87 160		164 245	D2213	349 256	D2343 D2344	34 34
	346		241	D2106	95	D2215	349	D2345	34
1939	351 12		253 347	D2110	251 17	D2216 D2217	349 174	D2346	34
	240			22110	251			D2347	34
	246 346	D1995	161 242	D2119	160	D2218 D2219	174 196	D2348 D2351	34 34
1940	351 246	D	347 166	ll .	241	D2220	264 356	D2352	34
	351	D1997	247	D2120	8 160	D2234	188	D2353	34
1941	246 350	D1000	352 255		241	1	264 188	D2354	34
	351	D1998 D2000	245	D2121	347 18	D2237	264	D2355 D2356	34
1942	240	D2001	10 12		95 171	D2240	279	D2357	34
	346		162 242		252	D2245	256 256	D2359	34
1943	346		348	D2122	11 90	D2248 D2249	256	D2360	34
1944	240 346		349		163	D2250	256	D2361 D2362	34 34
1945	180	D2002	162	D2123R	244 279	D2251R	256	D2363	34
	258 353	D2003	242		357	D2252	256 279	D2364	34
1946R	240	D2003	277	D2124	5	D2255R D2260	258	D2365	25
	258 346	D2004	354 162	D2124	237	D2263	353 256	D2366 D2373	25 17
	353	1	243 242	D2134	344 241				25 17
1947	279	D2005 D2009	5		246	D2264 D2265R	257 257	D2374	25
1949	160 241	22000	85 155	D2139	192 268	D2266	101 256	D2375R	26 35
1950	8		237	D2141	31	D2270R	357		
	19 96		344		109 192	D2271R	344 346	D2376R	26 35
	160	D2026	241	D0140	268			D2377	2€
	241 347	D2027R D2029	241 241	D2142	31 109	D2272 D2275R	348 348	D2378	35
951	8	D2030	256		192 268	1	349		35
	160 241	D2031	8 87		200	D2276 D2277	348 347	D2379	35
1050	347		91	D2143	31	D2278	347	D2380	24 34
1952	8 160		160 166		109 192	D2279	347		
	241 347		241 347	D0144	268	D2280	347 347	D2381	35
				D2144	31 109	D2281 D2282	347	D2383	25
1957	160	D2032 D2033R	271 241		192 268	D2283R	350	D2386	24 34
	241	D2036	266	D2145	31	D2284	350	D2387	35
1958R	347 240	D2037 D2038	266 266		109 192	D2287 D2289R	346 279	D2388R	16
	346	l			268	H I	357		24
1959R	347	D2039 D2040	266 266	D2146	31 109	D2291 D2294	345 350	D2389	25
1960	241 347	D2048	237 237		192 268	1	357	D2390	25 25
1961	241	D2049 D2052	237	D2147	31	D2295R D2296	357 350	D2391 D2400	27
	347		344		109 192	D2297 D2298R	350 350	D2402R	27
1962	240	D2054	244		268	D2298R	350	D2405R	27
1964	346	D2056R	201 279	D2148	31	D2300R	350	D2408 D2409	24
	344	D2059	241		109	D2301	350	D2410R	25
1965	237 344	D2060 D2061	241 279		192 268	D2302 D2303	350 350	D2413	
1968R	247			D2149	31	D2304	90	D2414	25 24
1969	352 20	D2062 D2063	239 189		109 192		350	D2416R D2417	27
	31		264	D2162R	268 352	D2305R D2306R	350 357	D2420	3
	108 253	D2064	356 189	D2166R	357	D2307	352	D2421R	25 24
10700			264 356	D2170	347	D2309	39 115	D2422R D2423	24
1970R	279 357	D2065R	161	D2171	347	Doors.	277	D2425	24 34
1983	241		242 347	D2172 D2173R	347 347	D2310	352	D2426	24
1985R	357	D2067	111	D2176 D2184	346 18	D2311R	352 352	D2427	1
987R	161		271	D2104	21	D2312 D2313R	351		24
	279 201	D2079	238	1	95 99	D2314 D2316	349 349	D2428	2
000D		D2080	239 241		170	1		D2429	24
989R	242		345		251 252	D2317	110 271	D2434 D2437R	24
991	162	D2081	347 10	Dates		D2318	349		24
1992	242 162	22001	161	D2186	18 21	D2319 D2321	274 348	D2438 D2439	24
1993	242		242 347		95 99	D2322	348	D2440	1 8
	242	D2098	248	D2191R	346	D2323	348		24
		D2101	11	D2208	349 349	D2329R D2330R	351 351	D2442 D2443	25 25
		22101	164	D2209	349	D2331R	351		ĺ
		ı	245	D2211	349	D2332R	350	D2444 D2445	24

Part No.	Page No.	Part No.	Page No.	Part No.	Page No.	Part No.	Page No.	Part No.	Page No.
D2446	252	D2570R	279	E6R	326	E122R	332	E2056	329
D2447	18 95	D2571 D2572	256 256	E7RE8R	335 327	E123R	332 327	E2057	8 87
D2452	252 250	D2573 D2574	256 256	E9R	328 326	E125R	327		88 160
D2453	248	D2575	2	E11R	329	E126R	327 335		192 241
D2454 D2456	250	D2576	273 256	E12R	328 335	E128 E133R	32 <b>6</b> 328		268 330
D2457R D2459R	250	D2584R D2585	279 253	E15R E16R	326 330	E1946	326		332 347
D2460	251	D2586	253 253	E17R	327	E1947	326 327 327	E2062	198
)2461	251	D2588 D2589	253 253 253	E19R	328 328 335	E1955	327 326	E2063	334 35
D2463 D2464	255	D2590 D2591R	253 279	E21R	332	E1973	326	E2064	198 334 35
D2466	345	D2592	253	E22R	332 335	E1975 E1976	326 5	E2004	112 268
D2467R	279 345	D2593	39 115	E24R	332 332		154 162		274 334
D2468R	279 267	D2594	277 20	E29R	331		191 239	E2065 E2068	274 331
D2470			97 253	E30R	335 331	E1979	328 328	E2071	329
D2471 D2472	267	D2595	20 97	F32R	335 335	E1980	333	E2072	15 330
D2473 D2474	267	D2596	253 20	E34R	331	E1982	332 332	E2075 E2076	327 327
D2475	l .		97 253	E35R E36R	335 335	E1984	332 332	E2089	333
D2476	267	D2597	253	E37R	335 335	E1986	332	E2094	192 268
D2478 D2480		D2598	253 257 253	E41R	335 330	F1987	332 332	Foods	276 333
D2482	279 279	D2600	257 253	E42R	330 330	F1989 E1990	332 333 332	E2095 E2097 E2098	270 331 331
D2486 D2487	267	D2601	257 253	E45R	330 329	E1991	332	E2100	331
D2488		22001	257	E47R	335	E1993	332 89	E2101 E2102	331 331
D2489	267 267	D2602 D2603	253 272	E48R E49R	335 335	E1995	332 332	E2103	331 331
D2491 D2493	267	D2604 D2605	253 253	E50R	335 326	E1996	332	E2105	331
D2494R	256	D2606	20 97	E54R	326	F1997 E1908	332 332	E2106 E2107	331 331
D2495	267	_	253	E56R	328 335	F1999	332 332	E2108 E2109	331 331
D2496	356	D2607 D2608	253 20	E61R	328 328	E2001	332	E2118	331
D2498 D2512R	356 279	D2600	97 253	E65R	329	F2002	332 332	E2119	331 331
D2515 D2518	252 267	D2609	20 97 253	E66RE70R	335 327	E2004 F2007	332 330 327	E2125	189 329
D2520	267	D2610 D2611	253 253 253	E76R E77R	330 335	E2011	326	E2126 E2127	334 329
D2522	267	D2612	253	E78R E79R	326 326	E2012. E2014. F2018.	329 328	E2128 E2131	328 330
D2523	267 17	D2613	253 257	E80R	328 327	E2019 E2020	326 326	E2133 E2135	330 326
	95 251	D2614 D2615	271 253	E83R	329	E2021	326	E2136	326
D2527 D2528	267	D2616	253	E84R E85R	328 335	E2023. F2024.	327 328	E2142	5 6
D2529	267	D2618R D2622R	279 279	E86R	326 330	E2025	34 110		31 85
D2530	263	D2623R	279 252	E89R	328	E2027	334 33		86 108
D2532		D2629	18 95	E91R	327 326		110 194		164 170
D2535	344 348 250		251 252	E93R	326 328	Faces	334 329	E2144	190 85
D2535 D2539 D2540	250	D2630 D2635	253 351	E98R	335 330	F2028	329 328 326	E2145 E2149	329 329 10
D2540		D2706 D2716	330 2 <b>59</b>	E100R	335 328	E2031 E2032 E2035	327 326	L4145	11 89
D2544	274	D2720	354 259	E103R	335 327	E2036	327		90 157
	101 256		354	E108R	335	E2037	326 327		162 163
D2546	277 252	D2727	259 354	E109R	328 335	E2042 E2043	328 328	E2150	10 11
D2547	252			E111R E114R	329 329	E2044	328		89 90
D2549R D2550	250	E		E116R	332	E2045 E2046	326 327		157 162
D2566R	279	E1R	335	E117R	335 335	E2047 E2048	328 327	70440	163
D2569	109	E2R	327 335	E119R E120R	335 332	E2049	327	E2152	195 271
	192	E4R	330 326	E121R	332	E2051 E2055	327 328		334

Part No.	Page No.	Part No.	Page No.	Part No.	Page No.	Part No.	Page No.	Part No.	Page No.
E2153 E2157	89 329 89	F2293. F2294. F2295. E2296.	327 330 328 178	JD7249JD7250	250 6 156 159	JD7484 JD7489 JD7490 JD7494	249 13 266 166	JD7759	5 8 16 19
E2160	1	F2298	328 336	JD7251	165 177 165	JD7501	246 352 15		20 21 22
E2163 E2165 E2168 E2169	327 327	F2299 F2301 E2302	329 329 259 327	JD7253	22 100 177 255	JD7502	15 91 93		23 31 85 92
E2171 E2175 E2176	328 328	F2303	330 354 334 329	JD7260	167 266	JD7528 JD7529 JD7534	93 248 249		94 96 97
E2183 E2184 E2185	326 328	E2304	329	JD7262	174 254 266 100	JD7538 JD7539	93 13 15	JD7760	98 19 20 98
E2187 E2189		<b>G</b>	333	JD7266	21 174 254	JD7540	266 166 246 352	JD7777 JD7792	250 250 166 173
E2196	328 326 327	Н		JD7267 JD7269	190 190 191	JD7551	15 189	JD7904	173
E2198 E2199 E2203	327 328	H34	255	JD7270	21 99 174	JD7552	15 90 189 13	K	
E2205 E2206 E2207	327 328	JD		JD7272	175 254 94 16	JD7579	15 248	K249R K276R K278R K280R	335 329 329 329
	161 266 267 327	JD1200 JD1202 JD1208	251 170 174 170	JD7282	167 266 267 190	JD7584 JD7594	249 166 246 352	K285R	329 329
22213	328 330	JD1212 JD1214 JD1215	17 95	JD7292	94 170	JD7649 JD7655	14 7	K291R K295R K297R K299R	335 329 329 329
22218		JD1217 JD1219 JD1221 JD1224	17 251 95 95	JD7295 JD7297	175 170 174 177 266	,	12 87 91 240	K379R. K381R. K383R.	327 327 327
E2224	327 328	JD1225 JD2200 JD7003	17 254 246	JD7298	267 250	JD7656	346 351 8	K2002	326
2227 22228 22229	331 327 18	JD7008 JD7100	253 265 250 254	JD7299 JD7350	250 177 266 267		12 87 91 240	K2007 K2010 K2019	320 321 23 101
2230	96 326 326	JD7164 JD7205	265 22 100	JD7351	266 267 170	JD7657	351 8 12	K2024	32°
22231	327 330	JD7207 JD7210	177 255 266 266	JD7354	159 165 93	·	87 91 240 346	K2049 K2052	16 2: 10 23
E22 <b>45</b>	94 108 159 326	JD7214	167 266 267		99 159 177 190	JD7658	351 240 22	Vacco	24 34 35
E2246 E2247	327 326	JD7216	21 99 174	JD7358	6 156 159 165	JD7663 JD7664	14 29 92	K2069	15: 24: 32:
E2248 E2250 E2251	328 326	JD7219	254 174 254 254	JD7361	177 16 100	JD7665	106 267 14 266	K2080	32 3 3
E2252	330 329	JD7222	21 99 190	JD7365 JD7366 JD7367	94 94 15	JD7672 JD7673	14 14	K2136	33- 32-
E2259 E2260	327	JD7224	99 174	JD7374 JD7376	93 170 250	JD7675 JD7677	168 93 350	K2142 K2172	32 16 24 34
2262	330 328	JD7225 JD7226	174	JD7379	15 16 159	JD7678	92 106 22	K2185 K2190	32 32
222 <b>69</b> 222 <b>70</b>	326	JD7231	175 254	JD7402	165 99 159 177	JD7680	248 15 248	K2191	32 9 9 15
2272	31 108 328	JD7236 JD7242	190 94	JD7404	190 93	JD7691 JD7751	168 28 106	K2316	33 33 33 33
2275 2276	330 330	JD7245JD7246	94	JD7405 JD7408 JD7411	15 93 94 15	JD7752	264 182	K2330	33
22282 222 <b>90</b>	330 194 334	JD7247	174 174 250	JD7412	16 248			K2371 K2396 K2452 K2457	19 32 32 32

Part No.	Page No.	Part No.	Page No.	Part No.	Page No.	Part No.	Page No.	Part No.	Pag
K2480	328 332 19	321R	6 86 105	1492R	37 38 109	1613R	36 112 113	1670R	33 34 110
	22 85 97 99 157		157 185 187 261 262 328	1493R	113 114 37 38 113 114	1614R	196 197 273 35 36 112		111 187 194 195
<b>Z2573</b>	162 10 88 167 172 240	327R	355 12 90 165 245	1494R	114 199 330 37 38 114	1615R	112 197 273 35 36 197	1671R	33 34 110 111 194
[2594	243 346 160 331	405R	351 29	1495R	333 198 199	1616R	273 333 333	1672R	195 34 110 194
2852	329 329		106 266 267	14000	275 276 333	1618R 1619R	273 112 197	1673R	19: 33:
2855 2856 2858	329 329 329	485R 508R	238 258 331	1499R 1506R	37 38 113 114	1620R	36 112 113 273	1674R	334 31 110
3054	330 5 14 85	629R	7 8 12 24	1507R	198 199 274 38	1621R	333 35 36	1675R	19 <sup>2</sup> 270 33 <sup>4</sup>
3090	93 246 326 326		24 28 87 90 102	1508R	114 275 114	1622R	197 273 35 36	1676R	3: 3: 11: 11:
3148 3151	326 8 32 88		154 160 178 185	1512R	37 38 114 198 199		112 113 197 273	1677R	27 11 11 3 3
	106 160 193 241		267 326 351 353	1513R	275 37 38 113	1623R	36 112 196 197		11 19 19 26
M	257	684R	175 249 255	1514R	114 198 199 37	1624R	273 197 271 273	1683R	27 3 3 11
<b>[21 ,</b>	36 112 197 273	802R 944R	273 273 264	1515R	114 199 275 37 114	1625R	333 36 196 197		11 19 19 27 33
[23		1146R 1215R	265 167 248 115	1516R	275 38 114	1626R 1628R	273 333 196 197	1684R	3 3 11
R		1304R	155 333 168 199	1517R	199 275 39 114	1629R 1634R	333 35 112	1685R	11 19 19 3
iR 'R		1383R 1417R	193 268 334	1518R	115 351 38 276 38	1635R 1636R	333 36 112 273 35	1686R	11 19 19 33 19
	178 189 246 351	1439R	350 8 12	1520R	39 115 198 199	1637R	273 36 35	1688R	26 27 11 26
iR	356 94 190 237 238		31 91 108 157 162	1521R	274 39 115 199 275	1642R	36 112 273 273 273	1700R 1704R 1705R	33 33 1 9
RR.	345 248		167 170 243 334	1523R 1530R	333 351 328	1651R	33 34 110	1706R	15 17 32 17
7R	239 267 344 106	1452R	5 11 31 85	1535R	274 275 200 276	1667P	111 194 334 33	1707R	33 24 35 33
2R 5R	108 258 353 258		90 106 108 162	1563R	189 264 356	1667R	110 111 269 270	1713R 1716R 1719R	19 33 17
4R	353 238 346	1454R	236 334 159 189	1580R 1584R	277 196 272 112	1668R	33 34 33	1721R	25: 40 110 200
3R 4R	240 5 23 100	1460R 1472R	351 333	1588R	333 333	1669R	34 110 194	1722R	27 4 11
	100 154 157 244 255	1476R	166 189 159	1611R	35 36 112 197 198		195 196		18° 20° 27°

Part No.	Page No.	Part No.	Page No.	Part No.	Page No.	Part No.	Page No.	Part No.	Pa N
723R	40	1881R	40 116	2490R	192	28531	260	8695	25
	116 277		277		268 274	29347	354 260		35
	334	1882R	40		334		355	8707	25
724R	40 116		116 200	2532R	332 333	29529	260 355	8871	35 25
	200		277	2568R	37	50089	260	8873	25
7070	277	1892R	36 113	71337	113		355		35
725R726R	116 40	1893R	36	71W	193			8888	25
	116		198			Magneto Pa	rts	0000	35
	200 277		272 274	MODEL D, W AN			<del></del>	8905	25
	334			MAGNETO		43	258	9228	25 35
727R	277	1894R	274 198	Impulse Star	ter	74	354 258	9366	25
728R	40	1903R	274				353	9432	35 25
	116 200	1922R	113	1212	260 354	180	258 353		35
	277	1927R 1928R	198 113	1672	260	224	258	0.422	
29R	40 116	102010	198	2139	354 260		3 <b>5</b> 3	9433	25 35
	200		274	2139	354	225	258	9588	25
	277	1929R	197	3033	260	1	353	9603	35 25
30R	40 116	102010	198	3040	354 260	227	258	1	35
	200	1930R	274 36		354	293	353 258	9968	25 25
31R	277 40	13301	113	3258	260		353	10048	35
<b></b>	116	1931R	198 113	3782	259	1638	258 353		
	200	1931R	36	8976	260	1979	258	14249	25
32R	277 40		113 274	13746	354 260		353	14264	35 25
	116	1935R	35	[	354	2710	258	l	35
	200 277		36	16769	260		353	14566	25 35
			113 1 <b>9</b> 8	18404	259	2918	258 258	14724	25
33R	40 116		100	18495	260 260		353	14752	35 25
	277	1938R	36		354	3378	258 353	11102	35
35R	333 40	1939R	113 198	18608	260 354		333		
35K	116	1944R	274	18609	260	3396	258	14757	25 35
	200				354	3398	258 258	14761	25
36R	277 277	1959R	198 198	18610	260	3399	353	14762	25
37R	40	1971R	37		354	3494	258	14791	25
	116 200		113 274	18612	260 260	3495	353 258		35
	277	2152R	258		354	0.00	353	14846	25
38R	40 116		353	18616	260 354	2400	258	14847	35 25
	200	2166R	237	18617	260	3496	258 353	16774	35
	277	2188R	200		354	3703	258	10//4	25 35
41R	40	2205R	164 238	18618	260	3782	353 258		
	116 200	2215R	40	18619	354 260	3794	258	17537	25
	277		116 200		354	3796	353 258	18333	35 25
42R	40		277	18620	260 354	0.00.	353	18832	35
	116 200	2226R	93	18633	260			10032	25 35
4070	277		160		355	4130	258 258	19109	25
43R	40 116	2234R	271	18637	260 354		353	20232	35 25
į	200		272			4555	258 353		20
45R	277 40	2270R	196 196	18640	260 354	5631	258	26334	25
	116	2323R	167	18644	260		353	1	35
48R	333 40	2324R	248 113	18656	355 260	7600	258 353	27130	25 25
2020	116	-54711			355			27196	25
İ	200	2326R	37	18661	260 260	8001	258		35
	277 333		113 198		1	8053	353 258	27397	25
70R		2334R	37	18663	260	8070	353	l i	35
70R	333 196		113 198	18664	260 260	8097	258 258	27398	25 35
	272		274	18666	260		353	27406	25
75R	196 271	2336R 2338R	274 92	18667	260	8104	258 353	27408 27421	25 25
76R	35	2330K	277	18687	260	0110			
78R	333 271			18688	260 260	8112	258 258	27422	25 35
	333	2364R	32 193	i	355		353	28400	25
82R	333		267	19327	260 260	8338	258 353	28438	35 25
83R	271	2387R	245	20027	354	8408	258	28439	25
84R	196 196	2389R	245	27421	260	8445	353	28444	25
86R	271	2392R	113	27810	260	0440	258 353	28463	25
89R	272		198		354	8460			35
21KG	196	2393R	274 274	27974	260 354	846U	258 353	28539	25 35
						0.461	258	1 00004	
91R	35 111	2394R	37 113	27981	260 355	8461	258	29381	25 35

Part No.	Page No.	Part No.	Page No.	Part No.	Page No.	Part No.	Page No.	Part No.	Pa N
33158	259	B452	105	SI-18	27	31W	261	67W	2
35238	354 259	B453	105 105		105 185	33W	262 261		10 18
	354	B457	27 105		187 260		262		18 26
6034	259 354		262 355		261 262	34W	261		35
6035	259 354	B459	105		263 355	35W	262 261	68W	10
6046	259 354	B460	105 105	UW WD322	261 260	36W	262 261		18 18
6048	259 354	BW C2500	261 185	WD323 WD329	260 261	37W	261 262		26 35
6051	259 354	02000	262 355	WD330	261	38W	261 262	69W	10
		C2501	27 105	WD332 WD333	261 261	39W	261		18
6052	354		185 187	X100AX1814	261 261	40W	262 261		26
5063	259 354		262 355	X1882	261	41W	262 27	70W	2
8066	259 354		27	X1940	261	41.00	105		10 18
5164	259 354	C2502	105	A2450	27 105		185 187		18 26
7489	259 354		185 187		186 187		261 262		26 26
0089			262 355		263 355		263 355	71W	35
119	354 259	C2503	185 187	X2460	27 105	42W	261 262		10 18
	354	C2504	27 185		186 187	43W	261		18
639	259 354		187 262		263 355	44W	261	72W	3
252	354		355	X2461	27 105	45W	262 28	12	10
056	259 354	C2505	27 185		186		105 185		18
ENGINE MAG	NETO		187	Valca	187		187 261		26 35
PARTS	JINE I O		262 355	X2462	27 105		262 263	73W	:
on.	000	C2506	27 185		186 187	46W	355 28		10
CT	330 330		187		263 355		185 187		10 20
LSLW	330 330	C2507	263 355	X2487	186 263		261 262	74W	3
MT	330	C2508 D392	185 27	XW	261 27	-	263		1
SF HM	330 330	D392	105 263		105 185	47W	355 261		18
YHGG	330 330	D2530			187	48W	261 262		3
GP	330		355		261 262	40337	0.00	75W	1
GR	330	EW	261	10 B	263 355	49W	262 262		1:
GW	330	FW	261 261	18-P	261	52W	262 262		3
CARBURET	OR	JW KW MW.	261 261	4W	27 105	55W	262	76W	1
PARTS		į į	261		185 187	57W	28		1 2
832	27	NW	261 27		261 262		105 185	77W	35
A200	27		185 187		263 355		187 262		10
A578	27		260 261	5W	261 261		263 355		1 2
A580	27		262 263	8W	262	58W	262 262		3
A581	27 27	502	355	10W	261 27	60W	262 262	78W	,
A744	27 105	S82	260		105 185				1 1
В331	105	S87			187 261	63W	28 105		2
B332	184	S359	27		262 263		185 187	79W	3
C610	185 186		105 185	11777	355		262 263		1
C999	187		187 260	11W	261 262	64W	355 28		1 2
D107 D287	260 261		262 263	12W 15W	261 261		185 187	80W	3
D411	262 262	S1276	355	16W	261 27		262		1
D1330	262	S1392	260		105 185	CEW	263 355		1 2
3449	27	S1490			187 261	65W	28 105	81W	3
	105 262	51450	261		262		185 187	J144	1
3450	355 27	S29D	262 260		263 332		262 263		1:
	105 262			2033/	355	66W	355 262		3
3451	355			20W	261 261				
	262 355			30W	261		1	I	1

Part	Page	Part	Page	Part	Page	Part	Page	Part	Page
No.	No.	No.	No.	No.	No.	No.	No.	No.	No.
83W	28 105 186 187 263 355 28 105 186 187 263 355	90W	28 105 186 187 263 355 28 105 186 187 263 355	92W93W94W	186 263 186 187 28 105 186 187 263 355	95W	28 186 187 186 263 28 186 187 263 355 263 355	123W	263 355 28 105 185 187 261 262 263

MEMORANDUM
· · · · · · · · · · · · · · · · · · ·

MEMORANDUM

MEMORANDUM	
·	

JOHN DEERE TRACTOR CO.

# REPAIR CATALOG No. 45-R

**FOR** 

# JOHN DEERE TRACTORS AND ENGINES

**EFFECTIVE AUGUST 15, 1936** 

JOHN DEERE TRACTOR CO. WATERLOO, IOWA, U. S. A.

SUPERSEDES ALL PREVIOUS EDITIONS

JOHN DEERE TRACTOR CO.

Supplement to

# REPAIR CATALOG No. 45-R

**FOR** 

# JOHN DEERE **TRACTORS**

AND

RECEIVED

ENGINES PATENT DEPT

**EFFECTIVE MARCH 15, 1938** 

Copyright, 1938

# JOHN DEERE TRACTOR CO.

WATERLOO, IOWA, U.S.A.

File with Repair Catalog No. 45-R

一篇二十四十八年代还是一次看到一个春日一个我的女子一样的女女男子,我们是你是一个女孩子不会

THE RESERVE THE PARTY OF THE PARTY OF THE PARTY OF THE PARTY OF THE PARTY OF THE PARTY OF THE PARTY OF THE PARTY OF THE PARTY OF THE PARTY OF THE PARTY OF THE PARTY OF THE PARTY OF THE PARTY OF THE PARTY OF THE PARTY OF THE PARTY OF THE PARTY OF THE PARTY OF THE PARTY OF THE PARTY OF THE PARTY OF THE PARTY OF THE PARTY OF THE PARTY OF THE PARTY OF THE PARTY OF THE PARTY OF THE PARTY OF THE PARTY OF THE PARTY OF THE PARTY OF THE PARTY OF THE PARTY OF THE PARTY OF THE PARTY OF THE PARTY OF THE PARTY OF THE PARTY OF THE PARTY OF THE PARTY OF THE PARTY OF THE PARTY OF THE PARTY OF THE PARTY OF THE PARTY OF THE PARTY OF THE PARTY OF THE PARTY OF THE PARTY OF THE PARTY OF THE PARTY OF THE PARTY OF THE PARTY OF THE PARTY OF THE PARTY OF THE PARTY OF THE PARTY OF THE PARTY OF THE PARTY OF THE PARTY OF THE PARTY OF THE PARTY OF THE PARTY OF THE PARTY OF THE PARTY OF THE PARTY OF THE PARTY OF THE PARTY OF THE PARTY OF THE PARTY OF THE PARTY OF THE PARTY OF THE PARTY OF THE PARTY OF THE PARTY OF THE PARTY OF THE PARTY OF THE PARTY OF THE PARTY OF THE PARTY OF THE PARTY OF THE PARTY OF THE PARTY OF THE PARTY OF THE PARTY OF THE PARTY OF THE PARTY OF THE PARTY OF THE PARTY OF THE PARTY OF THE PARTY OF THE PARTY OF THE PARTY OF THE PARTY OF THE PARTY OF THE PARTY OF THE PARTY OF THE PARTY OF THE PARTY OF THE PARTY OF THE PARTY OF THE PARTY OF THE PARTY OF THE PARTY OF THE PARTY OF THE PARTY OF THE PARTY OF THE PARTY OF THE PARTY OF THE PARTY OF THE PARTY OF THE PARTY OF THE PARTY OF THE PARTY OF THE PARTY OF THE PARTY OF THE PARTY OF THE PARTY OF THE PARTY OF THE PARTY OF THE PARTY OF THE PARTY OF THE PARTY OF THE PARTY OF THE PARTY OF THE PARTY OF THE PARTY OF THE PARTY OF THE PARTY OF THE PARTY OF THE PARTY OF THE PARTY OF THE PARTY OF THE PARTY OF THE PARTY OF THE PARTY OF THE PARTY OF THE PARTY OF THE PARTY OF THE PARTY OF THE PARTY OF THE PARTY OF THE PARTY OF THE PARTY OF THE PARTY OF THE PARTY OF THE PARTY OF THE PARTY OF THE PARTY OF THE PARTY OF THE PARTY OF THE PARTY OF THE PARTY OF THE PARTY OF THE PARTY OF THE PA

-	

# JOHN DEERE TRACTOR CO.

Supplement to

# REPAIR CATALOG No. 45-R

**FOR** 

# JOHN DEERE TRACTORS AND ENGINES

EFFECTIVE MARCH 15, 1938

JOHN DEERE TRACTOR CO.

WATERLOO, IOWA, U. S. A.

#### Instructions for Ordering Parts

First. Always give serial number of tractor, engine or power lift when ordering repairs.

Second. Give number and name of each part ordered. If in doubt as to correct name and number, send dimensioned sketch or return broken parts, charges prepaid.

Third. Orders for parts should be written separately from correspondence.

Fourth. State whether shipments are to be forwarded by Freight, Express, or Parcel Post. Telegraph orders will be shipped Express or Parcel Post unless otherwise instructed.

# NUMERICAL TELEGRAPHIC CODE

The following code may be used to transmit numerals in telegrams. Each numeral is designated by a letter as follows:

1 2 3 4 5 6 7 8 9 0 **Q U I C K T R A D E** 

Use the letter X to separate prefix or suffix letters from the code letters.

Example: Express 10 AD-315, 20 X-429


Telegram will read: Express ten ADXIQK twenty XXCUD

The telegraph companies count a group of five letters or less as one word, and six to ten letters as two words. When a straight message can be transmitted in ten words or less, do not use code. It should rarely be necessary to use code words in a day letter or night letter, although this is permissible.

# **INDEX**

# For Model "AO" Streamlined Tractor

SUBJECT	Page	SUBJECT	Page
Air Cleaner	19	Hardware List	20-25
Brakes, Differential	12	Hood	7
Breather, Crank Case	6	Illustrations of Parts	26
Cam Followers	5		
Cam Shaft	4	Lubricating System and Oil Pu	ımp 6
Carburetor	18	Magneto	15
Casting Numbers	25	Magneto Parts	15-18
Clutch Fork Bearing and Pulley		Manifold	4
Brake		Muffler	5
Clutch Parts		Oil Milton and Indicator	0
Controls		Oil Filter and Indicator Oil Pipes and Fittings	
Cooling System.		Overdrive Gear and Shaft and	
Countershaft		Reduction Gear	
Cowl and Fenders		Overdrive Idler Gear	
Crank Case Ventilator	•	Didono Gonoculio D. I I	<i>a</i> ,
Crankshaft	<b>4</b>	Pistons, Connecting Rods and shaft	Crank-
Cylinder	<b>4</b>	Platform	
Cylinder Head, Manifold and Val	lves4	Power Shaft Parts	
Differential	11	Pulley	
Drawbar	14	Delitation Grand Grant in G	•
Engine	3	Radiator Guard, Curtain, Sand Shutter Controls	
Fan			0
Fenders		Seat	
Final Drive		Sliding Gear Shaft	
Front Axle and Front End Suppo		Steering Parts	14
Front Wheels and Front Wheel		Tappets	5
Equipment	13	Tool Box and Tools	
Fuel System	7	Transmission Case	3
Gear, Overdrive and First Reduct	ion10	Valves	A
Gear Shift	10	₩ @14@8	4
Gear Shift, Overdrive	10	Wheel Equipment, Rear	12
Governor	5	Wheels, Rear	12



John Deere Model "AO" Streamlined Tractor

Part Number	NAME AND DESCRIPTION	Serial Number	Plate No.
	TRANSMISSION CASE		
284	Stud, L. H. Main Bearing	AO-1000-	1
1399	Gasket Transmission Case Cover	AO-1000-	1
A741	Cover, A1123R, with Gear Shift Interlock (Underdrive) Transmission	10 1000	١.
	Case Cover, Transmission Case, with Gear Shift Interlock Cover, Alian Transmission Main	AO-1000-	1
A823	Cover, Transmission Case, with Gear Shift Interlock	AO-1000-	1
A843	Case, A1141K, Transmission, Main	AO-1000-	
7719	Stud, Cylinder to Case	AO-1000-	1
0463	Welch Plug, Transmission Cover	AO-1000-	1
22142	Pipe Plug, Transmission Case Drain	AO-1000-	1
2142	Pipe Plug, Crank Case Drain	AO-1000-	1
D7759	Alemite Zerk Fitting, No. 1610, Steering Shaft Lower Bushing	AO-1000-	10
₹3083	Stud, Gear Cover to Case	AO-1000-	1
94R	Stud, Steering Housing to Case	AO-1000-	1
452R	Pipe Plug, Power Shaft Shifter Hole	AO-1000-	1
	ENGINE		
191	Bolt, R. H. Main Bearing	AO-1000-	1
256	Bolt, L. H. Main Bearing	AO-1000-	1
302	Shim, L. H. Main Bearing, Laminated	AO-1000-	1
424	Gasket, L. H. Main Bearing Cover	AO-1000-	1
902	Cover, Crank Case	AO-1000-	1
903	Gasket, Crank Case Cover	AO-1000-	1
1147	Gasket L. H. Main Bearing Housing	AO-1000-	1
1671	Shim, R. H. Main Bearing, Laminated	AO-1000-	1
1672R	Cover. L. H. Main Bearing	AO-1000-	1
A244	Spacer, Flywheel with D2124 Cork Washer	AO-1000-	1
A397	Bushing, L. H. Main Bearing (2 Halves)	AO-1000-	1
A1305	Flywheel, A1662R, with Bolts and Driving Pin	AO-1000-	1
A1309	Main Bearing Housing, A1663R, with Cap, R. H.	AO-1000-	1
A1310	Main Bearing Housing, A1664R, with Cap, L. H	AO-1000-	1
A1349	Bushing, R. H. Main Bearing (2 Halves)	AO-1000-	1

Part Number	NAME AND DESCRIPTION	Serial Number	Plate No.
	ENGINE—Continued		
C981	Bolt, Flywheel	AO-1000-	1
D1080	Screw, Flywheel Locating	AO-1000-	1
D2009 D2124	Pin, Flywheel Spacer Driving	AO-1000-	1
E2142	Cork Washer, Flywheel Spacer Pipe Plug, Crank Case Oil Drain	AO-1000-	1
E2142	Pipe Plug, L. H. Main Bearing Housing	AO-1000- AO-1000-	1 1
	PISTONS, CONNECTING RODS, CRANKSHAFT		
A103	Crankshaft Gear Shim, Connecting Rod, Laminated	AO-1000-	1
A303 A319	Shim, Connecting Rod, Laminated	AO-1000-	1
A1507	Lock Screw, Piston Pin (Set Screw Type)	AO-1000-1061	1
AA382	Connecting Rod Bolt with Nut and Cotter	AO-1062- AO-1000-	1 1
AA463	Connecting Rod, A107, Complete	AO-1000-	1
AA463	"Exchange" Connecting Rod, Complete. Old Connecting Rod must ac-	110-1000-	1
	company order for new rod in order to get the benefit of difference in		
	price between a New Rod and an Exchange Rod. All orders received		l
	for "Exchange" Rods that are not accompanied with Old Rod will be		1
AA840	filled with New Rods and billed at full price		1
AA1303	Piston, with Rings (Std.) (Set Screw Type)	AO-1000-1061	1
AA1381	Crankshaft, A1660R, with Gear Piston, with Rings (Std.) (Snap Ring Type)	AO-1000- AO-1062-	1 1
AA1422	Piston Ring (Set of 10)	AO-1002- AO-1000-	1
AA1572	Piston with Rings (.045" Oversize) (Set Screw Type)	AO-1000-1061	î
AA1573	Piston with Rings (.045" Oversize) (Snap Ring Type)	AO-1062-	l ī
AA1574	Piston Ring (.045" Oversize) (Set of 10)	AO-1000-	1
AA1607	Ring, Oil Control	AO-1000-	1
AA1620	Pin, Piston (Set Screw Type) (Set of 2)	AO-1000-1061	1
AA1621 AA1622	Pin, Piston (Snap Ring Type) (Set of 2)	AO-1062-	1
AA1623	Pin, Piston (.005" Oversize) (Set Screw Type) (Set of 2).	AO-1000-1061 AO-1062-	1
AA1626	Bushing, Piston Pin	AO-1002- AO-1000-	1 1
D342	Woodruff Key in Crankshaft Gear	AO-1000-	ĺ
	CYLINDER		-
A426	Gasket, Cylinder to Case	AO-1000-	2
AA437	Cylinder, A732R, with Studs	AO-1000-	2
AA535	Cylinder Block, with Pistons and Gaskets	AO-1000-1061	
AA1312 AA1481	Cock, Compression Relief	AO-1000-	2
C719	Cylinder Block, with Pistons, Gaskets, etc	AO-1062	
C1823	Stud, Cylinder to Case Stud, Cylinder Head	AO-1000- AO-1000-	1 2
0 0 0		110-1000 -	-
A35R	CYLINDER HEAD, MANIFOLD, VALVES Guide, Valve	AO-1000-	2
A125	Stud Manifold Medium 7/16"x5-5/8"	AO-1000- AO-1000-	2
A130	Stud, Manifold, Medium, 7/16"x5-5/8" Lock Washer (Half) Valve Stem	AO-1000-	2
A245	Cap, Valve Spring	AO-1000-	2
A356	Spring, Valve		2
A404	Gasket, Cylinder Head		2
A405 A454	Gasket, Manifold	AO-1000-	2 2
A588	Valve, IntakeValve, Exhaust	AO-1000- AO-1000-	2
A933	Pipe, Cylinder Head Water Inlet.	AO-1000- AO-1000-	2
A1003R	Manifold	AO-1000-	2
A1004	Stud, Manifold, Left, 7/16"x6-1/2"	AO-1000-	2
AA464	Cylinder Head, A587R, with Valve Guides	AO-1000-	2
AA465	Cylinder Head, A587R, with Valves and Springs	AO-1000-	
AA1615	Sleeve, Push Rod (Set of 2)	AO-1000~	2
AA1652 B359	Lead Washer, Cylinder Head Stud	AO-1000- AO-1000-	2 2
B504	Stud, Manifold, Short, 7/16"x4-3/4" Stud, Manifold, Long, 7/16"x5-7/8"	AO-1000- AO-1000-	2
E2142	Plug, Cylinder Head Drain	AO-1000- AO-1000-	2
321R	Gasket, Carburetor to Manifold	AO-1000-	2
	CAM SHAFT	4.0.1000	2
<b>A</b> 110	Stud Com Shoft Coon		
A119 A253	Stud, Cam Shaft Gear Locking	AO-1000-	5
A119 A253 A355	Plate, Cam Shaft Gear Locking	AO-1000-	2 2
A253			2 2 2

Part Number	NAME AND DESCRIPTION	Seri <b>al</b> Number	Pi N
	CAM SHAFT—Continued		
1142	Cam Shaft	AO-1000-	
A227	Housing, A31R, with Bearing Cup, Cam Shaft, Left	AO-1000-	
A1047	Gear, Cam Shaft, with Stud and Nut	AO-1000-	
D7250	Cup, Cam Shaft Bearing	AO-1000-	
D7358	Cone, Cam Shaft Bearing	AO-1000-	
	CAM FOLLOWERS		
178	Support, Cam Follower Guide	AO-1000-	Ì
1595R	Guide, Cam Follower	AO-1000-	
A958	Cam Follower	AO-1000-	
	TAPPETS		
105	Lever, Tappet	AO-1000-	
172	Nut, Tappet Oiler Pipe Packing.	AO-1000-	
173	Nut, Tappet Lever Stud	AO-1000-	1
176	Stud, Tappet Lever Bracket	AO-1000-	
234	Spacer, Tappet Lever Shaft	AO-1000-	
260	Washer, Tappet Lever Shaft	AO-1000-	1
103	Gasket, Tappet Lever Cover	AO-1000-1422	
137	Washer, Tappet Lever Bracket Stud	AO-1000-	
139	Packing Washer, Tappet Oiler Pipe (12 used)	AO-1000-	
501	Shaft, Tappet Lever	AO-1000-	
302	Snap Ring, Tappet Lever Shaft	AO-1000-	1
772	Nut, Tappet Lever Cover (Acorn)	AO-1000-	
193	Pipe, Tappet Lever Oiler	AO-1000-1422	
1290	Rod, Tappet	AO-1000-	
291	Adjusting Screw, Tappet Lever	AO-1000-	i
1574	Bushing, Tappet Oiler Pipe.	AO-1000-	
1575	Gasket, Tappet Lever Cover	AO-1423-	
1819	Pipe, Tappet Lever Oiler	AO-1423-	1
A229	Cover, Tappet Lever with Oil Trough	AO-1000-	
A1652	Lead Washer, Tappet Lever Stud	AO-1000-	
376	Spring, Tappet Lever Spacer	AO-1000-	
	MUFFLER		
A1286	Muffler, Complete	AO-1000-	
	GOVERNOR		
41R	Housing, Left Governor Bearing	AO-1000-	
73R	Gear, Governor Drive	AO-1000-	
369	Snap Ring, Governor Shaft	AO-1000-	1
<b>12</b> 8	Gasket, Left Governor Bearing Housing (Thick)	AO-1000-	l
584	Spring, Governor Bearing	AO-1000-	
1171	Gasket, L. H. Governor Bearing (Thin)	AO-1000-	I
172	Shaft, Governor	AO-1000-	1
174R	Gear, Fan Drive Bevel	AO-1000-	1
1175	Shaft, Governor Lever	AO-1000-	1
183	Gasket, Governor Case	AO-1000-	1
241R	Arm. Governor	AO-1000-	
A813	Case, Governor, A1170R, with Lever Shaft Bushing	AO-1000-	1
A814	Sleeve, Governor Shaft	AO-1000-	
C667	Weight, Governor	AO-1000-	
271	Lever, Inside Governor	AO-1000-	1
274	Clamp, Speed Change Spring	AO-1000-	
276	Snap Ring, Governor Bearing	AO-1000-	1
280	Washer, Governor Bearing Spring	AO-1000-	1
281	Flange, Magneto Drive	AO-1000-	1.
432	Bushing, Governor Lever Shaft (Upper)	AO-1000-	1
902	Governor Weight Pin	AO-1000-	
998	Bearing, Governor Thrust. Woodruff Key, in Governor Drive Gear and Magneto Flange	AO-1000-	1
342	Woodruff Key, in Governor Drive Gear and Magneto Flange	AO-1000-	
342	Woodruff Key, Fan Drive Beyel Gear	AO-1000-	1
	Cup, Governor Shaft Bearing, L. H. and R. H.	AO-1000-	1
D765 <b>5</b>	oup, Governor Shart Dearing, L. H. and R. H	77.0-1000	
D7655 D7656	Cone, Governor Shaft Bearing, L. H. and R. H. Balls and Retainer, Governor Shaft Bearing, L. H. and R. H.	AO-1000-	1

Part Number	NAME AND DESCRIPTION	Serial Number	F
	CONTROLS		
180R	Lever, Speed Control, Hand	AO-1000-	
241	Washer, Speed Control Shaft, Upper	AO-1000-	
586	Washer, Speed Control Shaft, Lower	AO-1000-	
908	Rod, Clutch Operating	AO-1000-	
.944R	Bracket, Speed Control Shaft	AO-1000-	i
<b>95</b> 8	End, Speed Control Rod	AO-1000-	
1188	Rod, Carburetor Throttle	AO-1000-	
1197	Bushing, Clutch Lever Pivot	AO-1000-	
1680R	Bracket, Clutch Lever	AO-1000-	
1681	Bolt, Clutch Operating Hand Lever Pivot	AO-1000-	
1682	Link, Clutch Lever Spring	AO-1000- AO-1000-	1
1735	Shaft, Speed Control	AO-1000- AO-1000-	
1736	Support, Steering Shaft Rear Rod, Speed Control	AO-1000-	
1737	Spring, Control Lever (Radiator Shutter)	AO-1000	ı
1785 <b>A132</b> 0	Lever, Clutch Operating Hand, with Pivot Bushing.	AO-1000-	
A1320 273	Spring, Speed Change, Flat	AO-1000-	
274	Clamp, Speed Change Spring	AO-1000-	
485	Clip, Brake Lever Spring	AO-1000-	
1224	Spring, Brake Pedal.	AO-1000-	
1438	Spring, Speed Control Shaft	AO-1000-	
157	End, Throttle Rod	AO-1000-	
393R	Yoke, Clutch Operating Rod	AO-1000-	
1994	Pin. Clutch Operating Rod Yoke	AO-1000-	
1994	Pin. Clutch Operating Hand Lever to Rod	AO-1000-	İ
2057	Washer on Speed Control Rod	AO-1000-	
2057	Washer, on Throttle Rod	AO-1000-	- 1
3151	Washer, Speed Control	AO-1000-	1
	CRANK CASE BREATHER		
A551	Breather Stack, Complete	AO-1000-	
1951	Gasket, Filter Core	AO-1000-	- 1
1952	Core, Breather Filter	AO-1000-	
	CRANK CASE VENTILATOR		
.535	Packing, Ventilator Pipe	AO-1000-	
1190	Pipe, Ventilator	AO-1000-	1
1705	Packing Nut, Ventilator Pipe	AO-1000-	
	LUBRICATING SYSTEM—OIL PUMP		
1596	Gear, Oil Pump Top Drive	AO-1000-	
1597R	Bearing, Oil Pump Top Drive Gear	AO-1000-	
1598	Gasket, Oil Pump Drive Gear Bearing	AO-1000-	
1599	Shaft Oil Pump Drive	AO-1000-	
B284	Strainer, Screen, Complete, Oil Pump	AO-1000-	
241R	Body, Oil Pump	AO-1000-	
243	Gear, Oil Pump Drive Bottom	AO-1000-	-
244	Shaft, Oil Pump Idler Gear	AO-1000-	
245	Gear, Oil Pump Idler	AO-1000-	- 1
246	Gasket, Oil Pump Cover	AO-1000-	
247	Cover, Oil Pump	AO-1000- AO-1000-	
250	Coupling, Oil Pump Drive Shaft	AO-1000- AO-1000-	
251	Gasket, Oil Pump Body to Case	AO-1000- AO-1000-	
2207	Ney, On rump Drive Shart	710-1000-	
-10	OIL FILTER AND INDICATOR	AO 1000	
518	Stud, Oil Filter	AO-1000- AO-1000-	
519	Gasket, Oil Filter Bottom	AO-1000- AO-1000-	
520	Nut, Oil Filter Bottom	AO-1000- AO-1000-	
521	Bottom, Oil Filter	AO-1000- AO-1000-	- 1
522	Spring, Oil Filter Spring, Oil Filter Bottom	AO-1000-	
523	Gasket, Oil Filter Head to Filter Body	AO-1000-	
1149	Gasket, Oil Filter Head Cover	AO-1000- AO-1000-	
$1151 \\ 1152$	Body, Oil Filter	AO-1000-	
$\begin{array}{c} 1152 \\ 1196 \end{array}$	Clip, Oil Pressure Regulating Valve Relief Spring	AO-1000 AO-1000	-
1278	Bushing, Filter Head Cover, Oil Pressure Regulating Valve	AO-1000-	
1279R	Head Oil Filter		
127910	Head, Öil Filter	AO-1000-	
1713	Clamp, Oil Indicator	AO-1000-	
A357	Oil Filter Element	AO-1000-	
	Leaf Spring with Centering Button, Oil Pressure Regulating Valve	AO-1000-	1

Part Number	NAME AND DESCRIPTION	Serial Number	Pla No
	OIL FILTER AND INDICATOR—Continued		
AA861	Cover, with Bushing and Relief Spring, Oil Filter Head	AO-1000-	4
AA1730	Gauge, Complete, Oil Indicator	AO-1000-	1 4
AB326	Leaf Spring with Centering Button, Oil Filter	AO-1000-	4
B430	Button, Oil Filter By-Pass Valve Leaf Spring.	AO-1000-	4
B438	Clip. Oil Filter Leaf Spring	AO-1000-	1 4
B439	Spring, Filter Head By-Pass (Coil)	AO-1000-	1 4
D2427	Screw, Pressure Regulating.	AO-1000-	1 4
K2573	Washer, Oil Filter Bottom Nut	AO-1000-	4
	OIL PIPES AND FITTINGS		
A374	Nut, Solder Bushing, Governor Oil Line	AO-1000-	1 4
A465	Body, Solder Bushing, Oil Gauge Line	AO-1000-	4
A1252	Bushing, Solder, Oil Gauge Line to Governor Case	AO-1000-	4
AA802	Oil Line, Pump Discharge	AO-1000-	4
AA819	Oil Line, Governor	AO-1000-	4
A1282	Oil Line, R. H. Main Bearing	AO-1000-	4
A1283	Oil Line, L. H. Main Bearing	AO-1000-	4
A1284	Oil Line, Indicator	AO-1000-	4
<b>325</b> 8	Nut, Solder Bushing, 1/2", Oil Pump Discharge Line	AO-1000-	4
3259	Gland, Solder Bushing, 1/2", Oil Pump Discharge Line	AO-1000-	4
0392	Body, Solder Bushing, Main Bearing Oil Lines	AO-1000-	4
0392	Body, Solder Bushing, Indicator Oil Line	AO-1000-	4
0417	Elbow, Oil Line, Governor Case to Indicator	AO-1000-	4
793	Body, Crankcase Oil Level Cock	AO-1000-	1 4
794	Plug, Crankcase Oil Level Cock	AO-1000-	4
1935	Gland, Solder Bushing, on Governor Oil Line	AO-1000-	
2440	Body, Solder Bushing, Oil Pump Discharge Line	AO-1000-	
2149	Nut. Solder Bushing, Main Bearing Oil Lines	AO-1000-	
2149	Nut, Solder Bushing, Indicator Oil Line	AO-1000-	-   .
2150	Gland, Solder Bushing, Main Bearing Oil Lines	AO-1000-	
2150	Gland, Solder Bushing, Indicator Oil Line	AO-1000-	
469R	Oil Indicator Pipe Coupling	AO-1000-	
	FUEL SYSTEM		
A1013	Cushion, Fuel Tank Front Support	AO-1000-	4
1014	Cushion, Fuel Tank Rear Support	AO-1000-	4
A270	Strap, Fuel Tank	AO-1000-	4
A335	Clamp, Fuel Filter Bowl	AO-1000-	
A454	Gasoline Strainer, Complete	AO-1000-	
A499	Filter, Fuel.	AO-1000-	
A517	Bail, Fuel Filter Bowl	AO-1000-	
A518	Nut with Washer, Fuel Filter Adjusting	AO-1000-	
A519	Screen, Fuel Filter	AO-1000-	
A623	Gasoline Line.	AO-1000-	
A624	Fuel Line	AO-1000-	
A1322	Tank, Fuel with Caps	AO-1000-	
A1324	Support, Fuel Tank, Front, with Cushion	AO-1000-	
A1325	Support, Fuel Tank, Rear, with Cushion.	AO-1000-	
B609	Three-Way Cock	AO-1000-	
C1079	Body, Fuel Filter with Valve	AO-1000	
C1080	Valve, Fuel Filter.	AO-1000-	
D709	Cap, Easy-On Filler	AO-1000- AO-1000-	
1777	Bowl, Fuel Filter Glass	AO-1000- AO-1000-	
1778	Gasket, Fuel Filter Cork.	AO-1000- AO-1000-	
2378	Body, Fuel Filter	AO-1000- AO-1000-	
392	Body, Solder Bushing, Fuel Line.	AO-1000- AO-1000-	
2122	Packing Washer	AO-1000- AO-1000-	
2149	Nut, Solder Bushing, on Gasoline Line	AO-1000- AO-1000-	
2149	Nut, Solder Bushing, on Fuel Line	AO-1000- AO-1000-	
2150	Gland, Solder Bushing, on Fuel Line	AO-1000- AO-1000-	
2150	Gland, Solder Bushing, on Gasoline Line.	AO-1000-	
	ноор		
1631	Bracket, Hood Clip, R. H.	AO-1000-	
1632	Bracket, Hood Clip, L. H.	AO-1000-	
	Hinge, Front Half, Cowl	AO-1000-	
.1684	CALLET D. D. D. C.	AO-1000-	
	Strip, Dash Reinforcing		
1714	Hood, Complete	AO-1000-	
.1684 .1714 .A1328 .A1340			

Part Number	NAME AND DESCRIPTION	Serial Number
1	COOLING SYSTEM	
51R	Tank, Radiator Bottom	AO-1000-
192	Strap, Radiator	AO-1000-
432	Gasket, Radiator Core, Top and Bottom	AO-1000-
433	Gasket, Cylinder Water Pipe Outlet	AO-1000-
434	Gasket, Radiator Water Inlet	AO-1000-
446	Hose, Upper Water Pipe	AO-1000-
448	Clamp, Lower Water Pipe Hose	AO-1000-
448	Clamp, Upper Water Pipe Hose	AO-1000-
931R	Elbow, Radiator Water Inlet	AO-1000-
932	Hose, Lower Water Pipe.	AO-1000-
933	Pipe, Radiator Bottom Outlet	AO-1000-
933	Pipe, Cylinder Head Inlet	AO-1000-
1627R	Tank, Radiator Top	AO-1000-
1628R	Side, Radiator, Right	AO-1000-
1629R	Side, Radiator, Left	AO-1000-
1634	Gasket, Retainer	AO-1000-
1635R	Town Com Dedictor Con	AO-1000-
	Lever, Cam, Radiator CapPin, Cam Lever Pivot, Radiator Cap	AO-1000- AO-1000-
1636		AO-1000- AO-1000-
1637	Stud, Filler Cap	AO-1000- AO-1000-
1638R	Clamp Dar, Radiator Filler Cap	AO-1000- AO-1000-
1712	Clamp, Heat Indicator	
A396	Core, Radiator	AO-1000-
A565	Pipe, Upper Water	AO-1000-
A1301	Radiator Cap, with Baffle and Gasket	AO-1000-
A1342	Heat Indicator	AO-1000-
112	Nut, Filler Cap Stud	AO-1000-
473	Gasket, Radiator Filler Cap	AO-1000-
	RADIATOR GUARD, CURTAIN, SHUTTER AND	
OAD	SHUTTER CONTROLS  Lever, Shutter Control	AO-1000-
80R	Roller, Radiator Curtain	AO-1000-1214
182	Clip, Radiator Curtain	AO-1000-1214
189	Washer, on Shutter Control Shaft	AO-1000-1214 AO-1000-
241	Washer, on Shutter Control Shalt	AO-1000- AO-1000-
586	Washer, on Shutter Control Shaft	AO-1000- AO-1000-
1225	Clip, Shutter Control Rod Spring, Radiator Shutter Control Lever	AO-1000- AO-1000-
1785	Spring, Radiator Shutter Control Lever	
1796	Shaft, Shutter Control	AO-1000-
1797	Rod, Shutter Control	AO-1000-
1853	Washer, on Bell Crank and Stud	AO-1000-
18 <b>54</b>	Rivet, Bell Crank to Operating Link	AO-1000-
1855	Rivet, Operating Bar to Shutter	AO-1000-
18 <b>56</b>	Spring, Shutter	AO-1000-
1857	Link Bell Crank Operating	AO-1000-
A325	Curtain, Radiator	AO-1000-1214
A1293	Guard. Radiator	AO-1000-1214
A1429	Guard. Radiator	AO-1215-
A1444	Shutter, Radiator	AO-1000-
A1521	Bell Crank, Bracket and Stud	AO-1000-
A1522	Rell Crank and Bushing	AO-1000-
A1523	Shutter Blade and Pivot Pin	AO-1000-
A1524	Operating Bar and Stud	AO-1000-
A1527	Frame and Bearing Bar	AO-1000-
A1528	Top Tie Bar and Bearing Bar	
A1526 423	Spring, Radiator Curtain Roller	AO-1000-1214
	End, Shutter Control Rod	AO-1000-
157	Spring, Radiator Curtain	AO-1000-1214
72R	Washer, Roller on Radiator Curtain	AO-1000-1214
29R	Washer, Control Lever Spring	AO-1000-1214 AO-1000-
29R	,	1000-
	FAN Washer, Fan Bearing Packing	AO-1000-
981		
	Retainer Fan Bearing Packing	
286	Retainer, Fan Bearing Packing	
.286 .369	Retainer, Fan Bearing Packing Snap Ring, Fan Shaft Rear End	AO-1000-
1281 1286 1369 1393	Retainer, Fan Bearing Packing Snap Ring, Fan Shaft Rear End Packing, Fan Bearing, Rear	AO-1000- AO-1000-
.286 .369 .393 .846	Retainer, Fan Bearing Packing Snap Ring, Fan Shaft Rear End Packing, Fan Bearing, Rear Spring, Fan Bearing Take-Up	AO-1000- AO-1000- AO-1000-
.286 .369 .393 .846 .927	Retainer, Fan Bearing Packing Snap Ring, Fan Shaft Rear End Packing, Fan Bearing, Rear Spring, Fan Bearing Take-Up Support, Fan Shaft	AO-1000- AO-1000- AO-1000- AO-1000-
286 369 393 .846	Retainer, Fan Bearing Packing Snap Ring, Fan Shaft Rear End Packing, Fan Bearing, Rear Spring, Fan Bearing Take-Up	AO-1000- AO-1000- AO-1000- AO-1000- AO-1000-

Part Number	NAME AND DESCRIPTION	Serial Number	Pla No
	FAN—Continued		l
1180R	Housing, Fan Shaft Rear Bearing	AO-1000-	E
1181	Gasket, Fan Shaft, Rear Bearing Housing (.015" Thick)	AO-1000-	6
11182	Gasket, Fan Shaft, Rear Bearing Housing (.006" Thick)	AO-1000-	6
1382	Washer, Fan Shaft Support (1-1/2" Outside Diameter, 17/32" Inside		- 1
	Diameter)	AO-1000-	6
A523	Fan Blades with Hub, Complete	AO-1000-	6
A818	Housing, Front Fan Bearing, with Support Tube	AO-1000-	
A1299	Shroud, Fan	AO-1000-	
B518	Felt Washer, Front Fan Bearing	AO-1000-	1.29
3293	Packing, Fan Shaft Support Tube	AO-1000-	
3296	Washer, Fan Shaft Bearing Packing Retainer	AO-1000- AO-1000-	
3298	Retainer, Fan Shaft Bearing Felt Washer  Key, Fan Drive Bevel Pinion	AO-1000-	
0403 01720	Lock Washer (Half) Fan Shaft	AO-1000- AO-1000-	
D7655	Cup, Front and Rear Bearing	AO-1000- AO-1000-	
D7656	Cone, Front and Rear Bearing.	AO-1000-	
D7657	Ball Assembly, Front and Rear Bearing.	AO-1000-	
450R	Pipe Plug in Fan Bearing Housing.	AO-1000-	
40016	Tipe I lug in Fan Dearing Housing.	110-1000	'
	PULLEY		
1370	Snap Ring, Belt Pulley Gear	AO-1000-	1 '
1371	Snap Ring, Belt Pulley Bearing	AO-1000-	'
1726	Bushing, Belt Pulley (Bronze)	AO-1000-	
1642	Gear, Belt Pulley	AO-1000-	
1646	Washer, Belt Pulley Bearing	AO-1000-	
1647	Retainer, Belt Pulley Bearing	AO-1000-	
1648	Drive Screw (3 used)Belt Pulley, A1640R, with Sleeve, Gear and Bushing	AO-1000-	
A1315	Belt Pulley, A1640R, with Sleeve, Gear and Busning	AO-1000- AO-1000-	
0403	Key, Belt PulleyOuter Race and Roller, Complete, Belt Pulley	AO-1000- AO-1000-	
D7487 D7587	Inner Race, Pulley Bearing	AO-1000- AO-1000-	- 1
D1001 -	Inner Race, I they bearing	110-1000	
	CLUTCH PARTS	10.1000	١.
11197	Bushing, Clutch Lever Pivot	AO-1000-	
1606	Shroud, Clutch	AO-1000- AO-1000-	
11641R 11643	Sleeve, Clutch Operating Drive Pin, Clutch Cone	AO-1000-	
1644	Cam, Clutch Operating	AO-1000-	
1645	Bolt, Clutch Operating.	AO-1000-	- 1
1649R	Disk, Clutch Adjusting	AO-1000-	
1650	Washer, Clutch Driving Disk	AO-1000-	- 1
1651	Spring, Clutch Release	AO-1000-	
1652	Cover, Clutch Dust.	AO-1000-	1
1661R	Disk, Clutch Driving	AO-1000-	
1680R	Bracket, Clutch Lever	AO-1000-	ı
1682	Spring Link, Clutch Lever	AO-1000-	
3738	Bolt Pin, Clutch Operating	AO-1000-	- 1
3739	Link Pin, Clutch Operating	AO-1000-	1
3741	Cam Washer, Clutch Operating	AO-1000-	- 1
614	Facing, Clutch	AO-1000-	
	CLUTCH FORK BEARING AND PULLEY BRAKE		
.78R	Fork, Clutch	AO-1000-	1
82R	Collar, Clutch	AO-1000-	1
602	Snap Ring, Clutch Fork Shaft	AO-1000-	
1653	Shaft, Clutch Fork	AO-1000-	
1654R	Bearing, Clutch Fork Shaft	AO-1000-	
1655	Bearing Cover, Clutch Fork Shaft	AO-1000	
1656	Gasket, Clutch Fork Shaft Bearing	AO-1000-	- 1
1657	Spring, Clutch Fork	AO-1000-	-
A1318	Brake, A1658R, Pulley, with Lining	AO-1000-	
732	Welch Plug in Clutch Fork Bearing	AO-1000-	
0178	Pivot, Clutch Fork	AO-1000-	
D1086	Set Screw, Pulley Brake Adjusting	AO-1000-	ł
01932	Lining, Pulley Brake	AO-1000-	

Part Number	NAME AND DESCRIPTION	Serial Number	Pla No
	GEAR SHIFT		
147	Key Washer, Gear Shift Lever	AO-1000-	7
596	Yoke, Gear Shifter	AO-1000-	1 7
597	Spring, Gear Shifter Pawl	AO-1000-	1 7
598	Pawl, Gear Shifter	AO-1000-	1 7
913	Interlock, Gear Shift	AO-1000-	7
916	Lever, Géar Shift	AO-1000-	7
917	Arm, Gear Shifter	AO-1000-	7
<b>.91</b> 8	Shaft, Shifter	AO-1000-	7
.1416	Shaft, Shifter (Underdrive)	AO-1000-	3
A553	Gear Shifter, Low and Reverse, A910R, with Yoke	AO-1000-	1 3
A588	Gear Shifter, Second Speed, A1015R, with Yoke	AO-1000-	
A1123	Gear Shifter, Second Speed, A1417R, with Yoke (Underdrive)	AO-1000-	
0678	Screw, Gear Shift Adjusting	AO-1000-	7
	SLIDING GEAR SHAFT		
94	Pinion, First Speed Sliding	AO-1000-	8
365	Snap Ring, Sliding Gear Shaft, L. H., Bearing Outer Race	AO-1000-	8
378	Snap Ring, Sliding Gear Shaft, L. H., Bearing Inner Race	AO-1000-	8
.540	Shaft, Sliding Gear Gasket, Sliding Gear Shaft and Countershaft, L. H., Bearing Cover	AO-1000-	8
549	Gasket, Sliding Gear Shaft and Countershaft, L. H., Bearing Cover	AO-1000-	8
550	Cover, Sliding Gear Shaft, Left Bearing	AO-1000-	
600	Pinion, Sliding Gear Shaft Drive (20 Teeth)	AO-1000-	
.837	Pinion, Drive, Sliding Gear Shaft (17 Teeth) (Overdrive)	AO-1000-	
.906	Pinion, Second Speed Sliding (23 Teeth)	AO-1000-	
1405	Pinion, Sliding Gear Shaft Drive (20 and 26 Teeth) (Underdrive)	AO-1000-	
1406	Pinion, High Speed Sliding (Underdrive)  Bearing, Sliding Gear Shaft, L. H.	AO-1000- AO-1000-	
D7665 D7673	Bearing, Sliding Gear Shaft, R. H.	AO-1000- AO-1000-	
D1019	Bearing, Shuing Gear Shart, Iv. II.	AO-1000-	'
	OVERDRIVE GEAR SHIFT		
.115R	Lever, Overdrive Shifter	AO-1000-	
.147	Key Washer, Overdrive Shifter	AO-1000-	
596	Yoke, Overdrive Shifter	AO-1000-	
.599	Pin, Reverse Lockout	AO-1000-	
1418	Yoke, Underdrive Shifter Shifter, Overdrive, A911R, with Yoke and Lockout Pin	AO-1000-	
A793 A1124	Shifter, Underdrive, A911R, with Yoke	AO-1000- AO-1000-	
A1124 A1291	Handle, Overdrive Shifter with Shaft	AO-1000- AO-1000-	
	· · · · · · · · · · · · · · · · · · ·	120 2000	
COD	OVERDRIVE GEAR AND SHAFT AND FIRST REDUCTION GEAR	AO 1000	
.69R .119	Cover, Overdrive, R. H. Bearing	AO-1000- AO-1000-	
120	Dowel Pin, First Reduction Gear Cover	AO-1000- AO-1000-	
159	Spacer, First Reduction Gear	AO-1000-	
438	Gasket, Overdrive, R. H. Bearing Cover	AO-1000-	
<b>54</b> 7	Gasket, Overdrive Gear and Shaft, L. H. Bearing Cover	AO-1000-	
548R	Cover, Overdrive Gear and Shaft, L. H. Bearing	AO-1000-	
557	Gasket, First Reduction Gear Cover	AO-1000-	
1401	Snap Ring, First Reduction Gear Cover (Underdrive)	AO-1000-	
1402	Snan Ring Overdrive Gear and Shaft, L. H. Bearing (Underdrive)	AO-1000-	
1403	Spacer, First Reduction Gear (Underdrive)	AO-1000-	
A797	Gear, and Shaft, with R. H. Bearing Cover (Overdrive)	AO-1000-	
A798	Gear, Drive, Sliding Gear Shaft with R. H. Bearing Cover (28 Outside)		
	Teeth, 17 Inside Teeth) (Overdrive)	AO-1000-	
A1272	First Reduction Gear with Spider, Riveted	AO-1000-	
A1274	Cover, with Dust Shroud, First Reduction Gear	AO-1000-1548	
A1553	Gear, Sliding Gear Shaft Drive (Underdrive) (with Nut)	AO-1000-	
A1683	Cover, with Dust Shroud, First Reduction Gear	AO-1549-	1
535 57640	Nut, Overdrive Gear and Shaft EndBearing, Overdrive Gear and Shaft, L. H. End (Underdrive)	AO-1000- AO-1000-	
D7649 D7664	Bearing, Overdrive Gear and Shaft, R. H. End (Underdrive)	AO-1000- AO-1000-	-
D7664 D7672	Bearing, Overdrive Gear and Shaft, R. H. End	AO-1000- AO-1000-	
3083	Stud, First Reduction Gear Cover to Transmission Case	AO-1000-	
111	OVERDRIVE IDLER GEAR Gear, Countershaft Idler (17 and 25 Teeth)	AO-1000-	
.114 .166	Washer, Bearing Locating	AO-1000- AO-1000-	
. I U U		AO-1000- AO-1000-	
539	Spacer, Overdrive Idler Gear	A ( )= 1 ()( ))	

Part Number	NAME AND DESCRIPTION	Serial Number	Plate No.
	OVERDRIVE IDLER GEAR—Continued		
A812	Spacer, Idler Gear Locating	AO-1000-	9
A836	Gear. Idler. Countershaft (17 and 28 Teeth) (Overdrive)	AO-1000-	9
1154	Washer Idler Gear Thrust	AO-1000-	9
1408	Gear, Overdrive Idler (19 and 25 Teeth) (Underdrive)	AO-1000-	9
1409	Spacer, Overdrive Idler Gear Bearing (Underdrive)	AO-1000-	9
.1410	Washer, Idler Gear Thrust (Underdrive)	AO-1000-	9
D7501	Roller Assembly, Overdrive Idler, R. H.	AO-1000-	9
D7539	Roller Assembly, Overdrive Idler, L. H.	AO-1000-	9 9
D7551	Inner Race, Overdrive Idler, R. H.	AO-1000- AO-1000-	9
D7559 D7904	Inner Race, Overdrive Idler, L. H	AO-1000-	9
	COUNTERSHAFT		
124	Stud. Countershaft, R. H. Bearing	AO-1000-	9
581	Pinion Differential Driving (17 Teeth)	AO-1000-	9
582	Gear, First Speed, Countershaft (27 Teeth)	AO-1000-	9
1583	Spacer, Countershaft Gear	AO-1000-	9
<b>19</b> 07	Gear, Second Speed, Countershaft (22 Teeth)	AO-1000-	9
.1153	Countershaft	AO-1000-	9
1156	Gasket, Countershaft, R. H. Bearing Housing (Thin)	AO-1000-	9
1157	Gasket, Countershaft, R. H. Bearing Housing (Thick)	AO-1000- AO-1000-	9
1158	Shim, Countershaft, R. H. Bearing Housing (Steel, Thin)	AO-1000- AO-1000-	9
1159	Shim, Countershaft, R. H. Bearing Housing (Steel, Thick)	AO-1000- AO-1000-	9
1160	Snap Ring, Countershaft, L. H. Bearing	AO-1000- AO-1000-	9
1411	Pinion, Differential Driving (17 Teeth) (Underdrive) Washer, Countershaft, L. H. Bearing Retaining (Underdrive)	AO-1000-	ŏ
1522	Housing, A1155R Countershaft, R. H. Bearing, with Cup.	AO-1000	l ğ
A806 A1122	Housing, A1133R Countershaft, R. H. Bearing, with Cup (Underdrive)	AO-1000-	9
A1122 A1234	Countershaft, with Dowel Pin (Underdrive)	AO-1000-	9
E2072	Dowel Pin, Countershaft (Underdrive)	AO-1000-	9
D7367	Cone, Countershaft, R. H. Bearing	AO-1000-	9
D7379	Cone, Countershaft, L. H. Bearing	AO-1000-	9
D7405	Cup, Countershaft, R. H. Bearing	AO-1000-	9
D7411	Cup. Countershaft, L. H. Bearing	AO-1000-	9
D7552	Inner Race, Countershaft, R. H. Bearing	AO-1000-	9
214R	Nut, Countershaft (Underdrive)	AO-1000-	9
	DIFFERENTIAL	AO-1000-	9
A11R	Quill, Differential Bearing	AO-1000- AO-1000-	9
1150	Shaft, Differential Bevel Pinion Pinion, Differential Bevel	AO-1000-	) ğ
1169	Washer, Differential Thrust	AO-1000-	9
A202 A263	Cover, Differential Shaft, R. H. Bearing	AO-1000-	9
1203 1363	Snap Ring, Differential Shaft, R. H. Bearing	AO-1000-	) ğ
1406	Shim, Differential Quill, (Vellumoid, Thin)	AO-1000-	9
A486	Pinion, Differential Bevel Gear and Spur	AO-1000-	9
A610	Shim, Differential Bearing Quill (Steel, Thick)	AO-1000-	9
1611	Shim Differential Bearing Quill (Steel, Thin).	AO-1000-	9
A612	Shim, Differential Bearing Quill (Vellumoid, Thick).	AO-1000-	9
AA331	Differential Gear with Shaft	AO-1000-	9
AA345	Differential, Complete	AO-1000-	· · ·
D7275	Cup, Differential Bearing	AO-1000-	9
D7361	Cone, Differential Bearing	AO-1000-	9
	FINAL DRIVE	AO-1000-	10
45R	Spacer, Rear Axle Bearing	AO-1000- AO-1000-	10
A76R	Nut, Rear Axle Shaft	AO-1000-	10
A411	Gasket, Rear Axle Housing to Case	AO-1000- AO-1000-	10
A412 A829	Washer, Rear Axle Oil Seal	AO-1000-	10
A 1281	Retainer, Rear Axle Felt	AO-1000-	10
A1281 A1389	Gear, Final Drive	AO-1000-	10
11389 11686R	Cover, Rear Axle Housing	AO-1000-	10
AA520	Oil Seal. Rear Axle Inner Bearing.	AO-1000-	10
AA665	Folt Washer Rear Ayle	AO-1000-	10
	Housing, A1600R, with Bearing Cups and Oil Seal, Rear Axle	AO-1000-	10
AA1266	Housing, Albook, with bearing Cups and On Seal, iteal Axie		
AA1266 AA1270	Shaft, Rear Axle, R. H	AO-1000- AO-1000-	10 10

Part Number	NAME AND DESCRIPTION	Serial Number	Plate No.
	FINAL DRIVE—Continued		
C1533	Dowel Pin, Rear Axle Housing to Transmission Case	AO-1000-	10
D625	Pipe Plug, Rear Axle Housing Drain	AO-1000-	10
E2244	Pipe Plug, Rear Axle Housing Oil Filler	AO-1000-	10
JD7245	Cone with Rollers, Rear Axle Bearing.	AO-1000- AO-1000-	10
JD7296		AO-1000-	10
JD7759	Cup, Rear Axle Bearing Oil Fitting, Alemite Hydraulic, No. 1610	AO-1000- AO-1000-	10
JD 1109		AO-1000-	10
AA917	REAR WHEELS Rim, Demountable, for A1272R and B694R Cast Wheels and 11.25x24"		
AAJII	or 12.75x24" Low Pressure Rubber Tires	AO-1000-	12
AA933	Drive Wheel, Cast. A1272R, with Demountable Rim, for 11.25x24" or		10
AA1087	12.75x24" Low Pressure Rubber Tires	AO-1000-	12
A T) 000	12.75x24" Low Pressure Rubber Tires	AO-1000-	12
AB823	Drive Wheel, Cast, B694R, with Studs and Nuts, for 12.75x24" Low Pressure Rubber Tires	AO-1000-	12
AB834	Drive Wheel, Cast, B694R, with Demountable Rim, for 12.75x24" Low	AO 1000	10
C1716	Pressure Rubber Tires	AO-1000-	12
C1716	Bolt, Rear Wheel	AO-1000-	12
D409 D2526R	Stud, Rim Clamp to Drive Wheel, 3/4"x3-1/2"	AO-1000- AO-1000-	12
JD1217	Drive Wheel, 42-3/4"x10" Flat Tire.	AO-1000- AO-1000-	11
3171211	The state of the state of the state of the state of the state of the state of the state of the state of the state of the state of the state of the state of the state of the state of the state of the state of the state of the state of the state of the state of the state of the state of the state of the state of the state of the state of the state of the state of the state of the state of the state of the state of the state of the state of the state of the state of the state of the state of the state of the state of the state of the state of the state of the state of the state of the state of the state of the state of the state of the state of the state of the state of the state of the state of the state of the state of the state of the state of the state of the state of the state of the state of the state of the state of the state of the state of the state of the state of the state of the state of the state of the state of the state of the state of the state of the state of the state of the state of the state of the state of the state of the state of the state of the state of the state of the state of the state of the state of the state of the state of the state of the state of the state of the state of the state of the state of the state of the state of the state of the state of the state of the state of the state of the state of the state of the state of the state of the state of the state of the state of the state of the state of the state of the state of the state of the state of the state of the state of the state of the state of the state of the state of the state of the state of the state of the state of the state of the state of the state of the state of the state of the state of the state of the state of the state of the state of the state of the state of the state of the state of the state of the state of the state of the state of the state of the state of the state of the state of the state of the state of the state of the state of the state of the state of the state of the state of the state of the s	110-1000	1 **
11000	REAR WHEEL EQUIPMENT	4.0.1000	10
A1062	Support, Drive Wheel to Road Band Support	AO-1000- AO-1000-	12
A1298	Lug, Spud	AO-1000- AO-1000-	111
AC649 AC918	Lug, Cast, Cone	AO-1000- AO-1000-	12
C368R	Lug, Cast, R. H.	AO-1000- AO-1000-	111
C369R	Lug, Cast, L. H	AO-1000-	111
C744	Washer, Drive Wheel to Road Band Support Bolt	AO-1000-	12
C1027	Extension Rim, Drive Wheel, 6"	AO-1000-	111
C1021	Clip, Drive Wheel Extension Rim.	AO-1000-	111
C1030 C1294	Grouser, Meadow (Channel), R. H.	AO-1000-	111
C1295	Grouser, Meadow (Channel), L. H.	AO-1000-	lii
C1517	Bolt, Sand Lug	AO-1000-	11
C1646R	Lug, Button	AO-1000-	11
C2147	Support for AC918 Road Band	AO-1000-	12
C2199R	Sand Lug.	AO-1000-	11
D233	Lug, Spade, 4" High	AO-1000-	11
D411	Bolt, Spade Lug	AO-1000-	11
D411	Bolt, Road Band Support to Drive Wheel	AO-1000-	11
D411	Bolt, Road Band Support to Road Band	AO-1000-	11
D530	Grouser (2-1/4"x2-1/4"x5/16"x22"), R. H. Grouser (2-1/4"x2-1/4"x5/16"x22"), L. H. Grouser (2-1/4"x2-1/4"x5/16"x16"), R. H. Grouser (2-1/4"x2-1/4"x5/16"x16"), L. H.	AO-1000-	11
D531	Grouser (2-1/4"x2-1/4"x5/16"x22"), L. H	AO-1000-	11
D574	Grouser (2-1/4"x2-1/4"x5/16"x16"), R. H	AO-1000-	11
D575	Grouser (2-1/4"x2-1/4"x5/16"x16"), L. H	AO-1000-	11
D576	Grouser (4"x3"x3/8"x16"), R. H	AO-1000-	111
D577	Grouser (4"x3"x3/8"x16"), L. H	AO-1000-	11
D578	Grouser (4"x3"x3/8"x22"), R. H	AO-1000-	11
D579	Grouser (4"x3"x3/8"x22"), L. H	AO-1000-	11
D938	Washer, Spade Lug—Sand Lugs	AO-1000- AO-1000-	11
D938	Washer, Support to Support Bolts		11
D1078	Lug, Spade (5" High)	AO-1000- AO-1000-	111
D1283	Lug, Spade, A-Shape (5" High)	AO-1000- AO-1000-	111
D2121	Lug, Spade, Heavy Duty (5" High)	AO-1000- AO-1000-	11
D2447 D2629	Lug, Spade, Heavy Duty (4" High)	770-1000-	11
2000	Diameter)	AO-1000-	11
1706R	Washer, Button Lug	AO-1000-	11
	DIFFERENTIAL BRAKES		
A134	Pin, Brake Adjusting.	AO-1000-	13
A149	Roller, Brake Shoe	AO-1000-	13
A151	Screw, Brake Adjusting	AO-1000-	13
A152	Shaft, Brake Lever	AO-1000-	13
A321	Cam, Brake	AO-1000-	13
	D. D. 1 (d) D. 11	AO-1000-	13
A345	Pin. Brake Snoe Roller	770-1000-	( 10
A345 A348	Pin, Brake Shoe Roller	AO-1000-	13

Part Number	NAME AND DESCRIPTION	Serial Number	Pla No
	DIFFERENTIAL BRAKES—Continued		
A441	Lining, Brake Shoe	AO-1000-	13
A510 A1162	Guard, Brake Shaft Dust (Outer)	AO-1000-	13
1163	Pinion, Brake Shaft. Bushing, Brake Shaft (Outer).	AO-1000- AO-1000-	13
1168	Washer, Brake Shaft Pinion	AO-1000- AO-1000-	13
A1169	Bushing, Brake Shaft (Inner)	AO-1000-	13
11610R	Pedal, Brake, Right	AO-1000-	18
A1611R AA314	Pedal, Brake, Left	AO-1000-	18
A807	Brake Shoe with Lining Brake Drum with Shaft, Right	AO-1000- AO-1000-	18   18
A811	Oil Cup, Outer Brake Shaft Bearing	AO-1000-	18
AA1277	Brake Housing, A1608R, R. H., with Bushing and Oiler	AO-1000-	18
AA1278 AA1281	Brake Housing, A1609R, L. H., with Bushing and Oiler.	AO-1000-	18
3639R	Brake Drum with Shaft, Left Latch, Brake	AO-1000- AO-1000-	18 18
C485	Clip. Brake Lever Spring	AO-1000- AO-1000-	18
C1224	Spring, Brake Pedal	AO-1000-	18
D136	Washer, Brake Shaft	AO-1000-	13
	FRONT AXLE AND FRONT END SUPPORT		
A955	Pin, Front Axle Pivot	AO-1000-	13
1674R	Front Axle	AO-1000-	13
11678R 1A1285	Support, Front End.	AO-1000-	18
D1381	Radius Rod, with Pivot Knuckle, Front Wheel, with Bushings, Studs and Dust Excluders	AO-1000- AO-1000-	13
3817	Pin, Front Axle Pivot Pin to Front End Support	AO-1000- AO-1000-	18
2486	Bushing, Radius Rod Pivot	AO-1000-	18
)843 )844	Stud, Radius Rod Pivot.	AO-1000-	13
01250	Washer, Radius Rod Pivot. Washer, Spindle Pin.	AO-1000- AO-1000-	18 18
01881	Dust Cap, Knuckle	AO-1000- AO-1000-	13
D1888	Bushing, Front Wheel Knuckle (4 used)	AO-1000-	13
D1898 ID7759	Stud, Steering Arm (4 used).	AO-1000-	13
D7760	Alemite Zerk Fitting, Front Axle, 1/8", No. 1610	AO-1000- AO-1000-	13
	FRONT WHEELS AND FRONT WHEEL EQUIPMENT	110 1000	
A1556	Gasket, Front Wheel Hub Cap (Disk Wheel)	AO-1389-	14
1828 A663	Hook Bolt, for Front Wheel Weight.	AO-1000-	14
A1395	Felt Washer, Front Wheel. Hub, Front Wheel (Disk Type)	AO-1000- AO-1389-	14
A1407	Hub Cap, with Alemite Fitting (Disk Wheel)	AO-1389-	14
C119	Hub Cap with Oil Fitting Front Wheel, with Bearing Cups and Hub Cap, for 6.00x16" Low Pressure	AO-1000-	14
C1062	Front Wheei, with Bearing Cups and Hub Cap, for 6.00x16" Low Pressure		١.,
D452	Rubber Tires	AO-1000- AO-1000-	14
D900	Front Wheel, with Hub Cap and Bearing Cups	AO-1000- AO-1000-	14
677	L Gasket, Front Wheel Hub Can	AO-1000-	14
582	Rim, Front Wheel Extension (5" Wide)	AO-1000-	14
)583 )584R	Clamp, Front Wheel Extension Rim to Wheel Washer, Front Wheel Extension Rim Clamp	AO-1000-	14
635	Felt Retainer, Front Wheel	AO-1000- AO-1000-	14
827	Washer, on Hook Bolt	AO-1000-	14
$0849 \\ 01050$	Washer, on Hook Bolt.  Band, Front Wheel Guide (Half) (4") (2 used per Wheel)	AO-1000-	14
	Band, Front Wheel Guide (Half) (3-1/2" High) (2 used per Wheel)	AO-1000-	14
	Clamp, Front Wheel Weight	AO-1000- AO-1000-	14
1524	Polt Front Wheel High Did Man	AO-1000- AO-1389-	14
01524 01551 D15	Bott, Front wheel Hub, Disk Type		14
01524 01551 D15 D1232	Bolt, Front Wheel Hub, Disk Type. Front Wheel Disk and Rim, for 6.00x16" Low Pressure Rubber Tires	AO-1389-	
01524 01551 D15 D1232 D7216	Cone. with Rollers. Front Wheel Outside Bearing	AO-1389- AO-1000-	14
01524 01551 D15 D1232 D7216 D7224	Cone, with Rollers, Front Wheel, Outside Bearing  Cone, with Rollers, Front Wheel, Inside Bearing  Cup. Front Wheel. Outside Bearing	AO-1389- AO-1000- AO-1000-	14 14
01524 01551 D15 D1282 D7216 D7224 D7266 D7270	Cone, with Rollers, Front Wheel, Outside Bearing Cone, with Rollers, Front Wheel, Inside Bearing Cup, Front Wheel, Outside Bearing Cup, Front Wheel, Inside Bearing	AO-1389- AO-1000- AO-1000- AO-1000-	14 14 14
01524 01551 D15 D1232 D7216 D7224 D7266	Cone, with Rollers, Front Wheel, Outside Bearing Cone, with Rollers, Front Wheel, Inside Bearing Cup, Front Wheel, Outside Bearing Cup, Front Wheel, Inside Bearing	AO-1389- AO-1000- AO-1000-	14 14 14 14 14

Part Number	NAME AND DESCRIPTION	Serial Number	Plate No.
	STEERING PARTS		
A934	Tube, Vertical Steering Shaft	AO-1000-	15
A936	Rushing Steering Gear Shaft, Lower	AO-1000-	15
A940	Arm Steering Gear	AO-1000-	15
A946R	Bracket, Steering Shaft Bearing	AO-1000-1214	3
A1676	Tie Rod	AO-1000-	15
<b>A</b> 1677	Steering Arm, R. H.	AO-1000-	15
A1730R	Housing, Steering Worm	AO-1000-	15 15
A1731	Gasket, Steering Worm Housing, Thin	AO-1000- AO-1000-	15
$\mathbf{A}1732$	Gasket, Steering Worm Housing, Thick	AO-1000- AO-1000-	15
A1733R	Housing, Steering Gear	AO-1000- AO-1000-	15
A1734	Gear, Steering Worm	AO-1000- AO-1000-	3
A1736	Support, Steering Shaft, Rear. Bracket, Steering Shaft Bearing.	AO-1215-	3
A1795R	Steering Wheel	AO-1000-	15
AA380 AA567	Steering Shaft with Steering Worm	AO-1000-	15
AA971	Drag Link, Complete	AO-1000-	15
AA1605	Shaft, Steering Gear Vertical	AO-1000-	15
AB214	Bearing, B36R, with Bushing, Steering Shaft, Upper	AO-1000-	3
B37	Bearing, Steering Shaft, Upper	AO-1000-	3
C838	Ball Stud Bearings, Drag Link and Tie Rod	AO-1000-	15
C840	Screw Plug Drag Link and Tie Rod	AO-1000-	15
C977	Adjusting Screw, Steering Gear Shaft	AO-1000-	15
C1109	End Tie Rod	AO-1000-	15
C1220	Dowel Pin. Steering Housing	AO-1000-	15
D156	Taper Bolt, Steering Knuckle Pivot Pin	AO-1000-	13
D342	Key, Steering Wheel	AO-1000-	15
D1674R	Steering Arm. I. H.	AO-1000-	15
D1701	Spindle Pin	AO-1000-	13
$\mathrm{D}1766\mathrm{R}$	Adjusting Nut, Steering Worm	AO-1000- AO-1000-	15
D1768	Washer, Oil Seal and Steering Worm Adjusting Nut.	AO-1000- AO-1000-	15
D1771	Nut, Steering Wheel to Shaft	AO-1000- AO-1000-	13
D1898	Stud, Steering Arm (4 used)	AO-1000- AO-1000-	15
JD7205	Cone with Rollers, Steering Worm	AO-1000- AO-1000-	15
JD7253	Cup, Steering Worm Bearing	AO-1000-	10
m JD7759	Alente Zerk Fitting, No. 1610, Steering Worm Housing and Vertical	AO-1000-	15
TDaaro	Shaft, Lower Bushing. Alemite Zerk Fitting, No. 1610, in Drag Link and Tie Rod.	AO-1000	15
JD7759 <b>294</b> R	Stud, Steering Housing to Case, 1/2"x1-11/16"	AO-1000-	15
	DRAWBAR		
A334	Nut, Drawbar Clevis (Special)	AO-1000-	15
A507		AO-1000-	15
A850R	Roller, Drawbar	AO-1000-	15
A1739	Clevis Drawhar	AO-1000-	15
A1740	Pin, Drawbar Indexing	AO-1000-	15
A1741	End, Drawbar	AO-1000-	15
A1746	Brace, Drawbar Support	AO-1000-	15
AA1353	Drawbar, Complete	AO-1000- AO-1000-	15
AA1355	Support, Drawbar, with Brake Lever Pivot	AO-1000- AO-1000-	15
B111	Washer, on Drawbar to Front Support Bolt	AO-1000-	10
	SEAT	AO-1000	15
A333	Nut, Seat Spring Bolt, Special	AO-1000- AO-1000-	15 15
A618	Spring, Seat	AO-1000- AO-1000-	15
A619	Bolt, Seat Spring (9" Long)	AO-1000- AO-1000-	15
A1687	Channel, Seat Support	AO-1000-	15
AD1606	Seat	AO-1000-	15
B845	Stop Strap, Seat Channel Strap, Seat Spring Bolt Strap, Seat Spring Bolt Strap, Seat Spring Bolt Strap Strap Strap Strap Strap Strap Strap Strap Strap Strap Strap Strap Strap Strap Strap Strap Strap Strap Strap Strap Strap Strap Strap Strap Strap Strap Strap Strap Strap Strap Strap Strap Strap Strap Strap Strap Strap Strap Strap Strap Strap Strap Strap Strap Strap Strap Strap Strap Strap Strap Strap Strap Strap Strap Strap Strap Strap Strap Strap Strap Strap Strap Strap Strap Strap Strap Strap Strap Strap Strap Strap Strap Strap Strap Strap Strap Strap Strap Strap Strap Strap Strap Strap Strap Strap Strap Strap Strap Strap Strap Strap Strap Strap Strap Strap Strap Strap Strap Strap Strap Strap Strap Strap Strap Strap Strap Strap Strap Strap Strap Strap Strap Strap Strap Strap Strap Strap Strap Strap Strap Strap Strap Strap Strap Strap Strap Strap Strap Strap Strap Strap Strap Strap Strap Strap Strap Strap Strap Strap Strap Strap Strap Strap Strap Strap Strap Strap Strap Strap Strap Strap Strap Strap Strap Strap Strap Strap Strap Strap Strap Strap Strap Strap Strap Strap Strap Strap Strap Strap Strap Strap Strap Strap Strap Strap Strap Strap Strap Strap Strap Strap Strap Strap Strap Strap Strap Strap Strap Strap Strap Strap Strap Strap Strap Strap Strap Strap Strap Strap Strap Strap Strap Strap Strap Strap Strap Strap Strap Strap Strap Strap Strap Strap Strap Strap Strap Strap Strap Strap Strap Strap Strap Strap Strap Strap Strap Strap Strap Strap Strap Strap Strap Strap Strap Strap Strap Strap Strap Strap Strap Strap Strap Strap Strap Strap Strap Strap Strap Strap Strap Strap Strap Strap Strap Strap Strap Strap Strap Strap Strap Strap Strap Strap Strap Strap Strap Strap Strap Strap Strap Strap Strap Strap Strap Strap Strap Strap Strap Strap Strap Strap Strap Strap Strap Strap Strap Strap Strap Strap Strap Strap Strap Strap Strap Strap Strap Strap Strap Strap Strap Strap Strap Strap Strap Strap Strap Strap Strap Strap Strap Strap Strap Strap Strap Strap Strap Strap Strap Strap Strap Strap Strap Strap Strap Strap	AO-1000-	15
B847	Pin, Channel Seat Support	AO-1000 AO-1000	15
C1980	Washer, Seat Spring	AO-1000 AO-1000	15
C1982R C1985	Spacer, Seat Clamp	AO-1000-	15
D1797	Nut, Seat Clamp	AO-1000-	15
DIII			
A1000	PLATFORM Support Dietform P. H.	AO-1000-	16
A1689	Support, Platform, R. H	AO-1000- AO-1000-	16
A1690	Support, Platform, L. H		16
A 1601	- 1 NAVION ANDERE PERMET	,	1
A1691 AA1330	Platform with Support and Cross Angle	AO-1000-	16

Part Number	NAME AND DESCRIPTION	Serial Number	Plate No.
A 1 000	COWL AND FENDERS		
A1692	Dust Shield, R. H.	AO-1000-	17
A1693	Dust Shield, L. H.	AO-1000-	17
A1694 A1695	Dust Shield Extension, R. H.	AO-1000-	17
A1095 A1711	Dust Shield Extension, L. H.	AO-1000-	17
A1723	Nut, Wing, for Cowl Fastener	AO-1000-	16
A1724	Cushion, Cowl	AO-1000-	1.:2.
A1726	Pin, Cowl Hinge Fastener, Cowl	AO-1000-	16
A1728	Hinge, Cowl, Rear Half	AO-1000- AO-1000-	16 16
A1874	Bracket, Citrus Fender	AO-1000- AO-1000-	1
A1879	Brace, Citrus Fender, R. H.	AO-1000- AO-1000-	
A1887	Brace, Citrus Fender, L. H.	AO-1000-	::::
A1953	Spacer, Citrus Fender Rear Bracket	AO-1000-	::::
AA1331	Fender, with Brace, R. H	AO-1000-	17
AA1332	Fender, with Brace, L. H	AO-1000-	17
AA1337	Brace, Fender, R. H. Front, with Strut	AO-1000-	17
AA1338	Brace, Fender, L. H. Front, with Strut	AO-1000-	17
AA1343	Guard and Front Support, Pulley	AO-1000	17
AA1344	Guard and Front Support, Flywheel	AO-1000-	17
AA1345	Cowl, Complete	AO-1000-	16
AA1346	Channel with Hinge Half, Cowl	AO-1000-	16
AA1347	Cowl Angle with Fastener	AO-1000-	16
AA1366 AA1564	Lock, Citrus Fender Flywheel Guard.	AO-1000-	
AA1565	Citrus Fender, R. H., with Pulley Guard	AO-1000-	
AA1569	Citrus Fender, L. H., with Flywheel Guard	AO-1000-	
AA1570	Bottom Brace with End, Citrus Fender, R. H. Bottom Brace with End, Citrus Fender, L. H.	AO-1000-	
D2379	Wing Nut, on Citrus Fender, Pulley Guard to Front Support Bolts.	AO-1000-	
K3151	Washer, on L. H. Dust Shield to Tool Box Bolt	AO-1000- AO-1000-	17
K3151	Washer, L. Fender Side Sheet to Front Brace R. Dust Shield Bolts	AO-1000- AO-1000-	17
K3151	Washer, R. Fender Side Sheet to Front Brace and Support Bolts	AO-1000- AO-1000-	17
K3151	Washer, R. Fender Side Sheet to Platform Support Bolts	AO-1000- AO-1000-	17
K3151	Washer, L. Fender Side Sheet to Platform Support Bolts	AO-1000-	17
K3151	Washer, on Citrus Fender Pulley Guard to Front Support Bolts	AO-1000-	17
27R	Washer, Fender Side to Platform Support Bolt, R. H. and L. H.	AO-1000-	16
27R	Washer, Fender Crown to Platform Cross Angle Bolt, R. H. and L. H.	AO-1000-	16
629R	Washer, on Cowl Fastening Screw	AO-1000-	16
<b>A</b> 470	Clamp, Spark Plug Cable	1000	10
A471	Clip, Spark Plug Cable	AO-1000-	18
A500	Gasket, Magneto to Governor Case.	AO-1000- AO-1000-	18 18
<b>AA4</b> 78	Cable, Spark Plug, Complete, L. H.	AO-1000- AO-1000-1524	18
AA858	Cable, Spark Plug, Complete, R. H.	AO-1000-1524 AO-1000-1524	18
AA1084	Insulator, Spark Plug, Porcelain (for AC600 No. 2 Plug Only)	AO-1000-1524 AO-1000-	18
AA1677	Cable, Spark Plug, R. H.	AO-1525-	18
AA1678	Cable, Spark Plug, L. H	AO-1525-	18
AB336	Conduit, Spark Plug Cable	AO-1000-	18
AB706	Magneto	AO-1000-1524	18
AC600	Spark Plug	AO-1000-	18
AD1400	Magneto	AO-1525-	18
B281		AO-1000	3
B465R	Clamp, Spark Plug Cable Conduit	AO-1000-	18
C1300 D465	Nipple, Spark Plug Cable, Rubber	AO-1000-1524	18
D466 D2808	Gasket, Spark Plug	AO-1000-	18
629R	Gauge, Magneto Contact Point	AO-1525-	18
)2310	Washer, Magneto to Governor Case	AO-1000-	18
AD1510	MAGNETO PARTS (FOR AD1400 MAGNETO) Center Brush	A O 1595	10
AD1523	Distributor Block, Complete.	AO-1525-	19
AD1524	Distributor Brush with Spring	AO-1525- AO-1525-	19
AD1525	riont Cover. Gasket and Dowel Pin	AO-1525- AO-1525-	19
AD1526	Wire, Condenser Lead	AO-1525- AO-1525-	19 19
AD1527	Wire, Condenser Lead. Coil, Complete with Primary and Ground Leads.	AO-1525- AO-1525-	19
AD1528	Lead wire, Coll to Ground	AO-1525-	19
AD1529	wire, Primary Lead	AO-1525-	19
	Wire, Breaker Lead	AO-1525-	19
AD1530	Who, Breaker Beau	AU-1040-	10
AD1530 AD1531 AD1532	Impulse Drive Member Housing, Magneto	AO-1525- AO-1525-	19

Part Number	NAME AND DESCRIPTION	Serial Number	PI
	MAGNETO PARTS (FOR AD1400 MAGNETO)—Continued		
D1533	Cam Winer and Bracket	AO-1525-	1
D1534	Distributor Rotor	AO-1525- AO-1525-	1 1
D1535	Breaker Bar, Complete	AO-1525- AO-1525-	li
D1536	Point, Stationary Contact, with Bracket and Breaker Bar Fulcrum Pin.  Distributor Bearing.	AO-1525-	lî
D1537	Condenser	AO-1525-	1
D1538 D1539	Rotor Bearing	AO-1525-	1
D1533	Rotor Assembly	AO-1525-	1
D1541	Shell Impulse Coupling, with Spring Locating Pin	AO-1525-	1
01542	Spring Impulse Coupling with Felt	AO-1525-	1
D1543	Plate with Impulse Stop Pin	AO-1525-	
.085	Weahor Contact Bracket	AO-1525- AO-1525-	
.092	Screw, Timing Slot	AO-1525- AO-1525-	
.093	Screw, Distributor Shaft	AO-1525-	
.093	Screw, Rotor and Distributor Gears	AO-1525-	
.324	Lock Washer, Breaker Bar Spring Screw.  Key, Rotor Shaft.	AO-1525-	
.335	Lock Washer, Timing Slot Screw	AO-1525-	
.350 .350	Lock Washer, Condenser Lead	AO-1525-	
.350 .350	Lock Washer, Distributor Block Screw	AO-1525-	
350	Lock Washer, Breaker Bar Terminal Screw	AO-1525-	
.350	Lock Washer, Coil Clamp Screw	AO-1525-	
350	Lock Washer, Ground Stud	AO-1525-	
350	Lock Washer Front Cover Screw	AU-1949-	
1145	Screw Front Cover	AU-1525-	
2213	Scrow Front Rearing Plate	AU-1020-	
2660	Thumb Nut, Distributor Block	AO-1525- AO-1525-	
2661	Coil Spring, Distributor Block, High Tension Contact	AO-1525- AO-1525-	
2662	Gasket, Distributor Block	AO-1525-	
2663	Dowel Pin, Front Cover	AO-1525-	
2664 2666	Snap Ring, Impulse Pawl	AO-1525-	
2667	Felt, Impulse Drive Member	AO-1525-	
2669	Oil Hole Plug	AU-1525-	
2670	Cover Timing Slot	AU-1525-	
2671	Gasket Timing Slot	AU-1525-	
2673	Felt Washer, Rotor Bearing, Impulse End	AU-1525-	-
2674	Retainer, Felt Washer Rotor Bearing	AO-1525- AO-1525-	
2675	Screw, Rear Bearing Oil Hole Plug		- 1
2676	Disk, Safety Gap	AO-1525-	-
2677	Terminal Bracket, Breaker Bar Spring.	AO-1525-	- 1
2678 2670	Insulation, Breaker Stud		
2679 2680	Gear, Distributor.	AO-1525-	
2681	Collar Distributor Gear Spacing	AU-1525-	
2682	Distributor Cam and Shaft	AU-1525-	- 1
2683	Clamp Coil	AU-1525-	
2684	Insulator Coil (Top)	AU-1525-	- 1
2685	Insulator, Coil (Bottom)	AU-1525-	1
2686	Insulator, Coil Lead	AO-1525- AO-1525-	
2687	Insulation, Ground Terminal Connector		- 1
2688	Connection Clip, Ground Outside	AO-1525-	
2689	Pinion, Rotor	AO-1525-	
$2690 \\ 2691$	Plate Front Rearing	AO-1525-	-
2692	Sarow Distributor Rearing Oil Hole	.   AU-1525-	
2693	Sealing Cap. Main Bearing	. AO-1525-	
2694	Shim, Rotor Bearing, .002"	. AO-1525-	1
2695	Sealing Cap, Main Bearing. Shim, Rotor Bearing, .002". Shim, Rotor Bearing, .003".	. AO-1525-	
2696	Ruffon Centering Impulse Spring	. AO-1020	- 1
2697	Magnet	.   AU-1525-	
<b>269</b> 8	Can Magnet Screw	. AU-1525-	
2699	Screw, Distributor Block	AO-1525-	.
2700	Screw, Breaker Bar Spring	AO-1525-	- 1
2701	Screw, Contact Bracket Pivot		1
2702	Scrow Contact Bracket Holding (Short)	.  AU-1525-	
$2702 \\ 2703$	Screw Contact Bracket Holding (Long)	. AO-1525-	
$2703 \\ 2704$	Screw, Breaker Base Plate	. AO-1525-	- 1

Part Number	NAME AND DESCRIPTION	Serial Number	Pl N
	MAGNETO PARTS (FOR AD1400 MAGNETO)—Continued		
2705	Screw, Breaker Terminal	AO-1525-	1
2707	Screw, Coil Clamp	AO-1525-	1
2708	Stud, Ground Terminal	AO-1525-	1
2709	Screw, Stop Pin Plate	AO-1525-	1
2710	Screw, Magnet	AO-1525-	1
2712	Washer, Insulating, Breaker Bar Terminal Screw	AO-1525-	1
)2713 )2714	Washer, Breaker Bar Terminal Screw	AO-1525- AO-1525-	1 1
2714	Washer, Distributor Gear	AO-1525-	1
2714	Washer, Rotor Pinion	AO-1525- AO-1525-	1
2716	Washer, Ground Stud	AO-1525-	î
2717	Washer, Notched Impulse Coupling Nut	AO-1525-	li
2718	Pawl, Impulse Coupling.	AO-1525-	î
2719	Washer, Impulse Stop Lever	AO-1525-	î
$\overline{2720}$	Lock Washer, Front Bearing Plate Screw	AO-1525-	1
2720	Lock Washer, Distributor Shaft Screw	AO-1525-	1
2720	Lock Washer, Ground Terminal Screw	AO-1525-	1
<b>27</b> 20	Lock Washer, Pinion Gear Screw	AO-1525-	1
2721	Lock Washer, Impulse Shaft	AO-1525-	1
2722	Lock Washer, Magnet Screw	AO-1525-	1
2723	Nut, Breaker Bar Terminal	AO-1525-	1
2723	Nut, Condenser Lead Wire	AO-1525-	1
2724	Nut, Breaker Terminal	AO-1525-	
2725 2726	Hex. Nut, Ground Terminal	AO-1525-	
2120 2727	Hex. Nut, Impulse Starter  Key, Distributor Gear	AO-1525- AO-1525-	Hi
2727	Key, Pinion Gear	AO-1525- AO-1525-	1
2121	Key, I mion deal		'
		Magneto Serial	1
	MAGNETO PARTS (FOR AB706 MAGNETO)	Number	_
692	Insulating Strip, Distributor Bearing	56577-	2
695	Gasket, Brush Holder	56577-	2
<b>69</b> 8	Nut, Primary Lead	56577-	2
<b>69</b> 8	Nut, Stationary Contact Support Screw	56577-	2
700 701	Snap Ring, Distributor Shaft	56577-	2 2
701 702	Screw, Bridge Clamp	56577 <b>–</b> 56577–	2
702	Cork Washer, Rotor Shaft Bearing	56577-	1 2
703	Retainer, Distributor Bearing Oil Seal Washer.	56577-	2
704	Flat Washer, Distributor Bearing	56577-	2
705	Screw, Distributor Rotor.	56577-	1 2
705	Screw, Breaker Bar Clip	56577-	2
706	Snap Ring, Distributor Bearing Cup	56577-	2
707	Spacer, Distributor Bearing Cup	56577-	2
708	Lock Nut, Stationary Contact Screw and Point	56577-	2
709	Screw, Stationary Contact Support	56577-179114	2
710	Support, Stationary Contact	56577-179114	2
712	Insulator, Stationary Contact Support	56577-179114	2
715 716	Pin, Breaker Arm Fulcrum	56577-	2
716 717	Insulating Strip, Rotor Bearing	56577-	2
717 718	Insulating Washer, Rotor Bearing	56577- 56577-	2
719	Terminal, Primary Lead Wire	136200-	2
721	Retainer, Rotor Shaft Bearing Cork Washer	56577-	2
$7\overline{22}$	Gear, Rotor	56577-	2
23	Key, Woodruff, Distributor Shaft	56577-	2
766	Lock Washer, Breaker Bar Clip Screw	56577-	2
766	Lock Washer, Stationary Contact Support Screw	56577-	2
766	Lock Washer, Primary Lead Nut	56577-	2
766	Lock Washer, Distributor Rotor Screw	56577-	2
766	Lock Washer, Condenser Screw	56577-	2
767	Lock Washer, Frame Cover Screw	56577-	2
767	Lock Washer, Brush Holder Screw	56577-	2
768 769	Lock Washer, End Cap Screw	56577~	
768 769	Lock Washer, Bridge Clamp Screw	56577-	2 2
770	Screw, End Cap.	56577- 56577-	2
		00011	1 4

Part Number	NAME AND DESCRIPTION	Magneto Serial Number	Plate No.
	MAGNETO PARTS (FOR AB706 MAGNETO)—Continued		
A1102	Rivet, Stationary Contact Support	56577	20
A1103	Insulator, Stationary Contact Support Rivet	56577-	20
A1104	Insulator, Stationary Contact Support Screw	56577-	20
AA414	Brush Holder, less Brush	56577-	20
AA415	Distributor Brush with Spring		$\frac{20}{20}$
AA415	Collector Brush with Spring	56577 56577	20
AA416 AA417	Bridge Clamp with Rivet	56577 <del>-</del>	20
AA417 AA418	Coil AssemblyBreaker Bar Assembly with Contact Point	56577-	20
AA419	Distributor Bearing, Complete.	56577-	20
AA419	Rotor Shaft Bearing, Complete	56577-	20
AA422	Distributor Shaft with Gear	56577-	20
AA423	Stationary Contact Screw with Point and Nut	56577-	20
AA424	End Cap Assembly	56577-179114	20
AA425	Condenser with Lead Wire	56577-	20
AA428	Primary Lead Wire with Terminals	56577-	20
AA1624	Rubbing Block Wick and Retainer	56577-	20
AB379	Brush, Collector with Spring	56577- 56577-	20
AB380 AB383	Distributor Shaft with Gear	56577-	20
AB384	Frame Assembly with Lead Wire	56577-	20
AB386	Impulse Coupling Shell with Spring Clip.	56577-	$\overline{20}$
AB707	Impulse Drive Member with Pawls.	56577-136199	20
AB1084	End Cap Assembly.	179115-	20
AB1085	Impulse Drive Member with Pawls	136200-	20
B507	Screw, Frame Cover	56577-	20
B508	Cover, Frame Top	56577-	20
B509	Gasket, Frame Top Cover (Cork)	56577-	20
B510	Screw, Brush Holder	56577-	$\begin{vmatrix} 20 \\ 20 \end{vmatrix}$
B514	Screw, Condenser	56577- 56577-	20
B515 B516	Oil Seal Cork, Armature to Frame	56577-136199	20
B517	Nut, Impulse Coupling	56577-	$\overline{20}$
B518	Holder, Oil Wick.	56577-	20
B519	Wick, Cam Oiler		20
B520	Lock Washer, Cam Oil Wick Holder	56577-	20
B521	Clip, Impulse Coupling Spring	56577-	20
B522	Rivet, Impulse Coupling Spring Clip	56577-	20
B523	Shim, Rotor Bearing (Copper, .002" Thick)	56577-	$\begin{vmatrix} 20\\20 \end{vmatrix}$
B524	Shim, Rotor Bearing (Copper, .004" Thick) Shim, Rotor Bearing (Copper, .006" Thick)	56577-	20
B525	Shim, Rotor Bearing (Copper, .006" Thick)	56577- 56577-	20
B594 B595	Stop Screw, Impulse	56577-	$ \tilde{20} $
B977	Support, Stationary Contact		20
B978	Insulator, Stationary Contact Support.	179115-	20
B979	Screw, Stationary Contact Support.	179115-	20
B980	Nut, Impulse Coupling	136200	20
C1330	Wire, Impulse Lock	56577-	20
C1333	Drive Spring, Impulse Coupling	136200-	20 20
C1334	Pawl, Impulse Drive Member	56577-	20
C1335	Woodruff Key, Impulse Coupling	56577-	1 20
		Serial Number	
	CARBURETOR		-
A832	Idle Plug	AO-1000-	21
A1830	Plug Screw for Drilled Holes	AO-1000-	21
AA578	Throttle Lever Assembly	AO-1000-	21
AA580 AA744	Carburetor, Complete	AO-1000-	21
B449	Body, Carburetor, with Bushing.  Bowl Casting.	AO-1000- AO-1000-	$\begin{array}{ c c c c c c c c c c c c c c c c c c c$
B450	Nut, Bowl Retaining.	AO-1000- AO-1000-	21
B457	Gasket, Bowl Retaining Nut	AO-1000-	21
C2501	Float Valve and Seat Assembly	AO-1000-	21
C2502	Shaft, Throttle	AO-1000-	21
C2504	Bushing, Throttle Shaft, Upper	AO-1000-	21
D392	Body, Solder Bushing, Fuel Pipe	AO-1000-	21
D2530	Throttle Shaft Bushing, Lower	AO-1000-	21
P348	Choker Disk, Air Valve	AO-1000-	21

NAME AND DESCRIPTION	Serial Number	Plate No.
CARBURETOR—Continued		
	AO-1000-	21
		21
High Speed Needle		21
Choker Lever and Shaft Assembly	AO-1000-	21
Idle Needle	AO-1000-	21
Strainer, Complete	AO-1000-	21
Spring. Throttle Stop.	AO-1000-	21
Screw and Washer Float	AO-1000-	21
Clamp Screw, Throttle Lever Adjusting Screw.	AO-1000-	21
Screw, Throttle Lever	AO-1000-	21
Friction Ball. Needle Valve.	AO-1000-	21
	AO-1000-	21
Spring, Friction Ball	AO-1000-	21
Lock Washer, Choker Disk Screw	AO-1000-	21
Spring, Nozzle Retaining.	AO-1000-	21
Stop Pin, Throttle Lever	AO-1000-	21
Spring. Choker Lever Friction.	AO-1000-	21
	AO-1000-	21
	AO-1000-	21
	AO-1000-	21
Washer, Choker Lever Friction Spring	AO-1000-	21
Gasket, Float Valve Seat	AO-1000-	21
Washer Choker Friction	AO-1000-	21
		21
		21
Gasket Strainer		21
Gasket Bowl		21
Pine Plug. Hex. Head	AO-1000-	21
Pine Plug, Headless		21
Lock Washer Throttle Disk Screw		21
Dril Plug (7/32" -32)	AO-1000-	21
Drill Plug (1/4", -28)	AO-1000-	21
Pin Float Pivot		21
Screw Float Rearing		21
Screw Choker Friction Spring		$\overline{21}$
Noggla		$\overline{21}$
Gasket, Carburetor to Manifold	AO-1000-	$\overline{21}$
AIR CLEANER		
Clamp, Air Cleaner Elbow Hose	AO-1000-	18
Hose. Air Cleaner Elbow to Carburetor.	AO-1000-	18
Gasket, Air Cleaner	AO-1000-	18
Snap Ring, Air Cleaner Bracket Intake Plate	AO-1000-	18
Air Cleaner Bracket Intake Plate (Fits AO-1000 - with AA1289)	AO-1226-	18
Baffle Lock Ring	AO-1000-	18
	AO-1000-	18
Air Cleaner Complete, United	AO-1000-	18
Elbow, Carburetor Air Inlet with Pipe.	AO-1000-	18
Bracket, Air Cleaner, Complete.	AO-1000-	18
	AO-1000-	18
	AO-1000-	18
		18
	AO-1000-	18
Gasket, Elbow to Carburetor	AO-1000-	18
TOOL BOX AND TOOLS		
Socket Wrench for Spade Lug and Flywheel Bolt Nuts	AO-1000-	22
Societ William for Space 248 and 15	AO-1000-	22
Socket for Cylinder Head Nuts	AO-IUUU-	
Socket for Cylinder Head Nuts	AO-1000- AO-1000-	22
Socket for Cylinder Head Nuts		22 22
Socket Wrench for Connecting Rod Bolt Nuts	AO-1000-	
Socket Wrench for Connecting Rod Bolt Nuts	AO-1000-	22
Socket Wrench for Connecting Rod Bolt Nuts	AO-1000- AO-1000- AO-1000-	22
Socket Wrench for Connecting Rod Bolt Nuts	AO-1000- AO-1000- AO-1000- AO-1000-	22
Socket Wrench for Connecting Rod Bolt Nuts	AO-1000- AO-1000- AO-1000- AO-1000- AO-1000-	22 22 22
Socket Wrench for Connecting Rod Bolt Nuts. Grease Gun No. 6556.  POWER SHAFT PARTS  Shaft, Power Shaft Shifter. Shifter, Power Shaft Gear. Arm, Power Shaft Shifter. Gear, Power Shaft Bevel (17 Teeth).	AO-1000- AO-1000- AO-1000- AO-1000- AO-1000- AO-1000-	22 22 22 22 22
Socket Wrench for Connecting Rod Bolt Nuts	AO-1000- AO-1000- AO-1000- AO-1000- AO-1000-	22 22 22 22 22 22
	CARBURETOR—Continued  Drain Cock. Screw, Choker Disk. High Speed Needle. Choker Lever and Shaft Assembly. Idle Needle. Strainer, Complete. Spring, Throttle Stop. Screw and Washer Float. Clamp Screw, Throttle Lever Adjusting Screw. Screw, Throttle Lever. Friction Ball, Needle Valve. Plug Screw for Drilled Holes. Spring, Friction Ball. Lock Washer, Choker Disk Screw. Spring, Nozzle Retaining. Stop Pin, Throttle Lever. Spring, Nozzle Retaining. Stop Pin, Throttle Lever. Spring, Choker Lever Friction. Cork Float. Screw, Throttle Disk. Adjusting Screw, Throttle Lever. Washer, Choker Lever Friction Spring. Gasket, Float Valve Seat. Washer, Choker Friction Lever, Float. Disk, Throttle. Gasket, Swal. Pipe Plug, Hex. Head. Pipe Plug, Hex. Head. Pipe Plug, Hex. Head. Pipe Plug, Hex. Head. Pipe Plug, Hex. Head. Pipe Plug (7/32", -32). Drill Plug (1/4", -28) Pin, Float Pivot. Screw, Float Bearing. Screw, Choker Friction Spring. Nozzle. Gasket, Carburetor to Manifold.  AIR CLEANER  Clamp, Air Cleaner Elbow to Carburetor Gasket, Air Cleaner Elbow to Carburetor Gasket, Air Cleaner Bracket Intake Plate. Air Cleaner Bracket Intake Plate. Air Cleaner Bracket Intake Plate. Air Cleaner Bracket Intake Plate. Air Cleaner Bracket Intake Plate. Air Cleaner Body. Air Cleaner Body. Air Cleaner Body. Air Cleaner Body. Air Cleaner Body. Air Cleaner Body. Air Cleaner Body. Air Cleaner Body. Air Cleaner Body. Air Cleaner Body. Air Cleaner Body. Air Cleaner Body. Air Cleaner Body. Air Cleaner Body. Air Cleaner Body. Air Cleaner Body. Air Cleaner Body. Air Cleaner Body. Air Cleaner Body. Air Cleaner Body. Air Cleaner Body. Air Cleaner Body. Air Cleaner Body. Air Cleaner Body. Air Cleaner Body. Air Cleaner Body. Air Cleaner Body. Air Cleaner Body. Air Cleaner Body. Air Cleaner Body. Air Cleaner Body. Air Cleaner Body. Air Cleaner Body. Air Cleaner Body. Air Cleaner Body. Air Cleaner Body. Air Cleaner Body. Air Cleaner Body. Air Cleaner Body. Air Cleaner Body. Air Cleaner Body. Air Cleaner Body. Air Cleaner Body. Air Cleaner Body. Air Cleaner B	Number   CARBURETOR—Continued   Drain Cock   AO-1000-  Screw, Choker Disk   AO-1000-  High Speed Needle   AO-1000-  Choker Lever and Shaft Assembly   AO-1000-  Idle Needle   AO-1000-  Strainer, Complete   AO-1000-  Strainer, Complete   AO-1000-  Strainer, Complete   AO-1000-  Strainer, Complete   AO-1000-  Spring, Throttle Stop   AO-1000-  Screw and Washer Float   AO-1000-  Clamp Screw, Throttle Lever Adjusting Screw   AO-1000-  Clamp Screw, Throttle Lever   AO-1000-  Friction Ball, Needle Valve   AO-1000-  Pring Screw for Drilled Holes   AO-1000-  Spring, Friction Ball   AO-1000-  Spring, Friction Ball   AO-1000-  Spring, Nozzle Retaining   AO-1000-  Spring, Nozzle Retaining   AO-1000-  Spring, Choker Lever Friction   AO-1000-  Spring, Choker Lever Friction   AO-1000-  Spring, Choker Lever Friction   AO-1000-  Screw, Throttle Lever   AO-1000-  Screw, Throttle Lever   AO-1000-  Screw, Throttle Lever   AO-1000-  Screw, Throttle Lever   AO-1000-  Screw, Throttle Lever Friction   AO-1000-  Screw, Choker Lever Friction Spring   AO-1000-  Screw, Choker Friction   AO-1000-  Screw, Choker Friction   AO-1000-  Screw, Choker Friction   AO-1000-  Screw, Choker Friction   AO-1000-  Screw, Choker Friction   AO-1000-  Screw, Choker Friction   AO-1000-  Screw, Choker Friction   AO-1000-  Screw, Choker Friction   AO-1000-  Screw, Choker Friction   AO-1000-  Screw, Choker Friction   AO-1000-  Screw, Float Bearing   AO-1000-  Fipe Plug, Headless   AO-1000-  Fipe Plug, Headless   AO-1000-  Fipe Plug, Headless   AO-1000-  Screw, Float Bearing   AO-1000-  Screw, Float Bearing   AO-1000-  Screw, Float Bearing   AO-1000-  AI Fleaner Elbow to Carburetor   AO-1000-  AI Fleaner Elbow to Carburetor   AO-1000-  AI Fleaner Bracket Intake Plate   AO-1000-  AI Fleaner Complete   AO-1000-  AI Fleaner Complete   AO-1000-  AI Fleaner Complete   AO-1000-  AI Fleaner Complete   AO-1000-  AI Fleaner Complete   AO-1000-  AI Fleaner Complete   AO-1000-  AI Fleaner Complete   AO-1000-  AI Fleaner Body   AO-1000-  AI Fleaner Body   AO-1000-  AI Fle

Part Number	NAME AND DESCRIPTION	Serial Number	Plat No.
	POWER SHAFT PARTS—Continued		
A562	Snap Ring, Power Shaft Bevel Gear	AO-1000-	22
A564	Bushing, Power Shaft Drive Shaft	AO-1000-	22
A565R	Cover, Power Shaft Right Bearing.	AO-1000-	22
A567	Shim, Power Shaft Right Bearing Cover, Thin	AO-1000-	22
A568	Shim, Power Shaft Right Bearing Cover, Thick	AO-1000-	22
A571	Shaft Power	AO-1000-	22
A572	Snap Ring, Power Shaft Rear End	AO-1000-	22
A574	Gasket, Power Shaft Stuffing Box	AO-1000-	22
A574	Gasket, Power Shaft Guard.	AO-1000-	22
A575	Packing, Power Shaft Rear End (3 used)		22
A774R	Stuffing Box, Power Shaft Rear End	AO-1000-	22
A775	Gland, Power Shaft Rear End Packing	AO-1000-	22
A919	Lever. Power Shaft Shifter Hand		22
A1031	Gear, Power Shaft Sliding.		22
A1032	Pinion, Power Shaft Bevel Drive		22
A1033	Shaft, Power Shaft Drive		22
A1112	Gear, Power Shaft Bevel (19 Teeth) (Underdrive)	AO-1000-	22
A1113	Shaft, Power Shaft Drive (Underdrive)	AO-1000-	22
A1114		AO-1000-	22
A1116	Shifter, Power Shaft (Underdrive)	AO-1000-	22
A1242		AO-1000-	22
A1414	Shaft, Power Shaft Shifter (Underdrive)	AO-1000-	22
A1415	Gear, Power Shaft Sliding (13 Teeth) (Underdrive)	AO-1000-	22
AD1770	Lead Washer, Cap Screw, Power Shaft Drive Shaft, R. H. Bearing Cover		22
D877	Spring, Power Shaft Shifter Hand Lever	AO-1000-	22
D993	Spring, Power Shaft Shifter Yoke	AO-1000-	22
D1164		AO-1000-	22
D1164	Woodruff Key, Power Shaft Bevel Drive Pinion (Underdrive)	AO-1000-	22
ID7664	Bearing, Power Shaft, Rear	AO-1000-	22
D7664			22
405R	Ball, Power Shaft Shifter.	AO-1000-	22

Order Part Number	For Attaching	NAME AND DESCRIPTION	Size	Quan- tity Used	Plate No.
		CAR COREWS	•		
1684R	A11R	CAP SCREWS Differential Bearing Quill to Case	1/2"x1-1/2"	3	l
1670R	A41R	In Left Governor Bearing Housing to Case	$\frac{3}{8}$ "x1"	5	
D942	A51 R	Radiator to Front End	5/8''x2-1/4''	2	
A310	A69R	Sliding Gear Shaft Right Bearing Cover to Case	0/0 A2-1/4		
HOIO	MOSIL	(Drilled)	7/16''x1-1/4''	2	l
D474	A178	(Drilled)	$1/2'' \times 1 - 3/4''$	3	
		Cam Chaft Loak Dieto to Coop	.375372x1''		1
A487	A253	Cam Shaft Lock Plate to GearSliding Gear Shaft and Countershaft Bearing Cover	.010014X1	4	
1669R	A550		3/8"x3/4"	6	l
TAPA	AFCED	to Case	3/8"x1"	2	
D459	A565R	Power Shaft Right Bearing Cover to Case (Drifted)	3/8"x1"	2	
1670R	A774R	Power Shaft Stuffing Box to Cover		3 7	
1670R	A902	Crank Case Cover to Case	3/8"x1"	1 4	
1671R	A918	Gear Shift Lock Screw	3/8"x1-1/4"	1 1	
1683R	A927	Fan Shaft Support to Front End	1/2''x1-1/4''	2	
1683R	A931R	Water Pipe to Radiator	1/2''x1-1/4''	2	
A871	A944R	In Speed Control Shaft Bracket	5/16''x1-1/4''	2	
C806	A1152	Oil Filter Body to Head	5/16"x9/16"	3	
1670R	A1180	Fan Shaft Rear Bearing to Governor Case	3/8′′x1′′	3	
D916	A1597R	Oil Pump Drive Gear Bearing to Cam Follower Guide		1 _	
		(Drilled)	3/8''x3/4''	2	
1669R	$\mathbf{A}1655$	Clutch Fork Shaft Bearing to First Reduction Gear			
		Cover	3/8''x3/4''	2	
D475	${ m A1661R}$	Clutch Driving Disk Washer to Crankshaft	5/8''x1-1/2''	1	
1667R	A1672R	Left Main Bearing Cover to Left Main Bearing			1
		Housing	5/16''x1''	2	
A309	A1672R	Left Main Bearing Cover to Left Main Bearing			1
		Housing	5/16''x1-3/4''	3	

Order Part Number	For Attaching	NAME AND DESCRIPTION	Size	Quan- tity Used	Plat No.
		CAP SCREWS—Continued			
A313	A1678R	Front End to Cylinder	5/8''x1- $3/4''$	2	<b> </b>
A951	A1678R	Front End to Cylinder	5/8"x2"	2	l
A951	A1678R	Front End to Case	5/8"x2"	4	l
B <b>56</b> 8	A1678R	Front End to Cylinder (Special Head)	5/8"x3-3/4"	2	l
A313	A1680	Clutch Lever Bracket to Rear Axle Housing	5/8"x1-3/4"	3	<b> </b>
676R	A1686R	Rear Axle Housing Cover to Housing	7/16''x1-1/4''	15	
C834	A1692R	Dust Shield to Cover (Drilled)	5/16''x9/16''	4	
1682R	A1692R	Right Dust Shield and Fender Reinforcement to			
		First Reduction Gear Cover	1/2''x1''	2	
1 <b>682</b> R	A1693	Left Dust Shield to Transmission Case	$1/2^{\prime\prime}$ x $1^{\prime\prime}$	2	
1671R	A1726	On Cowl Fastening	3/8"x1-1/4"	1	
1683R	A1733	In Steering Worm Housing	1/2''x1-1/4''	4	
A1758	A1879	L. Citrus Fender Brace to Crankcase	5/8′′x3-1/4′′	1	
1670R	AA227	Cam Shaft Bearing Housing to Case	3/8"x1"	2	
1670R	AA580	Carburetor to Manifold	3/8"x1"	1	
1683R	AA565	Upper Water Pipe to Cylinder	1/2''x1-1/4''	4	
1683R	AA813	Governor Case to Case	1/2"x1-1/4"	5	
1684R	AA813	Governor Case to Case	1/2''x1-1/2''	2	
1669R	AA818	Front Fan Bearing Housing to Support	3/8"x3/4"	2	
1670R	AA823	Transmission Case Cover to Case	3/8"x1"	5	
A1271	AA929	Air Cleaner to Bracket	5/16"x3"	4	
A871	AA934	Oil Filter Cover to Head (Full Length Thread)	5/16"x1-1/4"	2	
1668R	AA934	Oil Filter Cover to Head	5/16"x1-1/2"	1	
A313	AA1266	Rear Axle Housing to Case	5/8"x1-3/4"	12	
1676R	AA1274	First Reduction Gear Cover to Case	7/16"x1-1/4"	7	
B155	AA1274	First Reduction Gear Cover to Case	7/16"x4-1/4"	$\frac{1}{2}$	
C1871	AA1277	Right Brake Housing to Case	1/2"x1-7/8"	$\frac{2}{2}$	
1684R	AA1278	Left Brake Housing to Case	$\frac{1}{2}$ "x1-1/2"	1 1	
1670R	AA1287	Carburetor Intake Elbow to Carburetor	3/8"x1"	3	
1683R	AA1289	Air Cleaner Bracket to Radiator Top Tank	1/2"x1-1/4" 5/8"x1-1/2"	2	
A312	AA1309	Right Main Bearing to Case (Drilled)	5/8"x2"	2	
A1673	AA1309			3	
D475	AA1310	Left Main Bearing to Case	5/8"x1-1/2" 5/8"x1-1/2"	4	
D475	AA1330		$3/4'' \times 2''$	3	
D2461	AA1355 AA1407	Drawbar Support to Rear Axle Housing	$5/4^{\circ}$ x2 $5/16^{\circ\prime}$ x1-1/4 $^{\prime\prime}$	6	:::
A871	AB706	Magneto to Governor Case	$3/8'' \times 1 - 1/2''$	2	:::
1672R	AC119	Hub Cap to Hub (Spoke Type Wheel)	$3/8'' \times 1 - 1/4''$	6	:::
1671R 1671R	AD452	In Front Wheel Knuckle Nut	$3/8'' \times 1 - 1/4''$	2	1:::
1683R	B241R	Oil Pump Body to Case	1/2''x1-1/4''	3	1
1670R	B247	Oil Pump Cover to Body	3/8"x1"	4	1
1670R	B273	Spring to Governor Arm	3/8"x1"	1	
1685R	B639	Brake Latch to Brake Housing—Right	$1/2^{\prime\prime}$ x $2^{\prime\prime}$	Î	1
1685R	B639	Brake Latch to Brake Housing—Left	$1/2^{\prime\prime}$ x $2^{\prime\prime}$	1 i	
1671R	D2427	Clamp for Oil Filter Adjusting Screw	3/8''x1-1/4''	1 1	1
101110	100101	Clamp for On I not Italy aboung Serow.	0/0 KI 1/1		
		SET SCREWS—SQUARE HEAD—CUP POINT			
A318	A1416	For Gear Shift Shaft	1/2"x3-1/4"	1	1
				-	
		SET SCREWS—SQUARE HEAD—DOG POINT			1
D1086	A1658R	Pulley Brake Adjusting Screw	1/2''x2- $1/4''$	1	
A320	A1735	In Speed Control Bracket	5/16"x3/4"	1	
A320	A1735	In Speed Control Lever	5/16"x3/4"	1	1
A320	A1796	In Shutter Control Bracket		1	
		SET SCREWS—SQUARE HEAD—			
		CONICAL POINT			
A1253	A1241R	In Governor Arm	3/8′′x1-3/8′′	1	
		MACHINE SCREWS-ROUND HEAD			
E2064	A1175	Inside Governor Lever to Shaft	1/4"x20-1/2"	2	
E2162	A1655	Clutch Fork Shaft Bearing Cover to First Reduction	' ' '		1
<b>-</b>		Gear Cover	1/4"x20-5/8"	4	
E2064	AA824	Oil Filter Leaf By-Pass to Oil Filter Head	1/4"x20-1/2"	2	
		DRIVE SCREWS-ROUND HEAD			
D454	A1604	In Serial No. Plate	No. 7x3/8"	2	
A1648	A1640R	In Pulley Rim to Hold Clutch Dust Cover	No. 4x3/16"	3	
D454	AA325	In Radiator Curtain	No. 7x3/8"	4	1

Order Part Number	For Attaching	NAME AND DESCRIPTION	Size	Quan- tity Used	Plat No
	AND STATE OF THE STATE OF THE STATE OF THE STATE OF THE STATE OF THE STATE OF THE STATE OF THE STATE OF THE STATE OF THE STATE OF THE STATE OF THE STATE OF THE STATE OF THE STATE OF THE STATE OF THE STATE OF THE STATE OF THE STATE OF THE STATE OF THE STATE OF THE STATE OF THE STATE OF THE STATE OF THE STATE OF THE STATE OF THE STATE OF THE STATE OF THE STATE OF THE STATE OF THE STATE OF THE STATE OF THE STATE OF THE STATE OF THE STATE OF THE STATE OF THE STATE OF THE STATE OF THE STATE OF THE STATE OF THE STATE OF THE STATE OF THE STATE OF THE STATE OF THE STATE OF THE STATE OF THE STATE OF THE STATE OF THE STATE OF THE STATE OF THE STATE OF THE STATE OF THE STATE OF THE STATE OF THE STATE OF THE STATE OF THE STATE OF THE STATE OF THE STATE OF THE STATE OF THE STATE OF THE STATE OF THE STATE OF THE STATE OF THE STATE OF THE STATE OF THE STATE OF THE STATE OF THE STATE OF THE STATE OF THE STATE OF THE STATE OF THE STATE OF THE STATE OF THE STATE OF THE STATE OF THE STATE OF THE STATE OF THE STATE OF THE STATE OF THE STATE OF THE STATE OF THE STATE OF THE STATE OF THE STATE OF THE STATE OF THE STATE OF THE STATE OF THE STATE OF THE STATE OF THE STATE OF THE STATE OF THE STATE OF THE STATE OF THE STATE OF THE STATE OF THE STATE OF THE STATE OF THE STATE OF THE STATE OF THE STATE OF THE STATE OF THE STATE OF THE STATE OF THE STATE OF THE STATE OF THE STATE OF THE STATE OF THE STATE OF THE STATE OF THE STATE OF THE STATE OF THE STATE OF THE STATE OF THE STATE OF THE STATE OF THE STATE OF THE STATE OF THE STATE OF THE STATE OF THE STATE OF THE STATE OF THE STATE OF THE STATE OF THE STATE OF THE STATE OF THE STATE OF THE STATE OF THE STATE OF THE STATE OF THE STATE OF THE STATE OF THE STATE OF THE STATE OF THE STATE OF THE STATE OF THE STATE OF THE STATE OF THE STATE OF THE STATE OF THE STATE OF THE STATE OF THE STATE OF THE STATE OF THE STATE OF THE STATE OF THE STATE OF THE STATE OF THE STATE OF THE STATE OF THE STATE OF THE STATE OF THE STATE OF THE STATE OF THE STATE OF THE STATE OF THE STATE OF THE STATE OF THE S	CARRIAGE BOLTS WITH HEX. NUTS			
C1647	C1573	In Hood Clip to Hood Clip Bracket	3/8''x1-1/4''	2	l
C980	C1573	In Hood Clip to Fuel Tank Rear Support	3/8''x1-1/2''	2	l
0585	D583	In Front Wheel Rim Clamp to Rim	1/2"x3"	8	
01550	D1551	In Weight Clamp to Front Wheel Weight	5/8′′x3′′	12	
		CARRIAGE BOLTS WITHOUT NUTS	F 1011 0 1 1011		-
1317	AD1606	Seat to Seat SupportSand Lug to Wheel	5/8''x2-1/2'' 3/4''x2-1/4''	1 48	
1517	C2199		5/4 X4-1/4	40	
615R	A115R	MACHINE BOLTS WITH SQUARE NUTS In Overdrive Shifter Lever	3/8"x1-3/4"	1	l
0595	A11910 A192	In Radiator Straps	5/16''x7/8''	8	I
611R	A192	In Radiator Sides	5/16"x1-1/8"	14	l
848	A618	Seat Spring Bolt Strap to Rear Axle Housing	5/8''x3-1/4''	1	
615R	A917	In Gear Shifter Arm	3/8"x1-3/4"	1	
638R	A1741R	Drawbar End to Drawbar	5/8′′x2-1/2′′	2	
622R	A1879	R. Citrus Fender Brace to R. Citrus Fender Bottom	1 /0//1 1 /0//	1	
624R	A1879	R. Citrus Fender Brace to Front End	1/2''x1-1/2'' 1/2''x2''	1 1	
622R	A1879 A1887	L. Citrus Fender Brace to L. Citrus Fender Bottom	-14 A4	1	١
		Brace	1/2"x1-1/2"	1	
313R	AA270	In Fuel Tank Strap	3/8"x1-1/4"	2	<u>ا</u>
522R	AA1286	In Muffler to Manifold	1/2''x1- $1/2''$	2	· · ·
571	AA1286	In Muffler to Manifold	1/2"x3-3/4"	2	
21	AA1299	Fan Shroud to Radiator Sides	3/8"x3/4"	$\begin{vmatrix} 6 \\ 2 \end{vmatrix}$	
322R	AA1325	On Fuel Tank Rear Support to Governor Case	$\frac{1}{2}$ "x1-1/2"	1 1	• • •
314R	AA1331	R. H. Center Brace to Platform Support	3/8′′x1′′ 1/2′′x1-1/4′′	3	
521R 522R	AA1331 AA1331	R. H. Crown End Sheet to Fender Cross Angle On R. H. Fender Crown Sheet to Platform Cross	1/2 X1-1/4	"	
,2210	71711001	Angle	1/2"x1-1/2"	1	ļ
321R	AA1332	L. H. Crown Sheet to Fender Cross Angle	1/2"x1-1/4"	3	· · ·
314R	AA1332	L. H. Center Brace to Platform Support	3/8′′x1′′	1	
322R	AA1332	On L. H. Fender Crown Sheet to Platform Cross	1 1011 1 1 1011	1	ĺ
31.470	4 4 4 0 0 7	Angle	$\frac{1}{2}$ "x1-1/2"	1	:::
814R   814R	$\begin{array}{c}\mathbf{AA1337}\\\mathbf{AA1338}\end{array}$	R. H. Front Brace to Platform Support L. H. Front Brace to Platform Support	3/8''x1'' 3/8''x1''	i	
846	B845	Seat Channel Stop Strap to Rear Axle Housing	5/8"x4-3/4"	1	
22R	C1646R	In Button Lug	1/2''x1-1/2''	48	
544	D1524	Front Wheel Guide Band to Wheel	$1/2'' \times 1''$	16	
		MACHINE BOLTS WITH HEX. NUTS	. *	İ	
1767	A1730R	Steering Worm Adjusting Nut Clamp Bolt	1/2′′x3′′	1	
35R	A1736	Steering Shaft Rear Support to Clutch Lever			Ì
		Bracket	1/2''x3- $1/2''$	1	
1829	A1827R	Front Wheel Weight to Wheel	1/2"x4-3/4"	6	· · ·
38R 71R	AB214	Steering Shaft Bearing to Steering Shaft Bracket Wheel Weight to Wheel	1/2"x4-1/2"	1	
111	AD984		3/4′′x6′′	4	· ·
734	A192	MACHINE BOLTS WITHOUT NUTS Sides and Rear Strap to Radiator Top Tank	5/16''x7/8''	22	1
619	A618	Seat Spring Bolt	5/8"x9"	1	:::
734	A1678R	Citrus Fender Pulley Guard to Front Support	5/16''x7/8''	1	::
616	AA1353	Drawbar Support Brace to Drawbar Support As-	, ,		
	1 4 4 6 7 6	sembly. Drawbar to Front Support.	3/4''x2-3/4''	1	
$egin{array}{ccc} 1742 &   \ 327 &   \end{array}$	AA1353	Drawbar to Front Support	3/4''x3-1/4'' 3/4''x4-3/4''	1 4	
041	AD1470		0/4 A4-0/4	4	
		STOVE BOLTS—ROUND HEAD— SQUARE NUTS			
1858	A1692	R. H. Dust Shield to R. H. Dust Shield Extension	5/16''x1''	1	
1858	A1693	L. H. Dust Shield to Tool Box	5/16''x1''	1	
1858	A1874	Rear Citrus Fender Bracket to Fender Crown Sheets	5/16''x1''	4	
2392	A1875	Hinge Reinf. to Citrus Fender Pulley Guard	1/4′ x5/8′′	2	
1858	AA1331	R. H. Fender Side Sheet to Brace and R. H. Dust Shield	5/16''x1''	4	
1858	AA1331	R. H. Fender Side Sheet to Platform Support	5/16"x1" 5/16"x1"	5	
1858	AA1332	L. H. Fender Side Sheet to Brace and L. H. Dust	O/IO AI	"	
		Shield	5/16"x1"	4	
1858	AA1332	L. H. Fender Side Sheet to Platform Support	5/16''x1''	5	
1858	AA1337	R. H. Center Brace to R. H. Fender Center Sheet	5/16''x1''	2	
1858	AA1337	R. H. Center Brace to R. H. Fender Crown Sheet	5/16''x1''	2	

Order Part Number	For Attaching	NAME AND DESCRIPTION	Size	Quan- tity Used	Plate No.
		STOVE BOLTS—ROUND HEAD—			
		SQUARE NUTS-Continued			
A1858	AA1338	L. H. Center Brace to L. H. Fender Center Sheet	5/16''x1''	2	
A1858	AA1338	L. H. Fender Center Brace to L. H. Crown Sheet	5/16"x1"	2	
A1858	AA1340	Dash to Fender Side Sheets		$\frac{4}{2}$	
A1858 A1858	AA1343 AA1343	Pulley Guard to R. H. Fender Crown Sheet Pulley Guard to Rear Fender Front Brace	5/16"x1" 5/16"x1"	3	
A1858	AA1343	Pulley Guard to Hood	5/16"x1"	7	::::
A1858	AA1344	Flywheel Guard to Hood	5/16"x1"	7	
A1858	AA1344	Flywheel Guard to L. H. Front Brace	5/16"x1"	3	
A1858	AA1344	Flywheel Guard to L. H. Fender Crown Sheet	5/16"x1"	2	·
C2392	AA1571	Hinge Reinf. to Citrus Fender Flywheel Guard	1/4"x5/8"	2	
2394R	B465R	Spark Plug Cable Clamp to Conduit Shield	1/4"x20"x1-1/4"	1	
		STOVE BOLTS—ROUND HEAD—		ł	
		WITHOUT NUT	F 14 044 4 4 1044		
2568R	A470	Spark Plug Cable Clamp to Conduit	5/16"x1-1/2"	$\frac{1}{9}$	
A1935	A1874	L. Citrus Fender to Citrus Fender Brackets		9	
A1935 D2319	A1874 AA1293	Radiator Guard to Radiator Side		4	1::::
D2319 D2319	AA1343	Pulley Guard Front Support to Radiator Side	5/16"x3/4"	$\frac{1}{2}$	::::
D2319	AA1344	Flywheel Guard Front Support to Radiator Side	5/16"x3/4"	$\frac{1}{2}$	::::
B497	B465R	Spark Plug Cable Conduit Clamp to Fanshaft Tube.		ī	1
		HEXAGON NUTS	,		1
1504R	A119	On Overdrive R. H. Bearing Stud	3/8′′	2	1
1512R	A152	On Brake Lever Shaft	5/8''	2	1
1513R	A327	On Drive Wheel Weight Bolts		4	
A337_	A601	On Tappet Lever Adjusting Screw	3/8"	4	
1512R	A734	On Front End to Case to Support Screws On Clutch Operating Rod		1	
1514R	A908	On Steering Shaft	$\frac{9/16''}{3/4''}$	1	
D1771 1505R	A938 A1003R	On Manifold Studs	7/16''	4	
1513R	A1062	On Wheel Support to Wheel Bolts	$\frac{3}{4}$	12	::::
1505R	AA806	On Countershaft R. H. Bearing Housing to Case	, i		1
		Stud	7/16''	4	
$1503\mathrm{R}$	A1188_	On Throttle Lever Stop Screw	5/16''	2	
1504R	A1241R	On Governor Arm Set Screw	3/8"	1	
1513R	A1298	In Spud LugsOn Steering Arm Stud	3/4'' 5/8''	48 4	
$1518 m{R} \ 1503 m{R}$	$oxed{A1566} \ A1628R$ .	On R. H. and L. H. Radiator Guard Bracket	5/16"	4	
1506R	A1730R	On Steering Gear Housing Stud.	1/2"	1	l::::
1503R	A1737	On Speed Control Rod End	$\frac{5}{1}6''$	ĩ	::::
1512R	A1828	On Hook Bolt	5/8"	6	
1512R	AA437	On Cylinder Flange Studs	5/8"	6	
1512R	AA464	On Cylinder Head Studs	5/8"	9	
1504R	AA1047	On Cam Shaft Gear Stud	3/8"	2	
1505R	AA1274	On First Reduction Gear Cover Stud On Radius Rod Pivot Stud		1 1	
1515R	AA1285 AA1285	On Radius Rod.	7/8" 1"	$\frac{1}{2}$	
$1516 m{R} \ 1512 m{R}$	AA1310	On L. H. Main Bearing to Case Stud		1	::::
1506R	AA1318	On Pulley Brake Adjusting Set Screw		ī	::::
1513R	AA1355	On Drawbar Support Brace to Drawbar Bolt	$3/4^{\prime\prime}$	ī	
1513R	AC649	On Cast Cone Lugs	3/4''	48	
A333	AD1606	On Seat Spring Bolt (Square Grip Nut)	5/8"	1	
1504R	B273	On Spring to Governor Arm Screw	3/8"	1	
1512R	B738	On Clutch Lever Pivot Bolt	5/8"	1	• • • •
1513R	C981 C1517	On Flywheel Bolts On Sand Lug Bolts	3/4'' 3/4''	$\frac{2}{48}$	
1513R 1503R	D156	On Spindle Taper Bolt.	5/16"	2	::::
1513R	D411	On Spade Lug Bolts.	$\frac{3}{4}$	$4\overline{8}$	
1513R	D411	On Support to Support Bolts	3/4''	$\tilde{12}$	
1513R	D2185	On Drive Wheel Weight Bolts	3/4''	6	
1512R	JD1217	On Drive Wheel Bolts	5/8′′	12	
		HEXAGON NUTS—CASTELLATED	F 10.11		
A336	A191	On Main Bearing Bolts.	5/8"	4	
A336	A256	On Main Bearing Bolts	5/8"	$\frac{4}{2}$	
C1104 B112	A938 A1637	On Steering Gear Shaft. On Filler Cap Stud.	7/8'' 3/4''	1	
A335	A1645	On Clutch Operating Bolts.	1/2"	3	
D336	AA382	On Connecting Rod Bolts.	9/16''	4	
	AA797	On Overdrive Gear Shaft.	1''	î	1
C535	AAISI	On Brake Shaft.	1"	$\overset{1}{2}$	

Order Part Number	For Attaching	NAME AND DESCRIPTION	Size	Quan- titp Used	Plate No.
		HEX. JAM NUTS			
D2781	A105	On Tappet Lever Stud	1/2"	2	l
D528	A118	On Throttle Rod End	1/4"	1	
D2782	A938	On Steering Gear Shaft Adjusting Screw	5/8"	1	<b></b>
D2781	A1416	On Gear Shift Shaft Set Screw	1/2"	1	
C985	A1676	On Tie Rod	7/8"	2	
D2780	A1726	On Cowl Fastening On Shutter Control Rod End	3/8"	1	
D528 D <b>278</b> 1	A1797 B639	On Brake Latch to Brake Housing Screw, R. H	1/4" 1/2"	$\begin{vmatrix} 1 \\ 1 \end{vmatrix}$	
D2781	B639	On Brake Latch to Brake Housing Screw, L. H	1/2"	i	
		SQUARE NUTS			
A334	AA1353	On Drawbar to Front Support Bolt (Special)	3/4''	1	
		RIVETS-R. I. HEAD		1	İ
A348	A150	In Differential Bevel Pinion Shaft	5/16"x2-1/2"	3	
D437	A596 A913	Shifter to Yoke Gear Shifter Interlock to Transmission Case Cover	3/8"x1-1/2"	$\begin{vmatrix} 6\\2 \end{vmatrix}$	
D436 B817	A955	In Front Axle Pivot Pin	3/8''x1-1/8'' 3/8''x3-1/8''	1	
D478	A1725	Cowl Hinge Front Half to Hood	3/16"x3/8"	5	
D478	A1726	Cowl to Cowl Angle	3/16"x3/8"	7	
D478	A1726	Cowl to Cowl Channel	3/16"x3/8"	8	
D443	A1739	Clevis to Drawbar	1/2''x1- $7/8''$	2	1
B373	AA1272	In Gear Retaining Washer on First Reduction Gear Spider	5/16''x1-1/4''	3	
B372	AA1330	Platform Support to Platform	5/16"x1"	8	
B372	AA1331	Fender Cross Angle to Platform	5/16"x1"	6	
D430	AA1331	R. H. Fender Center Brace to R. H. Side and Crown	•		
D430	AA1332	Sheet L. H. Fender Center Brace to L. H. Side and Crown	3/16"x5/8"	6	
7.170	1.1.0.10	Sheet	3/16''x5/8''	6	
D478	AA1343	Citrus Fender Stop to Pulley Guard	3/16''x3/8''	2	
D478 D430	AA1344 AA1566	Citrus Fender Stop to Flywheel Guard  Through Citrus Fender Sheets, Hinge Halves to	3/16''x3/8''	2	· · · ·
B372	AA1566	Hinge Reinforcements Through Citrus Fender Hinge Halves, Sheet and	3/16′′x5/8′′	13	
B372	AA1566	Hinge Reinforcement	5/16''x1''	1	
		Hinge Reinforcements and Bottom Brace Ends.	5/16′ <b>'</b> x1′′	2	
D430	AA1567	Through Citrus Fender Sheets, Hinge Halves and Hinge Reinforcements	3/16''x5/8''	13	
B372	AA1567	Through Citrus Fender Hinge Halves, Sheet and Hinge Reinforcement	3/16′′x1′′	1	
B372	AA1567	Through Citrus Fender Sheets, Hinge Halves and Hinge Reinforcement and Bottom Brace Ends	5/16"x1"	2	
D430	AA1569	Citrus Fender Pulley Guard to Bottom Brace	$3/16'' \times 5/8''$	8	
D430	AA1569	Through Right Citrus Fender to Bottom Brace	3/16"x5/8"	10	
D430	AA1569	Citrus Fender Flywheel Guard to Bottom Brace	3/16''x5/8''	8	
D430	AA1569	Left Citrus Fender to Bottom Brace	3/16''x5/8''	10	
D479	B438	Oil Relief Spring to Oil Filter Head Cover	1/4''x3/4''	1	<b> </b>
<b>D478</b>	C1573	Hood Clips to Hood	3/16"x3/8"	8	
D432	C1573	Hood Clip Bracket to Fan Shroud	1/4"x1/2"	4	
A Dagga	A 1 0 1 0	RIVETS—BRASS	0 /64//# = /1 6//	1	
AD1771	A1013	Cushion to Fuel Tank Front Support (Box of 100) Cushion to Fuel Tank Rear Support (Box of 100)	9/64"x5/16" 9/64"x7/16"	4	
AD1772 AD1773	A1014 AA314	Facing to Brake Shoe (Box of 100)	3/16"x5/16"	32	
AD1773 AD1772	AA1318	Pulley Brake Lining to Brake (Box of 100)	9/64"x7/16"	6	
A1854	AA1522	Bell Crank to Operating Link			l
A1855	AA1524	Operating Bar to Shutter		16	

#### LOCK WASHERS

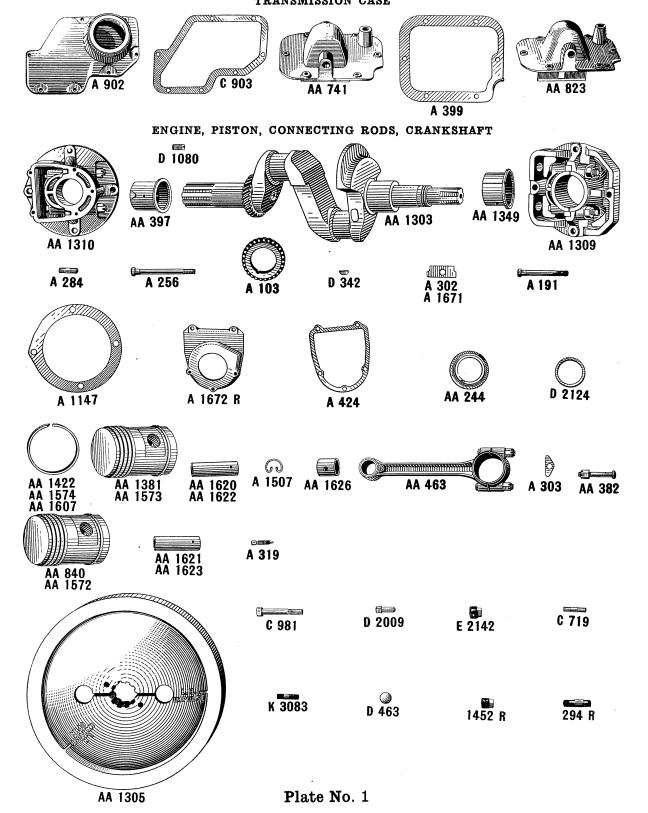
#### COTTER KEYS

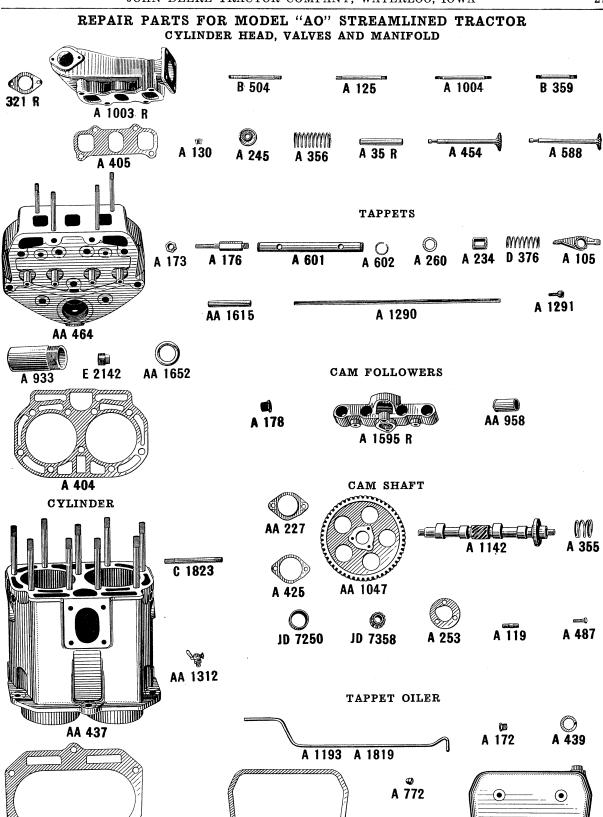
Size	No.	Length		Diameter		
		ı⊿engtn	3/32"	1/8"	8/16"	1/4"
1/4"	1729R	1/2"	1730R			
5/16"	1721R	5/8"		1732R		
3/8"	1722R	3/4"		1733R		
7/16"	1723R	1"	1731R	1735R	1741R	
·····		1-1/4"			1742R	
1/2"	1724R	1-1/2"	*****	1737R	1743R	17 <b>4</b> 5R
5/8′′	1726R	2"		1738R		1748R
3/4"	1728R	3-1/2"		.,		
1"	1882R					-

# CASTINGS SOLD ONLY AS ASSEMBLIES FOR STREAMLINED MODEL "AO" TRACTOR

Casting Number	NAME AND DESCRIPTION	Order Part Number	Page No.	Plate No.
A10R	Differential, Complete	AA345	11	
A10R	Differential Gear with Shaft	AA331	11	9
A30R	Gear, Cam Shaft with Stud and Nut	AA1047	5	2 2
A31R	Housing, with Bearing Cup, Cam Shaft—Left	AA227	5	2
A85R	Spacer, Flywheel with Cork	AA244	3	1
A587R	Cylinder Head with Valve Guides	AA464	4	2
A587R	Cylinder Head with Valves	AA465	4	
A732R	Cylinder with Studs	AA437	4	2
A732R	Cylinder with Pistons and Gaskets	AA535	4	
A845R	Pipe, Upper Water Complete	AA565	8	5
A910R	Gear Shifter, Low and Reverse	AA553	10	7
A911R	Shifter, Overdrive with Yoke	AA793	10	8
A <b>912</b> R	Cover, Transmission Case with Gear Shift Interlock	AA823	3	1
A959R	Elbow, Carburetor Air Inlet with Pipe	AA1287	19	18
A1015R	Gear Shifter, Second Speed	AA588	10	7
A1123R	Cover, Transmission Case with Gear Shift Interlock	AA741	3	1
A1141R	Case, Transmission, Main Housing, Countershaft, R. H. Bearing, with Cup	AA843	3	
A1155R	Housing, Countershaft, R. H. Bearing, with Cup	AA806	11	9
${f A1170R}$	Case, Governor, with Lever Shaft Bushing	AA813	5	3
A1277R	Cover, with Bushing, Oil Filter Head	AA861	7	4
A1413R	Housing, Countershaft, R. H. Bearing with Cup (Underdrive)	AA1122	11	9
A1555R	Hub Cap with Oil Fitting, Front Wheel	AA1407	13	14
A1600R	Housing, with Bearing Cups and Oil Seal, Rear Axle	AA1266	11	10
A1603R	First Reduction Gear with Spider, Riveted	AA1272	10	8
A1605R	Cover with Dust Shroud, First Reduction Gear	AA1274	10	8
${f A1608R}$	Brake Housing, R. H., with Bushing and Oiler	AA1277	13	13
A1609R	Brake Housing, L. H., with Bushing and Oiler	AA1278	13	13
A1633R	Cap, Radiator, Complete	AA1301	8	5
A1640R	Belt Pulley, with Sleeve, Gear and Bushing	AA1315	9	7
A1658R	Brake with Lining, Pulley	AA1318	9	7
A1662R	Flywheel with Bolts	AA1305	3	1
A1663R	Main Bearing Housing with Cap, R. H.	AA1309	3	1
A1664R	Main Bearing Housing with Cap, L. H	AA1310	3	1
A1781R	Bracket, Air Cleaner, Complete	AA1289	19	18
B36R	Bearing with Bushing, Steering Shaft, Upper	AB214	14	3
B290R	Housing, Fan Shaft, Front Bearing with Tube	AA818	9	6
C167R	Hub Cap with Oil Fitting, Front Wheel	AC119	13	14

# REPAIR PARTS FOR MODEL "AO" STREAMLINED TRACTOR TRANSMISSION CASE





A 403 A 1575

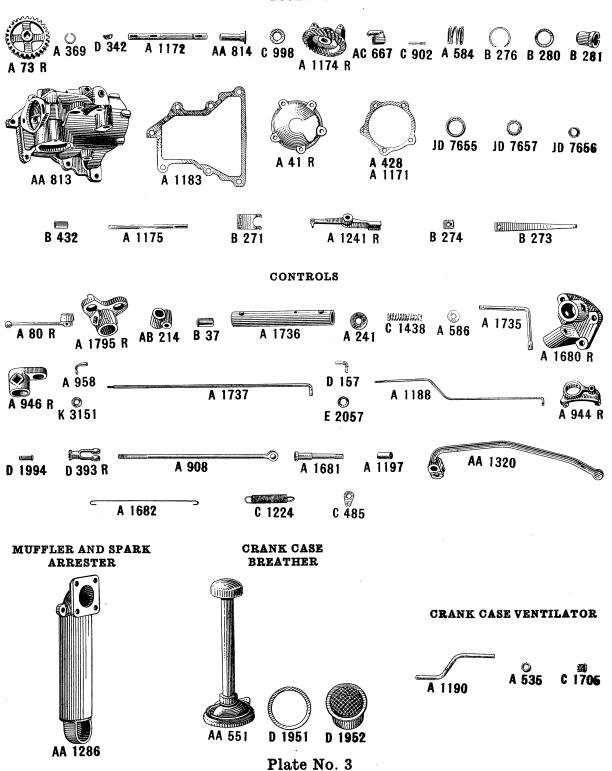
Plate No. 2

A 426

A 437

AA 229

#### GOVERNOR



### LUBRICATING SYSTEM AND OIL PUMP

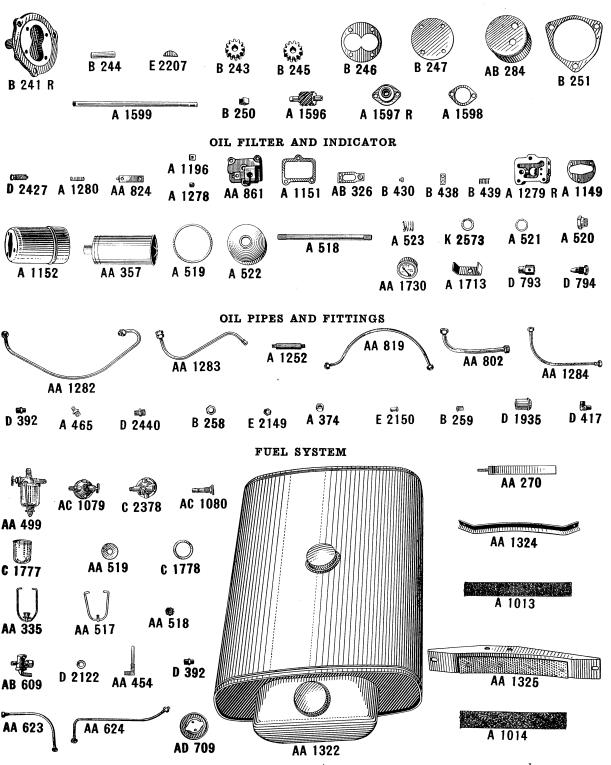


Plate No. 4


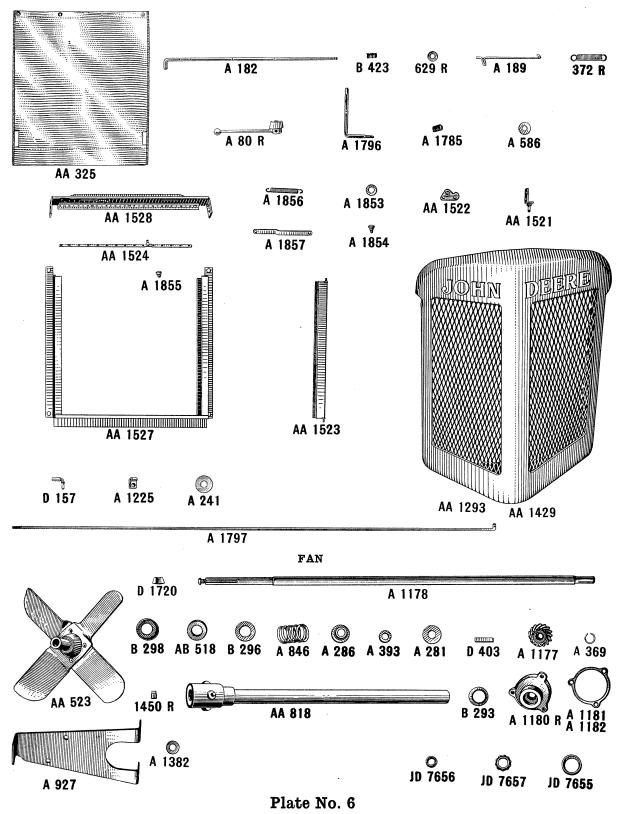


Plate No. 5

# REPAIR PARTS FOR MODEL "AO" STREAMLINED TRACTOR RADIATOR GUARD, CURTAIN, SHUTTER AND SHUTTER CONTROL



#### PULLEY

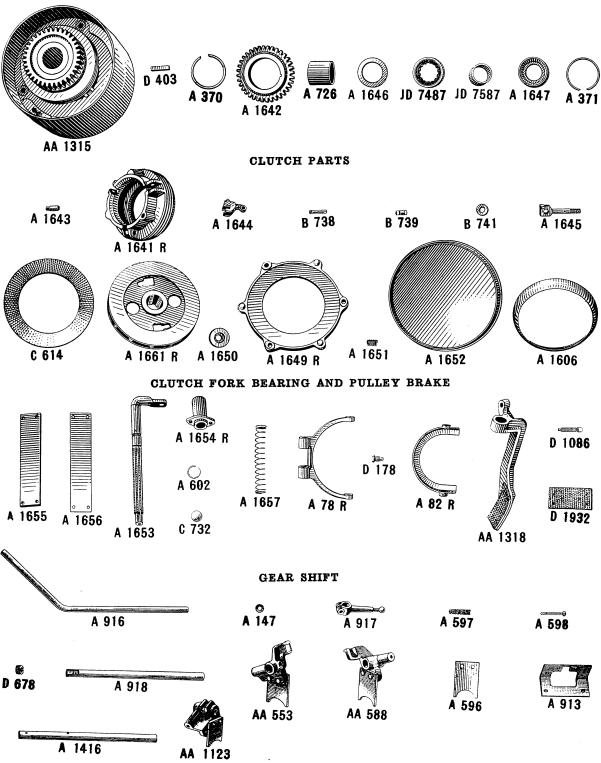
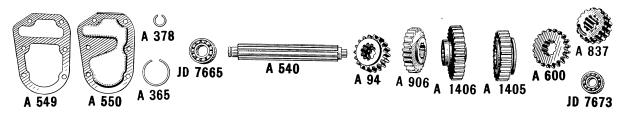
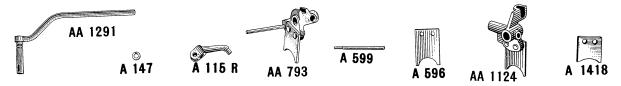


Plate No. 7

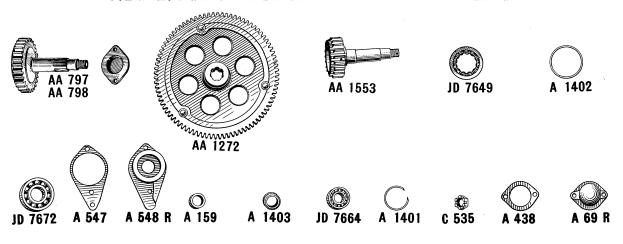
#### SLIDING GEAR SHAFT



#### OVERDRIVE GEAR SHIFT



#### OVERDRIVE GEAR AND SHAFT AND FIRST REDUCTION GEAR



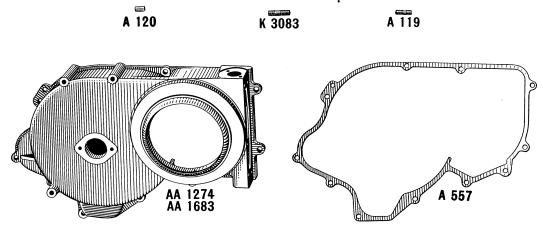
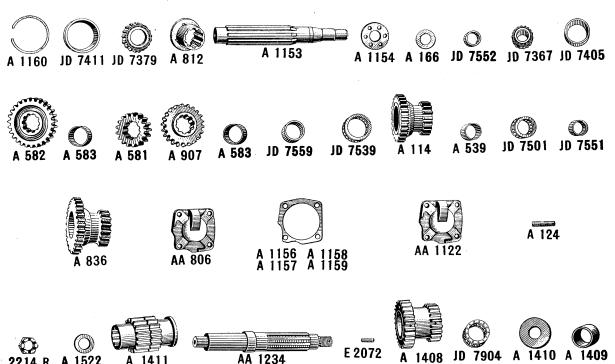


Plate No. 8

2214 R A 1522

### REPAIR PARTS FOR MODEL "AO" STREAMLINED TRACTOR

#### OVERDRIVE IDLER GEAR AND COUNTERSHAFT



#### DIFFERENTIAL

E 2072

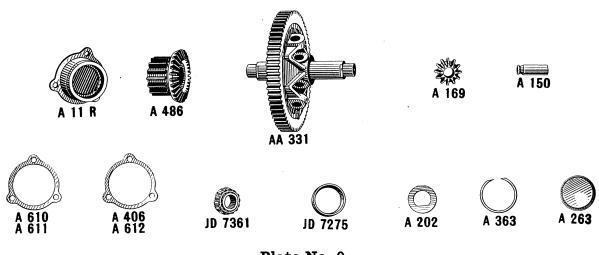
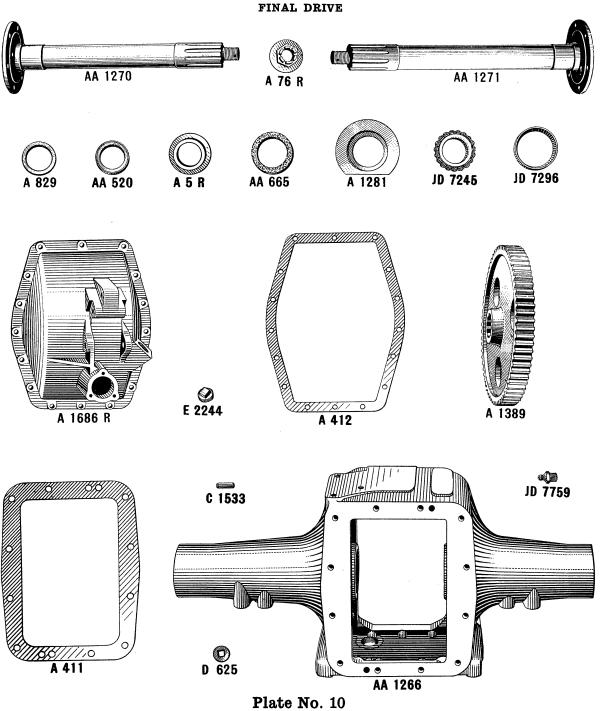


Plate No. 9

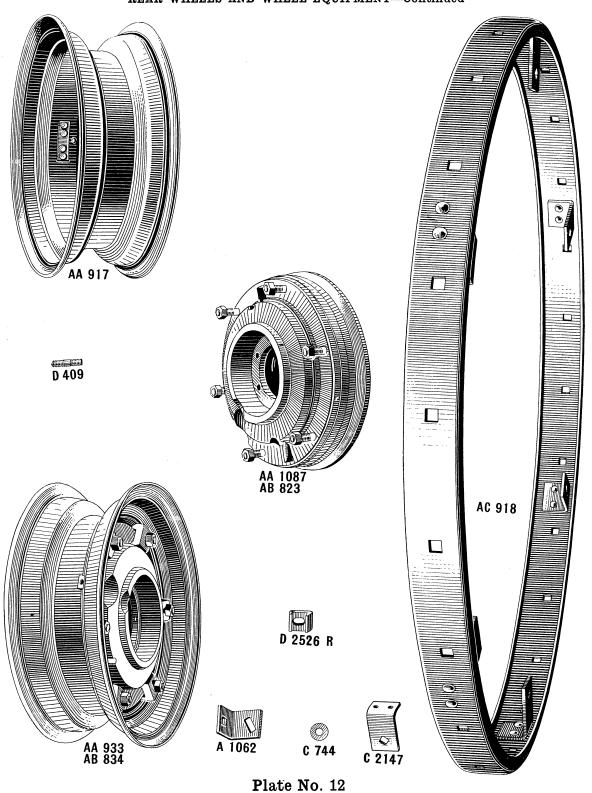


# REPAIR PARTS FOR MODEL "AO" STREAMLINED TRACTOR REAR WHEELS AND WHEEL EQUIPMENT



Plate No. 11

# REPAIR PARTS FOR MODEL "AO" STREAMLINED TRACTOR REAR WHEELS AND WHEEL EQUIPMENT—Continued



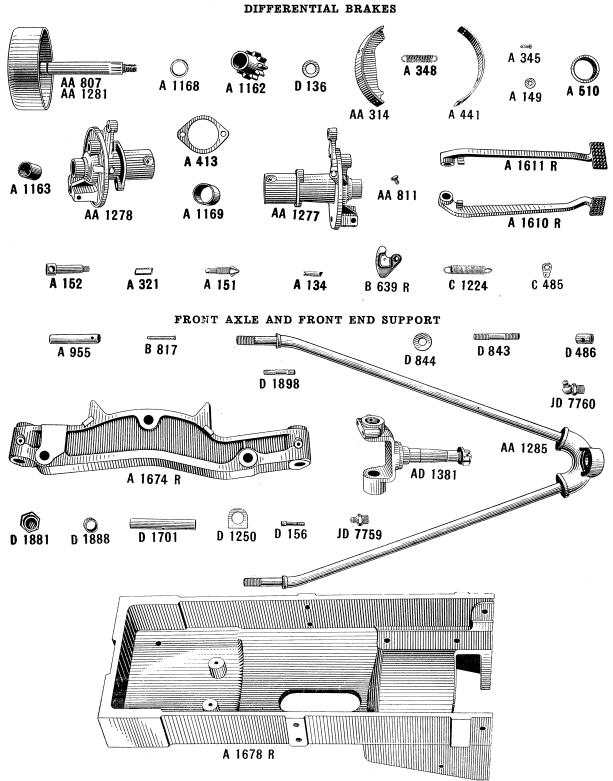
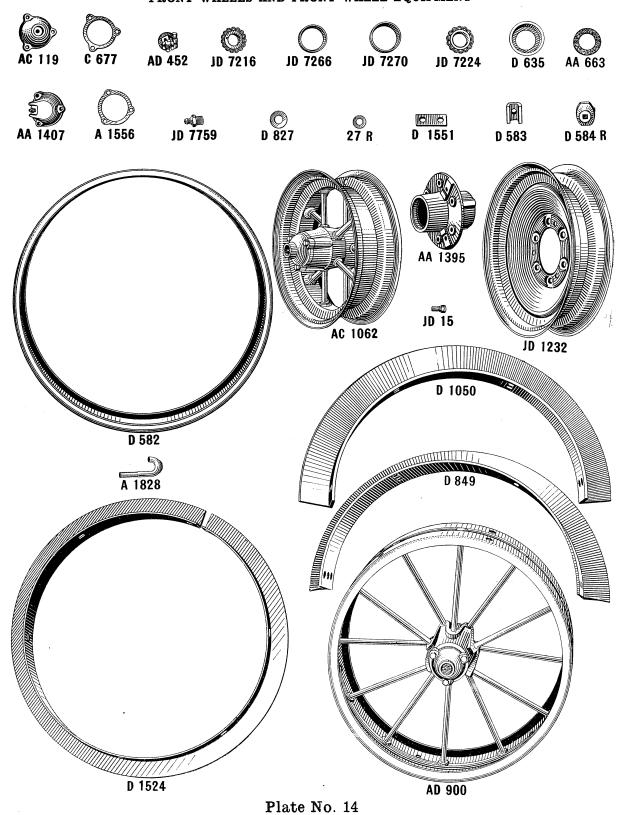


Plate No. 13

# REPAIR PARTS FOR MODEL "AO" STREAMLINED TRACTOR FRONT WHEELS AND FRONT WHEEL EQUIPMENT



### REPAIR PARTS FOR MODEL "AO" STREAMLINED TRACTOR STEERING PARTS JD 7759 C 1220 C 977 A 936 294 R A 934 AA 1605 A 940 A 1730 R A 1731 A 1732 A 1734 A 1733 R D 342 JD 7253 JD 7205 D 1766 R AA 567 D 1771 © C 840 C 838 A 1677 A 1676 **AA 971** DRAWBAR AND SEAT AA 380 0 C 1985 D 1797 ₫ A 333 A 619 A 1746 C 1982 R A 618 C 1980 B 847 B 845 AA 1355 A 334 A 507 A 850 R A 1739 A 1740 A 1741 **◎** B 111 AA 1353 AD 1606

Plate No. 15

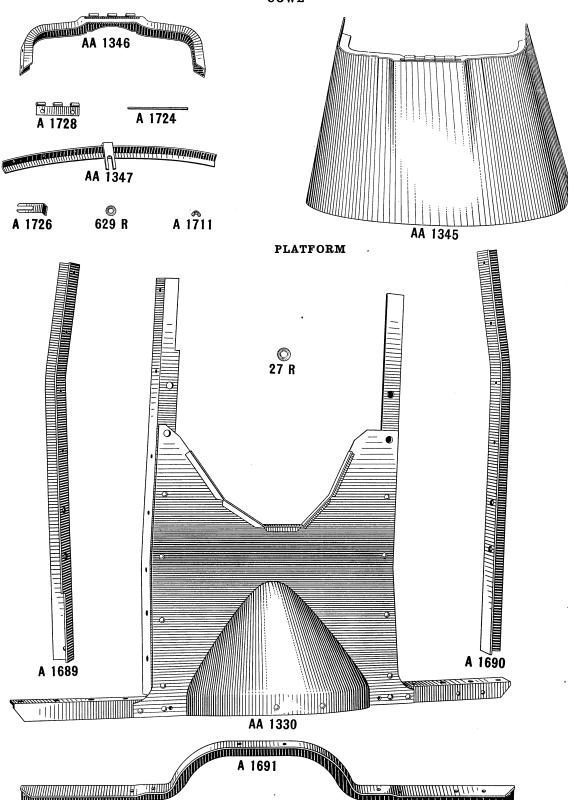


Plate No. 16

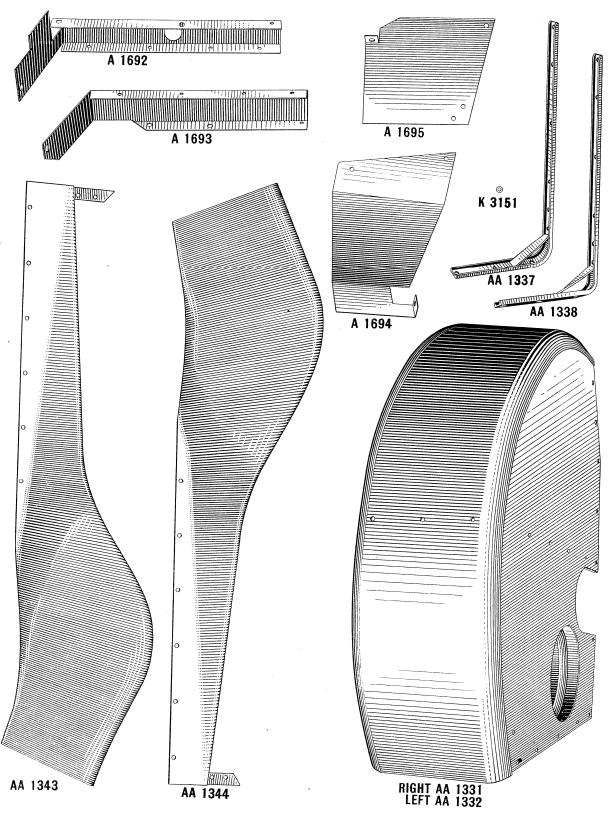


Plate No. 17

#### AIR CLEANER

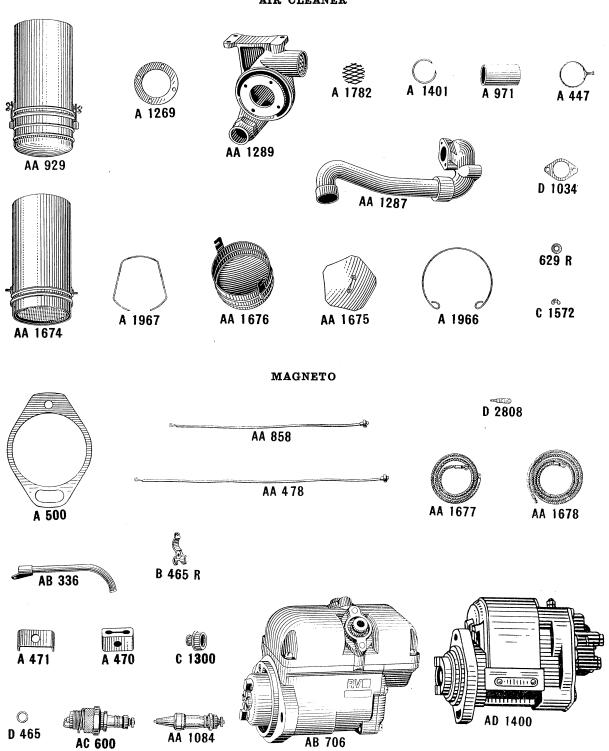
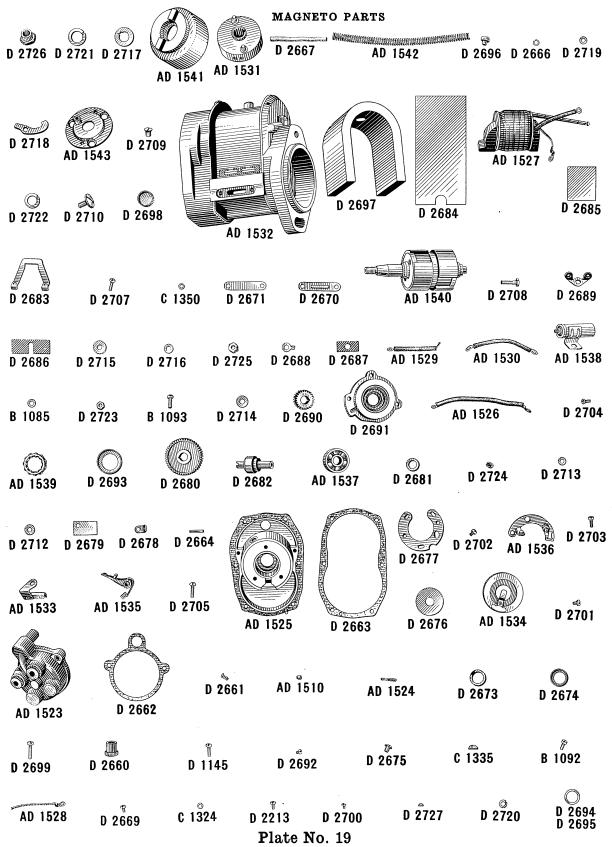
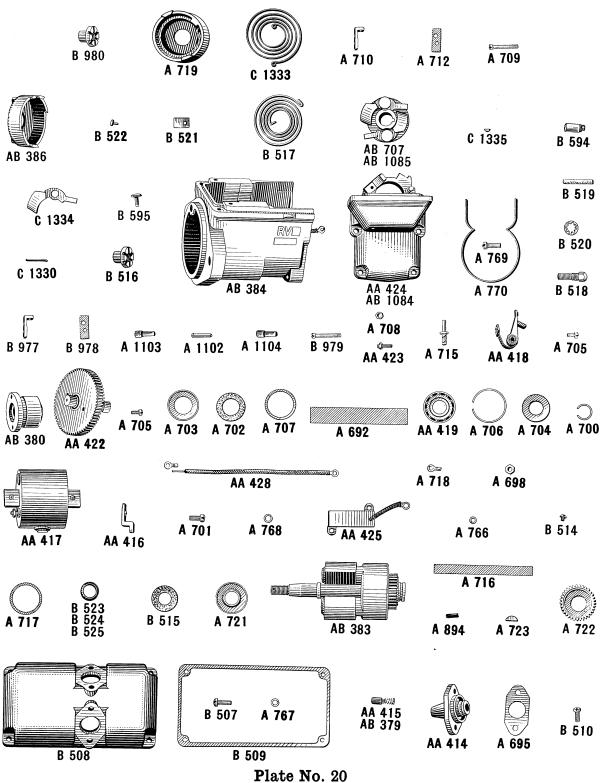


Plate No. 18



#### MAGNETO PARTS—Continued



# REPAIR PARTS FOR MODEL "AO" STREAMLINED TRACTOR CARBURETOR



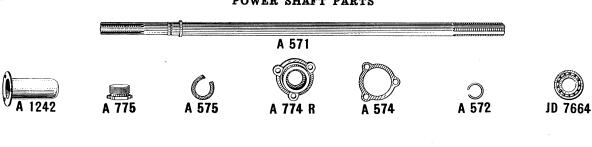
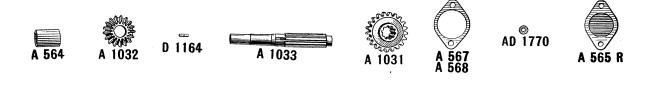



Plate No. 21

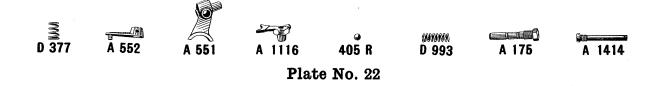


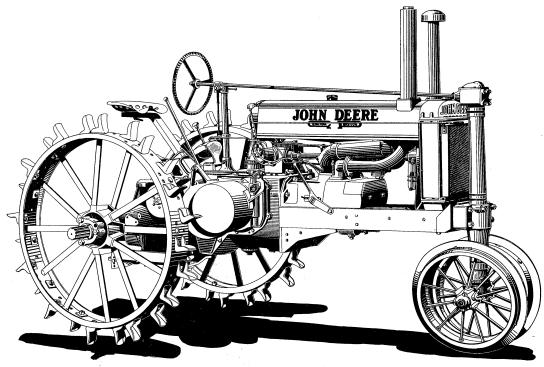












John Deere Model "G" Tractor

Part Number	NAME AND DESCRIPTION	Serial Number	Plate No.
	TRANSMISSION CASE		
A284	Stud, L. H. Main Bearing	G1000-	23
AF337	Case, F57R, Transmission, Main	G1000-	
C732	Welch Plug, in Underdrive Shifter Shaft Hole	G1000-	23
D409	Stud. Cylinder to Case	G1000-	23
D625	Pipe Plug, Transmission Oil Filler	G1000-	23
E2142	Pipe Plug, Transmission Case Drain	G1000-	23
F285R	Cover, Transmission Case	G1000-	23
F286	Gasket, Transmission Case Cover	G1000-	23
K3083	Stud. Gear Cover to Case	G1000-	23
1452R	Pipe Plug, Power Shaft Shifter Hole	G1000-	23
	ENGINE		
AA244	Spacer, Flywheel, with D2124 Cork Washer	G1000-	23
AF245	Flywheel, F36R, with Bolts	G1000-	23
AF251	Flywheel, F36R, with Bolts	G1000-	23
AF252	Housing, F66R, L. H. Main Bearing, with Cap	G1000-	23
AF378	Bushing, R. H. Main Bearing (2 Halves)	G1000-	23
AF379	Bushing, L. H. Main Bearing (2 Halves)	G1000-	23
B122	Dowel Pin, R. H. Main Bearing	G1000-	23
D2009	Pin, Flywheel Spacer Driving	G1000-	23
D2124	Washer, Flywheel Spacer Cork	G1000-	23
E2142	Pipe Plug, Crank Case Oil Drain	G1000-	23
F16R	Cover, Crank Case	G1000-	23
F17	Gasket, Crank Case Cover	G1000-	23
F68	Bolt, R. H. Main Bearing	G1000-	23
F69	Bolt, L. H. Main Bearing	G1000-	23
F70	Nut, Main Bearing Bolt	G1000-	23
F75	Shim, Main Bearing, Laminated	G1000-	23
F76	Gasket, L. H. Main Bearing Housing	G1000-	23
F77R	Cover, L. H. Main Bearing	G1000-	23
F78	Gasket, L. H. Main Bearing Cover	G1000-	23
1454R	Pipe Plug, in L. H. Main Bearing	G1000-	23

# **G** Tracto

# **INDEX**

# For Model "G" Tractor

SUBJECT	Page	SUBJECT Page
Air Cleaner	61	Illustrations of Repair Parts69
Brakes, Differential	57	
Breather, Crank Case		Lubricating System and Oil Pump51
Cam Followers	49	Magneto59
Cam Shaft	49	Magneto Parts59-60
Carburetor	60	Manifold49
Casting Numbers	68	Muffler and Exhaust Pipe50
Clutch Fork Bearing and Pulley		
<b>Bra</b> ke		Oil Filter and Indicator51
Clutch Parts	<b>54</b>	Oil Pipes and Fittings51
Connecting Rods		Overdrive Gear and Shaft and First Reduction Gear55
Cooling System		Overdrive Idler Gear55
Countershaft		
Crank Case Ventilator		Pedestal58
Crankshaft		Pistons, Connecting Rods and Crank- shaft49
Cylinder	49	Platform58
Cylinder Head, Manifold and Val	ves49	Power Lift Parts62-63
Differential	55	Power Shaft Parts61
Drawbar		Pulley53
Engine	48	Radiator Shutter53
Fan	53	<b>A</b>
Fenders	58	Seat
Final Drive	56	Sliding Gear Shaft54
Front End Support	58	Steering Parts58
Front Wheels and Front Wheel Equipment	57	<b>T</b> appets49
Fuel System		Tool Box and Tools61
		Transmission Case48
Gears, Overdrive and First Reduct		
Gear Shift		Valves49
Governor	50	
Hardware List	64-68	Wheel—Rear, Equipment56
Hood	52	Wheels, Rear

gr. 

Number	NAME AND DESCRIPTION	Serial Number	Plate No.
	PISTONS, CONNECTING RODS, CRANKSHAFT		
AF213	Piston, with Rings	G1000-	23
AF220	Connecting Rod. F5. Complete	G1000-	23
AF220	Connecting Rod, F5, Complete	41000	
	accompany order for New Rod in order to get the benefit of difference		
	in price between a New Rod and Exchange Rod. All orders received		1
	for "Exchange" Rod that are not accompanied with Old Rod will be		1
	filled with New Rod and billed at full price.		
AF224	Bolt, with Nut and Cotter, Connecting Rod	G1000-	23
AF242	Crankshaft, F34, with Gear and Inner Race	G1000-	23
AF398	Piston Rings (Set of 10)	G1000- G1000-	23
AF404	Bushing, Piston Pin (Set of 2)	G1000- G1000-	23
AF437	Piston with Rings (.045" oversize).	G1000- G1000-	23
	Piston Rings (.045" oversize) (Set of 10)	G1000- G1000-	23
AF438	Pin Dinter (Cut of 9)		23
AF440	Pin, Piston (Set of 2)	G1000-	23
AF441	Pin, Piston (.005" oversize) (Set of 2)	G1000-	
0342	Woodruff Key, in Crankshaft Gear	G1000-	23
D <b>2</b> 824	Snap Ring, Piston Pin	G1000-	23
77	Shim, Connecting Rod, Laminated	G1000-	23
735	Gear, Crankshaft	G1000-	23
			-
	CYLINDER	Q 4 4 5 5	1
F293	Cylinder, F48R, with Studs	G1000-	24
D1865	Cock, Compression Relief	G1000-	24
56	Stud, Cylinder Head	G1000-	24
`64	Gasket, Cylinder to Case	G1000-	24
	CYLINDER HEAD, MANIFOLD, VALVES		1
D1769	Lead Washer, Cylinder Head Stud	G1000-	24
F294	Cylinder Head, F49R, with Valves, Complete	G1000-	
F422	Cylinder Head, F49R, with Valve Guides and Studs	G1000	24
2239	Stud. Short. 1/2"x5-1/8". Manifold	G1000-	24
01720	Lock Washer (Half), Valve Stem	G1000-	24
C2142	Lock Washer (Half), Valve Stem	G1000-	24
F50R	Guide, Valve	G1000-	24
F51	Valve, Intake	G1000-	24
752	Valve, Exhaust	G1000-2600	24
753	Spring, Valve.	G1000-	24
F54	Cap, Valve Spring.	G1000-	24
755	Gasket, Cylinder Head	G1000-	$\overline{24}$
756	Stud, Cylinder Head	G1000-	$\overline{24}$
787	Pipe, Cylinder Head Water Inlet.	G1000-	$\frac{1}{24}$
136R	Manifold	G1000- G1000-	$\frac{24}{24}$
13010	Gasket, Manifold	G1000-	$\frac{24}{24}$
7138	Stud, Long, 1/2"x6" Manifold.	G1000- G1000-	$\frac{24}{24}$
	Study Long, 1/2 xo Wannold		24
`389	Valve, Exhaust	G2601-	24
21R	Gasket, Carburetor to Manifold	G1000-	24
	CAM SHAFT		1
355		G1000	24
.425	Spring, Cam Shaft Thrust		24
	Gasket, Cam Shaft Bearing Housing	G1000-	
A227	Housing, A31R, Cam Shaft Bearing	G1000-	24
F428	Gear, Cam Shaft, with Stud and Nut	G1000-	24
120	Cam Shaft	G1000-	24
122	Plate, Cam Shaft Gear Locking	G1000-	24
`123	Capscrew, Cam Shaft Gear Locking	G1000	24
393	Stud, Cam Shaft Gear	G1000-	24
D7250	Cup, Cam Shaft Bearing	G1000-	24
D7358	Cone, Cam Shaft Bearing	G1000-	24
	CAM FOLLOWERS		1
.178	Support, Cam Follower Guide	G1000-	24
124	Cam Follower.	G1000-	24
125R	Guide, Cam Follower	G1000-	24
	TAPPETS		
	Nut, Tappet Lever Oiler Pipe Packing	G1000-	24
172			
	Washer, Tappet Lever Shaft	G1000-	24
172 1260 1602	Washer, Tappet Lever Shaft. Snap Ring, Tappet Lever Shaft.		24 24

Part Number	NAME AND DESCRIPTION	Serial Number	Plate No.
	TAPPETS—Continued		
AF275	Cover, F128R, Tappet Lever, with Oil Trough	G1000-	24
B216	Washer, Tappet Oiler Pipe Packing	G1000-	$\frac{1}{24}$
D376	Spring, Tappet Cher Tipe Lacking  Spring, Tappet Lever Spacer	G1000-	$\frac{24}{24}$
F126	Rod, Tappet	G1000-	$\frac{5}{24}$
F127	Lever, Tappet	G1000-	$\frac{1}{24}$
F129	Gasket, Tappet Lever Cover	G1000- G1000-	$\frac{24}{24}$
F130	Gasket, Tappet Lever Cover Stud.	G1000-	$\frac{51}{24}$
F131	Cap Nut, Steel, on Tappet Lever Cover Studs	G1000-	$\frac{24}{24}$
F132	Pipe, Tappet Lever Oiler.	G1000-	$\frac{1}{24}$
F133	Shaft, Tappet Lever	G1000-	$\frac{1}{24}$
F134R	Bracket, Tappet Lever Shaft	G1000-	$\frac{1}{24}$
F135	Trough, Tappet Lever Oil	G1000-	$\frac{51}{24}$
F158	Stud, Tappet Lever Bracket.	G1000-	$\frac{1}{24}$
F354	Gasket, Tappet Lever Oil Trough	G1000- G1000-	$\frac{24}{24}$
F357	Elbow, Tappet Lever Pressure Oil Line.	G1000- G1000-	$\frac{24}{24}$
r 551	Libow, Tappet Lever Fressure On Line	G1000-	24
A A 9.00	MUFFLER AND EXHAUST PIPE	C1000	25
AA300 AF238	MufflerExhaust Pipe with Flange	G1000- G1000-	$\begin{vmatrix} 25\\25 \end{vmatrix}$
<b>-</b>			
A369	GOVERNOR Snop Ping Covernor Shoft	G1000-	25
A584	Snap Ring, Governor Shaft	G1000- G1000-	25
A364 AA814	Spring, Governor Bearing	G1000- G1000-	$\frac{25}{25}$
	Sleeve, Governor Shaft		25
AC667 AF267	Weight, Governor	G1000-	25
B271	Case, Governor, F104R, with Lever Shaft Bushing	G1000- G1000-	$\frac{25}{25}$
B272R	Lever, Inside Governor	G1000- G1000-	25
B274	Arm, Governor	G1000- G1000-	25
B276	Clamp, Speed Change Spring.	G1000- G1000-	25
B280	Snap Ring, Governor Bearing	G1000- G1000-	25
B281		G1000- G1000-	25
B432	Flange, Magneto DriveBushing, Governor Lever Shaft	G1000- G1000-	25
C902	Pin, Governor Weight	G1000-	25
C998	Bearing, Governor Thrust	G1000- G1000-	25
D342	Woodruff Key, in Governor Drive Gear.	G1000- G1000-	25
F105	Shaft, Governor	G1000- G1000-	25
F106	Shaft, Governor Lever.	G1000- G1000-	25
F107R	Gear, Governor Drive.	G1000- G1000-	25
F107R	Housing, Left Governor Bearing	G1000- G1000-	25
F1091	Gasket, Left Governor Bearing Housing (1/32" Thick)	G1000- G1000-	25
F110	Gasket, Left Governor Bearing Housing (.005"006" Thick)	G1000- G1000-	25
F111	Gasket, Left Governor Bearing Housing (.005006 Thick)	G1000- G1000-	25
F113	Gear, Fan Drive Bevel	G1000- G1000-	25
F358	Gasket, Governor Case.		25
JD7655	Cup, Governor Shaft Bearing.	G1000-	25
JD7656	Cone, Governor Shaft Bearing.	G1000- G1000-	25
JD7657	Balls and Retainer, Governor Shaft Bearing.	G1000- G1000-	25
629R	Washer, Magneto to Governor Case.	G1000-	25
	CONTROLS		
A80R	Lever, Speed Control Hand	G1000-	25
A183	Rod, Clutch Operating.	G1000-	25
A241	Washer, Speed Control Shaft, Upper	G1000-	$\overline{25}$
A586	Washer, Speed Control Shaft, Lower.	G1000-	$\overline{25}$
A1197	Bushing, Clutch Lever Pivot.	G1000-	25
A1491	Spring, Speed Change, Flat	G1000- G1000-	25
AD1360	Lever, Clutch Operating, with Pivot Bushing.	G1000-	25
B390R	Bracket, Speed Control Shaft	G1000- G1000-	25
B392R	Bracket, Steering Shaft Bearing.	G1000-	25
C1438	Spring, Speed Control Shaft	G1000-	25
D157	End, Speed Control Rod.	G1000-	25
D157	End, Speed Control Rod.	G1000-	25
D393R	Yoke, Clutch Operating Rod.	G1000- G1000-	25
D1994	Pin, Clutch Operating Rod Yoke	G1000-	25
D2031	Bolt, Clutch Operating Hand Lever Pivot	G1000- G1000-	25
E2057	Washer on Speed Control Red	G1000-	25
E2057 E2057	Washer, on Speed Control Rod	G1000- G1000-	25
114VU	Washer, on Throttle Rod	G1000- G1000-	25
F119	Rod, Carburetor Throttle		

Part Number	NAME AND DESCRIPTION	Serial Number	Plate No.
	CONTROLS—Continued		
F147	Support, Steering Shaft, Rear	G1000-	25
F148 F149	Shaft, Speed Control	G1000- G1000-	$\begin{array}{ c c }\hline 25\\25\\ \end{array}$
	CRANK CASE BREATHER	<b>G</b> 1000	0.5
AA551	Breather Stack, Complete	G1000- G1000-	$egin{array}{c} 25 \ 25 \end{array}$
$\begin{array}{c} D1951 \\ D1952 \end{array}$	Gasket, Filter Core	G1000- G1000-	$\frac{25}{25}$
	CRANK CASE VENTILATOR	G + 000	0.5
A535	Packing, Ventilator Pipe	G1000- G1000-	25 25
$\begin{array}{c} C1705 \\ F18 \end{array}$	Nut, Ventilator Pipe PackingPipe, Ventilator	G1000- G1000-	$\begin{vmatrix} 25\\25 \end{vmatrix}$
	LUBRICATING SYSTEM—OIL PUMP	<b></b> .	
A1596	Gear, Oil Pump Drive	G1000-	26
A1597R A1598	Bearing, Oil Pump Drive Gear Gasket, Oil Pump Drive Gear Bearing	G1000- G1000-	$\begin{vmatrix} 26\\26 \end{vmatrix}$
AB284	Strainer, Screen, Complete, Oil Pump	G1000- G1000-	$\frac{26}{26}$
B241R	Body, Oil Pump	G1000-	26
B243	Gear, Oil Pump Drive—Bottom	G1000-	26
B244	Shaft, Oil Pump Idler Gear	G1000-	26
B245	Gear, Oil Pump Idler	G1000-	$egin{array}{c} 26 \ 26 \end{array}$
$egin{array}{c}  ext{B246} \  ext{B247} \end{array}$	Gasket, Oil Pump Cover	G1000- G1000-	26
B250	Coupling, Oil Pump Drive Shaft.	G1000-	26
B251	Gasket, Oil Pump to Case.		26
E2207	Key, Oil Pump Drive Shaft	G1000-	26
F95	Shaft, Oil Pump Drive	G1000-	26
A F4.0	OIL FILTER AND INDICATOR	G1000-	26
A518 A519	Stud, Oil Filter	G1000- G1000-	26
A520	Nut. Oil Filter Bottom.	G1000-	26
A521	Gasket, Oil Filter Bottom Nut	G1000-	26
A522	Bottom, Oil Filter	G1000-	26
A523	Spring, Oil Filter Bottom	G1000- G1000-	$\begin{vmatrix} 26\\26 \end{vmatrix}$
A1149 A1152	Gasket, Oil Filter Head to Filter Body	G1000- G1000-	26
A1278	Bushing, Oil Relief.	G1000-	26
A1280	Spring, Oil Relief Valve (Coil)	G1000-	26
AA357	Element, Oil Filter	G1000-	26
AA824	Leaf Spring, Relief Valve, with Centering Button	G1000- G1000-	$\begin{vmatrix} 26\\26 \end{vmatrix}$
$egin{array}{c} AB292 \ AB326 \end{array}$	Gauge, Complete, Oil IndicatorLeaf Spring, Oil Filter, with Centering Button	G1000- G1000-	26
AF260	Cover, Oil Filter Head with Bushing and Relief Spring	G1000-	26
B430	Pilot, Oil Filter Leaf Spring	G1000-	26
B438	Clip, Oil Filter Leaf Spring	G1000-	$\begin{vmatrix} 26 \\ 26 \end{vmatrix}$
B439 B1136	Spring, By-Pass Valve (Coil)	G1000- G1000-	26
B1136 B1137	Screw, Pressure Regulating		26
D186	Dowel, in Oil Filter Head.	G1000-	26
D793	Body, Crank Case Oil Level Cock	G1000-	26
D794	Plug, Crank Case Oil Level Cock	G1000-	26
F96R F98	Head, Oil Filter Gasket, Oil Filter Head Cover	G1000- G1000-	$\begin{array}{ c c } 26 \\ 26 \end{array}$
K2573	Washer, Oil Filter Bottom Nut.	G1000-	26
	OIL PIPES AND FITTINGS		
A374	Nut, Solder Bushing, Governor Oil Line	G1000-	26
A465	Body, Solder Bushing, Governor Oil Line to Filter Head	G1000-	26
AF262	Oil Line, Pump Discharge	G1000-   G1000-	$egin{array}{c} 26 \ 26 \end{array}$
AF263 AF264	Oil Line, R. H. Main BearingOil Line, L. H. Main Bearing	G1000- G1000-	26
AF265	Oil Line, Governor	G1000-	26
AF391	Oil Pressure Line, Tappet Lever	G1000-	26
B258	Nut. Solder Bushing, 1/2"	G1000-	26
B259	Gland, Solder Bushing, on Oil Pump Discharge Line	G1000-	26
D092	Main Bearings	G1000-	26
D392	Body, Solder Bushing, R. and L. Main Bearing Oil Lines to R. and L.		

Part Number	NAME AND DESCRIPTION	Serial Number	Pla No
	OIL PIPES AND FITTINGS—Continued		
D392	Rody Solder Dyshing D and I Main Design Oil Line ( Pill II	01000	0.0
D1935	Body, Solder Bushing, R. and L. Main Bearing Oil Lines to Filter Head	G1000-	26
D2440	Gland, Solder Bushing, Governor Oil Line	G1000-	26
	Body, Solder Bushing Oil Pump Discharge Line to Filter Head.	G1000-	26
D2440	Body, Solder Bushing, Oil Pump Discharge Line to Pump Body.	G1000-	26
E2149	Nut, Solder Bushing, Main Bearing Oil Lines.	G1000-	26
E2150	Gland, Solder Bushing, Main Bearing (i) Lines	G1000-	26
E2157	Nut, Solder Bushing, Tappet Lever Oil Pressure Line	G1000-	26
$\Xi 2158$	Gland, Solder Bushing, Tappet Lever Oil Pressure Line	G1000-	26
7355	Bushing, Governor Oil Line	G1000-	26
	FUEL SYSTEM		
11013	Cushion, Fuel Tank Front Support	G1000-	26
AA270	Strap, Fuel Tank.	G1000-	26
AA335	Clamp, Fuel Filter Bowl Adjusting	G1000-	26
AA454	Gasoline Strainer, Complete.		
A499	Filter Fuel	G1000-	26
AA517	Filter, Fuel	G1000-	26
A518	Bail, Fuel Filter Bowl	G1000-	26
	Nut, with Washer, Fuel Filter Adjusting.	G1000-	26
A519	Screen, Fuel Filter	G1000-	26
AB609	Cock, Three-Way	G1000-	26
C1079	Body, Fuel Filter, with Valve	G1000-	$2\epsilon$
C1080	Valve, Fuel Filter Bowl	G1000-	26
D709	Cap. Easy-On Filler	G1000-	26
AF226	Tank, Fuel, with Caps.	G1000-	26
AF228	Support, Fuel Tank, Front, with Cushion.	G1000- G1000-	26
F229	Support Fuel Tank, Profit, with Cushion		
F230	Support, Fuel Tank, Rear, with Cushion.	G1000-	26
F231	Gasoline Line.	G1000-	26
	Fuel Line.	G1000-	26
1777	Bowl, Fuel Filter, Glass	G1000-	26
21778	Gasket, Fuel Filter, Cork	G1000-	26
2378	Body, Fuel Filter	G1000-	26
0392	Body, Solder Busning, Fuel Line	G1000-	26
02122	Packing Washer, Three-Way Cock	G1000-	26
E2149	Nut, Solder Bushing, on Gasoline Line.	G1000-	26
E2149	Nut, Solder Bushing, on Fuel Line.		26
22150	Glond Solder Rushing on Fuel Line	G1000-	
22150	Gland, Solder Bushing, on Fuel Line.	G1000-	26
28	Gland, Solder Bushing, on Gasoline Line.	G1000-	26
20	Cushion, Fuel Tank Rear Support	G1000-	26
1890	HOOD Cuido Shuttor Control Pod	01050	
F232	Guide, Shutter Control Rod.	G1379-	1
21573	Hood, Complete	G1000-	27
	1 Clip Hood	G1000-	27
0478	Rivet, Shutter Control Rod Guide to Hood	G1000-	
784	Bracket, Hood Clip	G1000-2199	27
381	1 Bracket, Hood Clip, R. H	G2200-	2'
382	Bracket, Hood Clip, L. H.	G2200-	2'
	COOLING SYSTEM		
1247	Bracket, Heat Indicator	G1000-	27
1248	Busning, Heat Indicator Tube	G1000-	2
A883	Indicator, fleat, Complete	G1000-	$\frac{1}{2}$
.D86	Cap, Radiator, Complete	G1000- G1000-	2
D97	Head with Stud, Radiator Filler		2
F255	Pina F03R Unper Water	G1000-	
F257	Pipe, F93R, Upper Water.	G1000-	2
F427	Core, Radiator.	G1000-	2
126	Inlet, F383R, Radiator Water	G1000-	2
	Bame, Radiator Cap	G1000-	2
319R	1 Cap. Radiator Filler	G1000-	2
0362	Ulamp Dar, Radiator Filler Can	G1000-	2
0473	Gasket, Radiator Filler Cab	G1000-	2
01138	Nut, on Heat Indicator Stud	G1000-	2
`79R	Tank, Radiator Top.	G1000-	2
'80R	Tank, Radiator Bottom		2
'81R	Sides Redictor	G1000-	
<b>'82</b>	Sides, Radiator	G1000-2600	
`83	Strap. Radiator	G1000-2600	2
03 '86	Gasket, Radiator Core Top and Bottom	G1000-	2
	Gasket, Radiator Water Inlet.	G1000-	2
'87	Pipe, Radiator Bottom Outlet	G1000-	2

F90         Clamp, Upper and Lower Water Pipe Hose.         G10           F94         Pipe, Lower Water.         G10           F874         Hose, Upper Water Pipe.         G22           F391         Sides, Radiator.         G26           F391         Strap, Radiator.         G26           F398         Plate, Heat Baffle.         G31           RADIATOR SHUTTER           A1785         Spring, Shutter Control Lever.         G10           A1787R         Bracket, Shutter Control.         G10           A17853         Washer, on Bell Crank and Stud.         G10           A1854         Rivet, Bell Crank and Stud.         G10           A1855         Rivet, Operating Bar to Shutter.         G10           A1856         Spring, Shutter.         G10           A1855         Spring, Shutter.         G10           A1856         Spring, Shutter.         G10           A1856         Spring, Shutter.         G10           A1852         Bell Crank Bracket and Stud.         G10           AF385         Shutter Blade and Pivot Pin.         G10           AF386         Frame and Bearing Strip.         G10           AF388         To Tie Bar and Stud.         G10 <t< th=""><th>Serial Number</th></t<>	Serial Number
Pipe, Cylinder Head Inlet.   G10	And Andrews
Hose, Lower Water Pipe   G10	00-
Hose, Upper Water Pipe.   G10	
Clamp, Upper and Lower Water Pipe Hose.   G10	00-2199
Pipe, Lower Water   Gi0	
Gasket, Cylinder Water Pipe Outlet.   Gasket, Cylinder Water Pipe   G22	
Sides, Radiator   G28	
Strap, Radiator.   G26	
Plate,   Heat Baffle	
RADIATOR SHUTTER	
1785	10-
1786R         Lever, Shutter Control.         G10           1787R         Bracket, Shutter Control.         G10           1853         Washer, on Bell Crank to Operating Link.         G10           1854         Rivet, Operating Bar to Shutter.         G10           1855         Rivet, Operating Bar to Shutter.         G10           1856         Spring, Shutter.         G10           A1521         Bell Crank Bracket and Stud.         G10           A1522         Bell Crank and Bushing.         G10           F385         Shutter Blade and Pivot Pin.         G10           F385         Shutter Blade and Pivot Pin.         G10           F387         Operating Bar and Stud.         G10           F387         Top Tie Bar and Bearing Bar         G10           F387         Top Tie Bar and Bearing Bar         G10           F388         Top Tie Bar and Stud.         G10           F387         Operating Bar and Stud.         G10           F387         Optracting Bar and Stud.         G10           F480         Shutter Control Rod.         G10           F491         Washer, Radiator, Complete         G10           F402         Rad, Shutter Control Rod.         G10           F403 <td>00</td>	00
1787 R	
853         Washer, on Bell Crank and Stud.         G10           854         Rivet, Bell Crank to Operating Link.         G10           855         Rivet, Operating Bar to Shutter.         G10           856         Spring, Shutter.         G10           A1521         Bell Crank Bracket and Stud.         G10           A1522         Bell Crank and Bushing.         G10           7385         Shutter Blade and Pivot Pin.         G10           7385         Frame and Bearing Strip.         G10           7387         Operating Bar and Stud.         G10           7388         Top Tie Bar and Bearing Bar.         G10           7389         Shutter Radiator, Complete.         G10           157         End, Shutter Control Rod.         G10           2057         Washer, on Shutter Control Rod End.         G10           161         Rod, Shutter Control.         G10           164         Link, Bell Crank Operating.         G10           9R         Washer, Fan Bearing Packing.         G10           186         Retainer, Front Fan Bearing Packing.         G10           187         Shaft, Fan.         G10           1880         Packing, Fan Shaft Rear Bearing         G10           18	
854         Rivet, Bell Crank to Operating Link         G10           855         Rivet, Operating Bar to Shutter         G10           856         Spring, Shutter         G10           A1521         Bell Crank Bracket and Stud         G10           A4522         Bell Crank and Bushing         G10           F385         Shutter Blade and Pivot Pin         G10           F386         Frame and Bearing Strip         G10           F387         Operating Bar and Stud         G10           F388         Top Tie Bar and Bearing Bar         G10           F389         Shutter, Radiator, Complete         G10           157         End, Shutter Control Rod         G10           2057         Washer, on Shutter Control Rod End         G10           81         Rod, Shutter Control         G10           844         Link, Bell Crank Operating         G10           87         Washer, Shutter Control Lever Spring         G10           881         Retainer, Front Fan Bearing Packing         G10           886         Retainer, Front Fan Bearing Packing         G10           887         Packing, Fan Shaft Rear Bearing         G10           888         Gasaket, Fan Shaft Rear Bearing         G10 <tr< td=""><td></td></tr<>	
Rivet, Operating Bar to Shutter	
Spring   Shutter   G10	
Bell Crank Bracket and Stud.   G10	
Bell Crank and Bushing	
Shutter Blade and Pivot Pin   G10   G10   G10   G1886   Frame and Bearing Strip   G10   G10   G10   G1888   Top Tie Bar and Stud   G10   G10   G10   G10   G10   G10   G10   G10   G10   G10   G10   G10   G10   G10   G10   G10   G10   G10   G10   G10   G10   G10   G10   G10   G10   G10   G10   G10   G10   G10   G10   G10   G10   G10   G10   G10   G10   G10   G10   G10   G10   G10   G10   G10   G10   G10   G10   G10   G10   G10   G10   G10   G10   G10   G10   G10   G10   G10   G10   G10   G10   G10   G10   G10   G10   G10   G10   G10   G10   G10   G10   G10   G10   G10   G10   G10   G10   G10   G10   G10   G10   G10   G10   G10   G10   G10   G10   G10   G10   G10   G10   G10   G10   G10   G10   G10   G10   G10   G10   G10   G10   G10   G10   G10   G10   G10   G10   G10   G10   G10   G10   G10   G10   G10   G10   G10   G10   G10   G10   G10   G10   G10   G10   G10   G10   G10   G10   G10   G10   G10   G10   G10   G10   G10   G10   G10   G10   G10   G10   G10   G10   G10   G10   G10   G10   G10   G10   G10   G10   G10   G10   G10   G10   G10   G10   G10   G10   G10   G10   G10   G10   G10   G10   G10   G10   G10   G10   G10   G10   G10   G10   G10   G10   G10   G10   G10   G10   G10   G10   G10   G10   G10   G10   G10   G10   G10   G10   G10   G10   G10   G10   G10   G10   G10   G10   G10   G10   G10   G10   G10   G10   G10   G10   G10   G10   G10   G10   G10   G10   G10   G10   G10   G10   G10   G10   G10   G10   G10   G10   G10   G10   G10   G10   G10   G10   G10   G10   G10   G10   G10   G10   G10   G10   G10   G10   G10   G10   G10   G10   G10   G10   G10   G10   G10   G10   G10   G10   G10   G10   G10   G10   G10   G10   G10   G10   G10   G10   G10   G10   G10   G10   G10   G10   G10   G10   G10   G10   G10   G10   G10   G10   G10   G10   G10   G10   G10   G10   G10   G10   G10   G10   G10   G10   G10   G10   G10   G10   G10   G10   G10   G10   G10   G10   G10   G10   G10   G10   G10   G10   G10   G10   G10   G10   G10   G10   G10   G10   G10   G10   G10   G10   G10   G10   G10   G10   G10   G10   G10   G10	
Frame and Bearing Strip.   G10	
Operating Bar and Stud.   G10	
Top Tie Bar and Bearing Bar   G10	
Shutter, Radiator, Complete	
End, Shutter Control Rod	00–
Washer, on Shutter Control Rod End.   G10	00–
Washer, on Shutter Control Rod End.   G10	00
	00-
Washer, Shutter Control Lever Spring   G10	00-
FAN   Washer, Fan Bearing Packing   G10	00-
281         Washer, Fan Bearing Packing         G10           286         Retainer, Front Fan Bearing Packing         G10           369         Snap Ring, Fan Shaft Rear End         G10           384         Spring, Fan Shaft Rear Bearing         G10           3846         Spring, Fan Bearing Take-Up         G10           3176         Shaft, Fan         G10           3181         Housing, Fan Shaft Rear Bearing Housing (.015" Thick)         G10           3181         Gasket, Fan Shaft Rear Bearing Housing (.006" Thick)         G10           3181         Gasket, Fan Shaft Rear Bearing Housing (.006" Thick)         G10           4817         Housing, Fan Shaft Bearing Housing (.006" Thick)         G10           4817         Housing, Fan Shaft Bearing, with Support Tube         G10           8518         Washer, Felt, Front Fan Bearing         G10           F415         Fan Blades with Hub, Complete         G22           F417         Fan Assembly (Fan, Shroud, Radiator Inlet and Bottom Tank)         G10           293         Packing, Fan Shaft Support Tube         G10           294         Washer, Fan Shaft Bearing Packing         G10           342         Woodruff Key, Fan Drive Bevel Gear         G10           403         Key, Fan Drive, Bevel Pin	00-
281         Washer, Fan Bearing Packing         G10           286         Retainer, Front Fan Bearing Packing         G10           369         Snap Ring, Fan Shaft Rear End         G10           384         Spring, Fan Shaft Rear Bearing         G10           3846         Spring, Fan Bearing Take-Up         G10           3176         Shaft, Fan         G10           3181         Housing, Fan Shaft Rear Bearing Housing (.015" Thick)         G10           3181         Gasket, Fan Shaft Rear Bearing Housing (.006" Thick)         G10           3181         Gasket, Fan Shaft Rear Bearing Housing (.006" Thick)         G10           4817         Housing, Fan Shaft Bearing Housing (.006" Thick)         G10           4817         Housing, Fan Shaft Bearing, with Support Tube         G10           8518         Washer, Felt, Front Fan Bearing         G10           F415         Fan Blades with Hub, Complete         G22           F417         Fan Assembly (Fan, Shroud, Radiator Inlet and Bottom Tank)         G10           293         Packing, Fan Shaft Support Tube         G10           294         Washer, Fan Shaft Bearing Packing         G10           342         Woodruff Key, Fan Drive Bevel Gear         G10           403         Key, Fan Drive, Bevel Pin	
286         Retainer, Front Fan Bearing Packing         G10           369         Snap Ring, Fan Shaft Rear End         G10           383         Packing, Fan Shaft Rear Bearing         G10           846         Spring, Fan Bearing Take-Up         G10           1176         Shaft, Fan         G10           1180R         Housing, Fan Shaft Rear Bearing         G10           1181         Gasket, Fan Shaft Rear Bearing Housing (.015" Thick)         G10           1182         Gasket, Fan Shaft Rear Bearing Housing (.006" Thick)         G10           1817         Housing, Fan Shaft Rear Bearing Housing (.006" Thick)         G10           1818         Gasket, Fan Shaft Rear Bearing Housing (.006" Thick)         G10           1819         Gasket, Fan Shaft Rear Bearing Housing (.006" Thick)         G10           1810         Gasket, Fan Shaft Rear Bearing Housing (.006" Thick)         G10           1811         Gasket, Fan Shaft Bearing Packing (.006" Thick)         G10           1811         Fan Assembly (Fan, Shroud, Radiator Inlet and Bottom Tank)         G10           1812         Fan Shaft Bearing Packing         G10           1829         Retainer, Fan Shaft Bearing Packing         G10           1840         Woodruff Key, Fan Drive Bevel Gear         G10	00-
369         Snap Ring, Fan Shaft Rear End         G10           393         Packing, Fan Shaft Rear Bearing         G10           1176         Spring, Fan Bearing Take-Up         G10           1180R         Housing, Fan Shaft Rear Bearing         G10           1181         Gasket, Fan Shaft Rear Bearing Housing (.015" Thick)         G10           1182         Gasket, Fan Shaft Rear Bearing Housing (.006" Thick)         G10           A817         Housing, Fan Shaft Bearing, with Support Tube         G10           B518         Washer, Felt, Front Fan Bearing         G10           F415         Fan Blades with Hub, Complete         G22           F417         Fan Assembly (Fan, Shroud, Radiator Inlet and Bottom Tank)         G10           293         Packing, Fan Shaft Support Tube         G10           296         Washer, Fan Shaft Bearing Packing Retainer         G10           298         Retainer, Fan Shaft Bearing Packing         G10           342         Woodruff Key, Fan Drive Bevel Gear         G10           403         Key, Fan Drive, Bevel Pinion         G10           1720         Lock Washer (Half) Fan Shaft         G10           112         Support, Fan Shaft Front         G10           1380         Shroud, Fan (Fits G1000 when used in AF41	
898         Packing, Fan Shaft Rear Bearing         G10           846         Spring, Fan Bearing Take-Up         G10           1180R         Housing, Fan Shaft Rear Bearing         G10           1181         Gasket, Fan Shaft Rear Bearing Housing (.015" Thick)         G10           1182         Gasket, Fan Shaft Rear Bearing Housing (.006" Thick)         G10           A817         Housing, Fan Shaft Bearing, with Support Tube         G10           B518         Washer, Felt, Front Fan Bearing         G10           F415         Fan Blades with Hub, Complete         G22           F417         Fan Assembly (Fan, Shroud, Radiator Inlet and Bottom Tank)         G10           293         Packing, Fan Shaft Support Tube         G10           294         Packing, Fan Shaft Bearing Packing Retainer         G10           298         Retainer, Fan Shaft Bearing Packing         G10           342         Woodruff Key, Fan Drive Bevel Gear         G10           403         Key, Fan Drive, Bevel Pinion         G10           1720         Lock Washer (Half) Fan Shaft         G10           112         Support, Fan Shaft Front         G10           207655         Cup, Front and Rear Bearing         G10           207655         Cup, Front and Rear Bearing	
846         Spring, Fan Bearing Take-Up         G10           1176         Shaft, Fan         G10           1180R         Housing, Fan Shaft Rear Bearing         G10           1181         Gasket, Fan Shaft Rear Bearing Housing (.015" Thick)         G10           1182         Gasket, Fan Shaft Rear Bearing Housing (.006" Thick)         G10           A817         Housing, Fan Shaft Bearing, with Support Tube         G10           B518         Washer, Felt, Front Fan Bearing         G10           F415         Fan Blades with Hub, Complete         G20           F417         Fan Assembly (Fan, Shroud, Radiator Inlet and Bottom Tank)         G10           293         Packing, Fan Shaft Support Tube         G10           296         Washer, Fan Shaft Bearing Packing Retainer         G10           298         Retainer, Fan Shaft Bearing Packing         G10           342         Woodruff Key, Fan Drive Bevel Gear         G10           403         Key, Fan Drive, Bevel Pinion         G10           1720         Lock Washer (Half) Fan Shaft         G10           112         Support, Fan Shaft Front         G10           114         Pinion, Fan Drive Bevel         G10           380         Shroud, Fan (Fits G1000- when used in AF417 Assembly) <t< td=""><td></td></t<>	
1176         Shaft, Fan         G10           1180R         Housing, Fan Shaft Rear Bearing         G10           1181         Gasket, Fan Shaft Rear Bearing Housing (.015" Thick)         G10           1182         Gasket, Fan Shaft Rear Bearing Housing (.006" Thick)         G10           A817         Housing, Fan Shaft Bearing, with Support Tube         G10           B518         Washer, Felt, Front Fan Bearing         G10           F415         Fan Blades with Hub, Complete         G22           F417         Fan Basembly (Fan, Shroud, Radiator Inlet and Bottom Tank)         G10           293         Packing, Fan Shaft Support Tube         G10           294         Washer, Fan Shaft Bearing Packing Retainer         G10           298         Retainer, Fan Shaft Bearing Packing         G10           342         Woodruff Key, Fan Drive Bevel Gear         G10           403         Key, Fan Drive, Bevel Pinion         G10           1720         Lock Washer (Half) Fan Shaft         G10           112         Support, Fan Shaft Front         G10           114         Pinion, Fan Drive Bevel         G10           280         Shroud, Fan (Fits G1000- when used in AF417 Assembly)         G22           207655         Cup, Front and Rear Bearing	
Housing, Fan Shaft Rear Bearing   G10	
1181   Gasket, Fan Shaft Rear Bearing Housing (.015" Thick)   G10	
1182         Gasket, Fan Shaft Rear Bearing Housing (.006" Thick)         G10           A817         Housing, Fan Shaft Bearing, with Support Tube         G10           B518         Washer, Felt, Front Fan Bearing         G10           F415         Fan Blades with Hub, Complete         G22           F417         Fan Assembly (Fan, Shroud, Radiator Inlet and Bottom Tank)         G10           293         Packing, Fan Shaft Support Tube         G10           296         Washer, Fan Shaft Bearing Packing Retainer         G10           298         Retainer, Fan Shaft Bearing Packing         G10           342         Woodruff Key, Fan Drive Bevel Gear         G10           403         Key, Fan Drive, Bevel Pinion         G10           1720         Lock Washer (Half) Fan Shaft         G10           112         Support, Fan Shaft Front         G10           114         Pinion, Fan Drive Bevel         G10           380         Shroud, Fan (Fits G1000- when used in AF417 Assembly)         G22           07655         Cone, Front and Rear Bearing         G10           07656         Cone, Front and Rear Bearing         G10           07657         Ball Assembly, Front and Rear Bearing         G10	
Housing, Fan Shaft Bearing, with Support Tube.   G10	
B518   Washer, Felt, Front Fan Bearing   G10   Fan Blades with Hub, Complete   G22   Fan Blades with Hub, Complete   G22   Fan Assembly (Fan, Shroud, Radiator Inlet and Bottom Tank)   G10   Fan Assembly (Fan, Shroud, Radiator Inlet and Bottom Tank)   G10   Packing, Fan Shaft Support Tube   G10   Washer, Fan Shaft Bearing Packing Retainer   G10   Retainer, Fan Shaft Bearing Packing   G10   G10   G10   G10   G10   G10   G10   G10   G10   G10   G10   G10   G10   G10   G10   G10   G10   G10   G10   G10   G10   G10   G10   G10   G10   G10   G10   G10   G10   G10   G10   G10   G10   G10   G10   G10   G10   G10   G10   G10   G10   G10   G10   G10   G10   G10   G10   G10   G10   G10   G10   G10   G10   G10   G10   G10   G10   G10   G10   G10   G10   G10   G10   G10   G10   G10   G10   G10   G10   G10   G10   G10   G10   G10   G10   G10   G10   G10   G10   G10   G10   G10   G10   G10   G10   G10   G10   G10   G10   G10   G10   G10   G10   G10   G10   G10   G10   G10   G10   G10   G10   G10   G10   G10   G10   G10   G10   G10   G10   G10   G10   G10   G10   G10   G10   G10   G10   G10   G10   G10   G10   G10   G10   G10   G10   G10   G10   G10   G10   G10   G10   G10   G10   G10   G10   G10   G10   G10   G10   G10   G10   G10   G10   G10   G10   G10   G10   G10   G10   G10   G10   G10   G10   G10   G10   G10   G10   G10   G10   G10   G10   G10   G10   G10   G10   G10   G10   G10   G10   G10   G10   G10   G10   G10   G10   G10   G10   G10   G10   G10   G10   G10   G10   G10   G10   G10   G10   G10   G10   G10   G10   G10   G10   G10   G10   G10   G10   G10   G10   G10   G10   G10   G10   G10   G10   G10   G10   G10   G10   G10   G10   G10   G10   G10   G10   G10   G10   G10   G10   G10   G10   G10   G10   G10   G10   G10   G10   G10   G10   G10   G10   G10   G10   G10   G10   G10   G10   G10   G10   G10   G10   G10   G10   G10   G10   G10   G10   G10   G10   G10   G10   G10   G10   G10   G10   G10   G10   G10   G10   G10   G10   G10   G10   G10   G10   G10   G10   G10   G10   G10   G10   G10   G10   G10   G10   G10   G1	
F415         Fan Blades with Hub, Complete         G22           F417         Fan Assembly (Fan, Shroud, Radiator Inlet and Bottom Tank)         G10           293         Packing, Fan Shaft Support Tube         G10           296         Washer, Fan Shaft Bearing Packing Retainer         G10           298         Retainer, Fan Shaft Bearing Packing         G10           342         Woodruff Key, Fan Drive Bevel Gear         G10           403         Key, Fan Drive, Bevel Pinion         G10           1720         Lock Washer (Half) Fan Shaft         G10           112         Support, Fan Shaft Front         G10           114         Pinion, Fan Drive Bevel         G10           380         Shroud, Fan (Fits G1000- when used in AF417 Assembly)         G22           07655         Cup, Front and Rear Bearing         G10           07656         Cone, Front and Rear Bearing         G10           07657         Ball Assembly, Front and Rear Bearing         G10	
F417         Fan Assembly (Fan, Shroud, Radiator Inlet and Bottom Tank)         G10           293         Packing, Fan Shaft Support Tube         G10           296         Washer, Fan Shaft Bearing Packing Retainer         G10           298         Retainer, Fan Shaft Bearing Packing         G10           342         Woodruff Key, Fan Drive Bevel Gear         G10           403         Key, Fan Drive, Bevel Pinion         G10           1720         Lock Washer (Half) Fan Shaft         G10           112         Support, Fan Shaft Front         G10           114         Pinion, Fan Drive Bevel         G10           380         Shroud, Fan (Fits G1000- when used in AF417 Assembly)         G22           07655         Cup, Front and Rear Bearing         G10           07656         Cone, Front and Rear Bearing         G10           07657         Ball Assembly, Front and Rear Bearing         G10	
293         Packing, Fan Shaft Support Tube         G10           296         Washer, Fan Shaft Bearing Packing Retainer         G10           298         Retainer, Fan Shaft Bearing Packing         G10           342         Woodruff Key, Fan Drive Bevel Gear         G10           403         Key, Fan Drive, Bevel Pinion         G10           1720         Lock Washer (Half) Fan Shaft         G10           112         Support, Fan Shaft Front         G10           114         Pinion, Fan Drive Bevel         G10           380         Shroud, Fan (Fits G1000- when used in AF417 Assembly)         G22           07655         Cup, Front and Rear Bearing         G10           07656         Cone, Front and Rear Bearing         G10           07657         Ball Assembly, Front and Rear Bearing         G10	
196         Washer, Fan Shaft Bearing Packing Retainer         G10           198         Retainer, Fan Shaft Bearing Packing         G10           342         Woodruff Key, Fan Drive Bevel Gear         G10           403         Key, Fan Drive, Bevel Pinion         G10           1720         Lock Washer (Half) Fan Shaft         G10           1.12         Support, Fan Shaft Front         G10           1.4         Pinion, Fan Drive Bevel         G10           380         Shroud, Fan (Fits G1000- when used in AF417 Assembly)         G22           07655         Cup, Front and Rear Bearing         G10           07656         Cone, Front and Rear Bearing         G10           07657         Ball Assembly, Front and Rear Bearing         G10	00-2199
298         Retainer, Fan Shaft Bearing Packing         G10           342         Woodruff Key, Fan Drive Bevel Gear         G10           403         Key, Fan Drive, Bevel Pinion         G10           1720         Lock Washer (Half) Fan Shaft         G10           112         Support, Fan Shaft Front         G10           114         Pinion, Fan Drive Bevel         G10           180         Shroud, Fan (Fits G1000- when used in AF417 Assembly)         G22           07655         Cup, Front and Rear Bearing         G10           07656         Cone, Front and Rear Bearing         G10           07657         Ball Assembly, Front and Rear Bearing         G10	
842       Woodruff Key, Fan Drive Bevel Gear       G10         403       Key, Fan Drive, Bevel Pinion       G10         1720       Lock Washer (Half) Fan Shaft       G10         112       Support, Fan Shaft Front       G10         114       Pinion, Fan Drive Bevel       G10         180       Shroud, Fan (Fits G1000- when used in AF417 Assembly)       G22         D7655       Cup, Front and Rear Bearing       G10         D7656       Cone, Front and Rear Bearing       G10         D7657       Ball Assembly, Front and Rear Bearing       G10	00
403         Key, Fan Drive, Bevel Pinion         G10           1720         Lock Washer (Half) Fan Shaft         G10           112         Support, Fan Shaft Front         G10           114         Pinion, Fan Drive Bevel         G10           380         Shroud, Fan (Fits G1000- when used in AF417 Assembly)         G22           27655         Cup, Front and Rear Bearing         G10           27656         Cone, Front and Rear Bearing         G10           27657         Ball Assembly, Front and Rear Bearing         G10	
1720         Lock Washer (Half) Fan Shaft         G10           112         Support, Fan Shaft Front         G10           114         Pinion, Fan Drive Bevel         G10           380         Shroud, Fan (Fits G1000- when used in AF417 Assembly)         G22           07655         Cup, Front and Rear Bearing         G10           07656         Cone, Front and Rear Bearing         G10           07657         Ball Assembly, Front and Rear Bearing         G10	
1.12         Support, Fan Shaft Front         G10           1.4         Pinion, Fan Drive Bevel         G10           180         Shroud, Fan (Fits G1000- when used in AF417 Assembly)         G22           107655         Cup, Front and Rear Bearing         G10           107656         Cone, Front and Rear Bearing         G10           107657         Ball Assembly, Front and Rear Bearing         G10	
Pinion, Fan Drive Bevel. G10 Shroud, Fan (Fits G1000- when used in AF417 Assembly) G22 C17655 Cup, Front and Rear Bearing. G10 Cone, Front and Rear Bearing. G10 C1657 Ball Assembly, Front and Rear Bearing. G10 C1658 G10 C1659 G10 C1659 G10 C1659 G10 C1659 G10 C1659 G10 C1659 G10 C1659 G10 C1659 G10 C1659 G10 C1659 G10 C1659 G10 C1659 G10 C1659 G10 C1659 G10 C1659 G10 C1659 G10 C1659 G10 C1659 G10 C1659 G10 C1659 G10 C1659 G10 C1659 G10 C1659 G10 C1659 G10 C1659 G10 C1659 G10 C1659 G10 C1659 G10 C1659 G10 C1659 G10 C1659 G10 C1659 G10 C1659 G10 C1659 G10 C1659 G10 C1659 G10 C1659 G10 C1659 G10 C1659 G10 C1659 G10 C1659 G10 C1659 G10 C1659 G10 C1659 G10 C1659 G10 C1659 G10 C1659 G10 C1659 G10 C1659 G10 C1659 G10 C1659 G10 C1659 G10 C1659 G10 C1659 G10 C1659 G10 C1659 G10 C1659 G10 C1659 G10 C1659 G10 C1659 G10 C1659 G10 C1659 G10 C1659 G10 C1659 G10 C1659 G10 C1659 G10 C1659 G10 C1659 G10 C1659 G10 C1659 G10 C1659 G10 C1659 G10 C1659 G10 C1659 G10 C1659 G10 C1659 G10 C1659 G10 C1659 G10 C1659 G10 C1659 G10 C1659 G10 C1659 G10 C1659 G10 C1659 G10 C1659 G10 C1659 G10 C1659 G10 C1659 G10 C1659 G10 C1659 G10 C1659 G10 C1659 G10 C1659 G10 C1659 G10 C1659 G10 C1659 G10 C1659 G10 C1659 G10 C1659 G10 C1659 G10 C1659 G10 C1659 G10 C1659 G10 C1659 G10 C1659 G10 C1659 G10 C1659 G10 C1659 G10 C1659 G10 C1659 G10 C1659 G10 C1659 G10 C1659 G10 C1659 G10 C1659 G10 C1659 G10 C1659 G10 C1659 G10 C1659 G10 C1659 G10 C1659 G10 C1659 G10 C1659 G10 C1659 G10 C1659 G10 C1659 G10 C1659 G10 C1659 G10 C1659 G10 C1659 G10 C1659 G10 C1659 G10 C1659 G10 C1659 G10 C1659 G10 C1659 G10 C1659 G10 C1659 G10 C1659 G10 C1659 G10 C1659 G10 C1659 G10 C1659 G10 C1659 G10 C1659 G10 C1659 G10 C1659 G10 C1659 G10 C1659 G10 C1659 G10 C1659 G10 C1659 G10 C1659 G10 C1659 G10 C1659 G10 C1659 G10 C1659 G10 C1659 G10 C1659 G10 C1659 G10 C1659 G10 C1659 G10 C1659 G10 C1659 G10 C1659 G10 C1659 G10 C1659 G10 C1659 G10 C1659 G10 C1659 G10 C1659 G10 C1659 G10 C1659 G10 C1659 G10 C1659 G10 C1659 G10 C1659 G10 C1659 G10 C1659 G10 C1659 G10 C1659 G10 C1659 G10 C1659	
Shroud, Fan (Fits G1000- when used in AF417 Assembly)  Cup, Front and Rear Bearing  Cone, Front and Rear Bearing  Ball Assembly, Front and Rear Bearing  G10  G10  G10	
D7655Cup, Front and Rear BearingG10D7656Cone, Front and Rear BearingG10D7657Ball Assembly, Front and Rear BearingG10	
D7656Cone, Front and Rear BearingG10D7657Ball Assembly, Front and Rear BearingG10	
D7657 Ball Assembly, Front and Rear Bearing	
Pipe Plug, in Fan Bearing Housing G10	
· · · · · · · · · · · · · · · · · · ·	00-
PULLEY	
F305 Pulley, Belt, F179R, with Sleeve, Gear and Bushing G10	00-
279 Key, Belt Pulley Gear G10	
Snap Ring, Belt Pulley Bearing	
Drive Screw, for F178 Dust Shield	000-
178   Shield, Pulley Dust	
Bushing, Belt Pulley	
Snap Ring, Belt Pulley Bushing G10	
184 Gear, Belt Pulley G10	

Part Number	NAME AND DESCRIPTION	Serial Number	Plat No
	PULLEY—Continued		
F185	Snap Ring, Belt Pulley Gear	G1000-	29
F186	Washer, Belt Pulley Bearing	G1000-	29
F187	Retainer Relt Pulley Rearing	G1000-	29
JD7488	Bearing, Pulley, Outer Race and Roller Assembly	G1000-	29
JD7560	Bearing, Pulley, Inner Race	G1000-	29
	CLUTCH PARTS		
A352	Spring, Clutch Release	G1000-	29
A1652	Cover, Clutch Dust	G1000-	29
AD752	Disk, Clutch Facing	G1000- G1000-	29
AF248	Disk, Fixed Clutch Drive, F37R, with Rivet	G1000- G1000-	29
C614 D141	Facing, Clutch	G1000-	29
D141 D158	Pin. Clutch Operating Sleeve Drive	G1000-3944	29
D1661	Nut, Clutch Operating Bolt	G1000-	$\frac{1}{29}$
D1760	Facing, Clutch, Rivet Type	G1000-	29
F183R	Sleeve, Clutch Operating	G1000-	29
F188R	Cam, Clutch Operating	G1000-	29
F189	Washer, Clutch Operating Cam	G1000-	29
F190	Bolt, Clutch Operating	G1000-	29
F192	Pin. Headed, in Clutch Operating Link	G1000-	29
$F193_{\_}$	Pin, Clutch Operating Bolt	G1000-	29
F194R	Disk, Clutch Adjusting	G1000-	29
F195R	Disk, Clutch Sliding Drive	G1000-	29
F419	Pin, Clutch Operating Sleeve Drive	G3945–	29
	CLUTCH FORK BEARING AND PULLEY BRAKE	G1000	00
A353	Spring, Clutch Fork	G1000-	29
A602	Snap Ring, Clutch Fork Shaft	G1000-	29
AF307	Brake, F196R, Pulley, with Lining	G1000- G1000-2303	28
AF403	Bearing, Clutch Fork	G1000-2505 G1000-	29
D178 D1086	Pivot, Clutch Fork	G1000-	29
D1000 D1932	Lining, Pulley Brake	G1000-	29
F197R	Fork, Clutch	G1000-	29
F198	Shaft, Clutch Fork	G1000-	29
F199R	Bearing, Clutch Fork	G2304-	29
F200R	Collar, Clutch	G1000-	29
F201	Gasket, Clutch Fork Bearing	G1000-	29
	GEAR SHIFT	G1000	
A147	Washer, Underdrive Shifter Key	G1000-	30
A644	Washer, Gear Shift Lever Spring	G1000-	30
AF331	Shifter, Gear, Underdrive	G1000- G1000-	30
AF332	Shifter, Gear, 1st, 2nd, and Reverse	G1000- G1000-	30
AF333 B374	Spring, Gear Shifter Pawl	G1000-	30
B375	Pawl, Gear Shifter.	G1000-	30
B387	Snap Ring, Gear Shift Lever	G1000-	30
D377	Spring, Gear Shift Lever	G1000-	30
D678	Screw. Gear Shift Adjusting	G1000-	30
F262	Lock Plate. Shifter Shaft Lock Plate to Case Screw	G1000-	30
F275	Yoke Underdrive Shifter	G1000-	30
F276	Shaft, Underdrive Gear Shifter	G1000-	30
F279	Shaft, Shifter, 1st, 2nd, and Reverse	G1000-	30
F281	Yoke, Gear Shifter	G1000-	30
F282	Shaft, Gear Shifter, 3rd and 4th	G1000-	30
F284	Lock Plate, Shifter Shaft	G1000-	30
F287	Lever, Gear Shift.	G1000- G1000-	$\frac{1}{3}$
F288	Ball, Fulcrum Seal, Fulcrum	G1000- G1000-	30
F289 F290	Cover, Fulcrum Ball Socket	G1000-	30
F291R	Quadrant Gear Shift Lever	G1000-	30
F292R	Handle, Gear Shifter Lever Ball.	G1000-	30
	SLIDING GEAR SHAFT		
A1401	Snap Ring, Sliding Gear Shaft Drive Gear, R. H. Bearing	G1000-	30
	Snap Ring, Sliding Gear Shaft Drive Gear. Snap Ring, Sliding Gear Shaft Drive Gear, L. H. Bearing	G1000-	30
A1401	I bliad fully, blidling deal bliate brive, deal		30

	Part Number	NAME AND DESCRIPTION	Serial Number	Pla No
2214   Shaft, Sliding Gear Shaft   Gi000-		SLIDING GEAR SHAFT—Continued		
Saap Ring, Sliding Gear Shaft, L. H. Bearing   G1000-   Saap Ring, Sliding Gear Shaft, L. H. Bearing   G1000-   Saap Ring, Sliding Gear Shaft, L. H. Bearing   G1000-   Saap Ring, Sliding Gear Shaft Drive (25 and 20 Teeth)   G1000-   Saap Ring, Sliding Gear Shaft Drive (25 and 20 Teeth)   G1000-   Siding Gear Shaft and Countershaft, L. H. Bearing   G1000-   Gasket, Sliding Gear Shaft and Countershaft, L. H. Bearing   G1000-   Gasket, Sliding Gear Shaft Drive (25 and 20 Teeth)   G1000-   Gasket, Sliding Gear Shaft Drive Gear, L. H. Bearing   G1000-   Gasket, Sliding Gear Shaft, R. H., Outer Race and Roller   G1000-   G1000-   G1000-   G1000-   G1000-   G1000-   G1000-   G1000-   G1000-   G1000-   G1000-   G1000-   G1000-   G1000-   G1000-   G1000-   G1000-   G1000-   G1000-   G1000-   G1000-   G1000-   G1000-   G1000-   G1000-   G1000-   G1000-   G1000-   G1000-   G1000-   G1000-   G1000-   G1000-   G1000-   G1000-   G1000-   G1000-   G1000-   G1000-   G1000-   G1000-   G1000-   G1000-   G1000-   G1000-   G1000-   G1000-   G1000-   G1000-   G1000-   G1000-   G1000-   G1000-   G1000-   G1000-   G1000-   G1000-   G1000-   G1000-   G1000-   G1000-   G1000-   G1000-   G1000-   G1000-   G1000-   G1000-   G1000-   G1000-   G1000-   G1000-   G1000-   G1000-   G1000-   G1000-   G1000-   G1000-   G1000-   G1000-   G1000-   G1000-   G1000-   G1000-   G1000-   G1000-   G1000-   G1000-   G1000-   G1000-   G1000-   G1000-   G1000-   G1000-   G1000-   G1000-   G1000-   G1000-   G1000-   G1000-   G1000-   G1000-   G1000-   G1000-   G1000-   G1000-   G1000-   G1000-   G1000-   G1000-   G1000-   G1000-   G1000-   G1000-   G1000-   G1000-   G1000-   G1000-   G1000-   G1000-   G1000-   G1000-   G1000-   G1000-   G1000-   G1000-   G1000-   G1000-   G1000-   G1000-   G1000-   G1000-   G1000-   G1000-   G1000-   G1000-   G1000-   G1000-   G1000-   G1000-   G1000-   G1000-   G1000-   G1000-   G1000-   G1000-   G1000-   G1000-   G1000-   G1000-   G1000-   G1000-   G1000-   G1000-   G1000-   G1000-   G1000-   G1000-   G1000-   G1000-	14	Shoft Sliding Gear	G1000-	30
Snap Ring, Sliding Gear Shaft, L. H. Bearing   G1000-   2117   Pinion, First and Second Speed Sliding (18 Teeth)   G1000-   21219   Pinion, Third and Fourth Speed Sliding (18 Teeth)   G1000-   21219   Pinion, Sliding Gear Shaft Drive (25 and 20 Teeth)   G1000-   21221   Gasket, Sliding Gear Shaft Drive (25 and 20 Teeth)   G1000-   212222   Goster, Sliding Gear Shaft and Countershaft, L. H. Bearing   G1000-   212222   Cover, Sliding Gear Shaft and Countershaft, L. H. Bearing   G1000-   212222   Goster, Sliding Gear Shaft, R. H., Duter Race and Roller   G1000-   D17538   Bearing, Sliding Gear Shaft, R. H., Duter Race   G1000-   D17538   Bearing, Sliding Gear Shaft, R. H., Duter Race   G1000-   D17539   Bearing, Sliding Gear Shaft, R. H., Duter Race   G1000-   G1000-   D17530   Bearing, Sliding Gear Shaft, R. H., Duter Race   G1000-   Bearing, Sliding Gear Shaft, R. H., Duter Race   G1000-   G1000-   G1000-   G1000-   G1000-   G1000-   G1000-   OVERDATIVE GEAR AND SHAFT AND FIRST REDUCTION GEAR   G1000-   G1000-   G1000-   G1000-   G1000-   G1000-   G1000-   G1000-   G1000-   G1000-   G1000-   G1000-   G1000-   G1000-   G1000-   G1000-   G1000-   G1000-   G1000-   G1000-   G1000-   G1000-   G1000-   G1000-   G1000-   G1000-   G1000-   G1000-   G1000-   G1000-   G1000-   G1000-   G1000-   G1000-   G1000-   G1000-   G1000-   G1000-   G1000-   G1000-   G1000-   G1000-   G1000-   G1000-   G1000-   G1000-   G1000-   G1000-   G1000-   G1000-   G1000-   G1000-   G1000-   G1000-   G1000-   G1000-   G1000-   G1000-   G1000-   G1000-   G1000-   G1000-   G1000-   G1000-   G1000-   G1000-   G1000-   G1000-   G1000-   G1000-   G1000-   G1000-   G1000-   G1000-   G1000-   G1000-   G1000-   G1000-   G1000-   G1000-   G1000-   G1000-   G1000-   G1000-   G1000-   G1000-   G1000-   G1000-   G1000-   G1000-   G1000-   G1000-   G1000-   G1000-   G1000-   G1000-   G1000-   G1000-   G1000-   G1000-   G1000-   G1000-   G1000-   G1000-   G1000-   G1000-   G1000-   G1000-   G1000-   G1000-   G1000-   G1000-   G1000-   G1000-   G1000-		Smart, Shuling Cear Chaft	2.00 5 5 5	30
Pinion, First and Second Speed Sliding (18 Teeth)		Shap King, Shuling Gear Shaft I. U. Doning		30
Pinion, Third and Fourth Speed Sliding (23 Teeth)   G1000-		Snap King, Sliding Gear Shart, L. H. Dearling		30
Pinion, Sliding Gear Shaft Drive (25 and 20 Teeth)		Pinion, First and Second Speed Stiding (18 Teeth)		30
Cover.   Sliding Gear Shaft and Countershaft, L. H. Bearing Cover.   G1000-		Pinion, Third and Fourth Speed Sliding (25 Teeth)		
Casket, Silding Gear Shaft and Countershaft, L. H. Bearing		Pinion, Sliding Gear Shaft Drive (25 and 20 Teeth)		30
Casket, Silding Gear Shaft and Countershaft, L. H. Bearing	20R	Cover, Sliding Gear Shaft and Countershaft, L. H. Bearing		30
Cover, Silding Gear Shaft Drive Gear, L. H. Bearing	21	Gasket Sliding Gear Shaft and Countershaft, L. H. Bearing Cover		30
Retainer, Oil, Sliding Gear Shaft, L. H. Bearing.   G1000-   Searing, Sliding Gear Shaft, R. H., Outer Race and Roller   G1000-   Searing, Sliding Gear Shaft, R. H., Inner Race   G1000-   OVERDRIVE GEAR AND SHAFT AND FIRST REDUCTION GEAR   Cover, Overdrive, R. H. Bearing Cover   G1000-   Stud, Overdrive, R. H. Bearing Cover   G1000-   Spacer, First Reduction Gear Cover   G1000-   Gasket, Overdrive, R. H. Bearing Cover   G1000-   Gasket, Overdrive, R. H. Bearing Cover   G1000-   Gasket, Overdrive, R. H. Bearing Cover   G1000-   Gasket, Overdrive, R. H. Bearing Cover   G1000-   Gasket, Overdrive Gear and Shaft End   G1000-   Gear, Sliding Gear Shaft Drive with Nut   G1000-   Gear, Sliding Gear Shaft Drive with Nut   G1000-   Gasket, First Reduction Gear Cover   G1000-   Gasket, Overdrive Gear and Shaft End   G1000-   Gasket, Overdrive Gear and Shaft End   G1000-   Gasket, Overdrive Gear and Shaft, L. H. Bearing Cover   G1000-   Gasket, Overdrive Gear and Shaft, R. H. End   G1000-   Gasket, Overdrive Gear and Shaft, R. H. End   G1000-   Gasket, Overdrive Gear and Shaft, R. H. End   G1000-   Gasket, Overdrive Gear and Shaft, R. H. End   G1000-   G1000-   OVERDRIVE IDLER GEAR   G1000-   Spacer, Countershaft Idler Left Bearing   G1000-   G1000-   Washer, Countershaft Right, Thrust   G1000-   G1000-   Gasket, Oventershaft Right, Thrust   G1000-   G1000-   G1000-   Gasket, Countershaft Left End   G1000-   G1000-   Gasket, Countershaft Left End   G1000-   G1000-   Gasket, Countershaft Left End   G1000-   Gasket, Countershaft R. H. Bearing   G1000-   Gasket, Countershaft R. H. Bearing   G1000-   Gasket, Countershaft R. H. Bearing   G1000-   Gasket, Countershaft R. H. Bearing   G1000-   Gasket, Countershaft R. H. Bearing   G1000-   Gasket, Countershaft R. H. Bearing   G1000-   Gasket, Countershaft R. H. Bearing   G1000-   Gasket, Countershaft R. H. Bearing   G1000-   Gasket, Countershaft R. H. Bearing   G1000-   Gasket, Countershaft R. H. Bearing   G1000-   G1000-   G1000-   G1000-   G1000-   G1000-   G1000-   G1000-		Cover Sliding Gear Shaft Drive Gear, L. H. Bearing	G1000-	30
Display		Retainer Oil Sliding Gear Shaft, L. H. Bearing	G1000-	30
D7558   Bearing, Sliding Gear Shaft, R. H., Inner Race   G1000-D7670   Bearing, Sliding Gear Shaft, L. H.   G1000-D7670   Bearing, Sliding Gear Shaft, L. H.   G1000-D7670   Stud, Overdrive, R. H. Bearing Cover   G1000-D7670   G1000-D7670   G1000-D7670   G1000-D7670   G1000-D7670   G1000-D7670   G1000-G1000-G1000-G1000-G1000-G1000-G1000-G1000-G1000-G1000-G1000-G1000-G1000-G1000-G1000-G1000-G1000-G1000-G1000-G1000-G1000-G1000-G1000-G1000-G1000-G1000-G1000-G1000-G1000-G1000-G1000-G1000-G1000-G1000-G1000-G1000-G1000-G1000-G1000-G1000-G1000-G1000-G1000-G1000-G1000-G1000-G1000-G1000-G1000-G1000-G1000-G1000-G1000-G1000-G1000-G1000-G1000-G1000-G1000-G1000-G1000-G1000-G1000-G1000-G1000-G1000-G1000-G1000-G1000-G1000-G1000-G1000-G1000-G1000-G1000-G1000-G1000-G1000-G1000-G1000-G1000-G1000-G1000-G1000-G1000-G1000-G1000-G1000-G1000-G1000-G1000-G1000-G1000-G1000-G1000-G1000-G1000-G1000-G1000-G1000-G1000-G1000-G1000-G1000-G1000-G1000-G1000-G1000-G1000-G1000-G1000-G1000-G1000-G1000-G1000-G1000-G1000-G1000-G1000-G1000-G1000-G1000-G1000-G1000-G1000-G1000-G1000-G1000-G1000-G1000-G1000-G1000-G1000-G1000-G1000-G1000-G1000-G1000-G1000-G1000-G1000-G1000-G1000-G1000-G1000-G1000-G1000-G1000-G1000-G1000-G1000-G1000-G1000-G1000-G1000-G1000-G1000-G1000-G1000-G1000-G1000-G1000-G1000-G1000-G1000-G1000-G1000-G1000-G1000-G1000-G1000-G1000-G1000-G1000-G1000-G1000-G1000-G1000-G1000-G1000-G1000-G1000-G1000-G1000-G1000-G1000-G1000-G1000-G1000-G1000-G1000-G1000-G1000-G1000-G1000-G1000-G1000-G1000-G1000-G1000-G1000-G1000-G1000-G1000-G1000-G1000-G1000-G1000-G1000-G1000-G1000-G1000-G1000-G1000-G1000-G1000-G1000-G1000-G1000-G1000-G1000-G1000-G1000-G1000-G1000-G1000-G1000-G1000-G1000-G1000-G1000-G1000-G1000-G1000-G1000-G1000-G1000-G1000-G1000-G1000-G1000-G1000-G1000-G1000-G1000-G1000-G1000-G1000-G1000-G1000-G1000-G1000-G1000-G1000-G1000-G1000-G1000-G1000-G1000-G1000-G1000-G1000-G1000-G1000-G1000-G1000-G1000-G1000-G1000-G1000-G1000-G1000-G1000-G1000-G1000-G1000-G1000-G1000-G1000-G1000-G1000-G1000-G1000-G1000-G1000-G1000-G1000-G1000-G1000-G1000-G1000-G1		Reging Sliding Gear Shaft R H Outer Race and Roller	G1000-	30
OverDrive Gear And Shaft And FIRST REDUCTION GEAR Cover, Overdrive, R. H. Bearing Cover		Bearing Silling Coan Shaft, P. II., Onor Raige		30
OVERDRIVE GEAR AND SHAFT AND FIRST REDUCTION GEAR   Cover, Overdrive, R. H. Bearing Cover   G1000-   120		Bearing, Shiding Gear Shaft, It. 11., 1 mer Itace		30
Cover, Overdrive, R. H. Bearing Cover   G1000-	7670	Bearing, Sliding Gear Shait, L. H	G1000-	30
1190		OVERDRIVE GEAR AND SHAFT AND FIRST REDUCTION GEAR	G1000	
1190	9R	Cover, Overdrive, R. H. Bearing		30
120		Stud. Overdrive, R. H. Bearing Cover		30
Spacer, First Reduction Gear   G1000-		Dowel Pin. First Reduction Gear Cover	G1000-	30
Gasket, Overdrive, R. H. Bearing Cover.   G1000-F392   Gear Cover, First Reduction (F175R) with Pulley Dust Shield.   G1000-F396   Gear, Sliding Gear Shaft Drive with Nut   G1000-G355   Nut, Overdrive Gear and Shaft End.   G1000-G36ket, First Reduction Gear Cover.   G1000-G224   Gasket, Overdrive Gear and Shaft, L. H. Bearing Cover.   G1000-G225   Gear, First Reduction Gear Cover.   G1000-G27487   Bearing, Overdrive Gear and Shaft, L. H. End.   G1000-D7664   Bearing, Overdrive Gear and Shaft, R. H. End.   G1000-G1000-G1000-G1000-G1000-G1000-G1000-G1000-G1000-G1000-G1000-G1000-G1000-G1000-G1000-G1000-G1000-G1000-G1000-G1000-G1000-G1000-G1000-G1000-G1000-G1000-G1000-G1000-G1000-G1000-G1000-G1000-G1000-G1000-G1000-G1000-G1000-G1000-G1000-G1000-G1000-G1000-G1000-G1000-G1000-G1000-G1000-G1000-G1000-G1000-G1000-G1000-G1000-G1000-G1000-G1000-G1000-G1000-G1000-G1000-G1000-G1000-G1000-G1000-G1000-G1000-G1000-G1000-G1000-G1000-G1000-G1000-G1000-G1000-G1000-G1000-G1000-G1000-G1000-G1000-G1000-G1000-G1000-G1000-G1000-G1000-G1000-G1000-G1000-G1000-G1000-G1000-G1000-G1000-G1000-G1000-G1000-G1000-G1000-G1000-G1000-G1000-G1000-G1000-G1000-G1000-G1000-G1000-G1000-G1000-G1000-G1000-G1000-G1000-G1000-G1000-G1000-G1000-G1000-G1000-G1000-G1000-G1000-G1000-G1000-G1000-G1000-G1000-G1000-G1000-G1000-G1000-G1000-G1000-G1000-G1000-G1000-G1000-G1000-G1000-G1000-G1000-G1000-G1000-G1000-G1000-G1000-G1000-G1000-G1000-G1000-G1000-G1000-G1000-G1000-G1000-G1000-G1000-G1000-G1000-G1000-G1000-G1000-G1000-G1000-G1000-G1000-G1000-G1000-G1000-G1000-G1000-G1000-G1000-G1000-G1000-G1000-G1000-G1000-G1000-G1000-G1000-G1000-G1000-G1000-G1000-G1000-G1000-G1000-G1000-G1000-G1000-G1000-G1000-G1000-G1000-G1000-G1000-G1000-G1000-G1000-G1000-G1000-G1000-G1000-G1000-G1000-G1000-G1000-G1000-G1000-G1000-G1000-G1000-G1000-G1000-G1000-G1000-G1000-G1000-G1000-G1000-G1000-G1000-G1000-G1000-G1000-G1000-G1000-G1000-G1000-G1000-G1000-G1000-G1000-G1000-G1000-G1000-G1000-G1000-G1000-G1000-G1000-G1000-G1000-G1000-G1000-G1000-G1000-G1000-G1000-G1000-G1000-G1000-G1000-G10	1	Spacer First Reduction Gear		30
Gear Cover, First Reduction (F175R) with Pulley Dust Shield.   G1000-535		Coalest Overdrive R H Rearing Cover		30
Gear, Sliding Gear Shaft Drive with Nut		Coor Cover First Poduction (F175R) with Pullar Duet Shield		30
Nut, Overdrive Gear and Shaft End.   G1000-Gasket, First Reduction Gear Cover   G1000-Gasket, Overdrive Gear and Shaft, L. H. Bearing Cover   G1000-Gasket, Overdrive Gear and Shaft, L. H. End   G1000-G1000-D7664   Bearing, Overdrive Gear and Shaft, L. H. End   G1000-G1000-D7664   Gear, Countershaft Idler (21 and 25 Teeth)   G1000-G1000-D7664   Gear, Countershaft Idler Left Bearing   G1000-G1000-D7664   Gear, Countershaft Idler Left Bearing   G1000-G1000-D7664   Gear, Countershaft Idler Left Bearing   G1000-G1000-D7664   Gear, Countershaft Idler Bearing   G1000-G1000-D7664   Gear, Countershaft Idler Bearing   G1000-G1000-D7664   Gear, Countershaft Idler Bearing   G1000-G1000-D7664   Gear, Countershaft Idler Bearing   G1000-D7664   G1000-G1000-D7665   G1000-G1000-D7665   G1000-G1000-D7665   G1000-G1000-D7665   G1000-G1000-D7665   G1000-G1000-D7665   G1000-G1000-D7665   G1000-G1000-D7665   G1000-G1000-D7665   G1000-G1000-D7665   G1000-G1000-D7665   G1000-G1000-G1000-D7665   G1000-G1000-G1000-G1000-D7665   G1000-G1000-G1000-G1000-G1000-D7665   G1000-G1000-G1000-G1000-G1000-G1000-G1000-G1000-G1000-G1000-G1000-G1000-G1000-G1000-G1000-G1000-G1000-G1000-G1000-G1000-G1000-G1000-G1000-G1000-G1000-G1000-G1000-G1000-G1000-G1000-G1000-G1000-G1000-G1000-G1000-G1000-G1000-G1000-G1000-G1000-G1000-G1000-G1000-G1000-G1000-G1000-G1000-G1000-G1000-G1000-G1000-G1000-G1000-G1000-G1000-G1000-G1000-G1000-G1000-G1000-G1000-G1000-G1000-G1000-G1000-G1000-G1000-G1000-G1000-G1000-G1000-G1000-G1000-G1000-G1000-G1000-G1000-G1000-G1000-G1000-G1000-G1000-G1000-G1000-G1000-G1000-G1000-G1000-G1000-G1000-G1000-G1000-G1000-G1000-G1000-G1000-G1000-G1000-G1000-G1000-G1000-G1000-G1000-G1000-G1000-G1000-G1000-G1000-G1000-G1000-G1000-G1000-G1000-G1000-G1000-G1000-G1000-G1000-G1000-G1000-G1000-G1000-G1000-G1000-G1000-G1000-G1000-G1000-G1000-G1000-G1000-G1000-G1000-G1000-G1000-G1000-G1000-G1000-G1000-G1000-G1000-G1000-G1000-G1000-G1000-G1000-G1000-G1000-G1000-G1000-G1000-G1000-G1000-G1000-G1000-G1000-G1000-G1000-G1000-G1000-G1000-G1000-G1000-G1000-G100		Gear Cover, First Reduction (F1791) with Fulley Dust Smeld		30
76         Gasket, First Reduction Gear Cover.         G1000-           224         Gasket, Overdrive Gear and Shaft, L. H. Bearing Cover.         G1000-           77487         Bearing, Overdrive Gear and Shaft, L. H. End.         G1000-           77664         Bearing, Overdrive Gear and Shaft, R. H. End.         G1000-           803         Gear, Countershaft Idler (21 and 25 Teeth).         G1000-           205         Washer, Countershaft Idler Bearing.         G1000-           206         Spacer, Countershaft Idler Bearing.         G1000-           207         Washer, Countershaft Right, Thrust.         G1000-           207         Washer, Countershaft Right, Thrust.         G1000-           207         Bearing, Countershaft Right, Thrust.         G1000-           208         Grountershaft Right, Thrust.         G1000-           209         Gasket, Countershaft Bearing, L. H.         G1000-           200         Grountershaft.         G1000-           201         Guountershaft.         G1000-           202         Gasket, Countershaft Left End         G1000-           203         Gasket, Countershaft R. H. Bearing         G1000-           204         Gear, Countershaft R. H. Bearing Housing (Thin).         G1000-           207         Gaske		Gear, Sliding Gear Shart Drive with Nut		30
Gasket, Overdrive Gear and Shaft, L. H. Bearing Cover   G1000- Gear, First Reduction   G1000- G1000- Bearing, Overdrive Gear and Shaft, L. H. End   G1000- G1000- G1000- G1000- G1000- G1000- G1000- G1000- G1000- G1000- G1000- G1000- G1000- G1000- G1000- G1000- G1000- G1000- G1000- G1000- G1000- G1000- G1000- G1000- G1000- G1000- G1000- G1000- G1000- G1000- G1000- G1000- G1000- G1000- G1000- G1000- G1000- G1000- G1000- G1000- G1000- G1000- G1000- G1000- G1000- G1000- G1000- G1000- G1000- G1000- G1000- G1000- G1000- G1000- G1000- G1000- G1000- G1000- G1000- G1000- G1000- G1000- G1000- G1000- G1000- G1000- G1000- G1000- G1000- G1000- G1000- G1000- G1000- G1000- G1000- G1000- G1000- G1000- G1000- G1000- G1000- G1000- G1000- G1000- G1000- G1000- G1000- G1000- G1000- G1000- G1000- G1000- G1000- G1000- G1000- G1000- G1000- G1000- G1000- G1000- G1000- G1000- G1000- G1000- G1000- G1000- G1000- G1000- G1000- G1000- G1000- G1000- G1000- G1000- G1000- G1000- G1000- G1000- G1000- G1000- G1000- G1000- G1000- G1000- G1000- G1000- G1000- G1000- G1000- G1000- G1000- G1000- G1000- G1000- G1000- G1000- G1000- G1000- G1000- G1000- G1000- G1000- G1000- G1000- G1000- G1000- G1000- G1000- G1000- G1000- G1000- G1000- G1000- G1000- G1000- G1000- G1000- G1000- G1000- G1000- G1000- G1000- G1000- G1000- G1000- G1000- G1000- G1000- G1000- G1000- G1000- G1000- G1000- G1000- G1000- G1000- G1000- G1000- G1000- G1000- G1000- G1000- G1000- G1000- G1000- G1000- G1000- G1000- G1000- G1000- G1000- G1000- G1000- G1000- G1000- G1000- G1000- G1000- G1000- G1000- G1000- G1000- G1000- G1000- G1000- G1000- G1000- G1000- G1000- G1000- G1000- G1000- G1000- G1000- G1000- G1000- G1000- G1000- G1000- G1000- G1000- G1000- G1000- G1000- G1000- G1000- G1000- G1000- G1000- G1000- G1000- G1000- G1000- G1000- G1000- G1000- G1000- G1000- G1000- G1000- G1000- G1000- G1000- G1000- G1000- G1000- G1000- G1000- G1000- G1000- G1000- G1000- G1000- G1000- G1000- G1000- G1000- G1000- G1000- G1000- G1000- G1000- G1000- G1000- G1000- G1000- G1000- G1000- G1000- G1000- G1000-		Nut, Overdrive Gear and Shait End		1 -
Gasket, Overdrive Gear and Shaft, L. H. Bearing Cover   G1000- G1000- G1000- Bearing, Overdrive Gear and Shaft, L. H. End   G1000- G1000- G1000- G1000- G1000- G1000- G1000- G1000- G1000- G1000- G1000- G1000- G1000- G1000- G1000- G1000- G1000- G1000- G1000- G1000- G1000- G1000- G1000- G1000- G1000- G1000- G1000- G1000- G1000- G1000- G1000- G1000- G1000- G1000- G1000- G1000- G1000- G1000- G1000- G1000- G1000- G1000- G1000- G1000- G1000- G1000- G1000- G1000- G1000- G1000- G1000- G1000- G1000- G1000- G1000- G1000- G1000- G1000- G1000- G1000- G1000- G1000- G1000- G1000- G1000- G1000- G1000- G1000- G1000- G1000- G1000- G1000- G1000- G1000- G1000- G1000- G1000- G1000- G1000- G1000- G1000- G1000- G1000- G1000- G1000- G1000- G1000- G1000- G1000- G1000- G1000- G1000- G1000- G1000- G1000- G1000- G1000- G1000- G1000- G1000- G1000- G1000- G1000- G1000- G1000- G1000- G1000- G1000- G1000- G1000- G1000- G1000- G1000- G1000- G1000- G1000- G1000- G1000- G1000- G1000- G1000- G1000- G1000- G1000- G1000- G1000- G1000- G1000- G1000- G1000- G1000- G1000- G1000- G1000- G1000- G1000- G1000- G1000- G1000- G1000- G1000- G1000- G1000- G1000- G1000- G1000- G1000- G1000- G1000- G1000- G1000- G1000- G1000- G1000- G1000- G1000- G1000- G1000- G1000- G1000- G1000- G1000- G1000- G1000- G1000- G1000- G1000- G1000- G1000- G1000- G1000- G1000- G1000- G1000- G1000- G1000- G1000- G1000- G1000- G1000- G1000- G1000- G1000- G1000- G1000- G1000- G1000- G1000- G1000- G1000- G1000- G1000- G1000- G1000- G1000- G1000- G1000- G1000- G1000- G1000- G1000- G1000- G1000- G1000- G1000- G1000- G1000- G1000- G1000- G1000- G1000- G1000- G1000- G1000- G1000- G1000- G1000- G1000- G1000- G1000- G1000- G1000- G1000- G1000- G1000- G1000- G1000- G1000- G1000- G1000- G1000- G1000- G1000- G1000- G1000- G1000- G1000- G1000- G1000- G1000- G1000- G1000- G1000- G1000- G1000- G1000- G1000- G1000- G1000- G1000- G1000- G1000- G1000- G1000- G1000- G1000- G1000- G1000- G1000- G1000- G1000- G1000- G1000- G1000- G1000- G1000- G1000- G1000- G1000- G1000- G1000- G1000- G1000- G1000- G1	76 l	Gasket, First Reduction Gear Cover		30
Gear   First Reduction   G1000-	24	Gasket, Overdrive Gear and Shaft, L. H. Bearing Cover		30
D7487   Bearing, Overdrive Gear and Shaft, R. H. End   G1000-		Goar First Reduction	G1000-	30
D7664   Bearing, Overdrive Gear and Shaft, R. H. End		Bearing Overdrive Gear and Shaft, L. H. End	G1000-	30
OVERDRIVE IDLER GEAR   G1000-		Bearing Overdrive Gear and Shaft, R. H. End		30
Gear, Countershaft Idler (21 and 25 Teeth)   G1000-	1004		G2000	-
Washer, Countershaft Idler Left Bearing   G1000-		OVERDRIVE IDLER GEAR	C1000	31
Spacer, Countershaft Idler Bearing   G1000-		Gear, Countershaft Idler (21 and 25 Teeth)		
Washer, Countershaft Right, Thrust   G1000-	05	Washer, Countershaft Idler Left Bearing		31
Washer, Countershaft Right, Thrust   G1000	06	Spacer, Countershaft Idler Bearing		31
COUNTERSHAFT   G1000-	07	Washer Countershaft Right, Thrust		3
COUNTERSHAFT   G1000-		Bearing, Countershaft Idler	G1000-	31
Snap Ring, Countershaft Bearing, L. H.   G1000-		<del>-</del> '		
Housing, F208R, Countershaft, R. H. Bearing, with Cup   G1000-  G1000-  G1000-  G1000-  G1000-  G1000-  G1000-  G1000-  G1000-  G1000-  G1000-  G1000-  G1000-  G1000-  G1000-  G1000-  G1000-  G1000-  G1000-  G1000-  G1000-  G1000-  G1000-  G1000-  G1000-  G1000-  G1000-  G1000-  G1000-  G1000-  G1000-  G1000-  G1000-  G1000-  G1000-  G1000-  G1000-  G1000-  G1000-  G1000-  G1000-  G1000-  G1000-  G1000-  G1000-  G1000-  G1000-  G1000-  G1000-  G1000-  G1000-  G1000-  G1000-  G1000-  G1000-  G1000-  G1000-  G1000-  G1000-  G1000-  G1000-  G1000-  G1000-  G1000-  G1000-  G1000-  G1000-  G1000-  G1000-  G1000-  G1000-  G1000-  G1000-  G1000-  G1000-  G1000-  G1000-  G1000-  G1000-  G1000-  G1000-  G1000-  G1000-  G1000-  G1000-  G1000-  G1000-  G1000-  G1000-  G1000-  G1000-  G1000-  G1000-  G1000-  G1000-  G1000-  G1000-  G1000-  G1000-  G1000-  G1000-  G1000-  G1000-  G1000-  G1000-  G1000-  G1000-  G1000-  G1000-  G1000-  G1000-  G1000-  G1000-  G1000-  G1000-  G1000-  G1000-  G1000-  G1000-  G1000-  G1000-  G1000-  G1000-  G1000-  G1000-  G1000-  G1000-  G1000-  G1000-  G1000-  G1000-  G1000-  G1000-  G1000-  G1000-  G1000-  G1000-  G1000-  G1000-  G1000-  G1000-  G1000-  G1000-  G1000-  G1000-  G1000-  G1000-  G1000-  G1000-  G1000-  G1000-  G1000-  G1000-  G1000-  G1000-  G1000-  G1000-  G1000-  G1000-  G1000-  G1000-  G1000-  G1000-  G1000-  G1000-  G1000-  G1000-  G1000-  G1000-  G1000-  G1000-  G1000-  G1000-  G1000-  G1000-  G1000-  G1000-  G1000-  G1000-  G1000-  G1000-  G1000-  G1000-  G1000-  G1000-  G1000-  G1000-  G1000-  G1000-  G1000-  G1000-  G1000-  G1000-  G1000-  G1000-  G1000-  G1000-  G1000-  G1000-  G1000-  G1000-  G1000-  G1000-  G1000-  G1000-  G1000-  G1000-  G1000-  G1000-  G1000-  G1000-  G1000-  G1000-  G1000-  G1000-  G1000-  G1000-  G1000-  G1000-  G1000-  G1000-  G1000-  G1000-  G1000-  G1000-  G1000-  G1000-  G1000-  G1000-  G1000-  G1000-  G1000-  G1000-  G1000-  G1000-  G1000-  G1000-  G1000-  G1000-  G1000-  G1000-  G1000-  G1000-  G1000-  G1000-  G1000-  G1000-  G1000-  G100	160	COUNTERSHAFT  Shap Ding Countershaft Regging L. H	G1000-	31
Countershaft		Shap King, Countershalt Bearing, il. 11.		3
Nut, Countershaft Left End		Housing, F208R, Countershaft, R. II. Bearing, with Cup		3
Washer, Countershaft L. H. Bearing   G1000-		Countershaft		3
Gear, Countershaft Cluster (21, 21 and 28 Teeth)	35	Nut, Countershaft Left End		
Gear, Countershaft Cluster (21, 21 and 28 Teeth)	321	Washer, Countershaft L. H. Bearing		3
Gasket, Countershaft R. H. Bearing Housing (Thin)	04	Gear. Countershaft Cluster (21, 21 and 28 Teeth)	G1000-	3
Gasket, Countershaft R. H. Bearing Housing (Thick)   G1000- G1000- G1000- G1000- G1000- G1000- G1000- G1000- G1000- G1000- G1000- G1000- G1000- G1000- G1000- G1000- G1000- G1000- G1000- G1000- G1000- G1000- G1000- G1000- G1000- G1000- G1000- G1000- G1000- G1000- G1000- G1000- G1000- G1000- G1000- G1000- G1000- G1000- G1000- G1000- G1000- G1000- G1000- G1000- G1000- G1000- G1000- G1000- G1000- G1000- G1000- G1000- G1000- G1000- G1000- G1000- G1000- G1000- G1000- G1000- G1000- G1000- G1000- G1000- G1000- G1000- G1000- G1000- G1000- G1000- G1000- G1000- G1000- G1000- G1000- G1000- G1000- G1000- G1000- G1000- G1000- G1000- G1000- G1000- G1000- G1000- G1000- G1000- G1000- G1000- G1000- G1000- G1000- G1000- G1000- G1000- G1000- G1000- G1000- G1000- G1000- G1000- G1000- G1000- G1000- G1000- G1000- G1000- G1000- G1000- G1000- G1000- G1000- G1000- G1000- G1000- G1000- G1000- G1000- G1000- G1000- G1000- G1000- G1000- G1000- G1000- G1000- G1000- G1000- G1000- G1000- G1000- G1000- G1000- G1000- G1000- G1000- G1000- G1000- G1000- G1000- G1000- G1000- G1000- G1000- G1000- G1000- G1000- G1000- G1000- G1000- G1000- G1000- G1000- G1000- G1000- G1000- G1000- G1000- G1000- G1000- G1000- G1000- G1000- G1000- G1000- G1000- G1000- G1000- G1000- G1000- G1000- G1000- G1000- G1000- G1000- G1000- G1000- G1000- G1000- G1000- G1000- G1000- G1000- G1000- G1000- G1000- G1000- G1000- G1000- G1000- G1000- G1000- G1000- G1000- G1000- G1000- G1000- G1000- G1000- G1000- G1000- G1000- G1000- G1000- G1000- G1000- G1000- G1000- G1000- G1000- G1000- G1000- G1000- G1000- G1000- G1000- G1000- G1000- G1000- G1000- G1000- G1000- G1000- G1000- G1000- G1000- G1000- G1000- G1000- G1000- G1000- G1000- G1000- G1000- G1000- G1000- G1000- G1000- G1000- G1000- G1000- G1000- G1000- G1000- G1000- G1000- G1000- G1000- G1000- G1000- G1000- G1000- G1000- G1000- G1000- G1000- G1000- G1000- G1000- G1000- G1000- G1000- G1000- G1000- G1000- G1000- G1000- G1000- G1000- G1000- G1000- G1000- G1000- G1000- G1000- G1000- G1000- G1000- G1000- G1000- G1000- G1000- G1000- G10		Gasket Countershaft R. H. Bearing Housing (Thin)	G1000~	3:
Shim, Countershaft R. H. Bearing Housing		Gasket Countershaft R. H. Bearing Housing (Thick)	G1000-	3
Cone and Roller, Countershaft, R. H. Bearing		Chim Countershaft R H Rearing Housing		3
Cone and Roller, Countershaft, L. H. Bearing		Cons and Dellow Country whoff P H Possing		3
Comparison of the Counter Counter Counter Counter Counter Counter Counter Counter Counter Counter Counter Counter Counter Counter Counter Counter Counter Counter Counter Counter Counter Counter Counter Counter Counter Counter Counter Counter Counter Counter Counter Counter Counter Counter Counter Counter Counter Counter Counter Counter Counter Counter Counter Counter Counter Counter Counter Counter Counter Counter Counter Counter Counter Counter Counter Counter Counter Counter Counter Counter Counter Counter Counter Counter Counter Counter Counter Counter Counter Counter Counter Counter Counter Counter Counter Counter Counter Counter Counter Counter Counter Counter Counter Counter Counter Counter Counter Counter Counter Counter Counter Counter Counter Counter Counter Counter Counter Counter Counter Counter Counter Counter Counter Counter Counter Counter Counter Counter Counter Counter Counter Counter Counter Counter Counter Counter Counter Counter Counter Counter Counter Counter Counter Counter Counter Counter Counter Counter Counter Counter Counter Counter Counter Counter Counter Counter Counter Counter Counter Counter Counter Counter Counter Counter Counter Counter Counter Counter Counter Counter Counter Counter Counter Counter Counter Counter Counter Counter Counter Counter Counter Counter Counter Counter Counter Counter Counter Counter Counter Counter Counter Counter Counter Counter Counter Counter Counter Counter Counter Counter Counter Counter Counter Counter Counter Counter Counter Counter Counter Counter Counter Counter Counter Counter Counter Counter Counter Counter Counter Counter Counter Counter Counter Counter Counter Counter Counter Counter Counter Counter Counter Counter Counter Counter Counter Counter Counter Counter Counter Counter Counter Counter Counter Counter Counter Counter Counter Counter Counter Counter Counter Counter Counter Counter Counter Counter Counter Counter Counter Counter Counter Counter Counter Counter Counter Counter Counter Counter Counter Counter Counter Counter Counter Co		Cone and Roller, Countershalt, It. II. Dearing		3
D7411   Cup, Countershaft L. H. Bearing   G1000-		Cone and Roller, Countershall, L. H. Dearing		3
DIFFERENTIAL   G1000-		Cup, Countershaft R. H. Bearing	G1000~	
Differential, Complete	7411	Cup, Countershaft L. H. Bearing	Q1000~	3
F299         Gear, Differential, with Shaft and Pinion         G1000-           F382         Gear, Differential, with Shaft         G1000-           F389         Pinion, Differential Bevel with Bushing (Furnish AF405 for G1000-G1167)         G1168-           F405         Bevel Gear and Pinion, Assembly (Furnished in place of AF389 or F165)         G1000-           163         Shaft, Differential Bevel Pinion         G1000-           165         Bevel Gear and Spur Pinion, Differential (Furnish AF405 for G1000-G1167)         G1168-           166         Washer, Differential Thrust         G1000-           167         Cover, Differential Shaft, R. H. Bearing         G1000-           168R         Quill, Differential Bearing         G1000-           169         Snap Ring, Differential Shaft, R. H. Bearing         G1000-           170         Shim. Differential Bearing Quill (Steel, Thick)         G1000-		DIFFERENTIAL		
F299         Gear, Differential, with Shaft and Pinion         G1000-           F382         Gear, Differential, with Shaft         G1000-           F389         Pinion, Differential Bevel with Bushing (Furnish AF405 for G1000-G1167)         G1168-           F405         Bevel Gear and Pinion, Assembly (Furnished in place of AF389 or F165)         G1000-           163         Shaft, Differential Bevel Pinion         G1000-           165         Bevel Gear and Spur Pinion, Differential (Furnish AF405 for G1000-G1167)         G1168-           166         Washer, Differential Thrust         G1000-           167         Cover, Differential Shaft, R. H. Bearing         G1000-           168R         Quill, Differential Bearing         G1000-           169         Snap Ring, Differential Shaft, R. H. Bearing         G1000-           170         Shim, Differential Bearing Quill (Steel, Thick)         G1000-	7298	Differential, Complete		
F382         Gear, Differential, with Shaft.         G1000-G1167           F389         Pinion, Differential Bevel with Bushing (Furnish AF405 for G1000-G1167)         G1168-G1168-G1000-G1167           F405         Bevel Gear and Pinion, Assembly (Furnished in place of AF389 or F165)         G1000-G1000-G1167           163         Bevel Gear and Spur Pinion, Differential (Furnish AF405 for G1000-G1167)         G1168-G1000-G1167           166         Washer, Differential Thrust         G1000-G1000-G1000-G1000-G1000-G1000-G1000-G1000-G1000-G1000-G1000-G1000-G1000-G1000-G1000-G1000-G1000-G1000-G1000-G1000-G1000-G1000-G1000-G1000-G1000-G1000-G1000-G1000-G1000-G1000-G1000-G1000-G1000-G1000-G1000-G1000-G1000-G1000-G1000-G1000-G1000-G1000-G1000-G1000-G1000-G1000-G1000-G1000-G1000-G1000-G1000-G1000-G1000-G1000-G1000-G1000-G1000-G1000-G1000-G1000-G1000-G1000-G1000-G1000-G1000-G1000-G1000-G1000-G1000-G1000-G1000-G1000-G1000-G1000-G1000-G1000-G1000-G1000-G1000-G1000-G1000-G1000-G1000-G1000-G1000-G1000-G1000-G1000-G1000-G1000-G1000-G1000-G1000-G1000-G1000-G1000-G1000-G1000-G1000-G1000-G1000-G1000-G1000-G1000-G1000-G1000-G1000-G1000-G1000-G1000-G1000-G1000-G1000-G1000-G1000-G1000-G1000-G1000-G1000-G1000-G1000-G1000-G1000-G1000-G1000-G1000-G1000-G1000-G1000-G1000-G1000-G1000-G1000-G1000-G1000-G1000-G1000-G1000-G1000-G1000-G1000-G1000-G1000-G1000-G1000-G1000-G1000-G1000-G1000-G1000-G1000-G1000-G1000-G1000-G1000-G1000-G1000-G1000-G1000-G1000-G1000-G1000-G1000-G1000-G1000-G1000-G1000-G1000-G1000-G1000-G1000-G1000-G1000-G1000-G1000-G1000-G1000-G1000-G1000-G1000-G1000-G1000-G1000-G1000-G1000-G1000-G1000-G1000-G1000-G1000-G1000-G1000-G1000-G1000-G1000-G1000-G1000-G1000-G1000-G1000-G1000-G1000-G1000-G1000-G1000-G1000-G1000-G1000-G1000-G1000-G1000-G1000-G1000-G1000-G1000-G1000-G1000-G1000-G1000-G1000-G1000-G1000-G1000-G		Goar Differential with Shaft and Pinion	G1000-	
F389		C Differential with Chaft	G1000-	3
F405   Bevel Gear and Pinion, Assembly (Furnished in place of AF389 or F165)   G1000-116		Gear, Differential, With Shart.	G1168	3
Shaft, Differential Bevel Pinion   G1000-   Bevel Gear and Spur Pinion, Differential (Furnish AF405 for G1000-G1167)   G1168-   G1000-   G1000-   G1000-   G1000-   G1000-   G1000-   G1000-   G1000-   G1000-   G1000-   G1000-   G1000-   G1000-   G1000-   G1000-   G1000-   G1000-   G1000-   G1000-   G1000-   G1000-   G1000-   G1000-   G1000-   G1000-   G1000-   G1000-   G1000-   G1000-   G1000-		Pinion, Differential Bevel with Dushing (Furnish AF 409 for G1000 - G1007)	G1000 1167	1
163		Bevel Gear and Pinion, Assembly (Furnished in place of Ar 389 of F165)		
165   Bevel Gear and Spur Pinion, Differential (Furnish AF405 for G1000-G1167)   G1168-   166   Washer, Differential Thrust	.63	Shaft Differential Revel Pinion	G1000-	3
166         Washer, Differential Thrust         G1000-           167         Cover, Differential Shaft, R. H. Bearing         G1000-           168R         Quill, Differential Bearing         G1000-           169         Snap Ring, Differential Shaft, R. H. Bearing         G1000-           170         Shim, Differential Bearing Quill (Steel, Thick)         G1000-		Revel Gear and Spur Pinion. Differential (Furnish AF405 for G1000-G1167)	G1168-	3
167   Cover, Differential Shaft, R. H. Bearing   G1000-   168R   Quill, Differential Bearing   G1000-   169   Snap Ring, Differential Shaft, R. H. Bearing   G1000-   170   Shim, Differential Bearing Quill (Steel, Thick)   G1000-		Washer Differential Thrust	G1000	3
168R         Quill, Differential Bearing         G1000-           169         Snap Ring, Differential Shaft, R. H. Bearing         G1000-           170         Shim, Differential Bearing Quill (Steel, Thick)         G1000-		Cover Differential Shaft, R. H. Bearing	G1000-	3
169   Snap Ring, Differential Shaft, R. H. Bearing		Ovid, Discontina States, in It. Southing.		3
170   Shim, Differential Bearing Quill (Steel, Thick) G1000-		Quan Ding Differential Shaft R H Regging		3
170   Shim. Differential Bearing Quili (Steel, Thick)		Snap King, Differential Shalt, R. H. Dearing		3
= 1 = 1 = 1 = 1 = 1 = 1 = 1 = 1 = 1 = 1		Shim, Differential Bearing Quill (Steel, Thick)		
Shim, Differential Bearing Quill (Steel, Thin)	.71	Shim, Differential Bearing Quill (Steel, Thin)		3
Shim, Differential Bearing Quill (Vellumoid, Thick)		Shim, Differential Bearing Quill (Vellumoid, Thick)		3
173   Shim Differential Bearing Quill (Vellumoid, Thin) G1000-		Shim Differential Bearing Quill (Vellumoid, Thin)		3
Bushing, Differential Bevel Pinion		Bushing, Differential Bevel Pinion	G1000-	3

Part Number	NAME AND DESCRIPTION	Serial Number	Plate No.
	DIFFERENTIAL—Continued		
JD7288 JD7391	Cup, Differential Bearing, R. H. and L. H. Cone, Differential Bearing, R. H. and L. H.	G1000- G1000-	32 32
A meD	Note Described Short	<b>G</b>	
A76R AD1275	Nut, Rear Axle Shaft Felt Washer, Rear Axle	G1000- G1000-	31
AF318 AF341	Shaft, Rear Axle. Housing, Rear Axle, F226R, with Bearing Cups and Oil Seals	G1000-	31
AF342	Oil Seal, Rear Axle Inner Bearing	G1000- G1000-	31
C1220	Dowel Pin, Rear Axle Housing to Case	G1000-	31
C1479 D625	Stud, for Implement Attachment in Rear Axle Housing Pipe Plug, Rear Axle Housing Drain	G1379– G1000–	31
D2454	Spacer, Rear Axle Bearing	G10002698	31
E2244 F227	Plug, Rear Axle Housing Cover Filler. Gasket, Rear Axle Housing to Case	G1000- G1000-	31
F228	Washer, Rear Axle Oil Seal	G1000-	31
F230 F231	Retainer, Rear Axle Felt Gear, Final Drive	G1000- G1000-	31
F264R	Cover, Rear Axle Housing	G1000-	31
F265 F386	Gasket, Rear Axle Housing to Cover Spacer, Rear Axle Bearing	G1000- G2699-	31
JD7298	Cup, Rear Axle Bearing	G2099- G1000-	31
$ m JD7376 \ JD7759$	Cone, Rear Axle Bearing Oil Fitting, Alemite, No. 1610	G1000- G1000-	31
001100		G1000-	31
AF356	REAR WHEELS Drive Wheel, Cast, F337R with Demountable Rim for 10.00x36" or		
A DOME	11.25x36" Low Pressure Rubber Tires	G1000	
AF375	Drive Wheel, Cast, F337R, with Studs and Nuts, for 10.00x36" or 11.25x36" Low Pressure Rubber Tires	G1000-	34
AF411	Drive Wheel, Spoke Type, D. C. Rim, for 10.00x36" or 11.25x36" Low Pressure Rubber Tires.	G1000-	34
F22R	Clamp, Drive Wheel Hub	G1000-	33
F23 JD1227	Capscrew, Drive Wheel Hub Clamp Drive Wheel, Flat Tire	G1000- G1000-	33
$\overline{\mathrm{JD1228}}$	Drive Wheel, Skeleton Type.	G1000-	33
	REAR WHEEL EQUIPMENT		
A685	Spacer, on Drive Wheel Support to Drive Wheel Bolt.	G1000-	34
A685 A686	Spacer, Skeleton Drive Wheel Cast Lug.  Bolt, Skeleton Drive Wheel Cast Lug.	G1000- G1000-	$\begin{vmatrix} 34 \\ 34 \end{vmatrix}$
A686	Bolt, Drive Wheel Support to Road Band Support	G1000-	34
A1298 AA1002	Lug, Spud	G1000-	33
A C C 4 0	10.00x36" or 11.25x36" Low Pressure Rubber Tires	G1000-	34
AC649 AF436	Lug, Cone    Road Band, Drive Wheel	G1000- G1000-	33
B634R	Rim Clamp, for F337R Cast Wheel	G1000-	34
C744 C1030	Washer, on Drive Wheel to Road Band Support Bolt	G1000- G1000-	34
C1479	Stud, Rim Clamp to Drive Wheel	G1000-	34
C1517 C1646R	Bolt, Sand Lug. Lug, Button.	G1000- G1000-	33
C2199R	Lug, Sand	G1000-	33
D233 D411	Lug, Spade, 4" High	G1000- G1000-	33
D573	Lug. Spade, 6" High	G1000	33
D938 D1078	Washer, Spade Lug—Sand Lug. Lug, Spade, 5" High.	G1000- G1000-	33
D1283	Lug, "A" Shape, 5" High Lug, Spade, 5" Heavy Duty	G1000-	33
D2121 D2184	Lug, Spade, 5" Heavy Duty	G1000- G1000-	33
D2186	Washer, Hook Bolt	G1000-	34
D2446 D2447	Lug, 31° Face, 6" Spade. Lug, Spade, 4" Heavy Duty.	G1000-	33
D2627	Lug, "A" Shape, 6" High	G1000- G1000-	33
F295R	Lug, Cast, Skeleton Drive Wheel	G1000-	33
F336	Rim, Extension	G1000-	33

Part Number	NAME AND DESCRIPTION	Serial Number	Pla N
	REAR WHEEL EQUIPMENT—Continued		
7405	Support, Road Band	G1000-	3
7407	Support, Drive Wheel	G1000-	3
706R	Washer, Button Lug	G1000-	3
	DIFFERENTIAL BRAKES		
188R	Pedal, Brake, R. H	G1000-	3
189R	Pedal, Brake, L. H.	G1000-	3
120	Dowel, Brake	G1000	3
134	Pin, Brake Adjusting	G1000	3
149	Roller, Brake Shoe	G1000-	3:
151 152	Screw, Brake Adjusting	G1000-	3
132 1321	Shaft, Brake Lever	G1000- G1000-	3
345	Pin, Brake Shoe Roller	G1000- G1000-	3:
348	Spring, Brake Shoe	G1000-	3
441	Lining, Brake Shoe	G1000-	3
510	Guard, Brake Shaft Dust (Inner)	G1000-	3
1163	Bushing, Brake Shaft (Outer)	G1000-	3
1168	Washer, Brake Shaft Thrust	G1000-	3
A314 A319	Shoe, Brake, with Lining	G1000-	3
A811	Support, Brake Latch. Oil Cup, Outer Brake Shaft Bearing.	G1000-2075 G1000-	3
B330	Support, Brake Latch.	G1000- G2076-	3:
F286	Housing, Brake, F150R, R. H., with Bushings and Oiler	G2070- G1000-	3
F287	Housing, Brake, F151R, L. H., with Bushings and Oiler.	G1000- G1000-	3
F291	Drum, Brake, with Hub	G1000-	3
F395	Shaft, Brake with Nut	G1000-	3
305	Latch, Brake	G2076-	3
2182	Latch, Brake	G1000-2075	3
1156	Washer, Brake Shaft	G1000-	3
'152 '155	Bushing, Brake Shaft (Inner)	G1000-	3
155 157	Nut, Brake Shaft	G1000- G1000-	3
(2525	Pipe Plug, in Brake Housing	G1000- G1000-	3
7R	Washer, Pivot, on Brake Latch	G1000-	3
	FRONT WHEELS AND FRONT WHEEL EQUIPMENT		
215	Band, Front Wheel Guide (1-1/2" High)	G1000-	3
777	Band, Front Wheel Guide	G1000-	3
1556	Gasket, Front Wheel Hub Cap (Disk Wheel)	G1000-	3
1828	Hook Bolt	G1000-	3
A663	Washer, Front Wheel Felt	G1000-	3
A1399	Hub, Front Wheel (A1553R), with Cups.	G1000-	3
A1407 C119	Hub Cap, with Alemite Fitting (Disk Wheel) Hub Cap, with Oil Fittings, Front Wheel	G1000- G1000-	3
.C365	Hub, Front Wheel (Disk Type)	G1000- G1000-	$\begin{vmatrix} 3 \\ 3 \end{vmatrix}$
C847	Front Wheel, with Bolts (Disk Type)	G1000-	3
D452	Nut. Front Wheel Knuckle	G1000-	3
F210	Front Wheel, with Bearing Cups, less Hub Cap	G1000-	3
F402	Scraper, Front Wheel	G1000-	3
677	Gasket, Front Wheel Hub Cap	G1000-	3
1732	Band, Front Wheel Guide (2-1/2" High)	G1000-	
	Rim, Front Wheel Extension Clip, Front Wheel Extension Rim.	G1000-	3
		G1000-	3
2309	Retainer Front Wheel Felt	G1000-	ાંગ
2309 635	Retainer, Front Wheel Felt	G1000- G1000-	
2309 635 827	Retainer, Front Wheel Felt	G1000-	3
2309 635 827 D15	Retainer, Front Wheel Felt	G1000- G1000-	3
2309 9635 9827 D15 D1232	Retainer, Front Wheel Felt	G1000- G1000- G1000-	3 3
2309 1635 1827 D15 D1232	Retainer, Front Wheel Felt	G1000- G1000- G1000- G1000-	333333
2309 635 827 D15 D1232 D7216 D7224	Retainer, Front Wheel Felt	G1000- G1000- G1000- G1000- G1000-	999999
2308 2309 0635 D15 D1232 D7216 D7224 D7266 D7270	Retainer, Front Wheel Felt. Washer, on Hook Bolt. Bolt, Front Wheel Hub (Disk Type). Front Wheel with Rim (Disk Type) For 6.00x16" Low Pressure Rubber Tires. Cone and Roller, Front Wheel Outer Bearing. Cone and Roller, Front Wheel Inner Bearing. Cup, Front Wheel Outer Bearing. Cup, Front Wheel Inner Bearing.	G1000- G1000- G1000- G1000- G1000- G1000-	33 33 33 33
2309 1635 1827 D15 D1232 D7216 D7224 D7266	Retainer, Front Wheel Felt	G1000- G1000- G1000- G1000- G1000-	333333333333333333333333333333333333333

Part Number	NAME AND DESCRIPTION	Serial Number	Plate No.
	FRONT END SUPPORT		
AF319	Support, Front End	G1000-	35
	PEDESTAL	G1000	0.7
A133	Washer, Steering Sector	G1000- G1000-	$\begin{vmatrix} 37 \\ 32 \end{vmatrix}$
A257 A288	Cover, Steering Gear HousingShim, Steering Worm Quill, 1/32" Thick	G1000- G1000-	32
A289	Shim, Steering Worm Quill, 1/64" Thick.	G1000-	32
A396	Packing, Spindle Adjusting Bushing	G1000-	32
A435	Gasket. Steering Gear Housing Cover	G1000-	32
A490	Shim, Steering Spindle, Upper	G1000-	32
A491R	Bushing, Steering Spindle Eccentric	G1000- G1000-	32
A776	Stop Pin, Steering Sector Shim, Steering Worm Quill, .005"006" Thick.	G1000- G1000-	32
A1052 A1422	Washer, Spindle Lower (Cork)	G1000-	32
11422	Can Spindle Lower	G1000-	32
AF322	Pedestal, F241R, with Stop Pin and Cup	G1000-	32
B32	Packing, Steering Shaft	G1000-	32
B33	Nut, Steering Shaft Packing	G1000-	$\begin{vmatrix} 32 \\ 32 \end{vmatrix}$
C2327	Gasket, Spindle, Lower Cap	G1000- G1000-	32
7146R 7349	Quill, Steering Worm	G1000-	32
K2525	Pipe Plug, Steering Gear Housing Drain	G1000-	32
D7684	Rearing Steering Spindle, Lower	G1000-	32
D7759	Oil Fitting, No. 1610, Upper and Lower Pedestal Bearings	G1000-	31
	CHEEDING DADING		
1100	STEERING PARTS Washer, Steering Sector	G1000-	37
A133 A301	Bushing, Steering Shaft, Rear	G1000-1378	25
1910	Bushing, Steering Shaft, Rear	G1379-	25
AA380	Whool Steering	G1000-	37
AA1575	Bearing, A1909R, with Bushing, Steering Shaft, Rear	G1000-	25
AF281	Shaft and Worm Steering	G1000- G1000-	$\begin{vmatrix} 37 \\ 37 \end{vmatrix}$
AF324	Double Knuckle with Spindle and Dust Excluder  Bracket, Steering Shaft Bearing	G1000- G1000-	25
B392R D342	Woodruff Key, in Steering Shaft	G1000-	37
D342 D1771	Nut, Steering Wheel to Shaft	G1000-	37
F147	Support, Steering Shaft, Rear	G1000-	25
F245	Sector, Steering	G1000-	37
m JD7205	Cone, Steering Shaft Worm	G1000-	$\begin{vmatrix} 37 \\ 37 \end{vmatrix}$
m JD7253	Cup, Steering Shaft Worm	G1000-	31
	DRAWBAR		
A334	Nut, Drawbar Clevis, Special	G1000-	36
A507	Pin Drawhar Roller	G1000-	36
A850R	Roller, Drawbar	G1000- G1000-	36
AF373 AF383	Support, Drawbar	G1000- G1000-	36
A. r. 303 F333	Clevis, Drawbar, Lower	G1000-	
F334	Clevis. Drawbar. Upper	G1000-	
F335	End, Drawbar	G1000-	36
	C TO A TO		1
A COD	SEAT Body, Seat Support	G1000-	37
A60R A222	Channel, Seat Support	G1000-	37
A333	Nut, Seat Spring Bolt (Special)	G1000-	37
A618	Spring, Seat	G1000-	37
A619	Bolt. Seat Spring (9" Long)	G1000-	37
AD1606	Seat	G1000-	37
C1980	Pin, Channel Seat Support	G1000- G1000-	37
C1982R C1985	Washer, Seat Spring	G1000- G1000-	37
D1797	Nut, Seat Clamp	G1000-	37
	· ·		
	PLATFORM	G1000-	37
AA318	Platform, with Brake Latch SupportsSupport, Brake Latch	G1000- G1000-2075	37
AA319 AB330	Support, Brake Latch	G2076-	37
777000	Dapport, Diano Lavon		
	i .		
	FENDERS Fender, R. H	G1000-	<b> </b>

Part Number	NAME AND DESCRIPTION	Serial Number	Pl N
	MAGNETO		
<b>14</b> 70	Clamp, Spark Plug Cable	G1000-	3
471	Clip, Spark Plug Cable	G1000-	3
500	Gasket, Magneto to Governor Case	G1000-	3
A1084	Insulator, Spark Plug Porcelain	G1000-	3
C600	Spark Plug	G1000-	3
D1400	Magneto	G1000-	3
D1454	Cable, Spark Plug, Complete, R. H.	G1000-	3
F233	Shield and Cable Conduit, Spark Plug	G1000-	3
F234	Cable, Spark Plug, Complete, L. H	G1000-	3
465R	Clamp, Spark Plug Cable Conduit	G1000-	3
0465	Gasket, Spark Plug	G1000- G1000-	3
2808	Washer, on Magneto to Governor Case Screws	G1000- G1000-	3
29R		G1000-	"
D1510	MAGNETO PARTS Center Brush	G1000-	3
D1510	Distributor Block, Complete	G1000-	3
D1524	Distributor Brush with Spring.	G1000-	3
D1525	Front Cover, Gasket and Dowel Pin	G1000-	3
D1526	Wire, Condenser Lead	G1000-	3
D1527	Coil, Complete, with Primary and Ground Leads	G1000-	3
D1528	Lead Wire, Coil to Ground	G1000-	3
D1529	Wire, Primary Lead	G1000-	3
D1530	Wire, Breaker Lead	G1000-	9
D1531	Impulse Drive Member	G1000-	3
D1532	Housing, Magneto	G1000-	9
D1533	Cam Wiper and Bracket	G1000-	3
D1534	Distributor Rotor	G1000-	3
D1535	Breaker Bar, Complete	G1000- G1000-	9
D1536	Point, Stationary Contact, with Bracket and Breaker Bar Fulcrum Pin.  Distributor Bearing	G1000- G1000-	9
D1537 D1538	Condenser	G1000-	3
D1539	Rotor Bearing.	G1000-	3
D1539	Rotor Assembly	G1000-	3
D1541	Shell, Impulse Coupling, with Spring Locating Pin	G1000-	3
D1542	Spring, Impulse Coupling, with Felt	G1000-	3
$\overline{D1543}$	Plate, with Impulse Stop Pin	G1000-	9
1085	Washer, Contact Bracket	G1000-	3
1092	Screw, Timing Slot	G1000-	3
1093	Screw, Distributor Shaft	G1000-	5
1093	Screw, Rotor and Distributor Gears	G1000-	18
1324	Lock Washer, Breaker Bar Spring Screw	G1000-	1 5
1335	Key, Rotor Shaft	G1000- G1000-	1 9
1350	Lock Washer, Timing Slot ScrewLock Washer, Condenser Lead	G1000- G1000-	9
1350	Lock Washer, Distributor Block Screw	G1000- G1000-	8
$1350 \\ 1350$	Lock Washer, Breaker Bar Terminal Screw	G1000-	3
$1350 \\ 1350$	Lock Washer, Coil Clamp Screw	G1000-	9
1350	Lock Washer, Ground Stud	G1000-	3
$1350 \\ 1350$	Lock Washer, Front Cover Screw	G1000-	3
1145	Screw, Front Cover	G1000-	9
2213	Screw, Front Bearing Plate	G1000-	9
2660	Thumb Nut. Distributor Block	G1000-	1
2661	Coil Spring, Distributor Block, High Tension Contact	G1000-	1 5
2662	Gasket, Distributor Block	G1000-	{
2663	Gasket, Front Cover	G1000-	{
2664	Dowel Pin, Front Cover	G1000-	1
2666	Snap Ring, Impulse Pawl	G1000- G1000-	9
2667	Felt, Impulse Drive Member	G1000- G1000-	8
2669	Oil Hole Plug	G1000- G1000-	8
$2670 \\ 2671$	Cover, Timing Slot	G1000-	3
2673	Felt Washer, Rotor Bearing, Impulse End	G1000-	3
2674	Retainer, Felt Washer Rotor Bearing.	G1000-	3
2675	Screw, Rear Bearing Oil Hole Plug.	G1000-	3
2676	Disk, Safety Cap	G1000-	3
2677	Adjusting Plate, Breaker Bar	G1000-	3
2678	Terminal Bracket, Breaker Bar Spring	G1000-	3
2679	Insulation, Breaker Stud	G1000-	3

Part Number	NAME AND DESCRIPTION	Serial Number	I
	MAGNETO PARTS—Continued		
2680	Gear, Distributor	G1000-	
2681	Collar, Distributor Gear Spacing	G1000-	
2682	Distributor Cam and Shaft	G1000-	
2683 2684	Clamp, Coil	G1000- G1000-	ı
2685	Insulator, Coil (Bottom).	G1000- G1000-	ļ
2686	Insulator, Coil Lead	G1000-	
2687	Insulation, Ground Terminal Connector.	G1000-	
2688	Connection Clip, Ground Outside	G1000-	
2689	Terminal Connector, Ground	G1000-	
2690	Pinion, Rotor	G1000	
2691	Plate, Front Bearing	G1000-	
2692	Screw, Distributor Bearing Oil Hole	G1000-	
2693	Sealing Cap, Main Bearing	G1000-	
2694	Shim, Rotor Bearing, .002". Shim, Rotor Bearing, .003".	G1000-	- 1
2695	Button, Centering, Impulse Spring	G1000- G1000-	
2696 2697	Magnet	G1000- G1000-	
2698	Cap, Magnet Screw.	G1000- G1000-	
699	Screw, Distributor Block.	G1000-	
2700	Screw, Breaker Bar Spring.	G1000-	
2701	Screw, Contact Bracket Pivot	G1000-	
702	Screw, Connector Plate	G1000-	
2702	Screw, Contact Bracket Holding (Short)	G1000-	
2703	Screw, Contact Bracket Holding (Long)	G1000-	
2704	Screw, Breaker Base Plate	G1000-	
2705	Screw, Breaker Terminal	G1000-	
2707	Screw, Coil Clamp	G1000- G1000-	
2708 2709	Stud, Ground Terminal	G1000- G1000-	
2710	Screw, Magnet.	G1000- G1000-	
2712	Washer, Insulating, Breaker Bar Terminal Screw.	G1000-	ļ
2713	Washer, Breaker Bar Terminal Screw	G1000-	
2714	Washer, Distributor Gear	G1000-	-
2714	Washer, Rotor Pinion	G1000-	
2715	Washer, Insulating, Ground Stud, Outside	G1000-	
2716	Washer, Ground Stud	G1000-	
2717	Washer, Notched Impulse Coupling Nut	G1000- G1000-	
2718 2719	Pawl, Impulse Coupling	G1000- G1000-	
2720	Lock Washer, Front Bearing Plate Screw.	G1000-	- 1
2720	Lock Washer, Distributor Shaft Screw.	G1000-	
720	Lock Washer, Ground Terminal Screw	G1000-	
2720	Lock Washer, Pinion Gear Screw	G1000-	- 1
2721	Lock Washer, Impulse Shaft	G1000-	- 1
2722	Lock Washer, Magnet Screw	G1000-	- 1
2723	Nut, Breaker Bar Terminal	G1000-	
2723	Nut, Condenser Lead Wire	G1000-	1
$2724 \\ 2725$	Nut, Breaker Terminal	G1000- G1000-	
2726 2726	Hex. Nut, Ground Terminal.  Hex. Nut, Impulse Starter.	G1000- G1000-	
2727	Key, Distributor Gear.	G1000-	
727	Key, Pinion Gear	G1000-	
	.		
	CARBURETOR	Ø4.006	1
830	Plug Screw for Drilled Holes	G1000-	
7240	Carburetor, Complete	G1000-	
7241	Carburetor Body	G1000-	
.49 .50	Bowl Casting	G1000- G1000-	
150 157	Gasket, Bowl Nut.	G1000- G1000-	
855	Idle Plug	G1000- G1000-	-
2501	Float Valve and Seat Assembly.	G1000-	
2502	Shaft, Throttle.	G1000-	- 1
2504	Bushing, Throttle Shaft, Upper	G1000-	-
2506	Throttle Lever Assembly	G1000-	
392	Body, Solder Bushing, Fuel Pipe	G1000-	1
2530	Bushing, Throttle Shaft, Lower	G1000-	
348	Choker Disk, Air Valve	G1000-	- 1

Part Number	NAME AND DESCRIPTION	Serial Number	PI
	CARBURETOR—Continued		
1121	Drain Cock	G1000-	3
I-18	Screw, Choker Disk	G1000-	3
<b>C245</b> 8	High Speed Needle	G1000-	3
<b>Z2460</b>	Choker Lever and Shaft Assembly	G1000-	3
X2461	Idle Needle	G1000-	3
<b>C2462</b>	Strainer, Complete	G1000-	3
8-O	Spring, Throttle Stop	G1000-	3
$\mathbf{W}_{-}$	Screw and Washer, Float	G1000-	3
$\mathbf{o}\mathbf{w}$	Clamp Screw, Throttle Lever Adjusting Screw	G1000-	3
7 W	Screw, Throttle Lever	G1000-	3
$1 \underline{\mathbf{W}}$	Friction Ball, Needle Valve	G1000-	3
5W	Plug Screw, for Drilled Holes	G1000-	3
7 W	Spring, Friction Ball	G1000-	8
3W	Lock Washers, Choker Disk Screw	G1000-	3
5W	Spring, Nozzle Retaining	G1000-	3
7W	Stop Pin, Throttle Lever	G1000-	3
$3\mathbf{W}$	Spring, Choker Lever Friction	G1000-	3
$\mathbf{w}$	Cork Float	G1000-	3
$\mathbf{W}$	Screws, Throttle Disk	G1000-	8
$\mathbf{w}$	Adjusting Screw, Throttle Lever	G1000-	8
$\mathbf{w}$	Washer, Choker Lever Friction Spring	G1000-	8
$\mathbf{w}$	Gasket, Float Valve Seat	G1000-	8
$\cdot \mathbf{W}$	Washer, Choke Friction	G1000-	{
$\mathbf{w}$	Lever, Float	G1000-	8
$\mathbf{w}$	Disk, Throttle	G1000-	{
$\mathbf{W}$	Gasket, Strainer	G1000-	8
$\mathbf{w}$	Gasket, Bowl	G1000-	{
$\mathbf{w}$	Pipe Plug, Hex. Head	G1000-	{
$\mathbf{w}$	Pipe Plug, Headless	G1000-	{
$\mathbf{W}$	Lock Washer, Throttle Disk Screws	G1000-	{
$\mathbf{w}$	Drill Plug (7/32"-32)	G1000-	{
$\mathbf{w}$	Drill Plug (1/4"-28)	G1000-	{
$\mathbf{w}$	Pin, Float Pivot	G1000-	{
$\mathbf{W}$	Screw, Float Bearing	G1000-	{
lW	Screw, Choker Friction Spring	G1000-	8
$\mathbf{w}$	Nozzle	G1000-	8
21R	Gasket, Carburetor to Manifold	G1000-	18
A931	AIR CLEANER Air Stack	G1000-	3
B822	Side Rod Bolts, Air Cleaner	G1000-	3
F276	Elbow, Carburetor Intake, F139R, with Pipe	G1000-	1
F277	Air Cleaner	G1000-	}
F278	Body, Air Cleaner.	G1000-	}
F279	Oil Cup, Air Cleaner	G1000-	}
317	Clamp, Carburetor Inlet Hose.	G1000-	
572	Wing Nut, Cup Retaining Bolt.	G1000-	
1034	Gasket, Elbow to Carburetor	G1000-	
41	Hose, Air Cleaner Elbow to Carburetor.	G1000-2399	
42R	Bracket, Air Cleaner	G1000-	}
43	Gasket, Air Cleaner	G1000-	
888	Hose, Air Cleaner Elbow to Carburetor.	G2400-	
3151	Washer, Cup Retaining Bolt.	G1000-	
		42000	
E010	TOOL BOX AND TOOLS	C1000	
F313	Tool Box.	G1000-	4
352	Socket Wrench for Connecting Rod Bolt Nuts	G1000-	14
353	Socket Wrench for Spade Lug and Flywheel Bolt Nuts	G1000-	4
7751	Grease Gun No. 5545.	G1000-	4
3151	Washer, Tool Box Bolt	G1000-	1 4
9R	Washer, Tool Box to Front End Bolt	G1000-	4
	POWER SHAFT PARTS	G-1000	
378	Snap Ring, Power Shaft Drive Shaft Left Bearing	G1000-	4
552	Arm, Power Shaft Shifter	G1000-	4
	Snap Ring, Power Shaft Drive Shaft Left Bearing	G1000-	4
334			
334 377	Spring, Power Shaft Shifter Hand Lever	G1000-	4
334	Spring, Power Shaft Shifter Hand Lever	G1000- G1000- G1000-	4

Part Number	NAME AND DESCRIPTION	Serial Number	P
	POWER SHAFT PARTS—Continued		
`247	Woodruff Key, Pinion	G1000-	4
248	Gear, Power Shaft Bevel Drive	G1000-	4
249	Gear, Power Shaft Drive Shaft Sliding	G1000-	4
250R	Cover, Power Shaft Drive Shaft Right Bearing	G1000-	4
251	Shim, Power Shaft Bearing Cover, Thick	G1000-	4
252	Shim, Power Shaft Bearing Cover, Thin	G1000-	4
253	Shaft, Power Shaft Shifter	G1000-	4
254	Shifter, Power Shaft Gear	G1000-	4
255	Lever, Power Shaft Shifter, Hand	G1000-	4
256	Pinion, Power Shaft Bevel Driven.	G1000-	2
257 257	Washer, Power Shaft Bevel Driven Pinion Thrust	G1000-	
258	Spacer, Power Shaft Bevel Drive Pinion Bearing	G1000-	
259R	Cover, Power Shaft Bearing	G1000-	
	Tacky Lower Shart Bearing.	G1000-	
262	Lockplate, Power Shaft Bearing Cover	G1000- G1000-	
263	Coupling, Power Shaft		- 1
266	Shaft, Power	G1000-	'
267_	Snap Ring, Power Shaft Rear End	G1000-	4
268R	Stuffing Box, Power Shaft	G1000-	1.
269	Gasket, Power Shaft Stuffing Box	G1000-	'
270	Packing, Power Shaft Rear End (3 used)	G1000-	4
271R	Gland, Power Shaft	G1000-	•
272R	Guard, Power Shaft	G1000-	
273	Gasket. Power Shaft Guard	G1000-	.
7502	Bearing, Power Shaft Bevel Driven Pinion, Rear, Outer Race and Roller.	G1000-	١.
7538	Bearing, Power Shaft Drive Shaft, Left, Outer Race and Roller	G1000-	١.
07558	Bearing, Power Shaft Drive Shaft, Left, Inner Race	G1000-	١.
7665	Bearing, Power Shaft Drive Shaft, Right	G1000-	١.
		G1000-	
07682	Bearing, Power Shaft, Rear	G1000-	
7951	Bearing, Power Shaft Bevel Pinion, Front, Outer Race and Roller	G1000- G1000-	
5R	Ball, Power Shaft Shifter		1
226R	Washer, on Power Shaft Shifter Lever	G1000-	1
140	Valve, Relief	P.L.G. 100-	
$\frac{140}{147}$	Valve, Relief	P.L.G. 100-	
147	Key Washer, in Power Lift Pedals	P.L.G. 100-	
354	Spring, Cam Trip Lever	P.L.G. 100-	
521	Gasket, Relief Valve Spring Nut (Copper)	P.L.G. 100- P.L.G. 100-	
608	Washer, on Control Shaft	P.L.G. 100-	
640		P.L.G. 100-	1
642	Valve, By-Pass	P.L.G. 100-	
348	Pin, Control Lever Pawl	P.L.G. 100-	
359	Spring, Relief Valve	P.L.G. 100-	
364	Rod, Control	P.L.G. 100-	
365	Pin. Pump Follower Gear	P.L.G. 100-	-   -
676	Key (Woodruff) in Pump Drive Gear	P.L.G. 100-	
379	Spring, Control Lever Pawl	P.L.G. 100-	
380	Key Washer, Control Lever	P.L.G. 100-	
731	Bushing, Pump Follower Gear		
818	Dowel Pin, Pump Body (Upper)	P.L.G. 100-	
1427R	Pedal, R. H	P.L.G. 100-	
1427R 1428R	Dodol T U	P.L.G. 100-	
	Pedal, L. H	P.L.G. 100-	
1429R	Cam		
1431	Guide, Valve	P.L.G. 100-	
1432	Trip Leyer, Cam	P.L.G. 100-	
1433	Roller, Cam Follower	P.L.G. 100-	
1434	Pin, Cam Follower Roller	P.L.G. 100-	
1435	Shaft, Trip Lever and Cam Follower	P.L.G. 100-	
1436	Pawl, Control Lever	P.L.G. 100-	- 1
1437	Packing, Control Shaft (Cork)	P.L.G. 100-	-   -
1438	Shaft, Control	P.L.G. 100-	-   -
1439	Screw. Relief Valve Spring	P.L.G. 100-	
1440	Valve, Check	P.L.G. 100-	
1441	Plug, Check Valve Spring	P.L.G. 100-	
	Spring, Rock Shaft Return	P.L.G. 100-	-   .
1111	Bearing, Rock Shaft	P.L.G. 100-	
	Dearing, Index Shalt	P.L.G. 100-	
1445R	Tolare (filmottle		
1444 1445R 1446	Valve, Throttle		- 1
1445R 1446 1447	Valve, Throttle	P.L.G. 100-	
1445R	Valve, Throttle	P.L.G. 100- P.L.G. 100-	- 1

Part Number	NAME AND DESCRIPTION	Serial Number	Plate No.
	POWER LIFT PARTS—Continued		
A1452	Stud Valve Housing to Power Lift Housing	P.L.G. 100-	41
		P.L.G. 100-	41
A1453	Shield, Rock Shaft Return Spring	P.L.G. 100- P.L.G. 100-	41
A1861	Washer, under Power Lift Relief Valve Spring		
AA1103	Housing, A1430R, Valve, with Guide	P.L.G. 100-	40
AA1104	Cam Follower Assembly	P.L.G. 100-	40
AA1105	Lever, Control	P.L.G. 100-	40
AF361	Housing, F296R, with Oil Seal Bearing and Bushing	P.L.G. 100-	41
AF366	Gear, Pump Follower, with Bushing	P.L.G. 100-	41
AF368	Rock Shaft, with Dowel Pin, R. H. and L. H.	P.L.G. 100-	41
AF370	Rod, Connecting	P.L.G. 100-	41
AF371	Shaft with Coupling, Drive	P.L.G. 100-	41
B170	Spring, Control Shaft	P.L.G. 100-	40
B268	Spring, Check Valve	P.L.G. 100-	40
B268	Spring, Throttle Valve	P.L.G. 100-	40
B365	Spring, Cam Follower	P.L.G. 100-	$\bar{40}$
B425	Washer, Throttle Valve Adjusting Screw (Copper) (2 used)	P.L.G. 100-	41
B427	Cap Nut, Throttle Valve Adjusting Screw (Copper) (2 used)	P.L.G. 100-	41
B489		P.L.G. 100- P.L.G. 100-	40
	Shaft, Pedal		
C1220	Dowel Pin, R. H. Rock Shaft	P.L.G. 100-	41
D1969	Pin, Cam Trip	P.L.G. 100-	40
E2142	Pipe Plug, Oil Level Test	P.L.G. 100-	41
E2244	Pipe Plug, Oil Filler, in Valve Housing		41
F298	Bearing, Oil Seal	P.L.G. 100-	41
F299R	Body, Power Lift Pump	P.L.G. 100-	41
F301	Cup, Oil Seal, Pump Shaft	P.L.G. 100-	41
F302	Packing, Oil Seal	P.L.G. 100-	41
F303	Washer, in Oil Seal	P.L.G. 100-	41
F304	Spring, in Oil Seal	P.L.G. 100-	41
F305	Gear, Power Lift Pump Drive	P.L.G. 100-	41
F306R	Cover, Power Lift Pump	P.L.G. 100-	41
F307R	Cylinder, Power Lift	P.L.G. 100-	41
F308	Gasket, Power Lift Cylinder	P.L.G. 100-	41
F309R		P.L.G. 100-	41
	Piston, Power Lift.		41
F310	Cup, Power Lift Piston (Leather)	P.L.G. 100-	
F311R	Retainer, Power Lift Piston Cup	P.L.G. 100-	41
F312	Lock Plate, on Power Lift Piston Cup Retainer	P.L.G. 100-	41
$\mathbf{F}314$	Pin, Power Lift Piston	P.L.G. 100-	41
F315	Snap Ring, Power Lift Piston Pin	P.L.G. 100-	41
F316	Arm, Power Lift Crank	P.L.G. 100-	41
F317	Pin, Power Lift Crank	P.L.G. 100-	41
F323	Coupling, Power Lift Drive Shaft	P.L.G. 100-	41
F324	Rivet, Power Lift Drive Shaft Coupling	P.L.G. 100-	41
F325	Shaft, Power Lift Pump.	P.L.G. 100-	41
F338	Stud, Power Lift Pump Body and Cover to Housing	P.L.G. 100-	41
F339	Dowel, Lower, Power Lift Pump Body	P.L.G. 100-	41
F340	Bushing, Power Lift Pump Shaft	P.L.G. 100-	41
JD7759	Alemite Zerk Fitting No. 1610, on Rock Shaft Bearings	P.L.G. 100-	41
K2198		P.L.G. 100- P.L.G. 100-	41
	Stud, Power Lift Housing to Rear Axle Housing		
1452R	Drain Plug, in Power Lift Housing	P.L.G. 100-	41

Order Part Number	For Attaching	NAME AND DESCRIPTION	Size	Quan- tity Used	Plate No.
		CAP SCREWS			
C1871	A60R	Seat Support Body to Rear Axle Housing	1/2"x1-7/8"	4	l
D474	A178	Cam Follower Guide Support to Transmission Case.	1/2''x1-3/4''	3	l
A309	A1152	Oil Filter Body to Cover	5/16''x1- $3/4''$	ľí	
D2067	A1152	Oil Filter Body to Cover	5/16''x2-1/4''	$\tilde{2}$	l
1670R	A1180R	Fan Shaft Rear Bearing Housing to Case	3/8"x1"	$-\frac{1}{3}$	I
1669R	A1423	Spindle Lower Cork Cap to Pedestal	3/8"x3/4"	4	
1676R D916	A1445R A1597R	P.L. Rock Shaft Bearing to HousingOil Pump Drive Gear Bearing to Cam Follower Guide	7/16''x1-1/4''	3	
C806	A1787R	(Drilled)	3/8''x3/4'' 5/16''x9/16''	2 2	
1670R	AA227	Camshaft Left Bearing Housing to Transmission	3/8"x1"	2	ļ
1669R	AA300	Muffler to Radiator Top Tank	3/8"x3/4"	4	
1682R	AA318	Platform to Rear Axle Housing	1/2"x1"	2	
1669R	AA931	Air Stack to Air Cleaner Bracket	3/8"x3/4"	3	
A1448	AA1103	P.L. Valve Housing to P.L. Housing	1/2"x5-1/2"	6	
A871	AA1407	In Front Wheel Hub Cap (Disk Type)	5/16"x1-1/4"	6	
B568	AA1582	R. Fender Pedestal to Rear Axle Housing	5/8"x3-3/4"	6	
B568	AA1583	L. Fender Pedestal to Rear Axle Housing	5/8"x3-3/4"	6	
1671R 1672R	AC119	In Front Wheel Hub Cap	3/8"x1-1/4"	$\begin{vmatrix} 6 \\ 2 \end{vmatrix}$	
A1338	AD1400 AF233	Magneto to Governor Case	3/8"x1-1/2"	2	
1670R	AF240	Conduit Assembly to Front End	1/2"x1/2" 3/8"x1"	$\frac{2}{2}$	
D508	AF240 AF242		3/4''x1-1/2''	1	
A312	AF251	In Crankshaft	$5/8'' \times 1 - 1/2''$	4	
D475	AF252	Left Main Bearing to Case (Drined) Left Main Bearing Housing to Transmission Case	5/8''x1-1/2''	3	· · · ·
D1564	AF254	Radiator to Front End	5/8''x2-1/2''	1 2	::::
1683R	AF255	Cylinder Water Outlet to Cylinder	1/2''x1-1/4''	1 4	: : : <b>:</b>
1683R	AF258	Oil Pump to Case	1/2''x1- $1/4''$	3	
1676R	AF267	Governor Case to Transmission Case	7/16''x1-1/4''	$\frac{1}{4}$	
1677R	AF267	Governor Case to Transmission Case	7/16"x1-1/2"	$\overline{2}$	
1670R	AF276	Carburetor Inlet Elbow to Carburetor	3/8"x1"	1	
C529	AF277	Air Cleaner to Air Cleaner Bracket	1/2''x3- $1/2''$	3	
A313	AF286	Brake Housing to Case, R. H	5/8''x1- $3/4''$	3	
A313_	AF287	Brake Housing to Case, L. H	5/8''x1-3/4''	3	
1688R	AF319	Front End to Cylinder	3/4''x1-3/4''	4	
D2461	AF319	Front End to Case	3/4"x2"	4	· · · •
A313	AF341	Rear Axle Housing to Case	5/8''x1- $3/4''$	14	
1688R	AF373	Drawbar Support to Rear Axle Housing	3/4′′x1-3/4′′	4	
1683R	AF427	Radiator Inlet to Top Tank	1/2"x1-1/4"	1	
F384	AF427	Radiator Inlet to Top Tank	$\frac{3}{4}$ "x1-3/8"	1	
1670R 1670R	B247	Oil Pump Cover to Body	3/8"x1"	4	· · · ·
A871	B290R	Fan Bearing Housing to Fan Support	3/8"x1"	$\begin{vmatrix} 2\\2 \end{vmatrix}$	
1671R	B390R D687	Throttle Lever Stop	5/16''x1-1/4'' 3/8''x1-1/4''	$\begin{vmatrix} 2 \\ 2 \end{vmatrix}$	• • • •
1671R	D1082R	On Front Wheel Knuckle Nut.	3/8''x1-1/4''	$\frac{2}{2}$	
F23	F22R	Drive Wheel Hub Clamp to Hub	7/8"x5"	6	
1667R	F77R	Left Main Bearing Cover to Housing	5/16"x1"	2	::::
A309	F77R	Left Main Bearing Cover to Housing	5/16''x1-3/4''	3	
F384	F79	Radiator Inlet to Top Tank		1	
1675R	F108R	Governor Left Bearing Housing to Case	7/16"x1"	3	: : : :
1670R	F116R	Crankcase Cover to Case	3/8"x1"	6	
D474	F142R	Air Cleaner Bracket to Top Tank	1/2''x1-3/4''	3	1
1684R	F146R	Steering Worm Bearing to Pedestal	1/2''x1-1/2''	4	
A313	F168R	Differential Bearing Quill to Case	5/8''x1- $3/4''$	3	1
1676R	F175R	First Reduction Gear Cover to Case	7/16''x1-1/4''	8	l
F177 C834	F175R F178	First Reduction Gear Cover to Case	7/16''x4-3/4''	3	
1074D	74007	(Drilled Head)	5/16''x9/16''	4	
1674R	F199R	Clutch Fork Bearing to Gear Cover	3/8''x1-3/4''	4	
A310	F208R	Countershaft Right Bearing Housing to Case (Drilled)	7/16"x1-1/4"	4	
1670R	F220R	In Sliding Gear Shaft and Countershaft Left Bearing Cover In Sliding Gear Shaft Left Bearing Cover to Case	3/8"x1"	6	
A310	F222R	In Sliding Gear Shaft Left Bearing Cover to Case	7/16''x1-1/4''	4	
	I	1	(Drilled)	I	i

Order Part Number	For Attaching	NAME AND DESCRIPTION	Size	Quan- tity Used	Plate No.
C1096	F250R	CAP SCREWS—Continued In Power Shaft Drive Shaft R. H. Bearing Cover	1/2"x1-1/4"	2	
1683R 1676R 1671R 1683R 1671R 1671R	F259R F264R F268R F284 F285R F291R	Power Shaft Bearing Cover to Transmission Case Rear Axle Housing Cover to Rear Axle Housing Power Shaft Stuffing Box to Rear Axle Housing Cover Shifter Shaft Lock Plate to Case Transmission Case Cover to Case In Gear Shift Lever Quadrant to Transmission Case	1/2"x1-1/4" 3/8"x1-1/4"	2 15 3 1 6	
1687R F366 A624 1667R F320	F299R F306R F307R F311R F316	Cover Power Lift Pump Body to Housing P.L. Pump Cover and Body to Housing P.L. Cylinder to Housing P.L. Piston Cup Retainer to Piston In Power Lift Crank Arm	3/8"x1-1/4" 1/2"x2-3/4" 1/2"x3-1/4" 5/8"x1-3/4" 5/16"x1" 7/16"x2-1/4"	4 4 3 5 2 2	
A492	A491R	CAP SCREWS—FILLISTERED HEAD Steering Spindle Adjusting Bushing Lock Screw	3/8''x3/4''	1	ļ
A320 D1086 A320	A80R AF307 B390R	SET SCREWS—SQUARE HEAD— DOG POINT  In Speed Control Lever	5/16''x3/4'' 1/2''x2-1/4'' 5/16''x3/4''	1 1 1	
B275	B272R	SET SCREWS—CONICAL POINT In Governor Arm	3/8"x1-3/8"	1	ļ
E2064 E2064 E2064 E2064	AA831 AF388 B271 B439	MACHINE SCREWS—ROUND HEAD Heat Indicator Bracket to Governor Case Top Tie Bar to Frame (Shutter) Inside Governor Lever to Shaft By-Pass Valve, Leaf Spring to Filter Head	1/4"-20x1/2" 1/4"-20x1/2" 1/4"-20x1/2" 1/4"-20x1/2"	2 4 2 2	••••
A1648 D454 D454	AF305 F178	DRIVE SCREWS—ROUND HEAD In Belt Pulley	No. 4 3/16" No. 7 3/8" No. 7 3/8"	$\begin{smallmatrix}3\\2\\4\end{smallmatrix}$	· · · · · · · · · · · · · · · · · · ·
C1647 C1647 C1578 2235R	AF229 AF232 C2309 C2309	CARRIAGE BOLTS WITH HEX. NUTS Hood Clamp to Fuel Tank Rear Support. Hood Clamp to Hood Clip Bracket. On Front Wheel to Extension Rim Clip. On Front Wheel Extension Rim to Clip.	3/8"x1-1/4" 3/8"x1-1/4" 1/2"x1-3/4" 1/2"x2"	2 2 12 12	
A317 C1517 C1517 A686	AD1606 C2199 F407 F407	CARRIAGE BOLTS WITHOUT NUTS Seat to Channel Support. In Sand Lug Drive Wheel Support to Road Band Support. Drive Wheel Support to Drive Wheel	5/8"x2-1/2" 3/4"x2-1/4" 3/4"x2-1/4" 3/4"x3"	$\begin{array}{c} 1 \\ 48 \\ 12 \\ 12 \end{array}$	
1622R D544 1620R 1620R 1613R 1622R 1614R 1611R 1622R 1611R D595 D595 M21 1621R C2015	A60R A777 A1427R A1428R AA270 AF229 AF313 AF313 AF402 C1646R F81R F82 F84 F92 F112 F335	MACHINE BOLTS WITH SQUARE NUTS Seat Support Body to Platform. Front Wheel Guide Band to Wheel. In Power Lift Pedals, R. H. In Power Lift Pedals, L. H. In Fuel Tank Strap. On Fuel Tank Rear Support to Governor Case. Tool Box to Front End. Tool Box to Front End. Scraper to Double Knuckle. In Button Lug. In Radiator Sides. In Radiator Straps. Hood Clip Bracket to Radiator Sides. Fan Shroud to Radiator Sides. Fan Shaft Support to Front End. Drawbar End to Swinging Drawbar.	1/2"x1-1/2" 1/2"x1" 3/8"x1-1/2" 3/8"x1-1/2" 3/8"x1-1/2" 1/2"x1-1/2" 3/8"x1-1/2" 5/16"x1-1/8" 5/16"x1-1/8" 5/16"x7/8" 5/16"x7/8" 3/8"x3/4" 1/2"x1-1/4" 3/4"x2-1/2"	2 16 1 1 2 2 1 2 4 48 12 12 4 4 2 2 2 2 2 2 2 2 2 2 2 2 2 2 2	

Order Part Number	For Attaching	Size	Quan- tity Used	Pla	
	MACHINE BOLTS WITH HEX. NUTS   Shutter Control Lever to Bracket.   3/8"x2-3/4"   Shutter Control Lever to Bracket.   3/8"x2-3/4"   Shutter Control Lever to Bracket.   3/8"x2-3/4"   Shutter Control Lever to Bracket.   3/8"x2-3/4"   Shutter Control Lever to Bracket.   3/8"x2-3/4"   Shutter Control Lever to Bracket.   3/8"x2-3/4"   Shutter Control Lever to Bracket.   3/8"x2-3/4"   Shutter Control Lever to Bracket.   3/8"x2-3/4"   Shutter Control Lever to Bracket.   3/8"x2-3/4"   Shutter Control Lever Bolt.   3/8"x2-3/4"   Shutter Control Lever Bolt.   3/8"x2-3/4"   Shutter Bolt.   3/8"x2-3/4"   Shutter Bolt.   3/8"x2-3/4"   Shutter Bolt.   3/8"x2-3/4"   Shutter Bolt.   3/8"x2-3/4"   Shutter Bolt.   3/8"x2-3/4"   Shutter Bolt.   3/8"x2-3/4"   Shutter Bolt.   3/8"x2-3/4"   Shutter Bolt.   3/8"x2-3/4"   Shutter Bolt.   3/8"x2-3/4"   Shutter Bolt.   3/8"x2-3/4"   Shutter Bolt.   3/8"x2-3/4"   Shutter Bolt.   3/8"x2-3/4"   Shutter Bolt.   3/8"x2-3/4"   Shutter Bolt.   3/8"x2-3/4"   Shutter Bolt.   3/8"x2-3/4"   Shutter Bolt.   3/8"x2-3/4"   Shutter Bolt.   3/8"x2-3/4"   Shutter Bolt.   3/8"x2-3/4"   Shutter Bolt.   3/8"x2-3/4"   Shutter Bolt.   3/8"x2-3/4"   Shutter Bolt.   3/8"x2-3/4"   Shutter Bolt.   3/8"x2-3/4"   Shutter Bolt.   3/8"x2-3/4"   Shutter Bolt.   3/8"x2-3/4"   Shutter Bolt.   3/8"x2-3/4"   Shutter Bolt.   3/8"x2-3/4"   Shutter Bolt.   3/8"x2-3/4"   Shutter Bolt.   3/8"x2-3/4"   Shutter Bolt.   3/8"x2-3/4"   Shutter Bolt.   3/8"x2-3/4"   Shutter Bolt.   3/8"x2-3/4"   Shutter Bolt.   3/8"x2-3/4"   Shutter Bolt.   3/8"x2-3/4"   Shutter Bolt.   3/8"x2-3/4"   Shutter Bolt.   3/8"x2-3/4"   Shutter Bolt.   3/8"x2-3/4"   Shutter Bolt.   3/8"x2-3/4"   Shutter Bolt.   3/8"x2-3/4"   Shutter Bolt.   3/8"x2-3/4"   Shutter Bolt.   3/8"x2-3/4"   Shutter Bolt.   3/8"x2-3/4"   Shutter Bolt.   3/8"x2-3/4"   Shutter Bolt.   3/8"x2-3/4"   Shutter Bolt.   3/8"x2-3/4"   Shutter Bolt.   3/8"x2-3/4"   Shutter Bolt.   3/8"x2-3/4"   Shutter Bolt.   3/8"x2-3/4"   Shutter Bolt.   3/8"x2-3/4"   Shutter Bolt.   3/8"x2-3/4"   Shutt				
1006P	A1786B		3/8"x2-3/4"	1	<b> </b>
				6	
				ĺi	
		Steering Chaft Degring to Support	1/2//x5//	1	1
		Steering Shart Bearing to Support		$\frac{1}{4}$	::
		Wheel Weight to Wheels	1/9//v1_9///	$\frac{1}{2}$	::
		Exhaust Pipe Flange to Manifold		12	::
		Disk Type Front Wheel to Hub		1 1	::
.932K	F147		1/2 X2-8/4	1	
1610	Δ618	MACHINE BOLTS WITHOUT NUTS	5/8"x9"	1	
				2	
		Erent Fred to Dodostal		4	1
			3 /4"×7-1 /2"	$\bar{2}$	
		Front End to redestal	2/21/29//	Ī	
			5 / 1 G / 1 T / 1 Q / /	4	::
		In Radiator Sides to Top Tank	5/10 A1/0 5/16/1 <del>2</del> 7/9//	18	::
				1 1	::
D616	F333	Clevis to Drawbar Support	3/4"X2-3/4"	1	
568R	A470		5/16"x1-1/2"	1	
		Spark Plug Cable Clamp to Conduit Shield		1	
			5/16"x3/4"	4	
			5/16"x1-3/4"	1	
0491	D40510		0/10 XI-0/4		'
			•		
<b>A</b> 330	A257	In Steering Gear Housing Cover	5/16''x1/2''	6	
<b>A</b> 330		Heat Reffic Plate to Radiator Inlet Elbow		2	1
1000	1000		0,10 11,1	1	
1512R	A152		5/8"	2	
1514R				1	
			1 - 4	96	1
		Lock Nut on Shutter Control Lever Rolt	3/8"	1	
			5/8"	6	١
			1/2"	1	
				48	I
			- 1. T	2	1.
		Flywneel Bolt		1	
				i	
				2	- 1
F155			I = .	7	1.
.513R			L = '10 **	8	-
.512R		On Rim Clamp Stud			1.
.504R				$\frac{1}{2}$	-
503R					-
512R		On Rim Clamp Studs		16	-
11892		On Rear Axle Housing Stud	5/8"	12	1.
.513R		On Sand Lug Bolts	3/4"	48	-
1513R	D411	Spade Lug Bolt	3/4"	48	-
506R	D1086	On Pulley Brake Adjusting Set Screw	1/2"	1	-
512R				1	1.
513R			3/4"	4	-
513R		On Cylinder Head Stud	3/4"	9	.
D1771			3/4"	2	.
1506R			1 1011	4	.
				4	1.
1505R				1	.
504R		Sliding Gear Shaft Drive Gear Right Bearing Cover	1	,	
1513R	F242			$\begin{vmatrix} 2 \\ 6 \end{vmatrix}$	:
		P. I. Pump Body End Cover to Housing Stud		4	1.
				1	1.
				12	
	F407	On Drive Wheel Support to Road Band Support Bott.  On Drive Wheel Support to Drive Wheel Bolts	3/4"	$1\overline{2}$	:
		- van raive vroeel soonoon, to lative vroeel DOUS	1 0/1		١.
l513R l512R	K2198	Power Lift to Rear Axle Housing Stud	5/8"	2	١.

Order Part Number	For Attaching	NAME AND DESCRIPTION	Size	Quan- tity Used	Plate No.
C535 F278 B9 F70 D1661 C535 C535	NAME AND DESCRIPTION   NAME and DESCRIPTION		3/8" 1/2" 3/4" 3/4"	1 1 8 2 2 2 3 1	
A337 . D2780 D528 D2782 D528	A1449 D157 D2427	HEXAGON JAM NUTS Tappet Lever Adjusting Screw On P.L. Adjusting Screw On Speed Control Rod to End Oil Filter Adjusting Screw Lock Nut On Shutter Control Rod	3/8" 3/8" 1/4" 5/8" 1/4"	4 1 1 1 1	
F131	AF275	CAP NUTS On Tappet Lever Cover Stud	5/8′′	2	
A334	D616	SQUARE NUTS On Clevis to Drawbar Support Bolt (Special)	3/4''	1	
D479 B448 D479 D1762 D430 D487 D1079 D1079 D478 F324 D478 F324 F406	AB330 AB330 AF245 AF248	RIVETS—R. I. HEAD Oil Relief Spring to Filter Cover. Brake Latch Pivot Pin (Drilled) Brake Latch Support to Platform Flywheel Locating Rivet. Clutch Driving Disk Yoke to Underdrive Shifter Yoke to Shifter Yoke to Shifter. Hood Clips to Hood Differential Bevel Pinion Shaft On Shutter Control Guide to Hood In Power Lift Drive Shaft Coupling Road Band Support to Road Band	1/4"x3/4" 1/2"x1-3/4" 1/4"x3/4" 3/16"x7/8" 3/16"x5/8" 3/8"x1-1/2" 3/8"x1-1/4" 3/16"x3/8" 3/8"x2-11/16" 3/8"x2-11/16" 5/8"x1-5/8"	1 2 4 1 1 2 2 2 8 3 2 1 24	
AD1771 AD1773 AD1774 AD1772 AD1772	A1013 AA314 AD1761 D1932 F28	RIVETS—BRASS—BOX OF 100 Cushion to Fuel Tank Front Support Facing to Brake Shoe Clutch Facing to Disk Pulley Brake Lining to Brake Cushion to Fuel Tank Rear Support	9/64"x5/16" 3/16"x5/16" 3/16"x7/16" 9/64"x7/16" 9/64"x7/16"	3 32 12 6 3	
A488	F135	RIVETS—TINNERS Tappet Lever Oil Trough to Tappet Lever Cover	8 Lbs.	6.	

#### LOCK WASHERS

#### COTTER KEYS

Size	No.	T 11			Diameter		
5126	110.	Length	3/32"	1/8"	3/16"	1/4"	3/8′
1/4"	1729R	1/2"	1730R				
5/16"	1721R	5/8"		1732R			
3/8"	1722R	3/4′′		1733R			
7/16''	1723R	1''	1731R	1735R	1741R		
1/2"	1724R	1-1/4′′			1742R		
5/8′′	1726R	1-1/2''		1737R	1743R	1745R	
3/4"	1728R	2''				1748R	
7/8′′	1881R	3′′					D34

## CASTINGS SOLD ONLY AS ASSEMBLIES FOR MODEL "G" TRACTOR

Casting Number	NAME AND DESCRIPTION	Order Part No.	Page No.	Plate No.
A31R	Housing with Cup, L. H. Camshaft Bearing	AA227	49	24
A85R	Spacer, Flywheel, with Cork Washer	AA244	48	23
A1425R	Control Lever, Power Lift	AA1105	63	40
A1426R	Cam Follower Power Lift	AA1104	63	40
A1430R	Housing, Valve, Power Lift, with Guide	AA1103	63	40
A1555R	Hub Cap with Oil Fitting, Front Wheel	AA1407	57	35
A1909R	Rearing Steering Shaft, Rear	AA1575	58	25
B290R	Housing, Front Fan Bearing with Support Tube	AA817	53	28
C167R	Hub Cap, with Oil Fitting, Front Wheel.	AC119	57	35
D363R	Head, with Stud, Radiator Filler Cap	AD97	52	27
D363R	Radiator Cap, Complete	AD86	52	27
F5	Connecting Rod, Complete	AF220	49	23
F8R	Piston with Rings Package	AF213	49	23
F34	Crankshaft, with Gear and Inner Race	AF242	49	23
F36R	Flywheel with Bolts, Locating Rivet and Driving Pin.	AF245	48	23
F37R	Drive Disk, Fixed Clutch, with Rivet	AF248	54	29
F48R	Cylinder, with Studs	AF293	49	24
F49R	Cylinder Head, with Valve Guides	AF294	49	
F49R	Cylinder Head, with Valves	AF422	49	24
F57R	Case, Transmission.	$\overline{\mathrm{AF337}}$	48	
F65R	Housing, R. H. Main Bearing, with Cap.	AF251	48	23
F66R	Housing, L. H. Main Bearing, with Cap.	AF252	48	23
F67R	Cap. Main Bearing	$\overline{\mathrm{AF251}}$	48	23
F67R	Cap, Main Bearing	AF252	48	23
F85R	Elbow, Radiator Inlet.	AF427	52	27
F93R	Upper Water Pipe	AF255	52	$\frac{1}{27}$
F97R	Cover, with Bushing, Oil Filter Head	AF260	51	$\overline{26}$
F104R	Case, Governor, with Lever Shaft Bushing.	AF267	50	$ \tilde{25} $
F128R	Cover, with Oil Trough, Tappet Lever	AF275	50	$\overline{24}$
F139R	Inlet Elbow, with Pipe, Carburetor	AF276	61	39
F150R	Housing, Brake, R. H. with Bushing and Oiler	AF286	57	32
F151R	Housing, Brake, L. H. with Bushing and Oiler	AF287	57	32
F151R F159R	Differential Gear, with Shaft.	AF382	55	32
F159R	Differential Gear, with Shaft and Pinions	AF299	55	
F159R	Differential, Complete	AF298	55	
F175R	Gear Cover, First Reduction, with Pulley Dust Shield	AF392	55	30
F179R	Belt Pulley, with Sleeve, Gear and Bushing	AF305	53	29
F196R	Pulley Brake, with Lining.	AF307	54	$\frac{1}{29}$
F208R	Housing, Countershaft, R. H. Bearing, with Cup	AF309	55	31
F226R	Housing, with Cups, Oil Seal and Studs, Rear Axle	AF341	56	31
F241R	Pedestal, with Stop Pin and Cup.	AF322	58	32
F274R	Gear Shifter, Underdrive, with Yoke	AF331	54	30
F280R	Gear Shifter, First, Second, and Reverse, with Yoke	AF332	54	30
F283R	Gear Shifter, Third and Fourth Speed, with Yoke	AF333	54	30
F296R	Housing, Power Lift, with Oil Seal Bearing and Bushing.	AF361	63	41
	Wheel, Solid Cast, Rear, with Studs and Nuts	AF375	56	**
F337R F383R	Elbow, Radiator Inlet	AF427	52	27
LOODIV	12100 w, Italia to I III ct	777 401	"-	

# REPAIR PARTS FOR MODEL "G" TRACTOR TRANSMISSION CASE

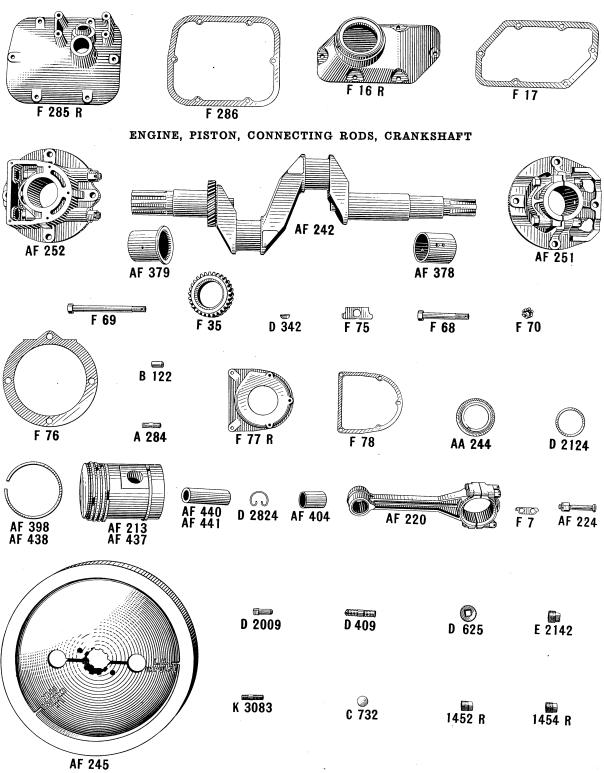


Plate No. 23

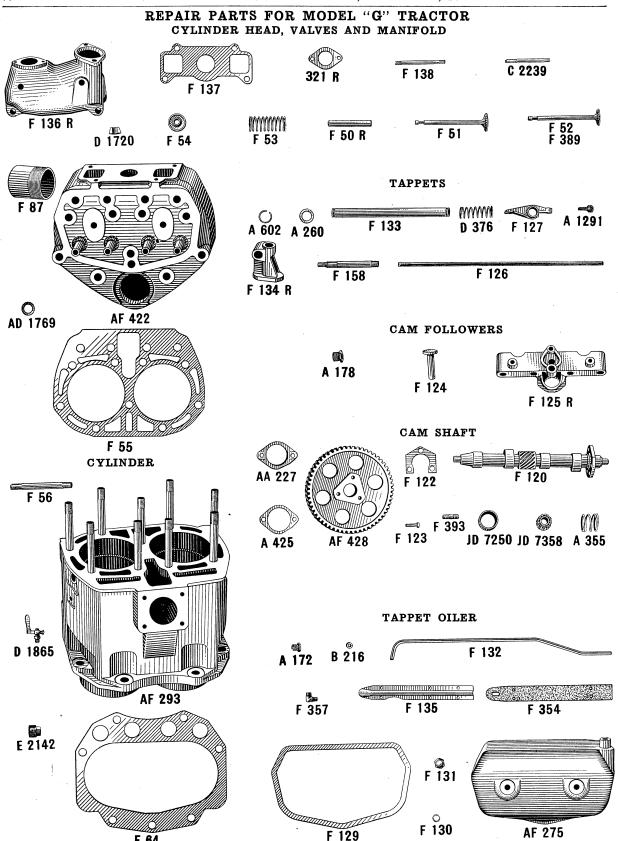
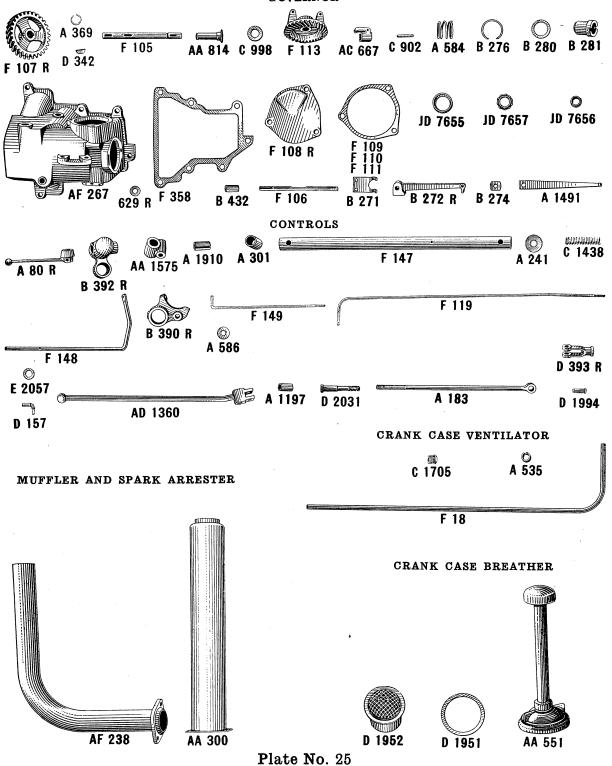
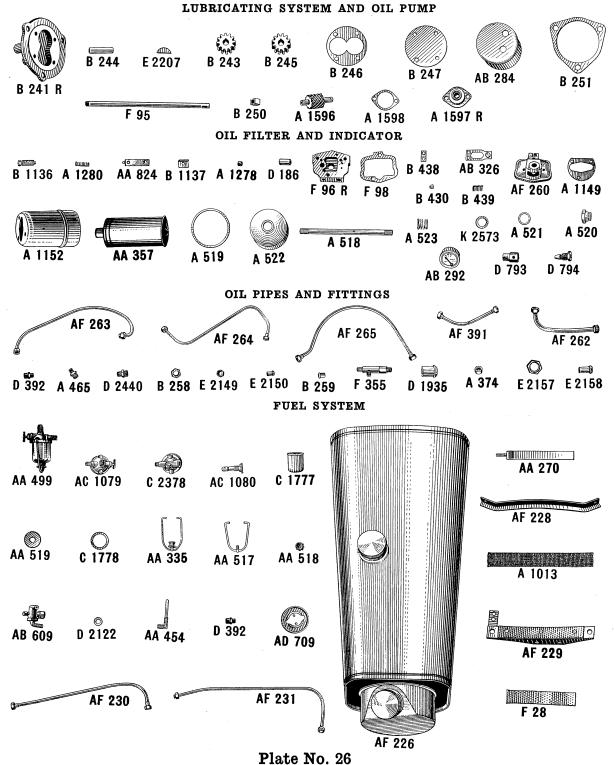


Plate No. 24

F 64



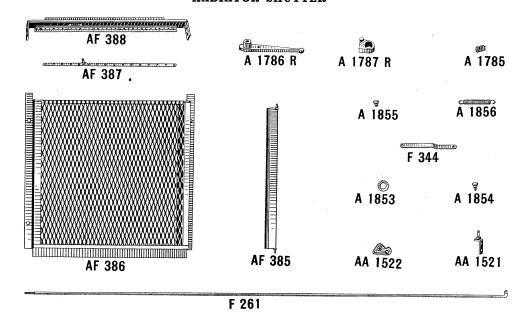


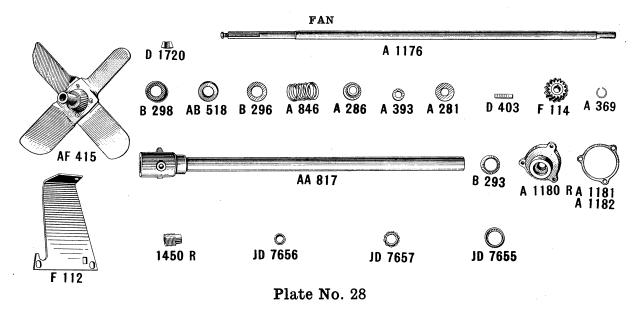


COOLING SYSTEM A 1248 D 1138 AF 255 A 1247 F 86 F 91 AF 427 F 89 F 374 D 473 AD 97 D 126 D 319 R D 362 **AD 86** HOOD F 79 R F 380 F 81 R F 390 R AF 257 F 83 AF 232 F 82 F 391 F 84 F 381 F 382 C 1573 F 80 R


Plate No. 27

# REPAIR PARTS FOR MODEL "G" TRACTOR RADIATOR SHUTTER





### PULLEY



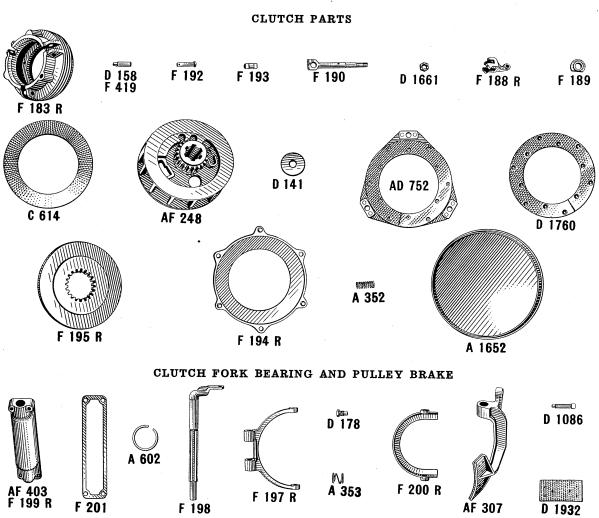


Plate No. 29

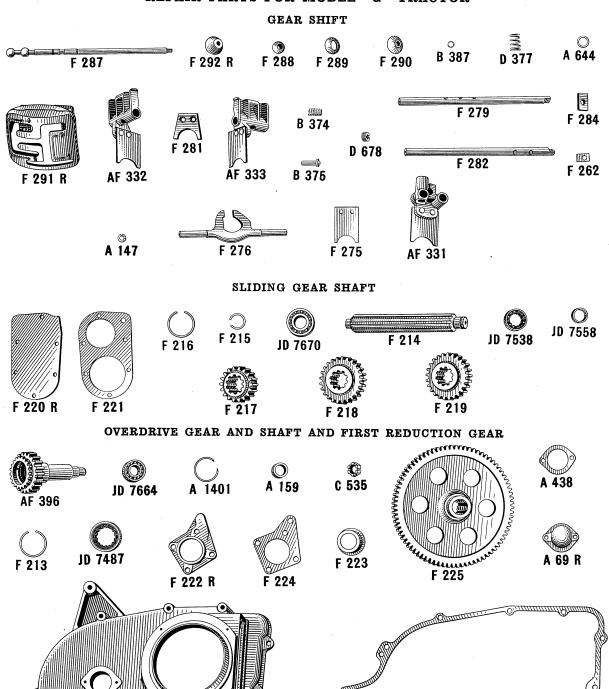
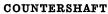


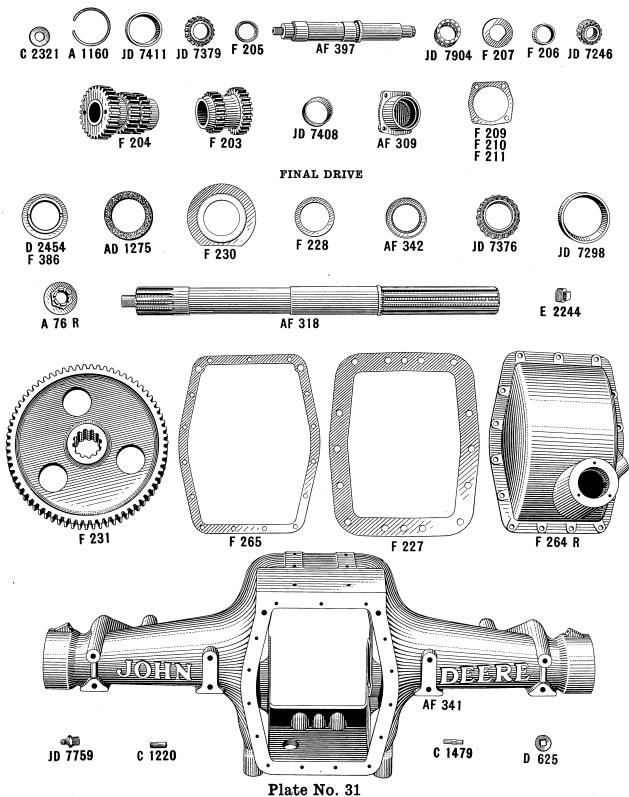
Plate No. 30

A 120

AF 392

F 176





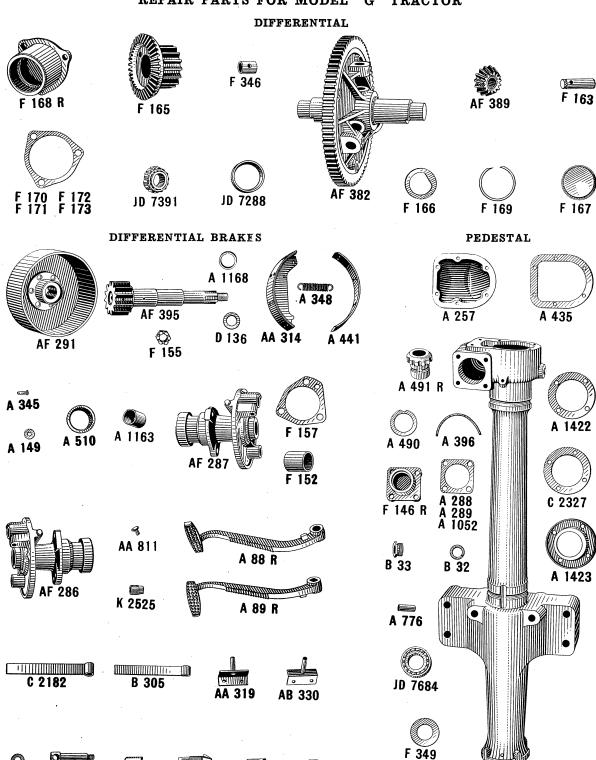


Plate No. 32

AF 322

A 321

A 151

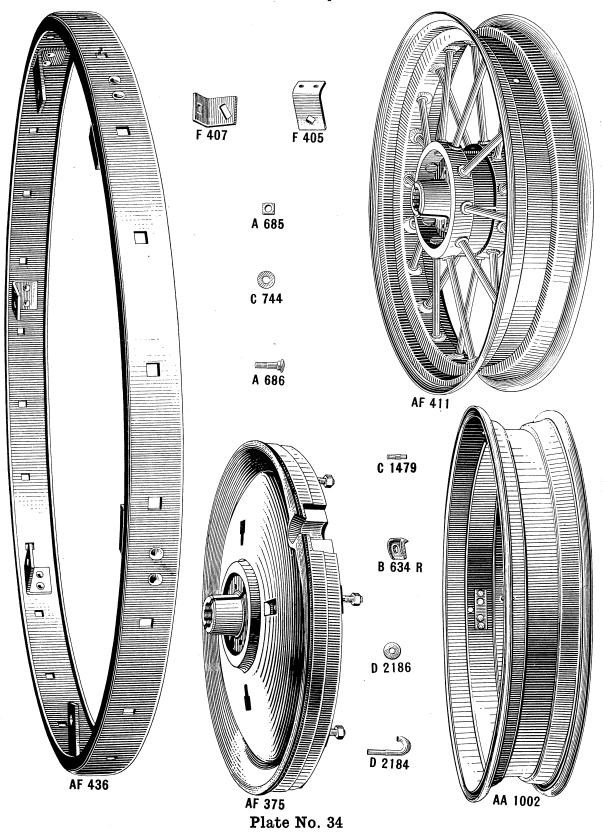
REAR WHEELS AND WHEEL EQUIPMENT D 1283 D 1078 D 2121 D 2627 D 573 D 2446 C 1517 A 1298 D 411 D 938 C 1646 R C 1030 F 295 R JD 1228 -U-F 22 R F 23

Plate No. 33

JD 1227

F 336

# REPAIR PARTS FOR MODEL "G" TRACTOR REAR WHEELS AND WHEEL EQUIPMENT—Continued



# REPAIR PARTS FOR MODEL "G" TRACTOR FRONT WHEELS AND FRONT END SUPPORT

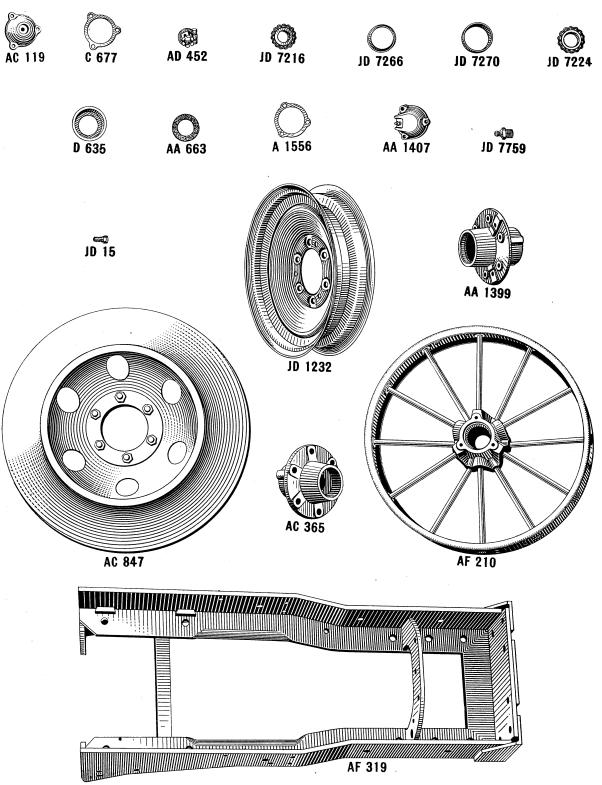


Plate No. 35

# REPAIR PARTS FOR MODEL "G" TRACTOR FRONT WHEEL EQUIPMENT

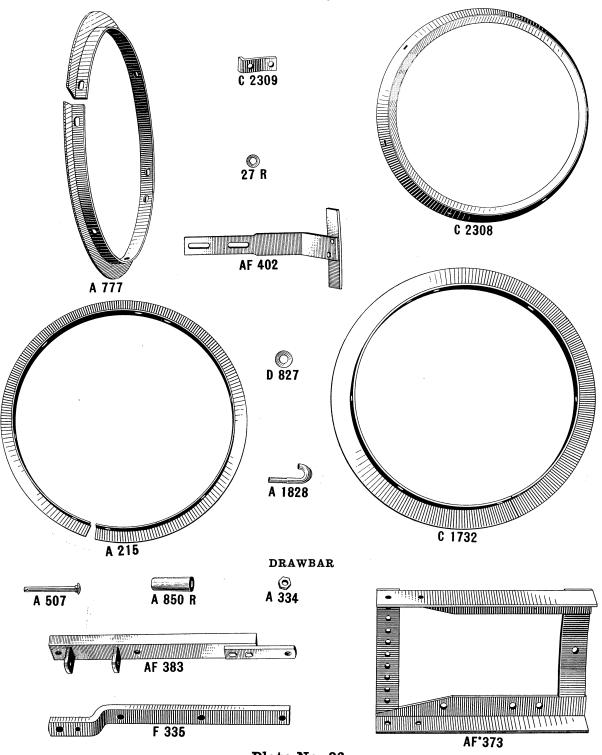
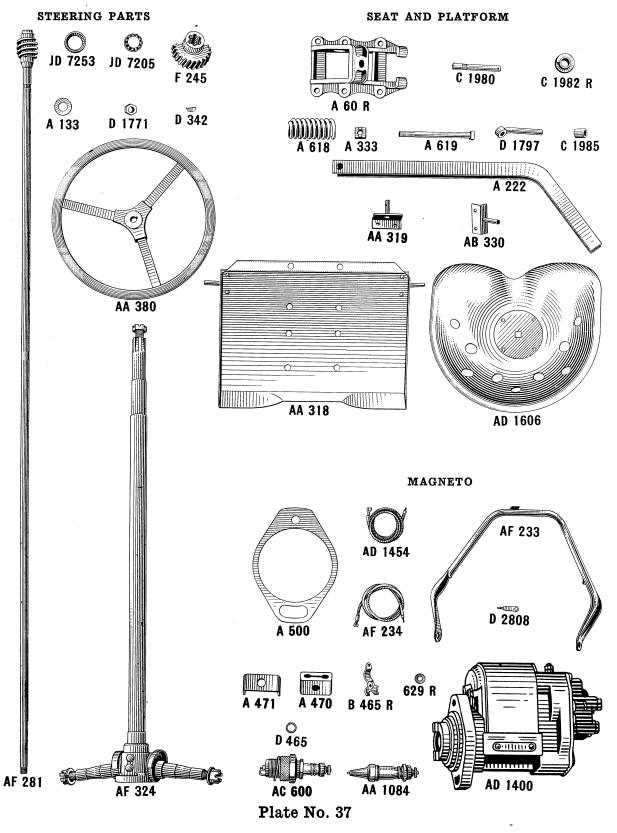

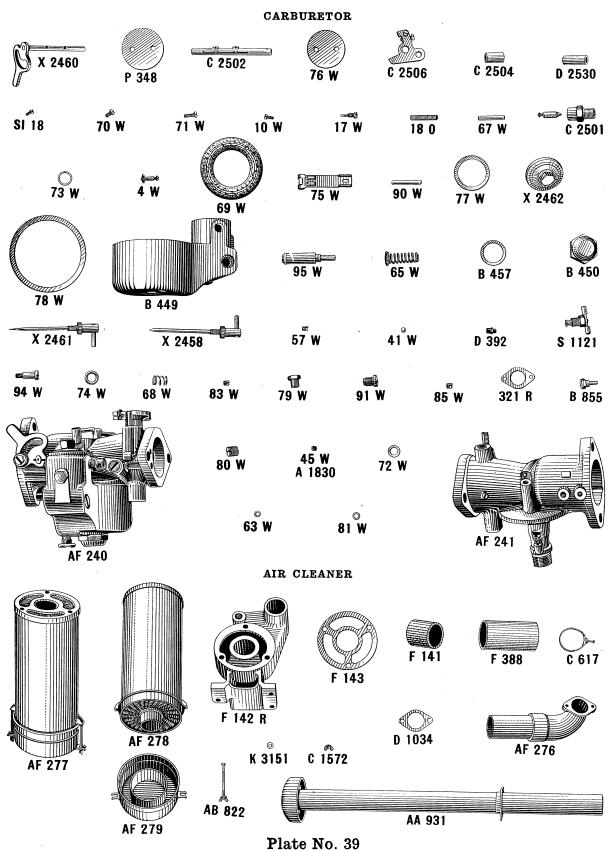


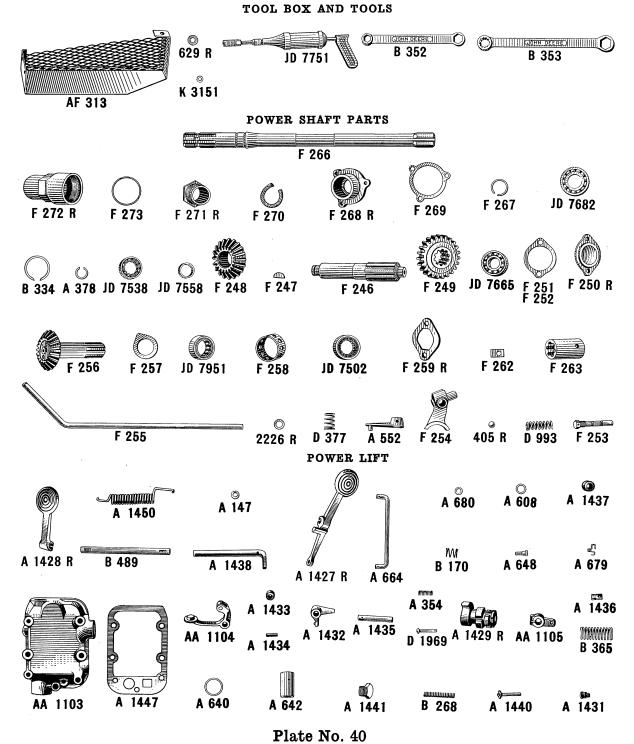
Plate No. 36



## REPAIR PARTS FOR MODEL "G" TRACTOR MAGNETO PARTS







POWER LIFT-Continued

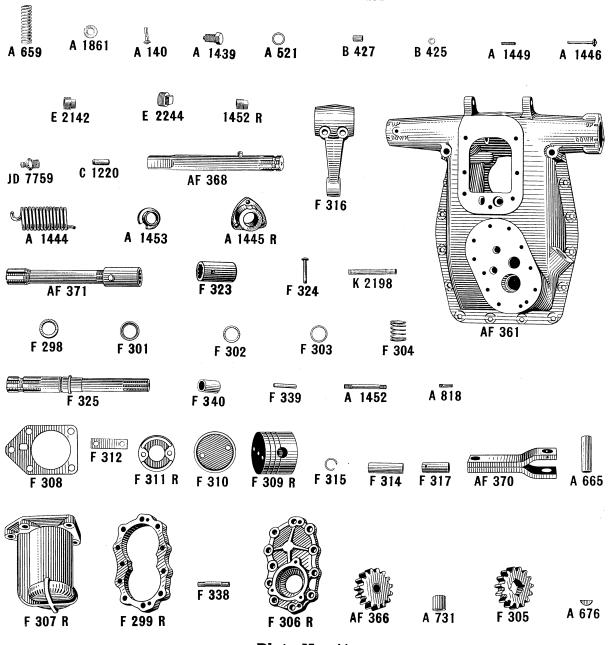


Plate No. 41

Part No.	Page No.	Part No.	Page No.	Part No.	Page No.	Part No.	Page No.	Part No.	Pa N
A .		A263	11	A435	58	A601	5	A902	
<b>A</b>		A281	8	A437	5	A602	5 9	A903	1
5R	11	A284	53 3	A438	10 55		49	A906	î
10R	25	ll i	48			1.000	54	A908	
11R 30R	11 25	A286	8 53	A439	5 13	A608	62 11	A910R	2
31R	25	A288	58		57	A611	11	A911R	2
	´ 68	1	58	A446	8 19	A612	11	A912R	2
eD.	4	A289	58	A447	8	A618	14	A916	1
5R	5	A302	3			1010	58 14		1
1R	8	A303	4 20	A454	4 7	A619	22	A917	5
0R 9R	58 10	A303	64		51		58	A919	:
	55	A310	20	A470	15 59	A624	66 65	A927	
		]	64	A471	15	A640	62	1	
3R 6R	5 11	A312	21 64		59 11	A642	62	A932	
	56	A313	21	A486	11	A644	54		
8R	9	1	64	A487	4	A648	62	A934	
0R	8	A317	22 <b>65</b>	A488	20 67	A659	62 62	A936	
	50	A318	21	A490	58			1	
2R	9		58	A491R	58 65	A665	62 62	A944R	
5R	25	A319	4	A492	93	A676	62	A951	
	68 57		58	A500	15	A680	62	A955	
8R 9R	57	A320	21 65	A507	59 14	A685	56	A958	
<b>4</b>	10	A321	12	1	58	A686	56	A959R	ĺ
.03	4	1	57	A510	13 57	1602	65 17	A971	
.05	5	A327	22 66	A518	6	A692	17	A1003K	
14	10	l.		1	51	A698	17	A1013	
15R	10 4	A333	14 23	A519	6 51	A700	17		
19	10		58			A701	17	A1014	
	55	A334	14	A520	6 51	A702	17 17	A1015R	
20	10 55		24 58	A521	6	A704	17	A1032	
	57		67		51	A705	17	A1033	
124	11	A335	23 23	A522	62 6	A706	17	A1052	
125	4	A337	23	N .	51	A707	17	A1053	1
l <b>30</b>	4		67	A523	6 51	A708	17 17	A1062	
133	58	A343	24	A535	6	A710	17	A1103	
134	12	A345	12		51	A712	17	A1104	
140	57 62	A348	57 12	A539	10	A715	17	A1112	
147	10	1	57	A540	10	A716	17	A1113	
	54 62	A352	54 54	A547	10 10	A717	17 17	A1114	
149	12	li .		A549	10			1	H
150	57 11	A354	62 4	A550	10	A719	17 17	A1123R	
150	11	A333	49	A551	19	A722	17	A1142	İ
l <b>51</b>	12	A356	4	A552	19 61	A723	17 9	A1147	
152	57 12	A363	11 10	A554	19	A720		A1143	
	57	1	ł	A557	10	A731	62	A1151	
159	10 55	A369	5 8	A558	19	A732R	25 22	A1151	
166	10		50	A559	19	1	66		
169		A 270	53 9	A561	19 20	A766	17 17	A1153	
172	5	A370	9	A564	20	1		A1155R	
	43	A374	7	l .	20	A768		A1156	
173 175		A378	51 10	A565R	20	A769	17	A1156	. 1
176	5		61	A568	20	A772	5	A1158	. 1
178	5 49	A393	8	A571	20 20	A774R	20	A1159	:
		1	53		İ	A775	20		
182		A396	58	A574	20 20	A776	58	A1162	1
183 189		A399	3 5	A577	19	A812	11	A1163	
191	. 3	A404	4	A581	11	A818		A1168	
192	. 8	A405	4	A582	11	A829	11	ı	1
202		A406	11	A583		A832	18	A1169	
215	. 57	A411	11	A584	5 50	A836		A1170R	
222	58	A413	12	A586	6	1		A1171	
241	. 6	1			8	A845R		A1172A1174R	.
	50 50	A424	. 3	A587R	50 25	A846	53	A1175	.
		l .	49	A588	4	A850R	. 14	A1176	
245		A426	4 5	A596	10	A871	58 20	A1177	
253		A428		A597	10		21	A1178	
257	58			A598	. 10	1004	64	A1180R	
.260		A433	8	A599	10	A894	. 17	A1181	1

No.	Page No.	Part No.	Page No.	Part No.	Page No.	Part No.	Page No.	Part No.	Pa
1182	9	A1522	11	A1693	15	AA335	7	AA958	
	53	A1553R		A1694	15	i i	52	AA971	1.
1183	5	A1555R	25	A1695	15 15	AA345 AA357	11 6	AA1002	5
1188	6		68	il .	19	1	51	AA1047	
1190	6 5	A1556	13	A1712	8	AA380	14	AA1084	1
193 196	6	A1574	57 5	A1713A1714	6 7	AA382	58 4	AA1087	5: 1:
		1		A1723	15		*	AA1103	6
197	6 9	A1575	5	A1724	15	AA396	8	AA1104	6
	50	A1595R	5 6	A1726	15	AA397 AA414	3 18	AA1105	6
225	8	1	51	A1728	15	AA415	18	AA1122	ĭ
241R	5 20	A1597R	_6	A1730R	14	AA416	18	AA1123	1
247	52	A1598	51 6	A1731	14 14	AA417	18	AA1124 AA1234	1
0.40		111000	51	A1733R	14	A A 418	18		-
248	52 7	11500	_	8		AA419	18	AA1266	1
253	21	A1599	6 25	A1734	14 6	AA422 AA423	18 18	AA1270 AA1271	1 1
269	19	A1603R	25	A1736	6	1		AA1272	î
271	21	A1605R	25	l ·	14	AA424	18	AA1274	1
277R	25	A1606	9	A1737	6 14	AA425 AA428	18 18	AA1277	1
278	6	A1608R	25			AA437	4	AA1278	1
279R	51 6	A1609R	25	A1740	14	AA454	7	I A A 1281	1
280	6	A1610R	13 13	A1741	14 22		52	AA1282 AA1283	
	51	A1627R	8	A1746	14	A A463	4	<b>l</b>	ĺ
281	11	1	_	A1758	21	AA464	4	AA1284	١,
290	5	A1628R A1629R	8 8	A1781R	25	AA465 AA478	4 15	AA1285	1
291	5	A1631	8	A1782	19	AA499	7	AA1286 AA1287	1
298	49 12	A1632	7	A1785	6		52	AA1289	1
	56	A1633R	25		8 53	AA517	7	AA1291	1
338	64 9	A1634	8	A1786R	53		52	AA1293	İ
362	9	A1635R	8 8	A1787R	53	AA518	7 52	AA1299	
389	11	A1636	8	A1795R	14	A A 519	7	AA1301	1
401	10 19	A1638R	8	A1796	8	i	52	l l	1
	54	ALCHOR	25	A1797	8	AA520	11	AA1305 AA1309	l
402	10	A1640R	25 9	A1819	5 13	AA523	9	AA1310	
403	10 10	A1642	9		57	A A 535	4	AA1312	
405	10	A1643	9	A1829	22	AA551	6	AA1315	
406	10	A1644	9	A1830	66 18	AA553	51 10	AA1318	l
408	11 11	A1645	9		60	AA565	8	AA1320	
409 410	ii	A1646	9	A1853	8	AA567	14	AA1322	
411	11	A1648	9	1	53	AA578	18	AA1325	
413R	25	11101010111111111	21	A1854	8	AA580	18		
414	20	ALGADD	65 9		24 53	AA588AA623	10 7	AA1328	1
415	20	A1649R	9	A1855	8	AA624	7	AA1331	î
416	10 10	A1650	9	Alooo	24			AA1332	1
		A1651	9		53	AA663	13 57	AA1337	1
422	58	A1652	54	A1856	8 53	AA665	11	AA1338	1
423 425 <b>R</b>	58 68	A1653	9	A1857	8	AA741	3	AA1340	
426R	68	A1654R	9	A1858	22	AA744	18	AA1342 AA1343	1
427R	62	A1655	9	A1861	23 63	AA793	10	AA1344	i
428R	62	A1656	9	A1874	15	AA797	10	<u>U</u>	1
429R	62	A1657	9 25	A1879	15 15	AA798 AA802	10 7	AA1345	1
430R	68	A1658R	9	A1887	52	AA806	ıí	AA1346	i
431	62 62		_			AA807	13	AA1349	İ
		A1662R	25 25	A1892	66 68	AA811	13	AA1353	1
433	62	A1663R A1664R	25 25	A1909R	58	H	57	AA1355	1
434	62 62	A1671	3	A1935	23.	AA813	5	AA1355 AA1366	1
436	62	A1672R	3	A1953	15 19	AA814	5 50	AA1381	1
437	62	A1673	21	A1966		AA817	53	AA1399	5
438	62	A1674R	13	A1967	19	AA818	9	1	-
439	62	A1676	14 14			AA819	7	AA1407	1 5
440	62 62	A1678R	13	AA	-	AA823	3	AA1422	ł
444	62	1			_	AA824	6	AA1429	
	60	A1680R	6	AA227	5 49	AA840	51 4	AA1481	
445R	62 62	A1681	6	AA229	5	AA843	3	11	
447	62	A1682	6	AA244	3	1	15	AA1521	5
448	64	A1684	9 7	AA270	48 7	AA858	15 7	AA1522	5
449	62	A1686R	11	1	52	1 1 1003	52	II	5
450	62			AA300	50	AA917	12	AA1523	
1452 1453	63	A1687	14 14	AA314	13	AA929	19	AA1524	
423	63	A1690	14	H	57	AA931	61		
491	50					U A A G 2 2	12	H A A 1 FOO	
491 1507	50 4	A1691A1692	14 15	AA318	58 57	AA933	12	AA1528	1

Part No.	Page No.	Part No.	Page No.	Part No.	Page No.	Part No.	Page No.	Part No.	Pag No
A1564	15	AD709	7	AF242	49			B439	7
A1565	15	AD752	52 54	AF245	48 54			B448	51 67
A1569	15	AD900	13	AF251	48	В			
A1570	15 4	AD1275	56 50	AF252	48			B449	18 60
A1573	4	AD1360	50	AF255	52	В9	67	B450	18
		AD1381	13	AF257	52	B32	58	ı	60
A1574	4 58	AD1400	15 59	AF260	51 51	B33 B36R	58 25	B457	18 60
A1582	58	AD1454	59	AF263	51	B37	14	B465R	15
A1583	58 14	AD1510	15	1		B111	14	B489	59 63
A1605	4		59	AF264	51 51	B112	8	D409	63
		AD1523	15	AF267	` 50		23	B497	23
A1615	4 4	AD1524	59 15	AF275	50	B122 B155	48 21	B504	66
A1621	4		59	AF2/6	61	B170	63	B507	18
A1622	4	AD1525	15	AF277	61	Parc	50	B508	18 18
A1023	4	AD1526	59 15	AF278 AF279	61 61	B216 B241R	6	D509	10
A1624	18		59	AF281	58		51	B510	18
A1626	4	AD1527	15	AF286	57	B243	6 51	B514	18 18
A1032	3		59	AF287	57	B244	6	B516	18
A1674	19	AD1528	15	AF291	57		51	B517	18
A1675	19		59	AF293	49	B245	6 51	B518	18
1676	19	AD1529	15 59	AF294	49		51	B519	18
1677	15	AD1530	15	AF298	55	B246	_6	B520	18
A1678	15 10		59	AF299	55	B247	51 6	B521	18
1730	7	AD1531	15 59	AF305	53		51		**
		AD1532	15	AF307	54 55	B250	6	B523	18
AD			59	AF313	61	B251	51 6	B524 B525	18
AB		AD1533	16	A E 210	56		51	B568	2
3214	14	1	59	AF318	58	B258	7 51	B594	6
3284	14 6	AD1534	16	AF322	58		51	B594	18
	51	AD1535	59 16	AF324	58 54	B259	7	B595	18
3292	51 7		59	AF 331	34	Boco	51 63	B634R	56   13
5326	51	AD1536	16 59	AF332	54	B268 B271	5	B738	1
3330	57	AD1537	59 16	AF333	54 48		50	B739	
	58	11210011111111	59	AF341	56	B272R	50 6	B741	و
3336	15	AD1520	16	AF342	56	B213	٠	B817	13
B379	18	AD1538	59	AF356	56	B274	5		24
B380	18 18	AD1539	16	AF361	63		6 50	B845	14 22
B384	18	AD1540	59 16	AF366	63	B275	65	B847	14
2000		AD1540	59	AF368	63 63	B276	5		
3386	18 9	AD1541	16	A 370	05	B280	50 5	B848	60
	53	AD1542	59 16	AF371	63		50	B977	18
3609	7 52	AD1042	59	AF373	58 56	B281	15	B978	1
3706	15			AF378	48		15 50	B979	10
3707	18	AD1543	16 59	AF379	48			B980	18
3822	61	AD1606	14	AF382	55	B290R	25 68	B1085	1 5
3823	12		58	AF383	58	B293	9	B1092	1
8834	12	AD1769	49 20	AF385	53 53		53		5
31084	18 18	AD1771	24	AF386 AF387	53 53	B296	9 53	B1093	10 5
	10		67			B298	9	B1136	5
٠.		AD1772	24 67	AF388	53 55	i	53		
AC			•	AF389	55 51	B305	57	B1137	51
		AD1773	24	AF392	55	B334	61	С	
2119	13 57	AD1774	67 67	AF395	57	B352	61		
365	57 57		٠.	AF396	55	B353	61 4	C167R	2
600	15			AF397	55	B365	63		68
649	59 12	AF		AF398	49 53	B372	24	C368R	1:
	56			AF402	57	B372	24	C369K	
2667	5	AF210	57 49		E 4	B374	54		1:
	50	AF220	49	AF403	54 49	B375	54 54	C529	6
847	57	AF224	49	AF405	55			C535	10
2918	12	AF226	52	AF411	56 53	B390R	50		2:
1062	13 7	AF228	52	AF415	53	B392R	50 58		5: 6'
	52	AF229	52	AF417	53	B423	8	C614	
C1080	7 52	AF230	52 52	AF422 AF427	49 52	B425 B427	63 63	C617	54 63
	54	AF232	52 52	AF428	49	D421	93	C677	13
AD						B430	7		57
		AF233AF234	59 59	AF436	56 49	B432	51 5	C719	3
D86	52	AF238	59 50	AF438	49 49	D432	50 50		4
307	52	AF240	60	AF440	49	B438	7	C732	9 48
097 0452	13	AF241	60		49		51		

Part No.	Page No.	Part No.	Page No.	Part No.	Page No.	Part No.	Page No.	Part No.	Page No.
C744	12 56	C2327 C2378	58 7	D479	24 67	D1768 D1771	14 14	D2680	16 60
C806	20		52	D496			23	Daces	
834	64 21	C2392	22 23	D486	13 <b>64</b>		58 66	D2681	16 60
2838	64 14	C2501	18 60	D528	24 67	D1797	14	D2682	16 60
		C2502	18	D530	12	ll i	58	D2683	16
840	14 5		60	D531	12 22	D1865	49 13	D2684	60 16
	50	C2504	18	1	65	D1888	13		60
2977 2980	14 22	C2506	60 60	D571	22	D1898	13 14	D2685	16 60
981	4		-	D573	56	D1020		D2686	10
	66	D		D574 D575	12 12	D1932	9 54	D2686	16 60
985		D126	52	D576	12 12	D1935	7 52	D2687	16 60
998	50	D136	13			D1951	6	D2688	16
1027		D141	57 54	D578	12 12	D1952	51 6	D2689	60 16
1030	56	D156	14	D582	13		51		60
1096	65	D157	6 8	D583 D584R	13 13	D1969	63	D2690	16 60
1104	23		50	Ī		D1994	_6		
1109 1220	14 14		53	D585	22 22	D2009	50 4	D2691	16 60
1220	56	D158	54	li	65		48	D2692	16
1224	63 6	D178	9 54	D616	22 66	D2031 D2067	50 64	D2693	60 16
	13	D186	51	D625	12	D2121	12	H	60
1294	12	D233	12 56		48 56		56	D2694	16 60
1295	12	D279		D635	13	D2122	7	D2695	16
1300 1324	15 16	D319R	52		57	D2124	52 4		60
	59	D336	23 68	D678	10 54	D2184	48 56	D2696	16 60
1330 1333	18 18	D341 D342	4	D793	7	D2186	56	D2697	16
1334	18 16-18		5 14	D794	51 7	D2213	16 59	D2698	60 16
1335	59		49	A	51	_		1	60
1350	16 59		50 53	D827	13 57	D2319 D2379	23 15	D2699	16 60
1438	6		58	D843	13	D2427	7	D2700	16
:1479	50 56	D358	53	D844	13	D2440	7 52		60
	l	D362	52	D849	13	D2446	56	D2701	16
1517	12 22	D363R	5	D888	66 20	D2447	12	D2702	60 16
	56	D377	50	D938	64 12	D2454	56 56	D2703	60
1533	65 12	D377	54	D936	56	D2461	21	1	60
1572	19 61	D392	61	D942	20	D2526R	64 12	D2704	16 60
1573	7	D332	18	D993	20	D2530	18	D2705	17
1578	52 65		51 52	D1034	61 19		60		60
			60	1	61	D2627	56	D2707	
1591 1646R	19 12	D393R	6	D1050 D1078	13 12	D2629 D2660	12 16	D2708	60 17
	56	l .	50	<b>D1010</b>	56		59		60
1647	22 65	D403	9 53	D1079	67	D2661	16 59	D2709	17 60
1705	6	D409	12	D1080	4	D2662	16	D2710	17
1716	51 12	D411	48 12	D1083 D1086	19 9		59	D2712	60 17
			56		21	D2663	16 59		60
1732 1777		D417	1		54 65	D2664	16	D2713	17
1778	52	D430	12 24	D1138		D2666	59	D2714	60 17
	52		67	D1145		1	59	l .	60
1823 1871	21	D431 D432	12 24	D1164	59 20	D2667	16 59	D2715	17 60
	64	<b>D436</b>	24	D1250	13	D2669	16	D2716	17
1980	14	D437	24 67	D1283	12 56		59	D2717	60 17
	58	D443		D1524		D2670			60
1982R	58	D443 D454	21	D1550	22	D2671	59 16	D2718	17
1985			53 65	D1551	13	D2673	59	D2719	60
2015	65	D459	20	D1564	64	ii .	59	I	60
2147		D463 D465	3	D1661	54 67	D2674	16 59	D2720	17 60
2182	57		59	D1674R	14	D2675	16	D2721	17
21 <b>99R</b>	12 56	D473	8	D1701 D1720	14 9		59	D2722	60 17
2239	49	li .	52	D1120	49	D2676	16		60
2308	57	D474	20 64	D1760	53 54	D2677	59 16	D2723	17
2321	55	D475	20			Į .	59		60
	1	D. 170	64 24	D1762 D1766R	67 14	D2678	16 59	D2724	17 60
	1	D478							

	No.	No.	No.	No.	Page No.	Part No.	Page No.	Part No.	Pa N
2726	17	F86	52	F187	54	F283R	68	JD7216	1
2727	60 17	F87	49	F188R	54	F284	54		5
2121	60		52 53	F189	54 54	F285R	48 48	JD7224	1 5
		F89	53			F287	54	JD7245	1
2780	24 67	F90	53	F192	54	8		JD7246	5
2781	24	F91	53 68	F193	54 54	F288F289	54 54	JD7250	
2782	24			F195R	54	F290	54		4
	67	F94	53	F196R	68	F291R	54	JD7253	1.
2808	15 59	F95	51 51	F197R	54	F292R	54	JD7266	5 1
2824	49	F97R	68	F198	54	F295R	56	<b>{ </b>	5
		F98	51	F199R	54	F296R	68	JD7270	1.
-		F104R	68	F200R	54 54	F298F299R	63		5
E		F105	50	F201	34	F301	63 63	JD7275	1
	_	F106	50	F203	55	1		JD7288	5
2057	6 50	F107R F108R	50	F204	55	F302	63	JD7296	1:
	53	F108K	50	F205	55 55	F303F304	63 63	JD7298 JD7358	5
2064	21	F109	50	F207	55	F305	63	3D1338	4
	65	F110	50	1		F306R	63	JD7361	i
2072	11	F111	50	F208R	68	<b>}</b> }			
2142	3 4	F112F113	53 50	F209F210	55 55	F307R	63 63	JD7367	1
	48	1113	30	F211	55	F309R	63	JD7376 JD7379	5 1
	49	F114	53	F213	54	F310	63		5
	63	F119	50	E014		F311R	63	JD7391	5
149	7	F120 F122	49 49	F214	55 55	F312	<b>6</b> 3	JD7405	1
	52	F123	49	F216	55	F314	63	JD7408	5
120				F217	55	F315	63	JD7411	1
150	7 52	F124	49	F218	55	F316	63	1	5
157	52 52	F125R	49 50	F219	55	F317	<b>6</b> 3	JD7487	5
158	52	F127	50	F220R	55	F320	65	JD7488	5
162	21	F128R	68	F221	55	F323	63	JD7501	1
207	6 51	F129	50	F222R	55 55	F324	63 67	JD7502	6
244	12	F130	50	1223	33	F325	63	JD7538	5
	56	F131	50	F224	55	F333	58		6
	63	F130	67	F225	55	·		JD7539	1
F		F132F133	50 50	F226R	68 56	F334	58 58	JD7551	1 1
			50	F227	66	F335	56	JD7552	
<u>.</u>	68	F134R	50	F228	56	F336. F337R	68	JD7558	5
7 BR	49	F135	50	Food		F338	63		6
6R	68 48	F136R	49 49	F230	56 56	F339	63	JD7559 JD7560	1 5
7	48	F138	49	F231	68	F340	63	JD7587	3
				F242	66	F344	53	JD7649	1
18 22 <b>R</b>	51 56	F139R F141	68	F245	58	F346F349	55 58	JD7655	
3	56	F142R	61 61	F246	61	F349	58	JD7655	
	64	F143	61	F247	62	F354	50		5
28 34	52 68	F146R	58	F248	62	F336	56	IDece	5
·····	68	F147	51	F249F250R	62 62	F355F357	52 50	JD7656	
5	49		58	1 20010	02	F358	50		5
6R	68	F148	51	F251	62				5
7R8R	68 68	F149	51 68	F252F253	62 62	F366	65 53	JD7657	
9R	68	F151R	68	F254	62 62	F374	53 53		5
		1	- 55	F255	62	F381	52		5
0R	49	F152	57			F382	52	JD7664	1
2	49 49	F155	57 66	F256F257	62 62	F383R	68		5
3	49	F156R	68	F258	62	F384.	64	JD7665	1
4	49	F13/	57	F258	62 .	F384. F386.	56		6
5	49	F158	50	F261	53	F388	61	ID7670	_
6	49 49	F159R	68	F262	54	F389F390R	49 53	JD7670 JD7672	5 1
7R	68	F163	55		62			JD7673	1
4	49	F165	55	F263	62	F391	53	JD7682	6
5R	68	F166	55 55	F264R	56 56	F393F398	49 53	JD7684	5
6R	68	8	33	F266	62	F405	57	JD7751	1
7R	68	F168R	55			F406	67		6
8 9	48 48	F169	55 55	F267	62 62	F407	57	JD7759	1
Ö	48	F171	55 55	F269	62	F419	54		i
	67	F172	55	F270	62		-		1
5	48	E172		F271R	62				5
6	48	F173 F176	55 55	F272R	62	JD			5 5
7R	48	F177	64	F273	62				6
8	48	F178	53	F274R	68	JD15	13	JD7760	1
9R	52 52	F179R	68	F275	54	ID1217	57	JD7904	1
······	54	F181	53	F276	54	JD1217	12 <b>56</b>	JD7951	5 6
31R	52	F182	53	F278	67	JD1228	56	02,001	٥
	52	F183R	54	F279	54	JD1232	13		
32		7100							
	52 52 52	F184 F185	53 54	F280R	68 54		57		

Part No.	Page No.	Part No.	Page No.	Part No.	Page No.	Part No.	Page No.	Part No.	Pag No.
K		1513R	23	1706R	12	2568R	23	45W	19
17	1	1514R	66 23		57 25		66	57W	61 19
K2198	63		66	1721R	68	Carburetor		1	61
K2525	57	1515R 1516R	23 23	1722R	25 68	Parts		63W	19 61
	58	1518R	23	1723R	25	A832	18	65W	19
₹2573	51	1611R	22		68	A1830	18 60	67W	61 19
₹3083	3		65	1724R	25	AA578	18		61
	10 48	1613R	22 65	1726R	68 25	AA580	18 18	68W	19 61
<b>C</b> 3151	6	1614R	22	1	68			69W	19
	15 61	1615R	65 22	1728R	25 68	AF240AF241	60 60		61
	"			1729R	25	B449	18	70W	19
3.4	1	1620R 1621R	65 22	1730R	68 25	B450	60 18	71W	61 19
M			65	1750K	68		60		61
М21	22	1622R	22 <b>65</b>	1731R	25	B457	18 60	72W	19 61
VIZI	65	1624R	22	Ħ	68	B855	60	73W	19
_	1	1638R	65 22	1732R		Coros	10	74337	61
R		1638K	22	1733R	68 25	C2501	18 60	74W	19 61
~D	١.,	1667R	20	1	68	C2502	18		
7R	13 15		64 65	1735R	25 68	C2504	60 18	75W	19 61
	57	1668R	21	1737R	25		60	76W	19
94R	3 14	1669R	20 21		68	C2506 D392	60 18	77W	61 19
21R	4		64	1738R	25	D392	60		61
72R	49 8	1670R	20 21	1741R	25 68	D2530	10	78W	19 61
05R			64	1742R	68 25	D2530	18 60	79W	19
	62	1671R	20	1	68	P348	18		61
29R	8		21 64	1743R	25 68	S1121	60 19	80W	19
	15		65	1745R	25		61		61
	50 53	1672R	21		68	SI-18	19 61	81W	19 61
	59		64	1748R	25	X2458	19	83W	19
450R	61 9	1674R	64 64	1881R	68 68		61	85W	61 19
	53	1676R	21	1882R	25	X2460	19		61
452R	3 48		64 65	1893R	66	V0401	61 19	90W	19 61
	63	1677R	64	1906R	66	X2461	61		91
454R		1682R		1928R	66	X2462	19	91W	19
469K	'	1682R	21 64	1932R 1935R	66 22		61	94W	61 19
503R		1683R	20	1938R	22	18 <b>-</b> O	19		61
504R	66 23		21 64	1939R	66	4W	61 19	95W	19 61
	66		65	1946R	66	****	61	321R	4
505R	66	1684R	20 21	1971R	22 66	10W	19		19 49
506R	23		64	2214R	11	1	61		61
512R	66	1685R	21 65	2226R	62	17W	19 61		
J14K	66	1687R	65	2235R	65	41W	61 19		
	1	1688R	64	2394R	23		61		