


# JOHN DEERE Parts Catalog


## NO. 47R REPAIR CATALOG FOR "A," "AN," "AW," "AR" AND "AO" TRACTORS


CAT47R

### INDEX


SUBJECT	Page	SUBJECT	Page
Air Cleaner	23	High Speed Gear Assemblies	12
Brakes, EmergencyBrakes, Rear Wheel	23	Illustrations of Repair Parts	
Breather, Crankcase	8	Lighting EquipmentLubricating System and Oil Pump	8
Cam Followers		Magneto, Spark Plugs and Cables Magneto Parts Manifold Muffler and Exhaust Pipe	31 5
Brake	16	Numerical Index	
Clutch Parts Connecting Reds Controls Cooling System		Oil Filter and Indicator Oil Pipes and Fittings Overdrive Gear and Shaft and First	10
Countershaft	<b>. 18</b>	Reduction Gear	
Crankshaft Cylinder Cylinder Head, Manifold and Valves	<b>4</b>	Pedestal Pistons, Connecting Rods and Crank-shaft	3
Differential	. <sub>.</sub> <b>28</b>	Platform Power Lift Parts Power Shaft Parts	42
Engine		Pulley	
Fan. Fenders.	29	Radiator Guard and Curtain	13
Final Drive Front Axle and Front End Support.	19 24	Rear Wheels Rear Wheel Equipment	20
Front Wheels and Front Wheel		Seat	28
Equipment Fuel System		Sliding Gear Shaft	16
Gear Assemblies, AA1120 R, AA1717	R	Starting and Lighting Steering Parts	26
and AA2360 R, Slow Speed. Gear, Countershaft Idler Gears, Overdrive and First Reduction Gear Shift		TappetsToolsTransmission Case	40
Gear Shift, Overdrive Governor	16	Valves Ventilator, Crankcase	8
Hardware List	49	Wheel Scrapers	22







Model "AW"



Model "AR"

#### Instructions for Ordering Parts

First. Always give serial number of tractor or power lift when ordering repairs.

Second. Give number and name of each part ordered. If in doubt as to correct name and number, send dimensioned sketch or return broken parts, charges prepaid.

Third. Orders for parts should be written separately from correspondence.

Fourth. State whether shipments are to be forwarded by Freight, Express, or Parcel Post. Telegraph orders will be shipped Express or Parcel Post unless otherwise instructed.

Part		Serial N	Vumber	Plate
Number	NAME AND DESCRIPTION	A, AN, AW	AR, AO	No.
294 R 1452 R A 284 R A 399 R AA 286 R	TRANSMISSION CASE Stud, Steering Housing to Case (1/2" x 1-11/16") Pipe Plug, Power Shaft Shifter Hole. Stud, Main Bearing to Case, L. H Gasket, Transmission Case Cover Cover, Transmission, A72 R, with A560 R Gear Shift	410000- 410000- 410000-	250000- 250000- 250000- 250000-	1 1 1 1
AA 320 R AA 508 R	Interlock Case, A560 R, Transmission, Main Cover, A824 R, Transmission Case with Gear Shift	410000-424024	· · · · · · · · · · · · · · · · · · ·	
AA 618 R AA 823 R	Interlock Case, A920 R, Transmission, Main Cover, A912 R, Transmission, with Gear Shift Inter-	· · · · · · · · · · · · · · · · · · ·		1
AA 843 R AA 1017 R AA 2245 R C 719 R C 719 R C 1533 R D 463 R D 625 R E 1976 R E 2142 R JD 7759	lock Case, A1141 R, Transmission, Main Case, A1140 R, Transmission, Main Case, A2300 R, Transmission, Main Stud, Cylinder to Case Stud, Rear Axle Housing to Case Dowel Pin, Rear Axle Housing to Case. Welsh Plug, Transmission Case Cover. Pipe Plug, Transmission Oil Filler Pipe Plug, Transmission Case Oil Level. Pipe Plug, Transmission Case Drain. Pipe Plug, Crank Case Drain Fitting, Alemite, No. 1610, Steering Shaft Lower Bushing.	424025-487999 488000- 410000- 410000-413278 410000-413278 410000- 410000-	251486- 250000- 254186- 250000	
K 2471 R K 3083 R	Pipe Plug, Transmission Case Oil Level, R. H. Stud, Gear Cover to Case	482252- 410000-	257158- 250000-	1 1
A 28 R A 191 R A 256 R A 302 R A 401 R A 423 R A 424 R A 902 R A 903 R A 1147 R AA 239 R AA 242 R AA 246 R AA 397 R AA 397 R AA 246 R AA 2280 R D 1080 R D 2009 R D 2124 R E 2142 R	Cover, L. H. Main Bearing Bolt, R. H. Main Bearing Bolt, L. H. Main Bearing. Shim, Main Bearing, Laminated. Gasket, Crankcase Cover. Gasket, L. H. Main Bearing Housing. Gasket, L. H. Main Bearing Cover. Cover, Crankcase. Cover, Crankcase. Gasket, Crankcase Cover. Gasket, L. H. Main Bearing Housing to Case. Housing, A22 R, Main Bearing, with Cap, R. H. Housing, A23 R, Main Bearing, with Cap, L. H. Spacer, Flywheel, with D2124 R Cork Washer Flywheel, A29 R, with Bolts and Driving Pin Bushing, Main Bearing (2 Halves) Housing, A1146 R, Main Bearing, with Cap, L. H. Flywheel, A2449 R, with Bolts Screw, Flywheel, Locating. Pin, Flywheel Spacer Driving Cork Washer, Flywheel Spacer Pipe Plug, L. H. Main Bearing. Pipe Plug, Crankcase Oil Drain	41000- 410000- 424025- 410000- 410000-424024 410000- 410000- 424025- 488000- 410000-	250000- 250000- 250000- 250000- 250000- 250000- 250000- 251486- 250000- 250000- 250000- 250000- 250000- 250000- 250000- 250000- 250000- 250000- 250000- 250000- 250000- 250000- 250000- 250000- 250000-	1 1 1 1 1 1 1 2 1 1
A 103 R A 303 R A 319 R A 1507 R AA 382 R AA 463 R	Gear, Crankshaft Shim, Connecting Rod, Laminated. Lock Screw, Piston Pin (Set Screw). Snap Ring, Piston Pin. Bolt with Nut and Cotter, Connecting Rod. Connecting Rod, A107 R, Complete "Exchange" Connecting Rod, Complete. Old Connecting Rod must Accompany Order for new Rod in order to get the benefit of difference in price between a New Rod and an Exchange Rod. All orders received for "Exchange" Rods that are not accompanied with Old Rod will be filled with new Rods and billed at full	410000- 410000- 410000-445509 445510-487999 410000-	250000- 250000- 250000-253655 253656- 250000-	1 1 1 1 1
AA 737 R AA 840 R	price Piston, A1109 R, with Rings, .030" Oversize Piston, A61 R, with Rings, Standard (Substitute for	410000-487999 410000-445509	250000- 250000-253655	1 1
AA 1423 R AA 1572 R	A1505 R). Ring, Piston, .030" Oversize (Set of 10) Piston, A1893 R, with Rings, .045" Oversize.	410000-487999 410000-487999 410000-487999	250000- 250000- 250000-	1 1 1

#### 4 JOHN DEERE MODELS "A", "A N", "AW", "AR" AND "AO" TRACTORS

Part	NAME AND DESCRIPTION	Serial N		P
Number	NAME AND DESCRIPTION	A, AN, AW	AR, AO	_
	PAGE OF CONTROLLING BODG			
	PISTONS, CONNECTING RODS, CRANKSHAFT—Continued			
A 1607 R	Ring, Piston, Oil Control (1 Ring)	410000-487999	250000-	
A 1620 R	Pin, Piston (Set Screw Type) (Set of 2).	410000-445509	250000-253655	
A 1621 R	Pin, Piston (Snap Ring Type) (Set of 2)	445510-487999	253656-	1
A 1622 R	Pin, Piston, .005" Oversize (Set of 2) (Set Screw Type)	410000-445509	250000-253655	
A 1623 R	Pin, Piston, .005" Oversize (Set of 2) (Snap Ring	110000 110000		
A 1025 IV	Type)	445510-487999	253656-	
A 1626 R	Bushing, Piston Pin (Set of 2).	410000-487999	250000-	
A 1955 R	Ring, Piston, Oil Control, .045" Oversize (1 Ring)	410000-487999	250000-	1
A 2024 R	Crankshaft and Cylinder Block Replacement As-			
	sembly: Consisting of Crankshaft with Gear, Main			
	Bearings, Connecting Rods, Cylinder Block with			1
	Pistons, Piston Rings, Piston Pins and Necessary			
	Gaskets	410000-487999	250000	
A 2033 R	Crankshaft, A102 R, with Gear, Main Bearings, Con-			1
	necting Rods and Shims (Substitute for AA237 R)	410000-487999	250000-	
A 2047 R	Ring, Piston, Standard (8 Compression and 2 Oil			l
	Control)	410000-487999	250000-	1
A 2048 R	Ring, Piston, .045" Oversize (8 Compression and		22222	
	2 Oil Control)	410000-487999	1	
A 2210 R	Connecting Rod, A2344 R, Complete	488000-	<b></b>	
A 2210 R	"Exchange" Connecting Rod, Complete. Old Connect-			
	ing Rod must Accompany order for new Rod in			
	order to get the benefit of difference in price be-			
	tween a New Rod and an Exchange Rod. All orders			
	received for "Exchange" Rods that are not Ac-			
	companied with Old Rod will be Filled with New Rods and Billed at Full Price	488000-	 	
A 0004 D	Bushings, Piston Pin (Set of 2)	488000-		1
A 2224 R A 2225 R	Pin, Piston (Set of 2)	488000-		
A 2226 R	Pin, Piston, .005" Oversize (Set of 2)	488000-		
A 2270 R	Crankshaft and Cylinder Block Replacement As-	400000		
IA 2210 IL	sembly: Consisting of Crankshaft with Gear, Main			
	Bearings, Connecting Rods, Cylinder Block with			
	Pistons, Piston Rings, Piston Pins and necessary			1
	Gaskets	488000-	<b></b>	
A 2272 R	Crankshaft, A2360 R. with Gear, Main Bearings,			
	Connecting Rods and Shims (Substitute for AA-			
	2215 R)	488000-	<b></b>	
A 2347 R	Piston, A2338 R, with Rings (Standard)	488000-	<b></b>	
A 2348 R	Ring, Piston (Set of 10)	410000-	<b></b>	
A 2357 R	Piston, A2582 R, with Rings, .045" Oversize	488000		
A 2358 R	Ring, Piston, .045" Oversize (Set of 10)	410000-	250000-	
342 R	Woodruff Key, in Crankshaft Gear	410000-	250000-	
2824 R	Snap Ring, Piston Pin	488000-	<b> </b> .	
400 =	CYLINDER	410000	250000-	
426 R	Gasket, Cylinder to Case	410000		
2326 R	Stud, Cylinder Head (8 used)	400000-		
2330 R	Oil Pipe in Cylinder, Tappet Lever	400UU <del>-</del> 40000		
2353 R	Stud, Cylinder Head (1 used)	488000-		
2354 R	Washer, Oil Outlet (on Cylinder Head Stud)	488000- 488000-		
2355 R	Gasket, Oil Outlet Washer Bushing on Tappet Lever Oil Pipe to Cylinder	488000-		
2356 R	Gulinder Please A722 P. including Upper Water Pine	400000-		
A 436 R	Cylinder Block, A732 R, including Upper Water Pipe	410000-410189	 	1
A 437 R	and Fan Support Assembly	410190-487999		1.
A 534 R	Cylinder Block, A732 R, with Studs Cylinder Block, A732 R, and Upper Water Pipe As-	110100 TO1000		
TT COT TO	sembly, with Pistons, Piston Rings and Gaskets.	410000-410189	<b></b>	1.
A 535 R	Cylinder Block, A732 R, with Pistons, Piston Rings	110000 110100		1
000 10	and Gaskets.	410190-487999	250000-	1.
A 2024 R	Cylinder Block and Crankshaft Replacement As-			1
MVMT AU	sembly; Consisting of Cylinder Block with Pistons,		1	1
	Piston Rings, Piston Pins, Crankshaft with Gear,			
	Main Bearings, Connecting Rods and necessary		1	1
	Gaskets	410000-487999	250000-	1.
AA 2270 R	Cylinder Block and Crankshaft Replacement As-			
	sembly; Consisting of Cylinder Block with Pistons,			
	Piston Rings, Piston Pins, Crankshaft with Gear,			
	Main Bearings, Connecting Rods and necessary			1
	main bearings, Connecting Rous and necessary			
	Gaskets. Cylinder Block, A2324 R, with Studs	488000-		

Part Number		Serial N	lumber	Į
1 diliber		A, AN, AW	AR, AO	] ]
	CYLINDER—Continued			
AA 2327 R	Cylinder Block, A2324 R, with Pistons, A2338 R,			-
	Piston Rings and Gaskets	488000-	•••	
AB 1898 R	Cock, Compression Relief	410000-	250000-	1.
719 R	Stud. Cylinder to Case	410000-	250000-	
3 1479 R	Stud, Front End Support to Cylinder (Substitute)			
	D475 R Capscrew)	410000-		1.
1823 R	Stud, Cylinder Head.	410000-487999	250000-	
	CYLINDER HEAD, MANIFOLD, VALVES			
321 R	Gasket, Carburetor to Manifold	410000-	250000-	
35 R	Guide, Valve.	410000-487999	250000-	
36 R	Manifold	410000-487999		
117 R	Stud, Manifold, Long (7/16" x 6"). Stud, Manifold, Medium (7/16" x 5-1/2"). Stud, Manifold, Short (7/16" x 4-3/8").	410000-487999	221	
125 R	Stud, Manifold, Medium $(7/16'' \times 5-1/2'')$	410000-487999	250000-	
126 R 130 R	Stud, Manifold, Short (7/16" x 4-3/8")	410000-487999		
245 R	Lock Washer, Valve Stem (Half)	410000-487999	250000-	
356 R	Spring, Valve	$410000-487999\ 410000-$	250000- 250000-	
384 R	Pipe, Cylinder Head Water Inlet	410000-487999	250000-	ı
404 R	Gasket, Cylinder Head	410000-487999	250000-	
405 R	Gasket, Cylinder Head Gasket, Manifold	410000-487999	250000-	
933 R	Pipe, Cylinder Head Water Inlet		250000-	
1003 R	Manifold		250000-	
. 1004 R	Stud, Manifold, L. H. $(7/16'' \times 6-1/2'')$		250000-	
. 2093 R	Pipe Plug, Cylinder Head Drain	410000-	250000-	
2327 R	Pipe, Cylinder Head Water Inlet.	488000-		1
. 2328 R	Gasket, Cylinder Head Water Inlet	488000-		
. 2329 R . 2332 R	Gasket, Cylinder Head.	488000-	· · • • • · · · · · · · · · · · · · · ·	1
2332 R	Lock Washer, Valve Stem (Half)		· · • • • · · · · · · · · · · · · · · ·	
2383 R	Manifold		· · • • • · · · · · · · · · · · · · · ·	
2384 R	Gasket Manifold	400000		1
2385 R	Stud, Manifold (7/16" x 3-1/2"). Stud, Manifold (7/16" x 5-3/8").	488000-		
2386 R	Stud. Manifold (7/16" x 5-3/8")	488000-	· · · · · · · · · · · · · · · · · · ·	
2467 R	Guide, Valve	488000-	· · · · · · · · · · · · · · · · · · ·	
A 464 R	Cylinder Head, A587 R, with Valve Guides	410000-487999		
A 465 R	Cylinder Head, A587 R, with Valves and Springs	410000-487999	250000-	١.
A 1615 R	Sleeve, Push Rod (Set of 2).	410000-487999	250000-	l
A 1652 R	Lead Washer, Cylinder Head Stud (9 used) (Box of 50)		250000-	
A 1810 R	Valve, Intake (Set of 2)	410000-487999	250000-	
A 1811 R A 2329 R	Valve, Exhaust (Set of 2).	410000-487999	250000-	
A 2329 R	Cylinder Head, A2325 R, with Valve Guides and Studs	100000		1
A 2330 R	Cylinder Head, A2325 R, with Valves and Studs	488000- 488000-	<b></b>	1
A 2332 R	Valve, Intake (Set of 2)	488000-		.
A 2333 R	Valve, Exhaust (Set of 2).	488000 <u> </u>		1
359 R	Stud. Manifold. R. H. (7/16" x 4-3/4")		250000-	1
359 R	Stud, Manifold (7/16" x 4-3/4").	488000-		
504 R	Stud, Manifold (7/16" x 4-3/4"). Stud, Manifold, Long (7/16" x 5-3/4").		250000-	
488 R	Stud, Cylinder Head Water Inlet Pipe to Cylinder			
	Head (1/2" x 2") (2 used)	488000-	<b></b>	
	CAMSHAFT			
104 R	Camshaft	410000-424024	250000-251485	
119 R	Stud, Camshaft Gear to Cam Shaft	435595-	252710-	
253 R	Plate, Camshaft Gear Locking	410000-	250000-	
355 R	Spring, Camshaft Thrust Gasket, Camshaft Bearing Housing	410000-	250000-	
425 R		410000-	250000-	
1142 R	Camshaft	424025-	251486-	
A 227 R	Housing, A31 R, with Bearing Cup, Camshaft, L. H.	410000-	250000-	
A 1047 R D 7250 R	Gear, A30 R, Camshaft, with Stud and Nut	410000-	250000-	
D 7358 R	Cup, Camshaft Bearing. Cone with Rollers, Camshaft Bearing.	410000- 410000-	250000- 250000-	
		210000-	200000-	
450 5	CAM FOLLOWERS			
178 R	Support, Cam Follower Guide	410000-	250000-	
616 R	Guide, Cam Follower	410000-424024	250000-251485	
1143 R	Guide, Cam Follower	424025-442150	251486-253520	1
1595 R A 377 R	Guide, Cam Follower Cam Follower	442151-	253521-	
תווני בבי	Cam Follower.	410000-435282	250000-252684	1
A 958 R	( cam Follower	435283-	252685-	1

#### 6 JOHN DEERE MODELS "A", "A N", "AW", "AR" AND "AO" TRACTORS

Part	NAME AND DESCRIPTION	Serial N	umber
Number	MAME AND DESCRIPTION	A, AN, AW	AR, AO
	TAPPETS		
105 R	Lever, Tappet	410000-487999	250000-
129 R	Rod, Tappet Adjusting Screw, Tappet Lever	410000-435282	250000-252684
131 R	Adjusting Screw, Tappet Lever	410000-435282	250000-252684
139 R	End. Tappet Rod	410000-435282	250000-252684
172 R	Nut. Tappet Oiler Pipe Packing.	410000-487999	250000-
173 R	Nut. Tappet Lever Stud	410000-487999	250000-
176 R	Stud, Tappet Lever Bracket	410000-487999	250000-
234 R	Spacer, Tappet Lever Shaft	410000-487999	250000-
260 R	Washer Tannet Lever Shaft	410000-	250000-
386 R	Pipe, Tappet Lever Oiler	410000-424024	
437 R	Gasket, Tappet Lever Bracket Stud	410000-	250000-
439 R	Washer, Tappet Oil Pipe Packing (12 used)	410000-487999	250000-
601 R	Shaft, Tappet Lever	410000-487999	250000-
602 R	Snap Ring, Tappet Lever Shaft	410000-	250000-
772 R	Nut, Tappet Lever Cover (Acorn)	410000-	250000-
1010 R	Pipe, Tappet Lever Oiler		250000 - 251485
1186 R	Pipe. Tappet Lever Oiler	424025-459999	***********
1193 R	Pipe, Tappet Lever Oiler		251486-254702
1290 R	Rod Tannet	435283-	252685-
1291 R	Adjusting Screw, Tappet Lever	435283-	252685-
1574 R	Bushing, Tappet Oiler Pipe	460000-487999	254703-
1575 R	Gasket, Tappet Lever Cover	410000-	250000-
1818 R	Pipe, Tappet Lever Oiler	460000-487999	
1819 R	Pipe, Tappet Lever Oiler		254703-
2346 R	Lever, Tappet	488000-	
2347 R	Cover. Tappet Lever	488000-	
2349 R	Shaft, Tappet Lever	488000-	
2350 R	Shaft, Tappet Lever Bracket, Tappet Lever Shaft.	488000-	
2356 R	Bushing on Tappet Lever Oiler Pipe in Cylinder		
	Block	488000-	
2363 R	Stud, Tappet Lever Bracket (2 used)	488000-	
2421 R	Clin Tannet Lever Oiler Pipe.	488000-	
AA 229 R	Cover, A68 R, Tappet Lever, with Oil Trough Lead Washer, Tappet Lever Stud (Box of 50)	410000-487999	250000-
AA 1652 R	Lead Washer, Tappet Lever Stud (Box of 50)	410000-487999	250000-
AA 2260 R	Pipe, Tappet Lever Oiler	488000-	2.1.2.2.1.1.1.1.1
376 R	Spring, Tappet Lever Spacer	410000-	250000-
	MUFFLER AND EXHAUST PIPE		
629 R	Washer, Exhaust Opening Cover Screws		250000-
464 R	Gasket, Exhaust Pipe.	410000-487999	
A 299 R	Gasket, Exhaust Pipe. Pipe, Exhaust, with Flange.	410000-476999	
A 300 R	Muffler Complete	410000-476999	
A 472 R	Muffler Complete (15" High) Pipe, Exhaust, with Flange, A1006 R.	410000-476999	250000-
A 587 R	Pine Exhaust, with Flange, A1006 R		250000-
A 685 R	Muffler Complete (Substitute AA1050 R)		250000-
A 702 R	Elbow, A1066 R, Lower, Muffler and Spark Arrester.	. <b></b>	250000-
			250000-
	Cover. Exhaust Opening	<b></b>	
A 888 R	Cover, Exhaust Opening  Muffler, Complete (Substitute for AA685 R)		250000-
A 888 R A 1050 R	Cover, Exhaust Opening  Muffler, Complete (Substitute for AA685 R)	477000-487999	250000-
A 888 R A 1050 R A 1777 R	Cover, Exhaust Opening  Muffler, Complete (Substitute for AA685 R)  Pipe, Exhaust, with Flange  Muffler Complete.		
AA 888 R AA 1050 R AA 1777 R AA 1778 R	Cover, Exhaust Opening  Muffler, Complete (Substitute for AA685 R)  Pipe, Exhaust, with Flange  Muffler Complete.	477000-487999	
A 888 R A 1050 R A 1777 R A 1778 R A 2213 R	Cover, Exhaust Opening  Muffler, Complete (Substitute for AA685 R).  Pipe, Exhaust, with Flange  Muffler Complete  Pipe, Exhaust, with Flange  Muffler Complete	477000-487999 477000-487999	
A 888 R A 1050 R A 1777 R A 1778 R A 2213 R A 2214 R	Cover, Exhaust Opening  Muffler, Complete (Substitute for AA685 R).  Pipe, Exhaust, with Flange  Muffler Complete  Pipe, Exhaust, with Flange  Muffler Complete	477000-487999 477000-487999 488000-	
A 888 R A 1050 R A 1777 R A 1778 R A 2213 R A 2214 R C 2000 R	Cover, Exhaust Opening Muffler, Complete (Substitute for AA685 R) Pipe, Exhaust, with Flange Muffler Complete Pipe, Exhaust, with Flange Muffler Complete Flange Casting, Muffler	477000-487999 477000-487999 488000- 488000-	
A 888 R A 1050 R A 1777 R A 1778 R A 2213 R A 2214 R C 2000 R D 1922 R	Cover, Exhaust Opening  Muffler, Complete (Substitute for AA685 R)  Pipe, Exhaust, with Flange.  Muffler Complete.  Pipe, Exhaust, with Flange.  Muffler Complete.  Flange Casting, Muffler  Cap, Muffler	477000-487999 477000-487999 488000- 488000-	250000-
AA 888 R AA 1050 R AA 1777 R AA 1778 R AA 2214 R C 2000 R D 1922 R D 1923 R	Cover, Exhaust Opening Muffler, Complete (Substitute for AA685 R) Pipe, Exhaust, with Flange. Muffler Complete. Pipe, Exhaust, with Flange. Muffler Complete. Flange Casting, Muffler. Cap, Muffler Finned Section, Muffler.	477000-487999 477000-487999 488000- 488000-	250000– 250000–
AA 888 R AA 1050 R AA 1777 R AA 1778 R AA 2213 R AA 2214 R C 2000 R C 1922 R D 1923 R D 1924 R	Cover, Exhaust Opening Muffler, Complete (Substitute for AA685 R). Pipe, Exhaust, with Flange. Muffler Complete. Pipe, Exhaust, with Flange. Muffler Complete. Flange Casting, Muffler. Cap, Muffler Finned Section, Muffler. Collar, Spacing Muffler.	477000-487999 477000-487999 488000- 488000-	250000- 250000- 250000-
AA 888 R AA 1050 R AA 1777 R AA 1778 R AA 2213 R AC 2214 R C 2000 R C 1922 R C 1923 R C 1924 R	Cover, Exhaust Opening  Muffler, Complete (Substitute for AA685 R)  Pipe, Exhaust, with Flange.  Muffler Complete.  Pipe, Exhaust, with Flange.  Muffler Complete.  Flange Casting, Muffler.  Cap, Muffler  Finned Section, Muffler.  Collar, Spacing Muffler.  Stud, Muffler	477000-487999 477000-487999 488000- 488000-	250000- 250000- 250000- 250000-
AA 888 R AA 1050 R AA 1777 R AA 2213 R AA 2214 R C 2000 R D 1922 R D 1923 R D 1924 R D 1925 R	Cover, Exhaust Opening Muffler, Complete (Substitute for AA685 R) Pipe, Exhaust, with Flange. Muffler Complete. Pipe, Exhaust, with Flange. Muffler Complete. Flange Casting, Muffler Cap, Muffler Finned Section, Muffler Collar, Spacing Muffler. Stud, Muffler GOVERNOR	477000-487999 477000-487999 488000- 488000-	250000- 250000- 250000- 250000- 250000-
AA 888 R AA 1050 R AA 1777 R AA 2213 R AA 2214 R C 2000 R D 1923 R D 1924 R D 1925 R	Cover, Exhaust Opening Muffler, Complete (Substitute for AA685 R) Pipe, Exhaust, with Flange. Muffler Complete. Pipe, Exhaust, with Flange. Muffler Complete. Flange Casting, Muffler Cap, Muffler Finned Section, Muffler Collar, Spacing Muffler. Stud, Muffler  GOVERNOR Washer, Governor Shaft.	477000-487999 477000-487999 488000- 488000- 	250000- 250000- 250000- 250000- 250000- 250000-
AA 888 R AA 1050 R AA 1777 R AA 2213 R AA 2214 R C 2000 R D 1922 R D 1922 R D 1925 R G 29 R G 29 R	Cover, Exhaust Opening Muffler, Complete (Substitute for AA685 R) Pipe, Exhaust, with Flange. Muffler Complete. Pipe, Exhaust, with Flange. Muffler Complete. Flange Casting, Muffler Cap, Muffler Finned Section, Muffler Collar, Spacing Muffler. Stud, Muffler  GOVERNOR Washer, Governor Shaft. Washer, Magneto to Governor Case.	477000-487999 477000-487999 488000- 488000- 	250000- 250000- 250000- 250000- 250000- 250000- 250000- 250000-
AA 888 R AA 1050 R AA 1777 R AA 2213 R AA 2214 R C 2000 R D 1922 R D 1923 R D 1925 R 629 R 629 R 1450 R	Cover, Exhaust Opening Muffler, Complete (Substitute for AA685 R) Pipe, Exhaust, with Flange. Muffler Complete. Pipe, Exhaust, with Flange. Muffler Complete. Flange Casting, Muffler Cap, Muffler Finned Section, Muffler Collar, Spacing Muffler. Stud, Muffler  GOVERNOR Washer, Governor Shaft. Washer, Magneto to Governor Case. Pipe Plug in Governor Case Oil Hole.	477000-487999 477000-487999 488000- 488000- 	250000- 250000- 250000- 250000- 250000- 250000- 250000- 250000- 250000- 251486
AA 888 R AA 1050 R AA 1777 R AA 2213 R AA 2214 R C 2000 R O 1922 R O 1923 R O 1924 R O 1925 R 629 R 629 R 629 R 1450 R	Cover, Exhaust Opening  Muffler, Complete (Substitute for AA685 R)  Pipe, Exhaust, with Flange.  Muffler Complete.  Pipe, Exhaust, with Flange.  Muffler Complete.  Flange Casting, Muffler.  Cap, Muffler  Finned Section, Muffler  Collar, Spacing Muffler.  Stud, Muffler  GOVERNOR  Washer, Governor Shaft.  Washer, Magneto to Governor Case.  Pipe Plug in Governor Case Oil Hole.  Housing, L. H., Governor Bearing.	417000-487999 477000-487999 488000- 488000- 	250000- 250000- 250000- 250000- 250000- 250000- 250000- 250000-
AA 888 R AA 1050 R AA 1777 R AA 2213 R AA 2214 R C 2000 R O 1922 R O 1923 R O 1925 R O 1925 R 629 R 629 R 629 R 1450 R	Cover, Exhaust Opening Muffler, Complete (Substitute for AA685 R) Pipe, Exhaust, with Flange. Muffler Complete. Pipe, Exhaust, with Flange. Muffler Complete. Flange Casting, Muffler. Cap, Muffler Finned Section, Muffler. Collar, Spacing Muffler. Stud, Muffler  GOVERNOR Washer, Governor Shaft. Washer, Magneto to Governor Case. Pipe Plug in Governor Case Oil Hole. Housing, L. H., Governor Bearing. Arm, Governor.	410000-424024 410000-4215708	250000- 250000- 250000- 250000- 250000- 250000- 250000- 250000- 250000- 250000-
AA 888 R AA 1050 R AA 1778 R AA 2213 R AA 2214 R C 2000 R D 1923 R D 1924 R D 1925 R 629 R 1450 R AA 42 R	Cover, Exhaust Opening Muffler, Complete (Substitute for AA685 R) Pipe, Exhaust, with Flange. Muffler Complete. Pipe, Exhaust, with Flange. Muffler Complete. Flange Casting, Muffler. Cap, Muffler Finned Section, Muffler. Collar, Spacing Muffler. Stud, Muffler  GOVERNOR Washer, Governor Shaft. Washer, Magneto to Governor Case. Pipe Plug in Governor Case Oil Hole. Housing, L. H., Governor Bearing. Arm, Governor. Flange, Magneto Drive.	410000-424024 410000-415708 410000-424024 410000-410000-424024 410000-410000-410000-410000-410000-410000-410000-410000-410000-410000-410000-410000-410000-410000-410000-410000-410000-410000-4100000-4100000-410000-4100000-410000-410000-410000-410000-410000-410000-410000-410000-410000	250000- 250000- 250000- 250000- 250000- 250000- 250000- 250000- 250000- 250000- 250000- 251486
AA 888 R AA 1050 R AA 1777 R AA 2213 R AA 2214 R C 2000 R D 1922 R D 1923 R D 1924 R D 1925 R 629 R 629 R 629 R 441 R AA 42 R	Cover, Exhaust Opening Muffler, Complete (Substitute for AA685 R) Pipe, Exhaust, with Flange. Muffler Complete. Pipe, Exhaust, with Flange. Muffler Complete. Flange Casting, Muffler Cap, Muffler Finned Section, Muffler Collar, Spacing Muffler. Stud, Muffler  GOVERNOR Washer, Governor Shaft. Washer, Magneto to Governor Case. Pipe Plug in Governor Case Oil Hole. Housing, L. H., Governor Bearing. Arm, Governor. Flange, Magneto Drive. Case. Governor.	477000-487999 477000-487999 488000- 488000- 	250000- 250000- 250000- 250000- 250000- 250000- 250000- 250000- 250000- 250000- 250000-251488 250000-251488
AA 888 R AA 1050 R AA 1777 R AA 2213 R AA 2214 R C 2000 R D 1922 R D 1922 R D 1925 R C 629 R 1450 R A 41 R A 42 R A 43 R A 45 R	Cover, Exhaust Opening Muffler, Complete (Substitute for AA685 R) Pipe, Exhaust, with Flange. Muffler Complete. Pipe, Exhaust, with Flange. Muffler Complete. Flange Casting, Muffler Cap, Muffler Finned Section, Muffler Collar, Spacing Muffler. Stud, Muffler  GOVERNOR Washer, Governor Shaft. Washer, Magneto to Governor Case. Pipe Plug in Governor Case Oil Hole. Housing, L. H., Governor Bearing. Arm, Governor. Flange, Magneto Drive. Case. Governor.	410000-424024 410000-415708 410000-424024 410000-410000-424024 410000-410000-410000-410000-410000-410000-410000-410000-410000-410000-410000-410000-410000-410000-410000-410000-410000-410000-4100000-4100000-410000-4100000-410000-410000-410000-410000-410000-410000-410000-410000-410000	250000- 250000- 250000- 250000- 250000- 250000- 250000- 250000- 250000- 250000- 251488 250000- 251488 250000- 251488
AA 888 R AA 1050 R AA 1777 R AA 2213 R AA 2214 R C 2000 R D 1922 R D 1923 R D 1924 R D 1925 R 629 R 629 R 629 R 1450 R 41 R 42 R AA 43 R AA 43 R AA 45 R AA 73 R	Cover, Exhaust Opening Muffler, Complete (Substitute for AA685 R) Pipe, Exhaust, with Flange. Muffler Complete. Pipe, Exhaust, with Flange. Muffler Complete. Flange Casting, Muffler. Cap, Muffler Finned Section, Muffler. Collar, Spacing Muffler. Stud, Muffler  GOVERNOR Washer, Governor Shaft. Washer, Magneto to Governor Case. Pipe Plug in Governor Case Oil Hole. Housing, L. H., Governor Bearing. Arm, Governor. Flange, Magneto Drive. Case, Governor Gear, Governor Drive. Gear, Fan Drive, Bevel.	410000-424024 410000-424024 410000-415708 410000-424024 410000-415708 410000-424024 410000-424024 410000-424024 410000-424024	250000- 250000- 250000- 250000- 250000- 250000- 250000- 250000- 250000- 251488 250000- 251488 250000- 251488
AA 888 R AA 1050 R AA 1777 R AA 2213 R AA 2214 R C 2000 R D 1922 R D 1923 R D 1924 R D 1925 R C 29 R 629 R 629 R 1450 R 41 R A 42 R A 43 R A 73 R	Cover, Exhaust Opening  Muffler, Complete (Substitute for AA685 R)  Pipe, Exhaust, with Flange.  Muffler Complete  Pipe, Exhaust, with Flange.  Muffler Complete.  Flange Casting, Muffler.  Cap, Muffler  Finned Section, Muffler.  Collar, Spacing Muffler.  Stud, Muffler  GOVERNOR  Washer, Governor Shaft.  Washer, Magneto to Governor Case  Pipe Plug in Governor Case Oil Hole  Housing, L. H., Governor Bearing  Arm, Governor  Flange, Magneto Drive  Case, Governor  Gear, Governor Drive	410000-424024 410000-424024 410000-415708 410000-424024 410000-415708 410000-424024 410000-424024 410000-424024 410000-424024	250000- 250000- 250000- 250000- 250000- 250000- 250000- 250000- 250000- 250000- 250000- 250000- 250000- 250000- 251488
AA 888 R AA 1050 R AA 1777 R AA 2213 R AA 2214 R C 2000 R O 1922 R O 1923 R O 1924 R O 1925 R 629 R 629 R 629 R 629 R 441 R A42 R A43 R A45 R A47 R A47 R	Cover, Exhaust Opening Muffler, Complete (Substitute for AA685 R) Pipe, Exhaust, with Flange. Muffler Complete. Pipe, Exhaust, with Flange. Muffler Complete. Flange Casting, Muffler. Cap, Muffler Finned Section, Muffler. Collar, Spacing Muffler. Stud, Muffler  GOVERNOR Washer, Governor Shaft. Washer, Magneto to Governor Case. Pipe Plug in Governor Case Oil Hole. Housing, L. H., Governor Bearing. Arm, Governor. Flange, Magneto Drive. Case, Governor Gear, Governor Drive. Gear, Fan Drive, Bevel.	410000-424024 410000-424024 410000-415708 410000-424024 410000-415708 410000-424024 410000-424024 410000-424024 410000-424024	250000- 250000- 250000- 250000- 250000- 250000- 250000- 250000- 250000- 250000- 250000- 250000- 250000- 250000- 251488

<sup>\*</sup>Repairs for AA685 R Muffler.

Part	NAME AND DESCRIPTION	Serial 1	Number	P
Number	NAME AND DESCRIPTION	A, AN, AW	AR, AO	N
	GOVERNOR—Continued			l
A 369 R	Snap Ring, Governor Shaft	410000-	250000-	1
A 428 R	Gasket, L. H. Governor Bearing Housing (Thick)	410000-	250000-	
A 429 R	Gasket, Governor Case	410000-424024		
A 499 R	Nut, Governor Shaft End (Special Grip)	410000-424024	250000-251485	
A 584 R	Spring, Governor Bearing	410000-	250000-	1
A 1035 R	Shaft, Governor Lever	415709-424024		
A 1036 R	Arm, Governor	415709-424024	250000-251485	
A 1171 R	Gasket, L. H. Governor Bearing Housing (Thin)	424025-	251486-	1
A 1172 R	Shaft, Governor	424025-	251486-	1
A 1175 R	Shaft, Governor Lever	424025-	251486-	1
A 1183 R	Gasket, Governor Case	424025-	251486-	
A 1241 R	Arm, Governor	424025- 424025-		
A 2303 R	Flance Magnete Drive	488000-	251486-	
A 2482 R	Flange, Magneto Drive	400000-	258800-	
A 2102 10	(2 mod)	400000		
A 9/05 TD	(2 used)	488000-		
A 2495 R	Shoulder Screw, Governor Case to Case (3/4" x 2-1/8")	400000		1
AA 255 R	(1 used)	488000-	050000 051405	
AA 813 R	Sleeve, Governor Shaft.	410000-424024		
	Case, A1170 R, Governor, with Lever Shaft Bushing.	424025-487999		
A 1605 B	Sleeve, Governor Shaft	424025-	251486-	
AA 1695 R	Gear and Pinion Assembly, Fan Drive Bevel (1	101007	0 74 10 0	
	A1174 R and 1 A1177 R)	424025-	251486-	
A 2262 R	Case, A2422 R, Governor, with Lever Shaft Bushing	488000-		
C 667 R	Weight, Governor	410000-	250000-	
3 271 R	Lever, Inside Governor	424025-	251486-	
3 276 R	Snap Ring, Governor Bearing	424025	251486-	1
3 280 R	Washer, Governor Bearing Spring	424025-	251486-	
3 281 R	Flange, Magneto Drive	424025-487999	251486-258799	
3 432 R	Bushing, Governor Lever Shaft (Upper)	424025-	251486	
902 R	Pin, Governor Weight	410000-	250000-	
998 R	Bearing, Governor Thrust	410000-	250000-	
342 R	Woodruff Key in Governor Drive Gear and Magneto			
	Flange	410000-	250000-	
342 R	Woodruff Key, Fan Drive Bevel Gear	410000-	250000-	1
ID 7655 R	Cup, Governor Shaft Bearings, L. H. and R. H	410000-	250000-	1
	Cup, dovernor bhait bearings, h. II. and R. II.	410000-	40000-	ı
	Cone with Rollers Governor Shaft Bearings, L. H. and	410000-	250000-	
D 7656 R	Cone with Rollers Governor Shaft Bearings, L. H. and R. H.	410000-	250000-	
D 7656 R	Cone with Rollers Governor Shaft Bearings, L. H. and R. H			
D 7656 R	Cone with Rollers Governor Shaft Bearings, L. H. and R. H.			
D 7656 R	Cone with Rollers Governor Shaft Bearings, L. H. and R. H.  Balls and Retainer, Governor Shaft Bearings, L. H. and R. H.	410000-	250000-	
D 7656 R	Cone with Rollers Governor Shaft Bearings, L. H. and R. H.  Balls and Retainer, Governor Shaft Bearings, L. H. and R. H.  CONTROLS	410000- 410000-	250000- 250000-	
D 7656 R D 7657 R 58 R	Cone with Rollers Governor Shaft Bearings, L. H. and R. H.  Balls and Retainer, Governor Shaft Bearings, L. H. and R. H.  CONTROLS  Bracket, Speed Control Shaft	410000- 410000- 410000-413398	250000- 250000-	
D 7656 R D 7657 R 58 R 80 R	Cone with Rollers Governor Shaft Bearings, L. H. and R. H.  Balls and Retainer, Governor Shaft Bearings, L. H. and R. H.  CONTROLS  Bracket, Speed Control Shaft Lever, Speed Control Hand	410000- 410000- 410000-413398 410000-	250000- 250000-	l
D 7656 R D 7657 R A 58 R A 80 R A 118 R	Cone with Rollers Governor Shaft Bearings, L. H. and R. H.  Balls and Retainer, Governor Shaft Bearings, L. H. and R. H.  CONTROLS  Bracket, Speed Control Shaft Lever, Speed Control Hand Rod, Carburetor Throttle.	410000- 410000- 410000-413398 410000- 410000-424024	250000- 250000-	
D 7656 R D 7657 R S 58 R S 80 R S 118 R S 128 R	Cone with Rollers Governor Shaft Bearings, L. H. and R. H.  Balls and Retainer, Governor Shaft Bearings, L. H. and R. H.  CONTROLS  Bracket, Speed Control Shaft Lever, Speed Control Hand Rod, Carburetor Throttle Shaft. Speed Control	410000- 410000- 410000-413398 410000- 410000-424024 410000-413398	250000- 250000-	
D 7656 R D 7657 R 58 R 80 R 118 R 118 R 128 R 181 R	Cone with Rollers Governor Shaft Bearings, L. H. and R. H.  Balls and Retainer, Governor Shaft Bearings, L. H. and R. H.  CONTROLS  Bracket, Speed Control Shaft Lever, Speed Control Hand Rod, Carburetor Throttle Shaft, Speed Control Rod, Speed Control Rod, Speed Control	410000- 410000- 410000-413398 410000- 410000-424024 410000-413398 410000-415708	250000- 250000-	
D 7656 R D 7657 R S 58 R S 80 R S 118 R S 181 R S 181 R	Cone with Rollers Governor Shaft Bearings, L. H. and R. H.  Balls and Retainer, Governor Shaft Bearings, L. H. and R. H.  CONTROLS  Bracket, Speed Control Shaft Lever, Speed Control Hand Rod, Carburetor Throttle Shaft, Speed Control Rod, Speed Control Rod, Clutch Operating	410000- 410000- 410000-413398 410000-424024 410000-413398 410000-415708 410000-	250000- 250000-	
D 7656 R D 7657 R S 80 R S 118 R S 128 R	Cone with Rollers Governor Shaft Bearings, L. H. and R. H.  Balls and Retainer, Governor Shaft Bearings, L. H. and R. H.  CONTROLS  Bracket, Speed Control Shaft Lever, Speed Control Hand Rod, Carburetor Throttle Shaft, Speed Control Rod, Speed Control Rod, Clutch Operating Washer, Speed Control Shaft (Upper)	410000- 410000- 410000- 410000- 410000-424024 410000-415708 410000- 410000- 410000-	250000- 250000- 250000-	
D 7656 R D 7657 R 58 R 80 R 118 R 128 R 181 R 181 R 183 R 1244 R	Cone with Rollers Governor Shaft Bearings, L. H. and R. H.  Balls and Retainer, Governor Shaft Bearings, L. H. and R. H.  CONTROLS  Bracket, Speed Control Shaft Lever, Speed Control Hand Rod, Carburetor Throttle Shaft, Speed Control Rod, Speed Control Rod, Speed Control Rod, Clutch Operating Washer, Speed Control Shaft (Upper) Clamp, Speed Change Spring	410000- 41000- 41000-	250000- 250000- 250000-	
D 7656 R D 7657 R 58 R 118 R 118 R 1181 R 181 R 183 R 244 R 357 R	Cone with Rollers Governor Shaft Bearings, L. H. and R. H.  Balls and Retainer, Governor Shaft Bearings, L. H. and R. H.  CONTROLS  Bracket, Speed Control Shaft Lever, Speed Control Hand Rod, Carburetor Throttle Shaft, Speed Control Rod, Speed Control Rod, Speed Control Rod, Clutch Operating Washer, Speed Control Shaft (Upper) Clamp, Speed Change Spring Spring, Speed Change (Flat)	410000- 410000- 410000- 410000- 410000- 410000- 410000- 410000- 410000- 410000- 410000- 410000- 415708 410000- 415708 410000- 415708	250000- 250000- 250000-	
D 7656 R D 7657 R  58 R 80 R 1128 R 1128 R 1181 R 181 R 241 R 244 R 244 R 357 R 586 R	Cone with Rollers Governor Shaft Bearings, L. H. and R. H.  Balls and Retainer, Governor Shaft Bearings, L. H. and R. H.  CONTROLS  Bracket, Speed Control Shaft Lever, Speed Control Hand Rod, Carburetor Throttle Shaft, Speed Control Rod, Speed Control Rod, Clutch Operating Washer, Speed Control Shaft (Upper) Clamp, Speed Change Spring Spring, Speed Change (Flat) Washer, Speed Control Shaft (Lower)	410000- 410000- 410000- 410000- 410000- 410000- 410000- 410000- 410000- 410000- 410000- 415708 410000- 410000- 410000-	250000- 250000- 250000- 250000-	
D 7656 R D 7657 R 58 R 80 R 118 R 1181 R 181 R 181 R 241 R 244 R 3586 R 908 R	Cone with Rollers Governor Shaft Bearings, L. H. and R. H.  Balls and Retainer, Governor Shaft Bearings, L. H. and R. H.  CONTROLS  Bracket, Speed Control Shaft Lever, Speed Control Hand Rod, Carburetor Throttle Shaft, Speed Control Rod, Speed Control Rod, Clutch Operating Washer, Speed Control Shaft (Upper) Clamp, Speed Change Spring Spring, Speed Change (Flat) Washer, Speed Control Shaft (Lower) Rod, Clutch Operating	410000- 410000- 410000- 410000- 410000-424024 410000-415708 410000- 410000- 410000- 410000- 410000- 410000- 410000- 410000- 410000- 410000- 410000- 410000- 410000- 410000-	250000- 250000- 250000- 250000- 250000-	
D 7656 R D 7657 R  58 R 80 R 118 R 128 R 181 R 1241 R 244 R 357 R 5908 R 9042 R	Cone with Rollers Governor Shaft Bearings, L. H. and R. H.  Balls and Retainer, Governor Shaft Bearings, L. H. and R. H.  CONTROLS  Bracket, Speed Control Shaft Lever, Speed Control Hand Rod, Carburetor Throttle Shaft, Speed Control Rod, Speed Control Rod, Clutch Operating Washer, Speed Control Shaft (Upper) Clamp, Speed Change Spring. Spring, Speed Change (Flat) Washer, Speed Control Shaft (Lower) Rod, Clutch Operating Rod, Clutch Operating	410000- 410000-	250000- 250000- 250000- 250000- 250000- 250000-	
D 7656 R D 7657 R 58 R 118 R 128 R 181 R 183 R 244 R 244 R 357 R 586 R 9042 R 9042 R	Cone with Rollers Governor Shaft Bearings, L. H. and R. H.  Balls and Retainer, Governor Shaft Bearings, L. H. and R. H.  CONTROLS  Bracket, Speed Control Shaft Lever, Speed Control Hand Rod, Carburetor Throttle Shaft, Speed Control Rod, Speed Control Rod, Speed Control Rod, Clutch Operating Washer, Speed Control Shaft (Upper) Clamp, Speed Change Spring Spring, Speed Change (Flat) Washer, Speed Control Shaft (Lower) Rod, Clutch Operating Bracket, Clutch Lever Bracket, Speed Control Shaft	410000- 410000-	250000- 250000- 250000- 250000- 250000- 250000- 250000-	
D 7656 R D 7657 R 58 R 80 R 1128 R 1128 R 1128 R 181 R 183 R 241 R 241 R 357 R 586 R 908 R 908 R 942 R 944 R	Cone with Rollers Governor Shaft Bearings, L. H. and R. H.  Balls and Retainer, Governor Shaft Bearings, L. H. and R. H.  CONTROLS  Bracket, Speed Control Shaft Lever, Speed Control Hand Rod, Carburetor Throttle Shaft, Speed Control Rod, Speed Control Rod, Speed Control Rod, Clutch Operating Washer, Speed Control Shaft (Upper) Clamp, Speed Change Spring Spring, Speed Change (Flat) Washer, Speed Control Shaft (Lower) Rod, Clutch Operating Bracket, Clutch Lever Bracket, Speed Control Shaft	410000- 410000-	250000- 250000- 250000- 250000- 250000- 250000- 250000- 250000- 250000-	
D 7656 R D 7657 R 58 R 80 R 1128 R 1128 R 1128 R 1241 R 2441 R 2447 R 2457 R 945 R 945 R 9445 R 9445 R 9445 R	Cone with Rollers Governor Shaft Bearings, L. H. and R. H.  Balls and Retainer, Governor Shaft Bearings, L. H. and R. H.  CONTROLS  Bracket, Speed Control Shaft Lever, Speed Control Hand Rod, Carburetor Throttle Shaft, Speed Control Rod, Speed Control Rod, Clutch Operating Washer, Speed Control Shaft (Upper) Clamp, Speed Change Spring Spring, Speed Change (Flat) Washer, Speed Control Shaft (Lower) Rod, Clutch Operating Bracket, Clutch Lever Bracket, Speed Control Shaft Shaft, Speed Control Lever, Speed Control	410000- 410000- 410000- 410000- 410000-424024 410000-415708 410000- 410000- 410000- 410000- 410000- 410000- 410000- 410000- 410000- 410000- 410000-	250000- 250000- 250000- 250000- 250000- 250000- 250000- 250000- 250000- 250000-	
D 7656 R D 7657 R 58 R 80 R 118 R 128 R 181 R 241 R 241 R 244 R 357 R 908 R 942 R 944 R 945 R	Cone with Rollers Governor Shaft Bearings, L. H. and R. H.  Balls and Retainer, Governor Shaft Bearings, L. H. and R. H.  CONTROLS  Bracket, Speed Control Shaft Lever, Speed Control Hand Rod, Carburetor Throttle Shaft, Speed Control Rod, Speed Control Rod, Clutch Operating Washer, Speed Control Shaft (Upper) Clamp, Speed Change Spring Spring, Speed Change (Flat) Washer, Speed Control Shaft (Lower) Rod, Clutch Operating Bracket, Clutch Lever Bracket, Speed Control Shaft Shaft, Speed Control Lever, Speed Control, Hand Rod, Carburetor Throttle	410000- 410000- 410000- 410000- 410000-424024 410000-415708 410000- 410000- 410000- 410000- 410000-415708 410000-	250000- 250000- 250000- 250000- 250000- 250000- 250000- 250000- 250000- 250000- 250000- 250000-	
D 7656 R D 7657 R  58 R 80 R 118 R 128 R 181 R 183 R 244 R 244 R 357 R 9042 R 945 R 945 R 947 R 949 R	Cone with Rollers Governor Shaft Bearings, L. H. and R. H.  Balls and Retainer, Governor Shaft Bearings, L. H. and R. H.  CONTROLS  Bracket, Speed Control Shaft Lever, Speed Control Hand Rod, Carburetor Throttle Shaft, Speed Control Rod, Speed Control Rod, Clutch Operating Washer, Speed Control Shaft (Upper) Clamp, Speed Change (Flat) Washer, Speed Control Shaft (Lower) Rod, Clutch Operating Bracket, Clutch Lever Bracket, Speed Control Shaft Shaft, Speed Control Rod, Clutch Operating Bracket, Speed Control Shaft Shaft, Speed Control Lever, Speed Control Lever, Speed Control Rod, Carburetor Throttle Rod, Speed Control	410000- 41000- 4100- 4100-	250000- 250000- 250000- 250000- 250000- 250000- 250000- 250000- 250000- 250000- 250000- 250000- 250000- 250000- 250000-	
D 7656 R D 7657 R 58 R 118 R 118 R 1181 R 181 R 244 R 244 R 357 R 908 R 908 R 945 R 945 R 947 R 948 R 948 R	Cone with Rollers Governor Shaft Bearings, L. H. and R. H.  Balls and Retainer, Governor Shaft Bearings, L. H. and R. H.  CONTROLS  Bracket, Speed Control Shaft Lever, Speed Control Hand Rod, Carburetor Throttle Shaft, Speed Control Rod, Speed Control Rod, Clutch Operating Washer, Speed Control Shaft (Upper) Clamp, Speed Change (Flat) Washer, Speed Control Shaft (Lower) Rod, Clutch Operating Bracket, Clutch Lever Bracket, Speed Control Shaft Shaft, Speed Control Lever, Speed Control Rod, Speed Control Rod, Speed Control Rod, Speed Control End, Speed Control	410000- 41000- 41	250000- 250000- 250000- 250000- 250000- 250000- 250000- 250000- 250000- 250000- 250000- 250000- 250000- 250000- 250000-	
D 7656 R D 7657 R 58 R 80 R 1128 R 1128 R 1128 R 11241 R 183 R 184 P 184	Cone with Rollers Governor Shaft Bearings, L. H. and R. H.  Balls and Retainer, Governor Shaft Bearings, L. H. and R. H.  CONTROLS  Bracket, Speed Control Shaft Lever, Speed Control Hand Rod, Carburetor Throttle Shaft, Speed Control Rod, Speed Control Rod, Clutch Operating Washer, Speed Control Shaft (Upper) Clamp, Speed Change Spring Spring, Speed Change (Flat) Washer, Speed Control Shaft (Lower) Rod, Clutch Operating Bracket, Clutch Lever Bracket, Speed Control Shaft Shaft, Speed Control Lever, Speed Control Lever, Speed Control Lever, Speed Control Lever, Speed Control Rod, Carburetor Throttle Rod, Speed Control End, Speed Control End, Speed Control Spring, Speed Change (Flat)	410000- 410000- 410000- 410000- 410000-424024 410000-415708 410000- 41000- 410	250000- 250000- 250000- 250000- 250000- 250000- 250000- 250000- 250000- 250000- 250000- 250000- 250000- 250000- 250000- 250000-	
TD 7656 R TD 7657 R TD 7657 R TS 80 R TS 118 R TS 128 R TS 1241 R TS 241 R	Cone with Rollers Governor Shaft Bearings, L. H. and R. H.  Balls and Retainer, Governor Shaft Bearings, L. H. and R. H.  CONTROLS  Bracket, Speed Control Shaft Lever, Speed Control Hand Rod, Carburetor Throttle Shaft, Speed Control Rod, Speed Control Rod, Clutch Operating Washer, Speed Control Shaft (Upper) Clamp, Speed Change Spring Spring, Speed Change (Flat) Washer, Speed Control Shaft (Lower) Rod, Clutch Operating Bracket, Clutch Lever Bracket, Speed Control Shaft Shaft, Speed Control Lever, Speed Control Lever, Speed Control Lever, Speed Control Lever, Speed Control Rod, Carburetor Throttle Rod, Speed Control End, Speed Control End, Speed Control Spring, Speed Change (Flat)	410000- 410000- 410000- 410000- 410000-424024 410000-415708 410000- 41000- 410	250000- 250000- 250000- 250000- 250000- 250000- 250000- 250000- 250000- 250000- 250000- 250000- 250000- 250000- 250000- 250000-	
D 7656 R  D 7657 R  58 R 80 R 118 R 128 R 1181 R 1241 R 244 R 357 R 586 R 942 R 945 R 945 R 947 R 948 R 1034 R 1034 R 1034 R 1034 R	Cone with Rollers Governor Shaft Bearings, L. H. and R. H.  Balls and Retainer, Governor Shaft Bearings, L. H. and R. H.  CONTROLS  Bracket, Speed Control Shaft Lever, Speed Control Hand Rod, Carburetor Throttle Shaft, Speed Control Rod, Clutch Operating Washer, Speed Control Shaft (Upper) Clamp, Speed Change Spring. Spring, Speed Change (Flat) Washer, Speed Control Shaft (Lower) Rod, Clutch Operating Bracket, Clutch Lever Bracket, Speed Control Shaft Shaft, Speed Control Lever, Speed Control Rod, Carburetor Throttle Rod, Speed Control Rod, Carburetor Throttle Control	410000- 410000- 410000- 410000- 410000- 410000- 410000- 410000- 410000- 410000- 410000- 410000- 415708 410000- 415708- 415709-424024 415709-424024 424025-	250000- 25000- 2	
TO 7656 R TO 7657 R TO 7656 R TO 7657 R TO 7657 R TO 7656 R TO 7657 R TO 7657 R TO 7656 R TO 7657 R TO 765	Cone with Rollers Governor Shaft Bearings, L. H. and R. H.  Balls and Retainer, Governor Shaft Bearings, L. H. and R. H.  CONTROLS  Bracket, Speed Control Shaft Lever, Speed Control Hand Rod, Carburetor Throttle Shaft, Speed Control Rod, Speed Control Rod, Clutch Operating Washer, Speed Control Shaft (Upper) Clamp, Speed Change (Flat) Washer, Speed Control Shaft (Lower) Rod, Clutch Operating Bracket, Clutch Lever Bracket, Speed Control Shaft Shaft, Speed Control Lever, Speed Control Rod, Carburetor Throttle Rod, Speed Control	410000- 410000- 410000- 410000- 410000- 410000- 410000- 410000- 410000- 410000- 410000- 410000- 410000- 410000- 415708 410000- 415709- 415709-424024 424025-	250000- 25000- 250	
7656 R 7657 R 7657 R 7657 R 7658 R 76	Cone with Rollers Governor Shaft Bearings, L. H. and R. H.  Balls and Retainer, Governor Shaft Bearings, L. H. and R. H.  CONTROLS  Bracket, Speed Control Shaft Lever, Speed Control Hand Rod, Carburetor Throttle Shaft, Speed Control Rod, Speed Control Rod, Clutch Operating Washer, Speed Control Shaft (Upper) Clamp, Speed Change Spring Spring, Speed Change (Flat) Washer, Speed Control Shaft (Lower) Rod, Clutch Operating Bracket, Clutch Lever Bracket, Speed Control Shaft Shaft, Speed Control Lever, Speed Control Lever, Speed Control Lever, Speed Control Rod, Carburetor Throttle Rod, Speed Control Rod, Carburetor Throttle Control Rod, Carburetor Throttle	410000- 410000- 410000- 410000- 410000-424024 410000-415708 410000- 410000- 410000- 410000- 410000- 415708- 415709-424024 415709-424024 424025- 424025-	250000- 250000- 250000- 250000- 250000- 250000- 250000- 250000- 250000- 250000- 250000- 250000- 250000- 250000- 250000- 250000- 251485 251486-	
TO 7656 R TO 7657 R TO 7656 R TO 7657 R TO 7656 R TO 7657 R TO 765	Cone with Rollers Governor Shaft Bearings, L. H. and R. H.  Balls and Retainer, Governor Shaft Bearings, L. H. and R. H.  CONTROLS  Bracket, Speed Control Shaft Lever, Speed Control Hand Rod, Carburetor Throttle Shaft, Speed Control Rod, Speed Control Rod, Clutch Operating Washer, Speed Control Shaft (Upper) Clamp, Speed Change Spring Spring, Speed Change (Flat) Washer, Speed Control Shaft (Lower) Rod, Clutch Operating Bracket, Clutch Lever Bracket, Speed Control Shaft Shaft, Speed Control Lever, Speed Control Lever, Speed Control, Hand Rod, Carburetor Throttle Rod, Speed Control Rod, Speed Control Rod, Speed Control Rod, Speed Control Rod, Carburetor Throttle Control Rod, Carburetor Throttle Control Rod, Speed Control Rod, Carburetor Throttle Control Rod, Speed Control Rod, Speed Control	410000- 410000- 410000- 410000- 410000-424024 410000-415708 410000- 410000- 410000- 410000- 410000- 410000- 415708- 415709-424024 415709-424024 424025- 424025-	250000- 250000- 250000- 250000- 250000- 250000- 250000- 250000- 250000- 250000- 250000- 250000- 250000- 251485- 251486- 251486-	
7656 R 7657 R 7657 R 80 R 80 R 118 R 128 R 1181 R 1241 R 1241 R 1586 R 1942 R 1945 R 1948 R 1184 R 1184 R 1185 R 1188 R 1188 R 1189 R	Cone with Rollers Governor Shaft Bearings, L. H. and R. H.  Balls and Retainer, Governor Shaft Bearings, L. H. and R. H.  CONTROLS  Bracket, Speed Control Shaft Lever, Speed Control Hand Rod, Carburetor Throttle Shaft, Speed Control Rod, Clutch Operating Washer, Speed Control Shaft (Upper) Clamp, Speed Change Spring Spring, Speed Change (Flat) Washer, Speed Control Shaft (Lower) Rod, Clutch Operating Bracket, Clutch Lever Bracket, Speed Control Shaft Shaft, Speed Control Lever, Speed Control Lever, Speed Control Lever, Speed Control Lever, Speed Control Rod, Carburetor Throttle Rod, Speed Control	410000- 410000- 410000- 410000- 410000- 410000- 410000- 410000- 410000- 410000- 410000- 410000- 415708 410000- 415708 410000- 415709- 424024 415709-424024 424025- 424025-	250000- 250000- 250000- 250000- 250000- 250000- 250000- 250000- 250000- 250000- 250000- 250000- 250000- 251486- 251486- 251486- 250000-	
TD 7656 R  TD 7657 R  58 R 80 R 118 R 128 R 181 R 2441 R 2444 R 357 R 9082 R 945 R 945 R 945 R 1034 R 1034 R 1037 R 1184 R 1185 R 1185 R 1189 R 1189 R	Cone with Rollers Governor Shaft Bearings, L. H. and R. H.  Balls and Retainer, Governor Shaft Bearings, L. H. and R. H.  CONTROLS  Bracket, Speed Control Shaft Lever, Speed Control Hand Rod, Carburetor Throttle Shaft, Speed Control Rod, Speed Control Rod, Clutch Operating Washer, Speed Control Shaft (Upper) Clamp, Speed Change (Flat) Washer, Speed Control Shaft (Lower) Rod, Clutch Operating Bracket, Clutch Lever Bracket, Speed Control Shaft Shaft, Speed Control Rod, Carburetor Throttle Rod, Speed Control End, Speed Control End, Speed Control Rod, Carburetor Throttle Control Rod, Carburetor Throttle Control Rod, Speed Control Rod, Speed Control Rod, Speed Control Rod, Speed Control Rod, Carburetor Throttle Control Rod, Speed	410000- 410000- 410000- 410000- 410000- 410000- 410000- 410000- 410000- 410000- 410000- 410000- 415708 410000- 415708- 415709-424024 424025- 424025- 424169-	250000- 250000- 250000- 250000- 250000- 250000- 250000- 250000- 250000- 250000- 250000- 250000- 250000- 251485- 251486- 251486-	
TD 7656 R  TD 7657 R  58 R  80 R  118 R  128 R  181 R  241 R  244 R  357 R  948 R  944 R  945 R  1034 R  1034 R  1184 R  1184 R  1185 R  1184 R  1185 R  1185 R  1187 R  1187 R	Cone with Rollers Governor Shaft Bearings, L. H. and R. H.  Balls and Retainer, Governor Shaft Bearings, L. H. and R. H.  CONTROLS  Bracket, Speed Control Shaft Lever, Speed Control Hand Rod, Carburetor Throttle Shaft, Speed Control Rod, Speed Control Rod, Clutch Operating Washer, Speed Control Shaft (Upper) Clamp, Speed Change Spring Spring, Speed Change (Flat) Washer, Speed Control Shaft (Lower) Rod, Clutch Operating Bracket, Clutch Lever Bracket, Speed Control Shaft Shaft, Speed Control Lever, Speed Control Lever, Speed Control Lever, Speed Control Lever, Speed Control Rod, Carburetor Throttle Rod, Speed Control Rod, Carburetor Throttle Control Rod, Carburetor Throttle Rod, Speed Control Bushing, Clutch Lever Pivot Clamp, Speed Change Spring Lever, Clutch Operating, with Pivot Bushing	410000- 410000- 410000- 410000- 410000- 410000- 410000- 410000- 410000- 410000- 410000- 410000- 415708 410000- 415708- 415709-424024 424025- 424025- 424169-	250000- 250000- 250000- 250000- 250000- 250000- 250000- 250000- 250000- 250000- 250000- 250000- 250000- 251486- 251486- 251486- 250000-	
TO 7656 R  TO 7657 R  S8 R  80 R  118 R  128 R  1181 R  241 R  241 R  244 R  945 R  948 R  948 R  948 R  1037 R  1185 R  1185 R  1185 R  1185 R  1187 R  1187 R  1187 R  1187 R  1187 R	Cone with Rollers Governor Shaft Bearings, L. H. and R. H.  Balls and Retainer, Governor Shaft Bearings, L. H. and R. H.  CONTROLS  Bracket, Speed Control Shaft Lever, Speed Control Hand Rod, Carburetor Throttle Shaft, Speed Control Rod, Speed Control Rod, Clutch Operating Washer, Speed Control Shaft (Upper) Clamp, Speed Change Spring Spring, Speed Change (Flat) Washer, Speed Control Shaft (Lower) Rod, Clutch Operating Bracket, Clutch Lever Bracket, Speed Control Shaft Shaft, Speed Control Lever, Speed Control Lever, Speed Control Lever, Speed Control Lever, Speed Control Rod, Carburetor Throttle Rod, Speed Control Rod, Speed Rod	410000- 410000- 410000- 410000- 410000- 410000- 410000- 410000- 410000- 410000- 410000- 410000- 415708 410000- 415708 410000- 415709- 424024 424025- 424169-	250000- 250000- 250000- 250000- 250000- 250000- 250000- 250000- 250000- 250000- 250000- 250000- 251486- 251486- 251486- 250000- 250000- 250000-	
7656 R 7657 R 7657 R 80 R 80 R 118 R 128 R 118 R 1241 R 181 R 1945 R 1945 R 1945 R 1945 R 1945 R 1948 R 1184 R 1185 R 1184 R 1185 R 1184 R 1185 R 118	Cone with Rollers Governor Shaft Bearings, L. H. and R. H.  Balls and Retainer, Governor Shaft Bearings, L. H. and R. H.  CONTROLS  Bracket, Speed Control Shaft Lever, Speed Control Hand Rod, Carburetor Throttle Shaft, Speed Control Rod, Speed Control Rod, Clutch Operating Washer, Speed Control Shaft (Upper) Clamp, Speed Change Spring Spring, Speed Change (Flat) Washer, Speed Control Shaft (Lower) Rod, Clutch Operating Bracket, Clutch Lever Bracket, Speed Control Shaft Shaft, Speed Control Lever, Speed Control, Hand Rod, Carburetor Throttle Rod, Speed Control End, Speed Control Rod, Carburetor Throttle Rod, Speed Control Rod, Speed Control Rod, Carburetor Throttle Control Rod, Carburetor Throttle Control Rod, Speed Control Bushing, Clutch Lever Pivot Clamp, Speed Change Spring Lever, Clutch Operating, with Pivot Bushing Lever, Clutch Operating, with Pivot Bushing	410000- 410000- 410000- 410000- 410000- 410000- 410000- 410000- 410000- 410000- 410000- 415708 410000- 415709- 424024 424025- 424025- 424169- 410000-	250000- 250000- 250000- 250000- 250000- 250000- 250000- 250000- 250000- 250000- 250000- 251485- 251486- 251486- 251486- 250000- 250000- 250000- 250000-	
TD 7656 R TD 7657 R 58 R 80 R 118 R 128 R 181 R 183 R 244 R 183 R 244 R 1945 R 1945 R 1947 R 1948 R 1034 R 1034 R 1034 R 1184 R 1185 R 1188 R 1189 R	Cone with Rollers Governor Shaft Bearings, L. H. and R. H.  Balls and Retainer, Governor Shaft Bearings, L. H. and R. H.  CONTROLS  Bracket, Speed Control Shaft Lever, Speed Control Hand Rod, Carburetor Throttle Shaft, Speed Control Rod, Clutch Operating Washer, Speed Control Shaft (Upper) Clamp, Speed Change Spring. Spring, Speed Change (Flat) Washer, Speed Control Shaft (Lower) Rod, Clutch Operating Bracket, Clutch Lever Bracket, Speed Control Shaft Shaft, Speed Control Lever, Speed Control Lever, Speed Control Lever, Speed Control Lever, Speed Control Rod, Carburetor Throttle Rod, Speed Control Rod, Speed Contr	410000- 410000- 410000- 410000- 410000- 410000- 410000- 410000- 410000- 410000- 410000- 415708 410000- 415709- 424024 424025- 424025- 424169- 410000-	250000- 250000- 250000- 250000- 250000- 250000- 250000- 250000- 250000- 250000- 250000- 251485- 251486- 251486- 251486- 250000- 250000- 250000- 250000-	
TD 7656 R  TD 7657 R  58 R  80 R  118 R  128 R  181 R  244 R  357 R  945 R  945 R  945 R  945 R  1034 R  1184 R  1185 R  1184 R  1185 R  1184 R  1185 R  1185 R  1187 R  1189 R  1189 R  1189 R	Cone with Rollers Governor Shaft Bearings, L. H. and R. H.  Balls and Retainer, Governor Shaft Bearings, L. H. and R. H.  CONTROLS  Bracket, Speed Control Shaft Lever, Speed Control Hand Rod, Carburetor Throttle Shaft, Speed Control Rod, Speed Control Rod, Clutch Operating Washer, Speed Control Shaft (Upper) Clamp, Speed Change Spring Spring, Speed Change (Flat) Washer, Speed Control Shaft (Lower) Rod, Clutch Operating Bracket, Clutch Lever Bracket, Speed Control Shaft Shaft, Speed Control Lever, Speed Control, Hand Rod, Carburetor Throttle Rod, Speed Control End, Speed Control Rod, Carburetor Throttle Rod, Speed Control Rod, Speed Control Rod, Carburetor Throttle Control Rod, Carburetor Throttle Control Rod, Speed Control Bushing, Clutch Lever Pivot Clamp, Speed Change Spring Lever, Clutch Operating, with Pivot Bushing Lever, Clutch Operating, with Pivot Bushing	410000- 410000- 410000- 410000- 410000- 410000- 410000- 410000- 410000- 410000- 410000- 410000- 415708 410000- 415709- 424024 424025- 424025- 424025- 410000- 410000- 424025-	250000- 250000- 250000- 250000- 250000- 250000- 250000- 250000- 250000- 250000- 250000- 250000- 251485- 251486- 251486- 250000- 250000- 250000-	

Part	NAME AND DESCRIPTION	Serial N	Tumber	Plat
Number	NAME AND DESCRIPTION	A, AN, AW	AR, AO	No.
D 901 D	CONTROLS—Continued	413399-		5
B 391 R B 1447 R	Shaft, Speed Control	477000-		5 5
C 1438 R	Spring, Speed Control Shaft	410000-	250000-	5
D 157 R	End, Throttle Rod	410000-477009	250000-256780	5
D 157 R	End Speed Control Rod	410000-		5
D 393 R	Yoke, Clutch Operating Rod. Pin, Clutch Operating Rod Yoke	410000-	250000-	5
D 1994 R	Pin, Clutch Operating Rod Yoke	410000-	250000-	5
D 1994 R	Pin, Clutch Operating Hand Lever to Rod		250000-	5
D 2031 R	Bolt, Clutch Operating Hand Lever Pivot  End, Throttle Rod	$egin{array}{c} 410000-\ 477010- \end{array}$	$250000 - \\ 256781 -$	5 5
D 2887 R   E 2057 R	Washer on Speed Control Rod	410000-	250000-	5
E 2057 R	Washer on Throttle Rod	410000-	250000-	5
K 3151 R	Washer, Speed Control Rod		250000-	5
	CRANKCASE BREATHER			
AA 359 R	Breather Stack Complete	410000-		4
AA 360 R	Breather Body Assembly Breather Cover, A900 R, and Stack	410000-	050000	4
AA 551 R	Breather Cover, A900 K, and Stack	410000	250000-	4
D 1950 R	Spring, Clamp Gasket, Filter Core	$410000-\ 410000-$	250000-	4
D 1951 R D 1952 R	Core, Breather Filter	410000-	250000- 250000-	4
D 1957 R	Gasket, Stack.	410000-		4
D 2119 R	Clip, Breather Body	410000-449118		4
D 2120 R	Clamp, Breather Cover	410000-		1 .
D 2765 R	Clip, Breather Body	449119		
K 3151 R	Washer, Breather Cover Clamp	410000-		4
	CRANKCASE VENTILATOR	410000 404004		
A 534 R	Pipe, Ventilator Packing, Ventilator Pipe (2 used)	410000-424024	250000-	4
A 535 R	Packing, Ventilator Pipe (2 used)	410000-	250000- 250000-251485	
A 904 R A 1187 R	Pipe, Ventilator	121025-176999	250000-251465	
A 1190 R	Pipe, Ventilator	121020 110000	251486-	4
A 2166 R	Pine Ventilator	477000-		4
C 1705 R	Packing Nut, Ventilator Pipe (2 used)	410000-	250000-	4
	LUBRICATING SYSTEM—OIL PUMP	410000 494094	950000 951495	١,
A 25 R	Body, Oil Pump	$oxed{410000-424024} \ 410000-424024$		
A 27 R A 46 R	Elbow, Oil Pump Strainer	410000-424024		
A 140 R	Valve, Oil Relief	410000-424024		
A 156 R	Gear, Oil Pump Idler and Shaft	410000-424024		
A 177 R	Nut. Oil Relief Valve	410000-424024		
A 354 R	Spring Oil Pump Relief Valve, Pressure Regulating (Coil)		250000-251485	
A 388 R	Pipe, Oil Pump Strainer			
A 408 R	Gasket, Oil Pump Cover	410000-424024	250000-251485	6
A 422 R	Gasket, Oil Pump Body	410000-424024		5
A 495 R	Gear, Oil Pump Drive	410000-424024		
A 496 R	Gear, Oil Pump Drive, and Shaft	410000-424024		
A 1144 R	Shaft, Oil Pump Drive (14-5/16" Long)	425025-442150		)
A 1596 R	Gear, Oil Pump Drive, TopBearing, Oil Pump Drive Gear	442151-   442151-	253521- 253521-	
A 1597 R A 1598 R	Gasket, Oil Pump Drive Gear Bearing.	442151-	253521-	
A 1599 R	Shaft, Oil Pump Drive (13-31/32" Long)	442151-	253521-	
A 2415 R	Body, Oil Pump	488000-		
AA 2258 R	Strainer Screen Complete, Oil Pump	488000-		
AB 284 R	Strainer Screen Complete, Oil Pump	424025-487999		
AC 445 R	Strainer Complete, Oil Pump	410000-424024		5
B 241 R	Body, Oil Pump	424025-487999		
B 243 R	Gear, Oil Pump Drive, Bottom	424025-	251486-	
B 244 R	Shaft, Oil Pump Idler Gear	$ullet 424025- \ 424025- \ ullet$	251486- 251486-	5
B 245 R B 246 R	Gear, Oil Pump Idler Gasket, Oil Pump Cover	424025- 424025-	251486-	
B 246 R B 247 R	Cover, Oil Pump		251486-	
B 250 R	Coupling, Oil Pump Drive Shaft	424025-	251486-	
B 251 R	Gasket, Oil Pump Body to Case	424025-	251486-	
B 252 R	Gear, Oil Pump Drive, Top	424025-442150	251486-253520	
B 253 R	Bearing, Oil Pump Top Drive Gear	424025-442150	251486-253520	)
C , 1490 R	Gasket, Oil Pump Strainer Body	410000-424024		
D 403 R	Key, Oil Pump Drive Gear	410000-424024		
D 453 R	Washer, Oil Pump Relief Valve	410000-424024	250000-25148	7

Part		Serial N	Vumber	Plate
Number	NAME AND DESCRIPTION	A, AN, AW	AR, AO	No.
D 465 R E 2207 R K 2525 R	LUBRICATING SYSTEM—OIL PUMP—Continued Gasket, Oil Pump Relief Valve Cap (Copper) Woodruff Key, Oil Pump Drive Shaft Pipe Plug in Oil Pump Body (2 used)	410000-424024 424025- 488000-	250000-251485 251486-	5 5 5
A 174 R A 179 R A 354 R A 515 R A 516 R A 519 R A 521 R A 522 R A 522 R A 1044 R A 1149 R A 1150 R A 1151 R A 1152 R A 1156 R	OIL FILTER AND INDICATOR  Ball in Filter By-Pass. Cap, Oil Filter Relief Valve. Spring, Filter Head Pressure Regulating Valve (Coil) Body, Oil Filter Gasket, Oil Filter Head Stud, Oil Filter Bottom (Rubber) Nut, Oil Filter Bottom. Gasket, Oil Filter Bottom Nut (Copper) Bottom, Oil Filter Bottom Head, Oil Filter Bottom Head, Oil Filter Head to Filter Body Cover, Oil Filter Head Gasket, Oil Filter Head Gasket, Oil Filter Head Gasket, Oil Filter Head Gosket, Oil Filter Head Cover Oil Pressure Regulating Valve, Leaf Spring Bushing Filter Head Cover Oil Pressure Regulating	$\begin{array}{c} 410000-424024\\ 410000-416504\\ 424025-426561\\ 410000-424024\\ 410000-424024\\ 410000-\\ 410000-\\ 410000-\\ 410000-\\ 410000-\\ 410000-\\ 410000-\\ 410200-\\ 41025-426561\\ 424025-\\ 424025$	250000-251485 251486-251820 250000-251485 250000-251485 250000- 250000- 250000- 250000- 250000- 250000- 250000-257999 250000-251485 251486-251820 251486- 251486- 251486- 251486- 251486- 251486-	6 6 6 6 6 6 6 6 6 6 6 6 6 6 6 6 6 6 6
A 1279 R A 1280 R *A 2440 R *A 2441 R *A 2530 R AA 283 R AA 357 R AA 670 R AA 824 R	Bushing, Filter Head Cover, Oil Pressure Regulating Valve Head, Oil Filter Spring, Oil Pressure Regulating Valve (Coil) Nut, Oil Filter Bottom Spring, Oil Filter Bottom Snap Ring, Oil Filter End Plate Retaining Spacer, Oil Filter Bottom Plate Piston and Rod, Oil Indicator Filter, Oil (Metal) Head, A1044 R, Oil Filter, with Cap and Gasket Spring, Leaf with Centering Button, Oil Pressure Regulating Valve	426562- 426562- 426562- 488000- 488000- 488000- 490339- 410000-424024 410000-416504 424025-	251821- 251821- 251821- 258000- 258000- 258000- 258123- 250000-251485- 251486-	
AA 861 R AA 934 R	Cover, A1277 R, Oil Filter Head, with Bushing and Relief Spring (Substitute for AA934 R) Cover, A1277 R, with Bushing, Oil Filter Head (Sub-	426562-	251821-	6
*AA 2092 R *AA 2095 R *AA 2096 R AA 2454 R	stitute AA861 R) Filter, Oil (Replacement) Plate, Oil Filter End Outlet, Oil Filter Filter, Oil (Replacement) NOTE: This assembly consists of all parts necessary to replace metal filter AA357 R with replacement filter AA2092 R.	488000- 488000- 488000- 410000-487999	258000— 258000— 258000— 258000— 250000—257999	6 6 6
AB 292 R AB 326 R	Gauge, Oil Pressure	424025-476999	251486-	6
AB 1549 R B 430 R B 439 R D 380 R D 465 R D 793 R D 2001 R D 2425 R D 2427 R D 2428 R K 2573 R	Pass Gauge, Oil Pressure. Button, Oil Filter By-Pass Valve Leaf Spring Spring, Oil Filter By-Pass Valve (Coil) Spring, Oil Indicator. Gasket, Oil Filter By-Pass Valve Cap Body, Crank Case Oil Level Cock Plug, Crank Case, Oil Level Cock Spring, Filter Head By-Pass Valve (Coil) Pilot, Oil Relief Coil Spring Screw, Pressure Regulating Cap, Oil Filter By-Pass Valve. Washer, Oil Filter Bottom Nut.	$\begin{array}{c} 424025 - \\ 477000 - \\ 424025 - \\ 424025 - \\ 410000 - 424024 \\ 410000 - \\ 410000 - \\ 410000 - \\ 424024 - \\ 424024 - \\ 424025 - \\ 416505 - 424024 \\ 410000 - \end{array}$	251486- 251486- 251486- 250000-251485 250000- 250000- 250000- 250000- 251486- 251486- 250000-251485 250000-	6 6 6 6 6

<sup>\*</sup>Also repairs for tractors Serial Numbers 410000-487999 and 250000-257999 equipped with AA2454 R.

Part	NAME AND DESCRIPTION	Serial N	Number	Plate
Number	NAME AND DESCRIPTION	A, AN, AW	AR, AO	No.
	OIL PIPES AND FITTINGS			
A 259 R	Bushing, Reducer, Indicator Oil Pipe to Governor	410000-424024	250000-251485	6
A 374 R	Nut, Solder Bushing, Governor and Gauge Oil Pipe	424025-	251486-	6
A 374 R	Nut, Solder Bushing, Discharge Oil Pipe	410000-424024	250000-251485	6
A 465 R	Body, Solder Bushing, Oil Pump Discharge Pipe to	410000-424024	250000-251485	
A 465 R	Filter HeadBody, Solder Bushing, Oil Pump Discharge Pipe to	410000-424024	250000-251465	6
11 100 10	Case	410000-411365		6
A 465 R	Body, Solder Bushing, Oil Gauge Pipe to Filter Head.	424025 -	251486-	6
A 465 R	Body, Solder Bushing, Oil Pump Discharge Pipe to	440000 404004	050000 051105	
A 782 R	Filter HeadBody, Solder Bushing, Oil Pump Discharge Pipe to	410000-424024	250000-251485	6
A 782 R	Case	411366-424024	250000-251485	6
A 1252 R	Body, Solder Bushing, Oil Gauge Pipe to Governor	111000 121021	200000 201100	
	Case	424025-	251486-	6
A 2330 R	Oil Pipe in Cylinder, Tappet Lever	488000-		6
A 2354 R	Washer, Oil Outlet (on Cylinder Head Stud)	488000-		6
A 2355 R A 2356 R	Gasket, Oil Outlet WasherBushing on Tappet Lever Oil Pipe in Cylinder	488000- 488000-		6 3
*A 2498 R	Pipe, Oil Pressure Gauge	489984-		6
*A 2499 R	Sleeve on Oil Pressure Gauge Pipe	489984-		46
*A 2500 R	Nut on Oil Pressure Gauge Pipe	489984-		46
*A 2501 R	Elbow, Oil Pressure Gauge to Oil Pressure Gauge Pipe	489984-		6
*A 2502 R AA 280 R	Connector, Governor Case to Oil Pressure Gauge Pipe Pipe, Main Bearing Oil, R. H	489984 410000-	250000-	46
AA 281 R	Pipe, Main Bearing Oil, L. H	410000-	250000-	6
AA 282 R	Pipe, Indicator Oil	410000-424024	250000-251485	6
AA 456 R	Pipe, Pump Discharge Oil	411366-424024	250000-251485	6
AA 475 R	Pipe, Pump Discharge Oil	410000-411365		6
AA 802 R AA 819 R	Pipe, Pump Discharge Oil	424025- 424025-	251486- 251486-	6
AA 2259 R	Pipe, Tappet Lever, Pump to Cylinder	488000-	201400-	6
AA 2260 R	Pipe, Tappet Lever Oiler	488000-		ĕ
AA 2310 R	Pipe, Oil Pressure Gauge with Fittings (Substitute)			
	for AA1818 R)	477000-	489983-	6
B 258 R B 259 R	Nut, Solder Bushing $(1/2'')$ Oil Pump Discharge Pipe Gland, Solder Bushing $(1/2'')$ Oil Pump Discharge	424025-	251486-	6
D 209 K	Pipe	424025-	251486-	6
B 1479 R	Elbow, Oil Pressure Gauge	477000-489983		6
D 392 R	Body, Solder Bushing, Oil Indicator Pipe to Filter	440000 404004	050000 051105	
T) 900 T)	Head	410000-424024	250000-251485	6
D 392 R	Body, Solder Bushing, R. H. Main Bearing Oil Pipe to Filter Head	410000-	250000-	6
D 392 R	Body, Solder Bushing, R. H. Main Bearing Oil Pipe	110000	200000	"
	to R. H. Main Bearing Housing	410000-	250000-	6
D 392 R	Body, Solder Bushing, L. H. Main Bearing Oil Pipe to	410000	070000	_
D 392 R	Filter HeadBody, Solder Bushing, L. H. Main Bearing Oil Pipe	410000-	250000-	6
D 392 R	to L. H. Main Bearing Housing	410000-	250000-	6
D 392 R	Body, Solder Bushing, Governor Case to Pipe, Indi-			ľ
	cator Oil (on Outside of Governor Case)	477000-489983		6
D 458 R	Nut, Packing, Oil Pump Discharge Oil Pipe	411366-424024	250000-251485	
D 1935 R D 1935 R	Gland, Solder Bushing, Oil Pump Discharge Oil Pipe Gland, Solder Bushing, Governor and Oil Gauge Oil	410000-424024	250000-251485	6
L TOOUR	Pipe	424025-	251486-	6
D 2081 R	Packing Washer, Oil Pump Discharge Pipe (3 used)	411366-424024	250000-251485	
D 2440 R	Body, Solder Bushing, Oil Pump Discharge Pipe to			_
D 0440 D	Filter HeadBody, Solder Bushing, Oil Pump Discharge Pipe to	424025-	251486-	6
D 2440 R	Pump Discharge Pipe to	424025-	251486-	6
E 1994 R	Bushing, Tappet Lever Oil Pipe to Pump	488000-	201400-	6
E 1994 R	Bushing, Tappet Lever Oil Pipe to Oil Outlet Washer.	488000-		6
E 2149 R	Nut, Solder Bushing, Main Bearing Oil Pipe	410000-	250000-	6
E 2149 R	Nut. Solder Bushing, Indicator Oil Pipe	410000-424024		
E 2149 R	Nut, Solder Bushing, Oil Pressure Gauge Oil Pipe	477000-489983		6
E 2150 R E 2150 R	Gland, Solder Bushing, Main Bearing Oil Pipe Gland, Solder Bushing, Indicator Oil Pipe	410000- 410000-424024	250000-   250000-251485	6
E 2150 R	Gland, Solder Bushing, Oil Pressure Gauge Oil Pipe	477000-424024		6
E 2157 R	Nut, Solder Bushing, in Tappet Lever Oil Pipe, Pump to			
	Cylinder	488000-		6
E 2158 R	Gland, Solder Bushing, in Tappet Lever Oil Pipe,	400000		_
	Pump to Cylinder	488000-	 	6

<sup>\*</sup>Also repairs for Model "A" Tractors Serial No. 477000-489983 inclusive on which the oil pressure gauge pipe has been replaced by an AA2310 R Assembly.

Part			Number
Number		A, AN, AW	AR, AO
	FUEL SYSTEM		
307 R	Tee, Fuel Pipe	410000-410858	 
442 R	Cushion, Fuel Tank Front Support		
443 R	Cushion, Fuel Tank Rear Support		
460 R	Flange, Gasoline Outlet		
1013 R	Cushion, Fuel Tank Front Support	477000-487999	
1014 R	Cushion, Fuel Tank Rear Support		250000-
2404 R	Filler Neck, Gasoline	488000-	
2406 R	Cushion, Fuel Tank Front Support	488000-	· · · · · · · · · · · · · · · · · · ·
2491 R	Flange, Fuel Outlet	488000-	
A 204 R A 266 R	Valve, Gasoline Shut-Off Needle		
A 267 R	Pipe, Fuel	410000-410000	
A 270 R	Strap, Fuel Tank	410000-41000	
A 271 R	Support, Fuel Tank Front, with Cushion		200000
A 272 R	Support, Fuel Tank Rear, with Cushion		
A 335 R	Clamp, Fuel Filter Bowl		
A 376 R	Tank, Fuel		
A 454 R	Gasoline Strainer Complete	410859-	250000-
A 499 R	Filter, Fuel	410000-	250000-
A 517 R	Bail, Fuel Filter Bowl	413855 -	250000-
A 518 R	Nut with Washer, Fuel Filter Adjusting	413855-	250000-
A 519 R	Screen, Fuel Filter	410000-	250000-
A 577 R	Tank, Fuel		
A 599 R	Tank, Fuel		250000-
A 603 R	Support, Fuel Tank Front, with Cushion		250000-
A 604 R	Support, Fuel Tank Rear, with Cushion		250000-
A 623 R	Pipe, Gasoline		250000-
A 624 R A 1769 R	Pipe, Fuel	477000-487999	250000-
A 1815 R	Tank, Fuel		
A 1816 R	Support, Fuel Tank Rear, with Cushion		
A 1885 R	Pipe, Gasoline	477000-481333	
A 1887 R	Pipe, Gasoline		
A 1888 R	Pipe, Fuel	410859-476999	
A 2064 R	Bowl and Gasket, Fuel Filter (Glass)	410000-	250000-
A 2250 R	Tank, Fuel	488000-	
A 2253 R	Tank, Gasoline	488000-	
A 2254 R	Support, Fuel Tank Front, with Cushion	488000-	
A 2255 R	Support, Fuel Tank Rear, with Cushion	488000-	
A 2349 R	Pipe, Fuel	477000-	050000
B 609 R			250000-
B 1545 R	Three-Way Cock	477000-	050000
C 1079 R C 1080 R	Body, Fuel Filter, with Valve	410000- 413855-	250000- 250000-
D 680 R	Valve, Fuel FilterThree-Way Cock		250000-
D 709 R	Cap, Filler	410000-	250000-
1451 R	Cushion, Fuel Tank Rear Support	477000-	
1535 R	Indexing Stop, Three-Way Cock	477000-	
1539 R	Filler Neck, Fuel	477000-	
1540 R	Filler Neck, Gasoline		
1778 R	Gasket, Fuel Filter, Cork	410000-	250000-
1827 R	Washer on Gasoline Tank to Hood Side Bolt	488000-	
2378 R	Body, Fuel Filter	413855-	250000-
82 R	Flange, Fuel Outlet	477000-487999	
392 R	Body, Solder Bushing, Fuel Pipe	410000-	250000-
2122 R	Packing Washer, Three-Way Cock	410859-	250000-
2149 R	Nut, Solder Bushing, on Gasoline Pipe (Used only with	410000 ATCOO	250000
2149 R	Copper Pipe)	410000-476999	250000-
4145 R	Copper Pipe)	410000-476999	250000-
2150 R	Copper Pipe)Gland, Solder Bushing, on Fuel Pipe (Used only with	**************	20000
2100 10	Copper Pipe)	410000-476999	250000-
2150 R	Gland, Solder Bushing, on Gasoline Pipe (Used only)	210000 -110000	100000
	with Copper Pipe)	410000-476999	250000-
577 R	Flange, Gasoline Outlet	488000-	
<b></b>	3,		
	1		I.

Part	NAME AND DESCRIPTION	Serial 1	Number
Number	MALE AND DESCRIPTION	A, AN, AW	AR, AO
	HOOD AND CRITIES		
A 230 R	HOOD AND GRILLES Bracket, Hood Clip, R. H	410000 470000	250000
532 R	Brooket, Hood Clip, I. H	410000-476999	
	Bracket, Hood Clip, L. H.	410000-476999	
	Plate, Center Grille	477000-	
2181 R	Cushion, Hood	477000-	
AA 363 R	Hood, Complete	410000-413878	
A 526 R	Hood, Complete Hood, Complete (AR only)	413879 - 476999	
AA 601 R	Hood, Complete (AR only)		250000-
AA 886 R	Hood, Complete with Shields (AO only)	<b></b>	250000-
AA 1781 R	Hood, Complete	477000-487999	
AA 1782 R	End Cap with Shutter Control Handle	477000-	 
A 1787 R	Medallion	477000_	
A 2238 R	Grille, Radiator, R. H.	477000-	
A 2239 R	Grille, Radiator, L. H.	477000-	
A 2257 R	Hood, Complete	488000-	
1441 R	Clip, Hood	477000-	
1544 R	Cushion, Medallion	477000	
1573 R	Clip, Hood	477000-	050000
3151 R	Washer on Hood and Grille to Radiator Side Bolts	410000-476999	
3151 R	Washer on Modellian to Pale to Radiator Side Boits	477000-	
7 2121 W	Washer on Medallion to Pedestal Screw	489971-	
	20017112 CTC		
4450 5	COOLING SYSTEM		
1452 R	Pipe Plug, Upper Water Pipe (AA525 R and AA565 R)	414809-	250000-
51 R	Tank, Radiator Bottom	410000-476999	250000-
52 R	Side, Radiator	410000-476999	250000-
55 R	Inlet, Radiator Water	410000-476999	 
119 R	Stud, Radiator Side to Radiator Top Tank (2 used)	477000-	1
192 R	Strap, Radiator	410000_	250000-
384 R	Pipe, Radiator Bottom Outlet	410000-476999	
384 R	Pipe, Cylinder Head Inlet	410000-487999	
391 R	Pipe, Lower Water	410000-476999	
432 R	Gasket, Radiator Core, Top and Bottom	410000-476999	250000-
433 R	Gasket, Cylinder Water Pipe Outlet	410000-487999	250000-
434 R	Gasket, Radiator Water Inlet	410000-476999	
445 R	Hose, Lower Water Pipe	410000-470333	
446 R	Hose, Upper Water Pipe	410000-	950000
448 R	Clamp, Lower Water Pipe Hose	410000-	250000-
448 R	Clamp Unper Water Pipe Hose	410000-	250000-
531 R	Clamp, Upper Water Pipe Hose Tank, Radiator Top	410000-	250000-
931 R	Talet Dedictor Weben	410000-476999	250000-
	Inlet, Radiator Water		250000-
	Hose, Lower Water Pipe.	• • • • • • • • • • • • • • •	250000-
933 R	Pipe, Radiator Bottom Outlet		250000-
933 R	Pipe, Cylinder Head Inlet		250000-
1247 R	Bracket, Heat Indicator	424851-476999	251668-
1248 R	Bushing, Heat Indicator Tube	410000-	250000-
1284 R	Bracket, Heat Indicator	410000-424850	250000-251667
1712 R	Clamp, Heat Indicator	477000-	
2101 R	Tank, Radiator Bottom	477000-487999	
2102 R	Side, Radiator	477000-487999	
2152 R	Pipe, Radiator Water Inlet	477000-487999	
2153 R	Gasket, Radiator Core, Top and Bottom	477000-	
2155 R	Pipe, Lower Water	477000-487000	
2156 R	Drain Tube, Radiator Vent	477000-481333	
2199 R	Screen, Front End Lower Trash	479844-487999	
2272 R	Retainer, Front End Screen		
2327 R	Pine Cylinder Heed Inlet	479845-	
	Pipe, Cylinder Head Inlet	488000-	
. 2328 R	Gasket, Cylinder Head Inlet Pipe	488000-	
2368 R	Tank, Radiator Bottom	488000-	
2369 R	Side, Radiator	488000-	
2370 R	Elbow, Radiator Water Inlet	488000	
2371 R	Gasket, Radiator Water Inlet Elbow	488000-	
2372 R	Vent Tube, Radiator	488000-	
. 2376 R	Gasket, Cylinder Water Outlet Pipe-	488000 -	
2377 R	Pipe, Lower Water	488000-	
2378 R	Screen, Front End Lower Trash	488000-	
A 253 R	Pipe, A53 R, Upper Water, and Fan Support	410000-410189	
A 396 R	Core. Radiator	410000-476999	250000-
A 435 R	Core, Radiator	410190-414808	250000-
A 525 R	Pipe, A845 R, Upper Water, Complete	414809-476999	
A 565 R	Pipe, A845 R, Upper Water, Complete		250000
A 795 R	Can Radiator Filler Complete	410000 476000	250000-
	Cap, Radiator Filler, Complete	410000-476999	250000-
A 796 R	Head, A1198 R, with Stud, Radiator Filler	410000-476999	250000-
A 883 R A 952 R	near indicator, Complete		
A 883 R	Heat Indicator, Complete	424851-476999 410000-424850	251668 - 250000 - 25

Part Number	NAME AND DESCRIPTION	Serial	Number	Pla
Number		A, AN, AW	AR, AO	N
	COOLING SYSTEM—Continued			
AA 1342 R	Heat Indicator, Complete	477000-		1
AA 1770 R AA 1792 R	Pipe, A2113 R, Upper Water	477000-487999	9	1
AA 1822 R	Core, Radiator	411000-48199	9	1
	Vent Tube	477000-487999	9	1
AA 1919 R	Vent Tube and Front End Lower Trash Screen		1	
AA 2235 R	Core, Radiator	488000-		
AA 2237 R AA 2298 R	Pipe, A2375 R, Upper Water Top Tank, A2367 R, Radiator, with Filler Flange and	488000-		1
2220 10	Vent Tube	488000-		1
AB 1607 R	Flange, Radiator Filler	477000 -		
AB 1621 R	Cap, Radiator Filler, Complete	477000-		
AD 922 R AD 1255 R	Cap, Radiator Filler (for Motometer)  Motometer (use with AD922 R)	410000-	250000-	1
B 60 R	Packing Washer, Radiator Vent Tube	410000-476999 $477000-$	250000-	· i
B 1504 R	Stud, Radiator Strap to Top Tank	477000-		
B 1526 R	Vent Tube, Radiator	477000-487999		1
B 1669 R	Gasket, Radiator Filler Cap	477000-		
C 1705 R D 126 R	Gland, Radiator Vent Tube Packing	477000-	250000-	
D 319 R	Cap, Radiator Filler	410000-476999 $410000-476999$		1 1
D 362 R	Clamp Bar, Radiator Filler Cap	410000-476999		1
D 473 R	Gasket, Radiator Filler Cap	410000-476999		1
D 488 R	Stud, Radiator Water Inlet Elbow to Top Tank	488000-		1
D 488 R D 1138 R	Stud, Cylinder Head Water Outlet Pipe	488000- 410000-	950000	$\begin{array}{ c c } 1 \\ 1 \end{array}$
D 2101 R	Baffle, Radiator Cap (for Motometer)	410000-476999	250000- 250000-	1
D 2102 R	Nut. Radiator Cap (for Motometer)	410000-476999		1
D 2216 R	Clip, Heat Indicator Tube	487147-	257724-	1
D 2388 R	Clamp, Radiator Cap (for Motometer)	410000-476999	250000-	1
	RADIATOR GUARD AND CURTAIN			
372 R	Spring, Radiator Curtain	410000-450831	250000-253981	
629 R	Washer, Roller on Radiator Curtain	410000-450831		
A 182 R A 189 R	Roller, Radiator Curtain	410000 - 450831 $410000 - 450831$		
AA 325 R	Curtain, Radiator	410000-450831		
AA 431 R	Guard, Radiator	410000-450831		
B 423 R	Spring, Radiator Curtain Roller	442935-450831		
D 1856 R D 1887 R	Spacer, Guard to Radiator	410000-442934		
D 2001 R	Spring, Radiator Curtain Roller	$410000-442934 \\ 410000-442934$		
	Spring, readiator Gardan reolici	410000 442004	200000-200020	
000 D	RADIATOR SHUTTER	440000 45000	27000	
629 R A 1785 R	Washer, Shutter Control Lever Spring	410000-476999 $410000-476999$		
A 1786 R	Lever, Shutter Control	410000-476999		
A 1787 R	Bracket, Shutter Control	410000-476999		
A 1788 R	Rod, Shutter Control	410000-476999		1
A 1790 R A 1853 R	Rod, Shutter Control	410000 451505	250000-	1
A 1854 R	Washer, Bell Crank Retaining	410000-471567 $410000-$	$\left( egin{array}{cccccccccccccccccccccccccccccccccccc$	
A 1855 R	Rivet, Operating Bar to Shutter	410000-471567		
A 1856 R	Spring, Shutter	410000-471567		
A 1857 R	Link, Bell Crank Operating	410000-471567		
A 1890 R A 1999 R	Guide, Shutter Control Rod		055040	1
A 2133 R	Link, Shutter Control.	471568 - 477000 -	255948-	$\begin{vmatrix} 1\\1 \end{vmatrix}$
A 2175 R	Stud, Bell Crank			1
A 2192 R	Link, Shutter Operating	477000-		1
A 2193 R	Stud in Operating Bar Plades (Substitute	477000-		1
AA 1420 R	Shutter, Radiator (15 Shutter Blades) (Substitute AA1438 R)			
AA 1438 R	Shutter, Radiator (16 Shutter Blades) (Substitute for	••••••		• •
	AA1420 R)	410000-476999		
AA 1521 R	Bracket, Bell Crank and Stud.	410000-471567		
AA 1522 R	Bell Crank and Bushing Bell Crank and Bushing	410000-471567 $477000-$	250000-255947	
A A 1500 TO		0. C / DDB L	i .	
AA 1522 R AA 1523 R	Blade, Shutter, and Pivot Pin.	410000-471567	250000-255947	

\*\*Also repairs for tractors equipped with AA1400 R Shutter (15 Shutter Blades).
\*Also repairs for tractors equipped with AA1438 R Shutter (16 Shutter Blades) Serial No. 410000-471567 and 250000-255947.

#### JOHN DEERE MODELS "A", "A N", "AW", "AR" AND "AO" TRACTORS

Part	NAME AND DESCRIPTION	Serial N	Jumber	Plate
Number	NAME AND DESCRIPTION	A, AN, AW	AR, AO	No.
	RADIATOR SHUTTER—Continued			
**AA 1524 R	Bar, Operating, and Stud.	410000-471567	250000-255947	9
**AA 1525 R	Frame and Bearing Bar	410000-471567	250000-255947	
**AA 1526 R	Bar, Top Tie, and Bearing Bar	410000-471567	250000-255947	9
*AA 1723 R	Retainer and Bearing Strip	471568-476999	255948-	10
*AA 1724 R	Frame and Bearing Bar	471568-476999	255948-	10
*AA 1725 R	Bar, Top Tie, and Bearing Bar.	471568-476999	255948-	10
*AA 1726 R *AA 1727 R	Blade, Shutter, and Pivot Pin.  Bar, Operating, and Stud.	471568-476999	255948- 255948-	$\begin{vmatrix} 10 \\ 10 \end{vmatrix}$
*AA 1728 R	Bell Crank and Bushing	471568-476999 471568-476999		10
*AA 1729 R	Link, Operating, and Spring Clip.	471568-476999		10
AA 1794 R	Shutter, Radiator (17 Shutter Blades)			
AA 1823 R	Frame and Bearing Bar		<b></b>	
AA 1824 R	Bar, Bottom Tie, and Bearing Bar		<b></b>	
AA 1825 R	Blade, Shutter, and Pivot Pin.		<b></b>	
AA 1826 R	Bar, Operating, and Stud.	477000-	<b></b>	1
AA 2240 R AA 2267 R	Shutter, Radiator	488000-	<b></b>	
AA 2268 R	Frame and Bearing Bar Bar, Bottom Tie, and Bearing Bar	488000- 488000-		1
AA 2269 R	Blade, Shutter, and Pivot Pin.	488000-	<b></b>	1 - 6
B 1516 R	Handle, Radiator Shutter Control	477000-		
B 1518 R	Rod, Radiator Shutter Control	477000-		1
B 1519 R	Washer on Radiator Shutter Control Rod	477000-	<b></b>	
B 1520 R	Lever, Radiator Shutter Control		<b></b>	
B 1521 R	Bracket, Radiator Shutter Control Lever, Outer			
B 1522 R B 1523 R	Step Nut, Radiator Shutter Control	477000-	<b></b>	
D 157 R	Lock Nut, Radiator Shutter Control End, Radiator Shutter Control Rod	477000- 410000-	250000-	19
*E 2057 R	Washer, Bell Crank Retaining	471568-476999		9
E 2057 R	Washer on Shutter Control Link	477000-	<b></b>	9
E 2057 R	Washer on Bell Crank Stud.		•••••	9
E 2057 R	Washer on Radiator Shutter Control Rod End	410000-	250000-	9
F 473 R	Bracket, Radiator Shutter Control, Inner	477000-	· • • • • · · · · · · · · · · · · · · ·	10
4450 50	FAN		25000	10
1450 R 1704 R	Pipe Plug in Fan Bearing Housing	410000-	250000-	12
1104 10	Screws	414809-	250000-	12
A 74 R	Gear, Fan Drive Bevel	410000-424024	250000-251485	1 .
A 144 R	Shaft, Fan.	410000-414808		12
A 170 R	Pinion, Fan Drive Bevel	410000-424024	250000-251485	12
A 285 R A 286 R	Retainer, Fan Shaft Rear Bearing Packing	410000-414808	050000	12 12
A 286 R A 286 R	Retainer, Rear Fan Bearing Packing.  Retainer, Front Fan Shaft Bearing Packing (Rear)	410000-414808 418971-	250000- 250500-	12
A 369 R	Snap Ring, Fan Shaft Rear End	410000-	250000-	12
A 393 R	Packing, Rear of Front Fan Bearing	410000-418972	250499-	12
A 393 R	Packing, Fan Shaft Rear Bearing.	410000-414808		
A 395 R	Packing, Front of Front Fan Bearing	410000-414808		12
A 407 R	Gasket, Rear Fan Bearing Housing	410000-424024		
A 579 R A 841 R	Housing, Fan Shaft Rear Bearing	410000-414808		12 12
A 842 R	Shaft, Fan Housing, Fan Shaft Rear Bearing	414809-424024 414809-424024		
A 844 R	Support, Fan Shaft, Front (Order A1233 R for Trac-	414003-424024	200000-201400	
0	tors with K. W. Lighting Outfit)	414809		12
A 846 R	Spring, Fan Bearing Take-Up	414809-	250000-	12
A 925 R	Shaft, Fan	<b></b>	250000-251485	12
A 927 R	Support, Fan Shaft	404005	250000-	12 12
A 1176 R A 1178 R	Shaft, Fan. Shaft, Fan.	424025	251486-	12
A 1170 R	Housing, Fan Shaft Rear Bearing	424025	251486-	12
A 1181 R	Gasket, Fan Shaft Rear Bearing Housing (Thick)	424025-	251486	12
A 1182 R	Gasket, Fan Shaft Rear Bearing Housing (Thin)	424025-	251486-	12
A 1233 R	Support, Fan Shaft, Front (For use on Tractors equipped with K. W. Lighting Outfit)			1.0
A 4000 T	equipped with K. W. Lighting Outfit)	414809-476999		12
A 1382 R A 2114 R	Washer, Spacing, Fan Shaft Support	477000-487999	252459-	12 11
A 2373 R	Shroud, FanShroud, Fan	488000-481999 488000-		
AA 205 R	Fan Blades with Hub, Complete	410000-414808	· · • • • · · · · · · · · · · ·	12
				1 11
AA 268 R	Shroud, Fan	410000-476999	250000-	11
AA 268 R AA 523 R AA 524 R	Fan Blades with Hub, Complete Housing, B290 R, Fan Bearing, with Support Tube.	414809-487999		12

<sup>\*\*</sup>Also repairs for tractors equipped with AA1400 R Shutter (15 Shutter Blades).
\*Also repairs for tractors equipped with AA1438 R Shutter (16 Shutter Blades) Serial No. 410000-471567 and 250000-255947.

AA 818 R  Housing, B290 R, Front Fan Bearing, with Support Tube  Gear and Pinion Assembly, Fan Drive Bevel (1 A1174 R and 1 A1177 R).  Fan Blades with Hub, Complete  Washer, Felt, Front Fan Bearing.  Retainer, Fan Shaft Support Tube Packing Rear of Fan Shaft Tube  Packing Ring, Rear of Fan Shaft Tube (Rubber).  Packing Ring, Rear of Fan Shaft Tube (Rubber).  Washer, Grease Retainer, Front Fan Bearing (Rear)  Washer, Front Fan Bearing Felt Retainer.  B 298 R  Woodruff Key, Fan Drive Bevel Gear.  D 342 R  D 403 R  Key, Fan Drive Bevel Pinion.  Lock Washer, (Half) Fan Lock on Fan Shaft.  D 1866 R  D 1938 R  D 1938 R  D 1938 R  D 1938 R  Spring, Fan Bearing Take-Up.  Cup, Front and Rear Bearing, Fan Shaft.  251486-  251486-  424025- 414809- 414809- 250000- 414809- 250000- 414809- 250000- 414809- 250000- 414809- 250000- 414809- 250000- 414809- 250000- 414809- 250000- 410000- 410000- 250000- 41	12 12 12 12 12 12
AA 564 R       Housing, B290 R, Front Fan Bearing, with Support Tube.       250000-251485         AA 817 R       Housing, B290 R, Fan Bearing, with Support Tube       424025-         AA 818 R       Housing, B290 R, Front Fan Bearing, with Support Tube.       424025-         AA 1695 R       Gear and Pinion Assembly, Fan Drive Bevel (1 A1174 R and 1 A1177 R).       424025-         AA 2249 R       Fan Blades with Hub, Complete.       488000-         AB 518 R       Washer, Felt, Front Fan Bearing       414809-       250000-         B 292 R       Retainer, Fan Shaft Support Tube Packing Rear of Fan Shaft Tube.       414809-       250000-         B 294 R       Packing Ring, Rear of Fan Shaft Tube (Rubber).       414809-       250000-         B 294 R       Washer, Grease Retainer, Front Fan Bearing (Rear)       414809-       250000-         B 298 R       Retainer, Front Fan Bearing Felt Washer (Front).       414809-       250000-         B 298 R       Retainer, Front Fan Bearing Felt Washer (Front).       414809-       250000-         B 298 R       Retainer, Front Fan Bearing Felt Washer (Front).       414809-       250000-         B 298 R       Retainer, Front Fan Bearing Felt Washer (Front).       414809-       250000-         B 298 R       Retainer, Front Fan Bearing Packing (Front).       410000-       250000-	12 12 12 12 12 12 12 12 12 12 12 12 12 1
AA 817 R AA 818 R         Housing, B290 R, Fan Bearing, with Support Tube Housing, B290 R, Front Fan Bearing, with Support Tube         424025-         424025-           AA 1695 R AA 2249 R AB 518 R B 292 R         Gear and Pinion Assembly, Fan Drive Bevel (1 A1174 R) and 1 A1177 R).         424025-         488000-           B 292 R B 292 R B B 293 R B 294 R B 294 R B 294 R B 294 R B 296 R B 298 R C D 342 R D 1720 R D	12 12 12 12 12 12 12 12 12 12 12 12 12 1
AA 1695 R  AA 1695 R  Gear and Pinion Assembly, Fan Drive Bevel (1 A1174 R and 1 A1177 R).  AA 2249 R  AB 518 R  B 292 R  B 292 R  B 293 R  B 293 R  B 294 R  B 294 R  B 295 R  C 250000-  B 296 R  B 298	12 12 12 12 12 12 12 12 12 12 12 12 12 1
AA 1695 R  AA 1695 R  Gear and Pinion Assembly, Fan Drive Bevel (1 A1174 R and 1 A1177 R).  AB 249 R  AB 518 R  B 292 R  B 292 R  B 293 R  B 293 R  B 294 R  B 294 R  B 295 R  B 296 R  B 296 R  B 298 R  C 250000-  250000-  414809- 250000- 414809- 250000- 414809- 250000- 414809- 250000- 414809- 250000- 414809- 250000- 414809- 250000- 414809- 250000- 410000- 410000- 250000- 410000- 250000- 410000- 250000- 410000- 250000- 410000- 250000- 410000- 250000- 410000- 250000- 410000- 250000- 410000- 410000- 410000- 410000- 410000- 414808 410000- 414809- 4	12 12 12 12 12 12 12 12 12 12 12 12 12 1
AA 2249 R AB 518 R B 292 R Retainer, Felt, Front Fan Bearing  B 293 R B 294 R B 294 R B 295 R B 295 R B 296 R B 296 R B 296 R B 296 R B 297 R B 298 R B 29	12 12 12 12 12 12 12 12 12 12 12 12 12 1
AA 2249 R AB 518 R B 292 R Washer, Felt, Front Fan Bearing	12 12 12 12 12 12 12 12 12 12 12 12 12 1
AB       518 R       Washer, Felt, Front Fan Bearing       414809-       250000-         B       292 R       Retainer, Fan Shaft Support Tube Packing Rear of Fan Shaft Tube       414809-424024       250000-251485         B       293 R       Packing Ring, Rear of Fan Shaft Tube (Rubber)       414809-424024       250000-250000-         B       294 R       Washer, Grease Retainer, Front Fan Bearing (Rear)       414809-424024       250000-250000-         B       298 R       Retainer, Front Fan Bearing Felt Retainer       414809-424024       250000-250000-         B       298 R       Retainer, Front Fan Bearing Felt Washer (Front)       414809-424024       250000-250000-         B       298 R       Retainer, Front Fan Bearing Felt Washer (Front)       414809-42400-414809-42400-414809-424000-414809-424000-414809-424000-414809-424000-414809-414809-424000-414809-4240000-414809-4240000-414809-4240000-414809-424000-414809-4240000-414809-4240000-414809-424000-414809-4240000-414809-424000-414809-424000-414809-4240000-414809-424000-414809-4240000-414809-4240000-414809-4240000-414809-4240000-414809-4240000-414809-4240000-414809-4240000-414809-424000-414809-4240000-414809-4240000-414809-4240000-414809-4240000-414809-4240000-414809-4240000-414809-4240000-414809-4240000-414809-4240000-414809-4240000-414809-4240000-414809-424000-414809-424000-414809-4240000-414809-424000-414809-4240000-414809-4240000-414809-4240000-414809-4240000-414809-4240000-414809-4240000-414809-4240000-414809-4240000-414809-4240000-414809-4240000-414809-4240000-414809-4240000-414809-4240000-414809-4240000-414809-4240000-414809-4240000-	12 12 12 12 12 12 12 12 12 12 12 12 12
B 294 R Washer, Grease Retainer, Front Fan Bearing (Rear) 410000- 250000- 414809- 250000- 414809- 250000- 414809- 250000- 414809- 250000- 414809- 250000- 414809- 250000- 414809- 250000- 414809- 250000- 414809- 250000- 414809- 250000- 414809- 250000- 414809- 250000- 410000- 250000- 410000- 250000- 410000- 250000- 410000- 250000- 410000- 250000- 410000- 250000- 410000- 414808 4100	12 12 12 12 4 12 12 12 12 12 12 12
B 294 R Washer, Grease Retainer, Front Fan Bearing (Rear) 410000- 250000- 414809- 250000- 414809- 250000- 414809- 250000- 414809- 250000- 414809- 250000- 414809- 250000- 414809- 250000- 410000- 250000- 410000- 250000- 410000- 250000- 410000- 250000- 410000- 250000- 410000- 250000- 410000- 250000- 410000- 250000- 410000- 414808 410000-	12 12 12 4 12 12 12 12 12 12 12 12
B 296 R Washer, Front Fan Bearing Felt Retainer	12 4 12 12 12 12 12 12 12 12
D       342 R       Woodruff Key, Fan Drive Bevel Gear.       410000-       250000-         D       403 R       Key, Fan Drive Bevel Pinion.       410000-       250000-         D       1720 R       Lock Washer, (Half) Fan Lock on Fan Shaft.       410000-       250000-         D       1868 R       Cover, Fan Bearing, Front.       410000-414808       410000-414808         D       1938 R       Retainer Washer, Front Fan Bearing Packing.       410000-414808       410000-414808         D       1939 R       Spring, Fan Bearing Take-Up.       410000-414808       410000-414808         JD       7655 R       Cup, Front and Rear Bearing, Fan Shaft.       410000-414808       250000-414808         JD       Cone, Front and Rear Bearing, Fan Shaft.       410000-414808       250000-414808	4 12 12 12 12 12 12 12 12 12
D   403 R   Key, Fan Drive Bevel Pinion   410000—   2500000—   25000000—   25000000—   2500000000000000000000000000000000000	12 12 12 12 12 12 12 12 12
D 1720 R       Lock Washer, (Half) Fan Lock on Fan Shaft.       410000- 410000-414808       250000- 410000-414808         D 1866 R       Retainer Washer, Front Fan Bearing Packing (Front)       410000-414808       410000-414808         D 1938 R       Snap Ring, Front Fan Bearing Packing.       410000-414808       410000-414808         D 1939 R       Spring, Fan Bearing Take-Up.       410000-414808       410000-414808         JD 7655 R       Cup, Front and Rear Bearing, Fan Shaft.       410000-414808       250000-414808         JD 7656 R       Cone, Front and Rear Bearing, Fan Shaft.       410000-414808       250000-414808	12 12 12 12 12 12 12 12
D 1868 R D 1938 R D 1938 R D 1939 R Spring, Fan Bearing Take-Up.       410000-414808 4100000-418808 4100000-414808 4100000-414808 410000-414808 4100000-414808 4	12 12 12 12 12 12
D 1938 R       Snap Ring, Front Fan Bearing Packing.       410000-414808         D 1939 R       Spring, Fan Bearing Take-Up.       410000-414808         JD 7655 R       Cup, Front and Rear Bearing, Fan Shaft.       410000-         JD 7656 R       Cone, Front and Rear Bearing, Fan Shaft.       410000-	12 12 12 12
D 1939 R   Spring, Fan Bearing Take-Up.       410000-414808	12 12 12
JD 7656 R   Cone, Front and Rear Bearing, Fan Shaft 410000- 250000-	12
JD 7657 R Balls and Retainer, Front and Rear Bearing Fan	
	12
PULLEY	
<b>A 101 R</b>   Gear, Belt Pulley.   410000-   250000-	12
<b>A</b> 261 R   Washer, Belt Pulley Felt Retainer 410000-459999 250000-254702	12
A       262 R       Retainer, Belt Pulley Felt       41000-459999       250000-254702         A       370 R       Snap Ring, Belt Pulley Gear       410000-459099       250000-2500000-250000-250000-250000-250000-250000-250000-250000-250000-2500000-2500000-2500000-250000-250000-250000-2500000-250000-250000-250000-250000-250000-250000-250000-2	$\begin{array}{c} 12 \\ 12 \end{array}$
<b>A 371 R</b> Snap Ring, Belt Pulley Bearing 410000-459999 250000-254702	$1\overline{2}$
<b>A 382 K</b>   Felt Washer, Belt Pulley   410000-459999  250000-254702	12
	$\begin{array}{c} 12 \\ 12 \end{array}$
<b>A 1647 R</b>   Retainer, Belt Pulley Bearing   460000_   254703_	$\overline{12}$
<b>A 1867 R</b>   Shield, Dust Pulley	12
AA 231 R   Gasket, Pulley Dust Shield 489671   258155   250000   254702   2500000   254702   250000   254702   250000   254702   250000   254702   250000   254702   250000   254702   250000   254702   2500000   254702   250000   254702   250000   254702   250000   254702   250000   254702   2500000   254702   2500000   254702   2500000   256700   25670000   25670000   256700000   25670000   256700000   2567000000   2567000000000000000000000000000000000000	$\begin{array}{c} 12 \\ 12 \end{array}$
<b>AA 329 R</b> Shield, Pulley, Dust with Cap Screws 410000-459999 250000-254702	$\overline{12}$
<b>AA 1555 R</b> Belt Pulley, A1864 R, with Sleeve, Gear and Bushing. 460000- 254703- Shield, Pulley Dust, with Oil Seal 489671- 258155-	12
100011	$\begin{array}{c} 12 \\ 12 \end{array}$
D 454 R   Drive Screw, Pulley Dust Shield to First Reduction	
	12
tion Gear Cover. 489671- 258155-	12
	12
<b>JD 1939 K</b>   Roller Assembly, Pulley Bearing	12 12
JD 7559 R   Inner Race, Pulley Bearing	12
JD 7587 R Inner Race, Pulley Bearing	12
CLUTCH PARTS	
A 18 R Sleeve, Clutch Operating	12
	$\begin{array}{c} 12 \\ 12 \end{array}$
<b>A 141 R</b>   Toggle, Clutch Dog.   410000-   250000-	12
<b>A 198 R</b>   Washer, Clutch Driving Disk	12
	$\begin{array}{c} 12 \\ 12 \end{array}$
A 351 R   Spring, Clutch Dust Cover	12 12
<b>AA 232 R</b> Disk, A19 R, Clutch Driving, with Rivet	12
<b>AA 2279 R</b> Disk, A2448 R, Clutch Driving, with Rivet. 488000—  C 74 R Dog. Clutch	12
C 404 R Drive Pin, Clutch Operating Sleeve 410000- 250000-	$\begin{array}{c} 12 \\ 12 \end{array}$
<b>614 K</b>   Facing, Clutch	$\frac{12}{12}$
D 355 R   Pin, Clutch Dog 410000- 250000- D 393 R   Yoke, Clutch Operating Rod. 410000- 250000-	12
<b>D</b> 393 R Yoke, Clutch Operating Rod	5

<sup>\*</sup>Also repairs for tractors equipped with a first reduction gear cover bearing either the casting number A2472 R or A2474 R.

	art	NAME AND DESCRIPTION	Serial N	umber	P
Nun	nber ————	MANTE AND DESCRIPTION	A. AN, AW	AR, AO	
		CLUTCH FORK BEARING AND			
		PULLEY BRAKE			
A	21 R	Bearing, Clutch Fork	410000-	250000-	1
Ā	78 R	Fork, Clutch.	410000-	250000-	]
Ā	82 R	Collar, Clutch (Bronze)	410000-	250000-	]
	353 R	Spring, Clutch Fork	410000-	250000-	
	420 R	Gasket, Clutch Fork Bearing	410000-	250000-	
	602 R	Snap Ring, Clutch Fork Shaft	410000-	250000-	
	603 R	Shaft Clutch Fork	410000-	250000-	
	235 R	Brake, A79 R, with Lining, Pulley.	410000-	250000-	]
	732 R	Welsh Plug, in Clutch Fork Bearing.	410000-	250000-	
	178 R	Pivot, Clutch Fork (2 used).	410000-	250000-	
	1086 R	Set Screw, Pulley Brake Adjusting	410000-	250000-	
	932 R	Lining, Pulley Brake.	410000-	250000-	:
		CHAD SITTEM			
A	147 R	GEAR SHIFT Washer, Gear Shift Lever Key	410000-	<b></b>	:
	239 R	Interlock, Gear Shift.	410000-		
	350 R	Spring, Gear Shift Lever	410000-		
	369 R	Snap Ring, Gear Shift Lever	410000-		
	418 R	Gasket, Fulcrum Ball Socket			:
	497 R	Shaft, Shifter			] :
Ā	596 R	Yoke, Gear Shifter	410000-401000	250000-	:
Ā	597 R	Spring, Gear Shifter Pawl	410000-	250000-	
	598 R	Pawl, Gear Shifter.	410000-	250000-	:
Ā	604 R	Lever, Gear Shift.	410000-		
Ā	605 R	Ball, Fulcrum.			
Ā	606 R	Socket, Fulcrum Ball			
Ā	607 R	Cover, Fulcrum Ball Socket	410000-		
Ā	608 R	Washer, Gear Shift Spring Retainer		<b></b>	
A	825 R	Ball, Fulcrum.		<b></b>	
Ā	913 R	Interlock Gear Shift	<b></b>	250000-	
A	916 R	Lever, Gear Shift.	<b></b>	250000-	
A	917 R	Arm Gear Shifter	<b></b>	250000-	
A	918 R	Shaft, Shifter	<b></b>	250550-	
A 2	2423 R	Shaft, Shifter	488000	<b></b>	
AA	371 R	Gear Shift Fork, A594 R. Complete with Yoke	410000-		l
AA	553 R	Gear Shifter, Low and Reverse, A910 R, with Yoke.	<b></b>	250000-	
$\mathbf{A}\mathbf{A}$	588 R	Gear Shifter, Second Speed, A1015 R, with Yoke	<b></b>	250000-	
$\mathbf{A}\mathbf{A}$	757 R	Shaft, Shifter, with Overdrive Shifter, A595 R, and			ł
		Yoke	410000-418087		
$\mathbf{A}\mathbf{A}$	758 R	Shaft, Shifter, with Overdrive Shifter, A911 R, and			
_		Yoke		250000-250549	
D	678 R	Screw, Gear Shift Adjusting	410000-	250000-	
		SLIDING GEAR SHAFT			
A	94 R	Pinion, First Speed Sliding (18 Teeth)	410000-	250000-	-
A	113 R	Pinion, Second Speed Sliding (21 Teeth)	410000-	<b></b>	
A	365 R	Pinion, Second Speed Sliding (21 Teeth) Snap Ring, Sliding Gear Shaft, L. H. Bearing, Outer	410000	050000	1
A	378 R	Race. Snap Ring, Sliding Gear Shaft, L. H. Bearing, Inner	410000-	250000-	
	J. J. II	Race	410000-	250000-	
A	540 R	Shaft, Sliding Gear	410000-	250000-	
Ā	549 R	Gasket, Sliding Gear Shaft and Countershaft, L. H.			
		Bearing Cover	410000-	250000-	
A	550 R	Cover, Sliding Gear Shaft L. H. Bearing	410000-	250000-	
Ā	600 R	Pinion, Sliding Gear Shaft Drive (20 Teeth)	410000-	250000-	
A	906 R	Pinion, Second Speed Sliding (23 Teeth)		250000-	
JD '	7665 R	Bearing, Sliding Gear Shaft, L. H	410000-	250000-	1
JD '	7673 R	Bearing, Sliding Gear Shaft, R. H	410000-	250000-	1
		OVERDRIVE GEAR SHIFT			
A	115 R	Lever, Overdrive Shifter	410000-	250000-	
A	$142 \mathbf{R}$	Handle, Overdrive Shifter	410000-		
A	147 R	Key Washer, Overdrive Shifter	410000-	250000-	
A	369 R	Snap Ring, Overdrive Shifter Handle	410000-	250000-	
A	596 R	Yoke, Overdrive Shifter	410000-	250000-	
A.	599 R	Pin, Reverse Lockout	410000-	250000-	
AA	556 R	Handle, Overdrive Shifter with Shaft		250000-	
$\mathbf{A}\mathbf{A}$	757 R	Shifter, Overdrive, A595 R, with Yoke, Lock Out Pin	440000 44000		
		and Shifter Shaft.	410000-418087	<b></b>	
A 4		I Spirrow Litropolytro Auli & With Vaka Look (lift Pin	I .	1 .	1
AA	758 R	Shifter, Overdrive, A911 R, with Yoke, Lock Out Pin and Shifter Shaft		250000-250549	9

Part	I–			P
Number		A, AN, AW	AR, AO	
	OVERDRIVE GEAR SHIFT—Continued			
AA 792 R	Shifter, Overdrive, A595 R, with Yoke and Lock Out	410000	<b> </b>	]
A 793 R	Pin	418088-		
	Pin		250550-	-
	OVERDRIVE GEAR AND SHAFT AND			
69 R	FIRST REDUCTION GEAR Cover, Overdrive, R. H. Bearing	410000-	250000-	
119 R	Stud, Overdrive, R. H. Bearing Cover (2 used)	410000-	250000-	
120 R 159 R	Dowel Pin, First Reduction Gear Cover (2 used)  Spacer, First Reduction Gear	410000- 410000-	250000- 250000-	
438 R	Gasket, Overdrive R. H. Bearing Cover	410000-	250000-	ľ
547 R	Gasket, Overdrive Gear and Shaft L. H. Bearing			
540 D	Cover Occarding Coop and Shoft I. II. Booring	410000-	250000-	
548 R 557 R	Cover, Overdrive Gear and Shaft L. H. BearingGasket, First Reduction Gear Cover	410000- 410000-	250000- 250000-	
2472 R	Cover, First Reduction Gear	410000-	- 1 - 1 - 1 - 1	l
2474 R	Cover, First Reduction Gear	489671-	<b></b>	
A 217 R A 797 R	Gear, First Reduction with Spider, A12 R, Riveted Gear and Shaft, Overdrive, A541 R, with R. H. Bear-	410000-	250000-	
LA 191 R	ing Cover (28 Teeth outside, 20 Teeth inside)	410000-450503	250000-	
A 1576 R	Cover, A2474 R, First Reduction Gear, with Pulley	410000 400070	<b></b>	
A 1577 R	Dust Shield.  Cover, A2472 R, First Reduction Gear, with Pulley	410000-469670		
A 1579 R	Dust Shield (AR only)	<b></b>	250000-258154	
	Teeth outside, 20 Teeth inside)	450504-487999		
AA 2265 R	Gear and Shaft, A2323 R, Overdrive, with Nut (26 Teeth outside, 20 Teeth inside)	488000-		
535 R	Nut. Overdrive Gear and Shaft	410000-	250000-	l
D 7664 R	Bearing, Overdrive Gear and Shaft, R. H. End.	410000-	250000-	
D 7672 R	Bearing, Overdrive Gear and Shaft, L. H. End Stud, First Reduction Gear Cover to Transmission	410000-	250000-	
3083 R	Case	410000-	250000-	
	COUNTERSHAFT IDLER GEAR			
114 R	Gear, Countershaft Idler (17 and 25 Teeth)	410000-450503	250000-	
166 R	Washer, Bearing Locating Spacer, Countershaft Idler Gear Bearing	$410000 - 487999 \ 410000 - 487999$	250000- 250000-	1
A 539 R A 543 R	Washer, Idler Gear Thrust	410000-481999	250000-251485	
544 R	Washer, Idler Gear Locating (Notched)	410000-412799		1
812 R	Spacer, Idler Gear Locating	412800-487999		
1154 R	Washer, Idler Gear Thrust	424025-487999	251486	
1578 R	Gear, Countershaft Idler (19 and 25 Teeth)	450504-487999 488000-	<b></b>	
A 2312 R A 2313 R	Spacer, Countershaft Idler Gear Bearing	488000-		
2314 R	Spacer, Countershaft Idler Gear Bearing, L. H	488000-		
2315 R	Spacer. Countershaft Idler Gear Locating	488000-	<b></b>	1
2316 R	Washer, Countershaft Idler. Roller Assembly, Countershaft Idler, L. H	488000-	250000-	
D 7539 R D 7551 R	Inner Race, Countershaft Idler, R. H	410000-487999	250000-	
D 7559 R	Inner Race, Countershaft Idler, L. H	410000-487999	250000-	
D 7914 R	Roller Assembly, Countershaft Idler, R. H	410000-487999	250000-	1
D 7920 R	Roller Assembly, Countershaft Idler Gear Bearing, R. H. and L. H. (2 used)	488000-	:  ,	
	REPAIRS FOR HIGH SPEED GEAR			
	ASSEMBLIES	410000	950000	
A 836 R A 837 R	Gear, Countershaft Idler (17 and 28 Teeth) Pinion, Sliding Gear Shaft Drive (17 Teeth)	410000- 410000-	250000- 250000-	
A 837 R A 2571 R	Pinion, Sliding Gear Shaft Drive (17 Teeth)	488000-	250000-	
A 2572 R	Gear, Countershaft Idler (16 Teeth and 27 Teeth)	488000-	<b></b>	.
A 2573 R	Gear, Power Shaft Sliding (19 Teeth)	488000-		
AA 798 R	Gear and Shaft, A838 R, Overdrive, with Bearing Cover (28 Teeth outside, 17 Teeth inside)	410000-487999	250000-	
AA 2370 R	Gear and Shaft, A2570 R, Overdrive, with Nut (28 Teeth outside, 17 Teeth inside)	488000-	 	
	recon outside, it recon inside)	200000		
				- 1

Part Number	NAME AND DESCRIPTION	Serial 1	Number	Plate
	NAME AND DESCRIPTION	A, AN, AW	AR, AO	No.
A 124 R A 242 R A 415 R A 542 R A 545 R A 580 R A 581 R A 582 R A 583 R A 907 R A 1153 R A 1156 R A 1157 R A 1158 R	COUNTERSHAFT  Stud, Countershaft R. H. Bearing Cover. Washer, Countershaft R. H. Bearing. Gasket, Countershaft R. H. Bearing Housing. Snap Ring, Countershaft L. H. Bearing. Spacer, Countershaft L. H. Bearing. Gear, Second Speed, Countershaft (24 Teeth). Pinion, Differential Driving (17 Teeth). Gear, First Speed Countershaft (27 Teeth). Spacer, Countershaft Gear. Gear, Second Speed Countershaft (22 Teeth). Countershaft. Gasket, Countershaft R. H. Bearing Housing (Thin). Gasket, Countershaft R. H. Bearing Housing (Thick) Shim, Countershaft R. H. Bearing Housing (Steel,	410000-424024 $410000-424024$ $410000-424024$ $410000-424024$ $410000 410000 410000 410000-$	250000-251485 250000-251485 250000-251485 250000- 250000- 250000- 250000- 250000-	14 14
A 1159 R	Thin)	424025–	251486-	14
A 1160 R A 2317 R AA 503 R AA 806 R	Thick) Snap Ring, Countershaft L. H. Bearing Spacer, Countershaft Gear Countershaft with Idler Gear Locating Spacer Housing, A1155 R, Countershaft R. H. Bearing, with Cup	424025- 424025- 488000- 410000-412799 424025-487999	251486- 251486- 251486-	14 14 14 14 14
AA 1593 R AA 1594 R AA 1758 R AA 2263 R	Countershaft with Nuts. Countershaft with Nut. Housing, A546 R, Countershaft R. H. Bearing, with Outer Race and Roller. Countershaft with Nut.	412800-424024 450504-487999 410000-424024 488000-	250000-251485	14 14 14
AA 2264 R C 535 R C 2321 R C 2321 R JD 7214 R JD 7260 R JD 7367 R JD 7367 R JD 7405 R JD 7411 R JD 7552 R JD 7680 R	Housing, A2318 R, with Cup, Countershaft R. H. Bearing Nut, R. H. and L. H. End of Countershaft Washer, Countershaft L. H. Bearing Washer, Countershaft L. H. Bearing Cone, Countershaft Bearing, R. H. Cup, Countershaft R. H. Bearing Cone with Rollers, Countershaft L. H. Bearing Cone with Rollers, Countershaft L. H. Bearing Cup, Countershaft R. H. Bearing Cup, Countershaft L. H. Bearing Outer Race and Rollers, Countershaft R. H. Bearing Inner Race, Countershaft R. H. Bearing Bearing, Countershaft L. H.	488000- 410000-424024 410000-424024 450504- 488000- 424025-487999 424025- 424025- 424025- 410000-424024 410000-424024 410000-424024	250000-251485 250000-251485 251486- 251486- 251486- 251486-	14 14 14 14 14 14 14 14 14 14
A 1112 R A 1113 R A 1114 R A 1116 R A 1401 R A 1402 R	REPAIRS FOR AA1120 R, AA1717 R AND AA2360 R SLOW SPEED GEAR ASSEMBLIES Gear, Power Shaft Bevel (19 Teeth) Shaft, Power Shaft Drive. Pinion, Power Shaft Bevel Drive (16 Teeth) Shifter, Power Shaft Snap Ring, First Reduction Gear Cover Snap Ring, Sliding Gear Shaft Drive Gear Left Bearing	424025-487999 424025-487999 424025-487999 424025-487999 424025- 424025-	252654- 252654- 252654- 252654- 252654- 252654-	15 15 15 15 15
A 1403 R A 1406 R A 1408 R A 1409 R A 1410 R A 1411 R A 1412 R A 1414 R A 1415 R A 1416 R A 1418 R A 1418 R A 1418 R A 2019 R A 2009 R A 2508 R A 2510 R A 2511 R A 2511 R A 2511 R	Spacer, First Reduction Gear Pinion, Sliding Gear Shaft Drive (20 and 26 Teeth) Pinion, High Speed Sliding (28 Teeth) Gear, Countershaft Idler (19 and 25 Teeth) Spacer, Idler Gear Bearing Washer, Countershaft Idler Gear Thrust Gear, Differential Drive, and Pinion (17 Teeth) Washer, Countershaft L. H. Bearing Retainer Shaft, Power Shaft Shifter Gear, Power Shaft Sliding (13 Teeth) Shaft, Shifter Yoke, Underdrive Shifter Washer, Countershaft, L. H. Bearing Retaining Interlock, Gear Shift Shaft, Shifter Gear, Power Shaft Bevel (16 Teeth) Shaft and Bevel Pinion, Power Shaft Drive Gear, Power Shaft Sliding (13 Teeth) Shaft, Power Shaft Shifter Gear, Countershaft Idler (17 Teeth and 23 Teeth) Spacer, Countershaft Idler Gear Bearing Pinion, Sliding Gear Shaft Drive (28 and 22 Teeth)	424025- 424025-487999 424025-487999 424025-487999 424025-487999 424025-487999 424025-487999 424025-487999 424025-424025- 424025-424025- 424025-488000- 488000- 488000- 488000- 488000- 488000- 488000- 488000- 488000- 488000- 488000- 488000- 488000- 488000-		15 15 15 15 15 15 15 15 15 15 15 15 15 1

Part		Serial N	Tumber	Plate
Number	NAME AND DESCRIPTION	A, AN, AW	AR, AO	No.
	REPAIRS FOR AA1120 R, AA1717 R AND AA2360 R SLOW SPEED GEAR ASSEMBLIES—Continued			
AA 741 R	Cover, A1123 R, Transmission Case, with Gear Shift Interlock		252654-	1
AA 1122 R AA 1123 R AA 1124 R AA 1233 R	Housing, A1413 R, Countershaft R. H. Bearing with Cup Shifter, Gear, A1417 R, Second Speed, with Yoke Shifter, Underdrive, A911 R, with Yoke Countershaft with Dowel Pin (Substitute for AA-	424025-461999	252654- 252654- 252654-	15 15 15
AA 1234 R AA 1553 R	1121 R)	424025–487999	252654–253345 253346–	15 15
AA 1718 R AA 1719 R AA 1721 R	Teeth) Shifter, Gear, A2017 R, High Speed Shifter, A595 R, Underdrive Gear Cover, A2018 R, Transmission Case, with Gear Shift	424025-487999 424025- 424025-	· · • • • · · · · · · · · · · · · · · ·	15
AA 2361 R AA 2362 R	Interlock Countershaft with Nut. Gear and Shaft, A2516 R, Underdrive, with Nut (22)	424025– 488000–	<b></b>	15
E 2072 R JD 7649 R JD 7904 R	Teeth) Dowel Pin in Countershaft Bearing, Overdrive Gear and Shaft, L. H. End Bearing, Countershaft Idler Gear (2 used)	488000- 424025- 424025- 424025-	252654-	15 15
*A 11 R A 169 R A 202 R A 263 R A 363 R A 406 R A 486 R A 610 R A 611 R A 612 R A 2307 R	Quill, Differential Bearing Pinion, Differential Bevel Washer, Differential Thrust. Cover, Differential Shaft R. H. Bearing Snap Ring, Differential Shaft, R. H. Bearing Gasket, Differential Quill (Thin) Pinion, Differential Bevel Gear and Spur Shim, Differential Bearing Quill, Steel (Thick) Shim, Differential Bearing Quill, Steel (Thin) Gasket, Differential Bearing Quill (Thick) Shaft, Differential Bevel Pinion (Substitute for	410000- 410000- 410000- 410000- 410000- 410000- 410000- 410000- 410000- 410000-	250000- 250000- 250000- 250000- 250000- 250000- 250000- 250000- 250000- 250000-	15 15 15 15 15 15 15 15 15 15 15
AA 331 R AA 345 R AA 559 R AA 661 R AA 2247 R B 1403 R B 1404 R B 1405 R B 1406 R JD 7275 R JD 7361 R JD 7430 R JD 8108 R	A150 R).  Gear with Shaft, Differential.  Differential, Complete.  Differential, Complete.  Gear with Shaft, Differential.  Differential, Complete.  Gear with Shaft, Differential.  Snap Ring, Differential Shaft (.118" Thick).  Snap Ring, Differential Shaft (.115" Thick).  Snap Ring, Differential Shaft (.112" Thick).  Snap Ring, Differential Shaft (.109" Thick).  Cup, Differential Bearing, R. H. and L. H.  Cone, Differential Bearing, R. H. and L. H.  *Used only on AR equipped with Differential Brakes.	488000- 488000- 488000- 488000- 488000- 48000- 410000-487999 410000-487999	250000- 250000- 250000- 250000-	15 15 15 15 15 15 15 15 15 15
A 5 R A 76 R A 187 R A 264 R A 411 R A 609 R A 810 R A 813 R A 815 R A 829 R A 1281 R A 1311 R A 1311 R	FINAL DRIVE  Spacer, Rear Axle Bearing Nut, Rear Axle Shaft Shaft, Rear Axle Shaft Retainer, Rear Axle Felt Gasket, Rear Axle Housing to Case Gasket, Rear Axle Housing to Cover Gear, Final Drive Washer, Rear Axle Oil Seal Retainer, Oil Seal and Felt, Rear Axle (Repairs for AA500 R Oil Seal only) Spacer, Rear Axle Bearing (Repairs for AA500 R Oil Seal only) Washer, Rear Axle Oil Seal Retainer, Rear Axle Oil Seal Retainer, Rear Axle Felt Spacer, Rear Axle Bearing	410000-411592 410000-411592 413648-	250000- 250000- 250000- 250000-253330	16 16 16 16 16 16

<sup>\*</sup>A 1389 R | Gear, Final Drive....

\*Repairs only for AR Tractors equipped with Rear Wheel Brakes.

Part Number	NAME AND DESCRIPTION	Serial I	Number	Plate
Number	THAT THE DESCRIPTION	A, AN, AW	AR, AO	No.
	FINAL DRIVE—Continued			
A 1892 R	Nut, Special Hex., on C1479 R Stud for Quick Imple-		* - n	
	ment Attachment (12 used)	460000-	· · • • • · · · · · · · · · · · · · · ·	16
1974 R	Spacer, Rear Axle Bearing	467024-		
2305 R 2394 R	Gear, Final Drive	488000-		
A 504 R	Cover, Rear Axle Housing Cover, Rear Axle Housing, A570 R, with Filler Plug.	488000- 410000-487999	250000-	16 16
A 505 R	Oil Seal, Rear Axle (Repairs for AA500 R)	410000-487999	250000-	
506 R	Oil Seal, Rear Axle Inner Bearing	411593-413647		
A 509 R	Housing, Rear, A828 R, with Bearing Cups and Oil			
. FOO TO	Seals.	410000-459999		16
520 R	Oil Seal, Rear Axle Inner Bearing Housing, Rear Axle, A921 R, with Bearing Cups and	413648-	250000-	16
010 10	Oil Seals		250000-	16
665 R	Felt Washer, Rear Axle, A380 R	410000-	250000-	16
666 R	Felt Washer, Rear Axle, A814 R (Repairs for AA500 R	220000	200000	
	Oil Seal Assembly)	410000-411592	<b></b>	16
935 R	Shaft, Rear Axle, with Nut and Bearing Spacer	460000-487999		16
936 R 937 R	Shaft, Rear Axle, with Nut, R. H.	••••	253331-	16
1067 R	Shaft, Rear Axle, with Nut, L. H. Felt Washer, Rear Axle, A1312 R.	• • • • • • • • • • • • • • • •	253331-	16
1073 R	Shaft, Rear Axle, with Nut, R. H.	•••	250000 250000-	16 16
074 R	Shaft, Rear Axle, with Nut, L. H.		250000-	16
1075 R	Housing, Rear Axle, A1308 R, with Bearing Cups and		200000	10
	Oil Seals	• • • • • • • • • • • • • •	250000-	17
483 R	Housing, Rear Axle, A1866 R, with Bearing Cups and			
1596 R	Oil Seals	460000	050000 050000	16
97 R	Shaft, Rear Axle, with Nut, R. HShaft, Rear Axle, with Nut, L. H		250000-253330 250000-253330	16
600 R	Shaft, Rear Axle, with Nut	410000-423400		16
601 R	Shaft, Rear Axle, with Nut (For 84" Maximum Tread	423401-439352		16
602 R	Shaft. Rear Axle. with Nut (Substitute for A1390 R)	439353-459999		16
2243 R	Shaft, Rear Axle, with Nut Stud for Quick Implement Attachment to Rear Axle	488000-		16
172 R	Stud for Quick Implement Attachment to Rear Axle	400000		10
533 R	Housing (12 used) Dowel Pin, Rear Axle Housing to Transmission Case	460000-	050000	16
625 R	Pipe Plug, Rear Axle Housing Drain.	410000- 410000-	250000- 250000-	$\begin{array}{c} 16 \\ 16 \end{array}$
244 R	Pipe Plug, Rear Axle Housing Oil Filler	413279-	250000-	16
245 R	Cone with Rollers, Rear Axle Bearing, Inner and	110210		
	Outer.,	410000-459999		16
245 R	Cone with Rollers, Rear Axle Bearing, Inner		250000-	16
296 R 296 R	Cup, Rear Axle Bearing, Inner and Outer	410000-459999		16
7381 R	Cup, Rear Axle Bearing, Inner Cone with Rollers, Rear Axle Outer Bearing	•••	250000- 250000-	$\begin{array}{c} 16 \\ 16 \end{array}$
7392 R	Cone, Rear Axle Bearing, Inner and Outer.	460000-	250000-	16
7412 R	Cup, Rear Axle Outer Bearing.	100000	250000-	16
7416 R	Cup, Rear Axle Bearing, Inner and Outer	460000-	250000- 250000-	$\tilde{16}$
7760	Alemite Fitting No. 1612, Rear Axle Shaft		250000-	16
	DEAD WITHOUT O			
77 R	REAR WHEELS Sleeve, Rear Wheel	410000-459999		17
33 R	Side Ring, Demountable Rim (For A1282 R Rear	**************************************		
	Wheel and 9.00" x 36" Rubber Tires) (Specify Man-			
	ufacturer's Name and Number as Stamped on Rim)	410000-	<b></b>	21
93 R	Side Ring, Demountable Rim (For A1282 R Rear			
	Wheel and 10.00" x 36" or 11.25" x 36" Rubber			
	Tires) (Specify Manufacturer's Name and Number as Stamped on Rim)	410000		01
325 R	Bolt without Nut, Rear Wheel	410000-	250000-	$\begin{array}{c} 21 \\ 20 \end{array}$
1325 R	Bolt without Nut, Rear Wheel.	••••	250000-	$\frac{20}{20}$
L538 R	Rivet in AA1261 R Side Ring and AA1409 R Front	•••	200000	
	C: 1- D:	410000-		
1539 R	Rivet, in AA1002 R Demountable Ring (Firestone	410000		
544 D	only)	410000-	• • • • • • • • • • • • • • • • • • • •	· · · ·
1544 R	Side Ring, Demountable Rim (For A1282 R Cast Wheel and 10.00" x 36" and 11.25" x 36" Rubber			
	Tires) (Specify Manufacturer's Name and Number			
	as Stamped on Rim)	410000-	. <b></b>	21
1812 R	Clamp, Rear Wheel Hub	460000-		$\overline{17}$
2027 R	Stud, Rim Clamp to Rear Wheel (5/8" x 2-5/8")		250000-	20
2028 R	Stud, Rim Clamp to Rear Wheel $(5/8" \times 2-1/4")$	410000-		20
	I	Į.		

<sup>\*</sup>Repairs only for AR tractors equipped with Rear Wheel Brakes.

A 2466 R A 2466 R AA 2466 R AA 367 R Hub, Wheel (Use with JD1249 R Disk Type Wheel) Wheel, Spoke Type (For 9.00" x 36" Rubber Tires) Kim, Demountable (For A1272 R and A1324 R Cast Tires) Wheel, Cast Disk, A1272 R with Demountable Kim (For 9.00" x 36" Rubber Tires) Rad 102 R AA 1032 R AA 1038 R AA 1038 R Wheel, Cast Disk, A1272 R with Demountable Kim (For 9.00" x 36" Rubber Tires) Wheel and 10.00" x 36" Rubber Tires) Wheel and 10.00" x 36" Rubber Tires) Wheel Cast Disk, A1272 R, (For 11.25" x 24" and 12.75" x 25" Rubber Tires) Wheel Cast Disk, A1272 R, (For 11.25" x 24" and 12.75" x 25" Rubber Tires) Wheel Cast Disk, A1272 R, (For 11.25" x 24" and 12.75" x 25" Rubber Tires) Wheel Cast Disk, A1272 R, (For 11.25" x 24" and 12.75" x 25" Rubber Tires) Wheel Cast Disk, A1272 R, (For 11.25" x 24" and 12.5" x 25" Rubber Tires) Wheel Cast Disk, A1272 R, (For 11.25" x 24" and 12.5" x 25" Rubber Tires) Side Ring, Demountable Rim (For A1282 R Cast Wheels and 9.00" x 36" Rubber Tires) Side Ring, Demountable Rim (For A1282 R Cast Wheels and 9.00" x 36" Rubber Tires) Side Ring, Demountable Rim (For A1282 R Cast Wheels and 10.00" x 36" Rubber Tires) Wheel, Spoke Type, with Rim Strip (For 10.00" x 36" Rubber Tires) Wheel, Spoke Type, with Rim Strip (For 10.00" x 36" Rubber Tires) Wheel, Spoke Type, with Rim Strip (For 10.00" x 36" Rubber Tires) Wheel, Cast Disk, A1315 R, with Studs and Nuts (For 9.00" x 36", Shall Ruber Tires) Wheel, Spoke Type, with Rim Strip (For 10.00" x 36" Rubber Tires) Wheel, Spoke Type, with Rim Strip (For 10.00" x 36" Rubber Tires) Wheel, Spoke Type, with Rim Strip (For 10.00" x 36" Rubber Tires) Wheel, Spoke Type, with Rim Strip (For 10.00" x 36" Rubber Tires) Wheel, Spoke Type, with Rim Strip (For 10.00" x 36" Rubber Tires) Wheel, Spoke Type, with Rim Strip (For 10.00" x 36" Rubber Tires) Wheel, Spoke Type, with Rim Strip (For 10.00" x 36" Rubber Tires) Wheel, Spoke Type, with Rim Strip (For 10.00" x 36" Rubber Tires) Wheel, Spoke Type, with Rim Strip (For 10.00" x 36" Rubber Tires) Wheel, Spoke Type,		er	NAME AND DESCRIPTION	Serial	Number	Pla
A 2466 R AA 385 R Wheel, Soke Type (For 9.00" x 36" x 10ber Tires) Wheel and 11.25" x 24" or 12.75" x 24" Rubber Tires) Wheel and 10.00" x 36" and 11.25" x 24" subber Tires)  AA 1002 R AA 1003 R AA 1004 R AA 1005 R AA 1007 R AA 1000 R AA 1007 R AA 1007 R AA 1007 R AA 1000 R AA 1007 R AA 1007 R AA 1007 R AA 1000 R AA 1007 R AA 1007 R AA 1000 R AA 1007 R AA 1007 R AA 1000 R AA 1007 R AA 1000 R AA 1007 R AA 1007 R AA 1000 R A	_			A, AN, AW	AR, AO	No
A 2466 R AA 385 R Wheel, Soke Type (For 9.00" x 36" x 10ber Tires) Wheel and 11.25" x 24" or 12.75" x 24" Rubber Tires) Wheel and 10.00" x 36" and 11.25" x 24" subber Tires)  AA 1002 R AA 1003 R AA 1004 R AA 1005 R AA 1007 R AA 1000 R AA 1007 R AA 1007 R AA 1007 R AA 1000 R AA 1007 R AA 1007 R AA 1007 R AA 1000 R AA 1007 R AA 1007 R AA 1000 R AA 1007 R AA 1007 R AA 1000 R AA 1007 R AA 1000 R AA 1007 R AA 1007 R AA 1000 R A			REAR WHEELS—Continued			
### AA 391 R ### AA 917 R ### AA 937 R ### AA 938 R ### AA 938 R ### AA 945 R ### AA 945 R ### AA 945 R ### AA 945 R ### AA 946 R ### AA 946 R ### AA 1002 R ### AA 1002 R ### AA 1002 R ### AA 1002 R ### AA 1003 R	H	$66 \mathbf{R} \mid \text{Hub}$	Wheel (Use with JD1249 R Disk Type Wheel)	488000-		20
## Wheel and 11.25" x 24" or 12.75" x 24" Rubber Tires)  Wheel, Cast Disk, A1272 R with Demountable Rim. (For 11.25" x 24" and 12.75" x 24" Rubber Tires). Rim., Demountable, with Side Ring (For A1282 R Cast Wheels and 9.00" x 36" Rubber Tires). Rim., Demountable, with Side Ring (For A1282 R Cast Wheel and 10.00" x 36" Rubber Tires). Wheel, Cast Disk, A1272 R, For 11.25" x 24" and 12.75" x 22" Rubber Tires). Wheel, Cast Disk, A1272 R, For 11.25" x 24" and 12.75" x 24" Rubber Tires). Side Ring, Demountable Rim (For A1282 R Cast Wheels and 9.00" x 36" and 11.25" x 36" Rubber Tires). Side Ring, Demountable Rim (For A1282 R Cast Wheels and 10.00" x 36" and 11.25" x 36" Rubber Tires). Side Ring, Demountable Rim (For A1282 R Cast Wheel and 10.00" x 36" and 11.25" x 36" Rubber Tires). Wheel, Spoke Type, with Rim Strip (For 10.00" x 36" and 11.25" x 36" Rubber Tires). Wheel, Spoke Type, with Rim Strip (For 10.00" x 36" and 11.25" x 36" Rubber Tires). Wheel, Spoke Type, with Rim Strip (For 10.00" x 36" and 11.25" x 36" Rubber Tires). Wheel, Spoke Type, with Rim Strip (For 10.00" x 36" and 11.25" x 36" Rubber Tires). Wheel, Spoke Type, with Rim Strip (For 10.00" x 36" and 11.25" x 36" Rubber Tires). Wheel, Spoke Type, with Rim Strip (For 9.00" x 36" and 11.25" x 36" Rubber Tires). Wheel, Spoke Type, with Rim Strip (For 9.00" x 36" and 11.25" x 36" Rubber Tires). Wheel, Spoke Type, with Rim Strip (For 9.00" x 36" and 11.25" x 36" Rubber Tires). Wheel, Spoke Type, with Rim Strip (For 9.00" x 36" and 11.25" x 36" Rubber Tires). Wheel, Spoke Type, with Rim Strip (For 9.00" x 36" and 11.25" x 36" Rubber Tires). Wheel, Spoke Type, with Rim Strip (For 9.00" x 36" and 11.25" x 36" Rubber Tires). Wheel, Spoke Type, with Rim Strip (For 9.00" x 36" and 11.25" x 36" Rubber Tires). Wheel, Spoke Type, with Rim Strip (For 9.00" x 36" and 11.25" x 36" Rubber Tires). Wheel, Spoke Type, with Rim Strip (For 9.00" x 36" and 11.25" x 36" Rubb	W	85 R   Who	el, Spoke Type (For 9.00" x 36" Rubber Tires)	410000-459999		20
Tires   Wheel   Cast Disk, A1272 R with Demountable Rim. (For 11.25" x 24" and 12.75" x 24" Rubber Tires   Cast Wheels and 9.00" x 36" Rubber Tires   Cast Wheel and 10.00" x 36" Rubber Tires   Cast Wheel and 9.00" x 36" Rubber Tires   Cast Wheel and 9.00" x 36" Rubber Tires   Cast Wheel and 10.00" x 36" and 11.25" x 36" Rubber Tires   Cast Wheel and 10.00" x 36" and 11.25" x 36" Rubber Tires   Cast Wheel and 10.00" x 36" and 11.25" x 36" Rubber Tires   Cast Wheel and 10.00" x 36" and 11.25" x 36" Rubber Tires   Cast Wheel Spoke Type, with Rim Strip (For 10.00" x 36" and 11.25" x 36" Rubber Tires   Cast Wheel Cast Disk, A1815 R, with Studs and Nuts (For 9.00" x 36" 10.00" x 36" and 11.25" x 36" Rubber Tires   Cast Wheel Cast Disk, A1815 R, with Studs and Nuts (For 9.00" x 36", 10.00" x 36" and 11.25" x 36" Rubber Tires   Cast Wheel Cast Disk, A2366 R, with Studs and Nuts (For 9.00" x 36", 10.00" x 36" and 11.25" x 36" Rubber Tires   Cast Wheel Cast Disk, A2366 R, with Studs and Nuts (For 9.00" x 36", 10.00" x 36" and 11.25" x 36" Rubber Tires   Cast Wheel Rubber Tires   Cast Rubber Tir	K	I' K   Kim	heel and $11.25'' \times 24''$ or $12.75'' \times 24''$ Rubber			
AA 945 R AA 1002 R AA 1002 R AA 1003 R AA 1004 R AA 1005 R AA 1005 R AA 1005 R AA 1007 R AA 1007 R AA 1007 R AA 1008	\ \mathbb{\pi}	T	res)		250000-	20
Wheels and 9.00" x 36" Rubber Tires   10000-487999   100000-487999   100000-487999   10000-487999   10000-487999   10000-487999   10000-487	1	1)	or $11.25'' \times 24''$ and $12.75'' \times 24''$ Rubber Tires)		250000-	20
Wheel and 10.00" x 36" Rubber Tires   Wheel and 10.00" x 36" Rubber Tires   Loon		W	heels and 9.00" x 36" Rubber Tires)	410000-487999		21
A 1078 R  Wheel, Cast Disk, A1324 R, with Studs and Nuts. (For 11.25" x 24" Rubber Tires) (AR only)  Wheel, Cast Disk, A1272 R. (For 11.25" x 24" and 12.75" x 24" Rubber Tires).  Wheel, Cast Disk, A1272 R. (For 11.25" x 24" and 12.75" x 24" Rubber Tires).  Wheel Cast Disk, A1272 R. (For 11.25" x 24" and 12.75" x 24" Rubber Tires).  Wheel Cast Disk, A1272 R. (For 11.25" x 24" and 12.75" x 24" Rubber Tires).  Wheel Spoter Disk, A1282 R. with Studs and Nuts. (For 9.00" x 36" and 11.25" x 36" Rubber Tires).  Side Ring, Demountable Rim (For A1282 R Cast Wheel and 10.00" x 36" and 11.25" x 36" Rubber Tires).  Side Ring, Demountable Rim (For A1282 R Cast Wheel And 11.25" x 36" Rubber Tires).  Wheel, Spote Type, with Rim Strip (For 10.00" x 36" and 11.25" x 36" Rubber Tires).  Wheel, Spote Type, with Rim Strip (For 9.00" x 36" and 11.25" x 36" Rubber Tires).  Wheel, Spote Type, with Rim Strip (For 10.00" x 36" and 11.25" x 36" Rubber Tires).  Wheel, Spote Type, with Rim Strip (For 10.00" x 36" and 11.25" x 36" Rubber Tires).  Wheel, Spote Type, with Rim Strip (For 10.00" x 36" and 11.25" x 36" Rubber Tires).  Wheel, Spote Type, with Rim Strip (For 10.00" x 36" and 11.25" x 36" Rubber Tires).  Wheel, Spote Type, with Rim Strip (For 10.00" x 36" and 11.25" x 36" Rubber Tires).  Wheel, Spote Type, with Rim Strip (For 10.00" x 36" and 11.25" x 36" Rubber Tires).  Wheel, Spote Type, with Rim Strip (For 10.00" x 36" and 11.25" x 36" Rubber Tires).  Wheel, Spote Type, with Rim Strip (For 10.00" x 36" and 11.25" x 36" Rubber Tires).  Wheel, Spote Type, with Rim Strip (For 10.00" x 36" and 11.25" x 36" Rubber Tires).  Wheel, Spote Type, with Rim Strip (For 10.00" x 36" and 11.25" x 36" Rubber Tires).  Wheel, Cast Disk, A1226 R Cast Wheel (For 42366 R Cast Wheel, Rear (For 41282 R Cast Wheel).  101.125" x 24" Rubber Tires).  Wheel, Cast Disk, A1226 R Cast Wheel.  101.125" x 24" Rubber Tires).  Wheel, Rear (For 41282 R Cast Wheel).  101.125" x 24" Rubber Tires).  101.125" x 24" Rubber Tires).  101.125" x 24" Rubber Tires).  101.1	1	W	heel and 10.00" x 36" Rubber Tires)	410000-487999		21
March   Cast Disk, A1272 R. (For 11.25" x 24" and 12.75" x 24" Rubber Tires)	W	1)	or 11.25" x 24" and 12.75" x 25" Rubber Tires)			
12.75" x 24" Rubber Tires    250000-    25	W	37 R   Whe	el, Cast Disk, A1272 R. (For 11.25" x 24" and		250000-	20
A 1261 R   (For 9.00" x 36" and 11.25" x 36" Rubber Tires)   Side Ring, Demountable Rim (For A1282 R Cast Wheels and 9.00" x 36" Rubber Tires) (Specify Manufacturer's Name and Number as Stamped on Rim)   A 1409 R   Side Ring, Demountable Rim (For A1282 R Cast Wheel and 10.00" x 36" and 11.25" x 36" Rubber Tires) (Specify Manufacturer's Name and Number as Stamped on Rim)   Wheel, Spoke Type, with Rim Strip (For 10.00" x 36" and 11.25" x 36" Rubber Tires)   Wheel, Spoke Type, with Rim Strip (For 10.00" x 36" Rubber Tires)   Wheel, Spoke Type, with Rim Strip (For 9.00" x 36" and 11.25" x 36" Rubber Tires)   Wheel, Spoke Type, with Rim Strip (For 9.00" x 36" and 11.25" x 36" Rubber Tires)   Wheel, Spoke Type, with Rim Strip (For 10.00" x 36" and 11.25" x 36" Rubber Tires)   Wheel, Cast Disk, A2366 R, with Studs and Nuts (For 9.38 Rubber Tires)   Rim with Driver, Demountable (For 9-38 Rubber Tires)   Wheel, Spoke Type, with Rim Strip   Wheel, With 11-38 6-ply Rubber Tires)   Wheel, Cast Disk, B684 R, with Studs and Nuts (For 11.25" x 24" Rubber Tires)   Wheel, Cast Disk, B684 R, with Studs and Nuts (For 11.25" x 24" Rubber Tires)   Wheel, Cast Disk, B684 R, with Studs and Nuts (For 11.25" x 24" Rubber Tires)   Wheel, Cast Disk, B684 R, with Studs and Nuts (For 11.25" x 24" Rubber Tires)   Wheel, Rear (50" x 6"), Flat Tire   Wheel, Rear, 50" x 6", Flat Tire   Wheel, Rear, Sweleton Type   Wheel, Rear, Sweleton Type   Wheel, Rear, Skeleton Type   Wheel, Rear, Skeleton Rear Wheel   Rear (42-3)4" x 10"), Flat Tire   Wheel, Rear, Skeleton Rear Wheel   Rear (40000-487999   Wheel, Rear, Skeleton Rear Wheel   Rear (40000-487999   Rear Wheel   Rear, Skeleton Rear Wheel   Rear (40000-487999   Rear Rear Wheel   Rear (40000-487999   Rear Rear Wheel   Rear (400000-487999   Rear Rear Wheel   Rear (40000-487999   Rear Rear Wheel   Rear (400000-487		12	.75" x 24" Rubber Tires)		250000-	20
A 1409 R   Wheels and 9.00" x 36" kmbber Tires) (Specify Manufacturers Name and Number as Stamped on Rim).   Wheel and 10.00" x 36" and 11.25" x 36" Rubber Tires) (Specify Manufacturers Name and Number as Stamped on Rim).   Wheel, Spoke Type, with Rim Strip (For 10.00" x 36" and 11.25" x 36" and 11.25" x 36" and 11.25" x 36" kmbber Tires)   Wheel, Spoke Type, with Rim Strip (For 10.00" x 36" and 11.25" x 36" Rubber Tires)   Wheel, Spoke Type, with Rim Strip (For 9.00" x 36" and 11.25" x 36" Rubber Tires)   Wheel, Spoke Type, with Rim Strip (For 9.00" x 36" and 11.25" x 36" Rubber Tires)   Wheel, Spoke Type, with Rim Strip (For 10.00" x 36" and 11.25" x 36" Rubber Tires)   Wheel, Spoke Type, with Rim Strip (For 10.00" x 36" and 11.25" x 36" Rubber Tires)   Wheel, Cast Disk, A2366 R, with Studs and Nuts (For 9.38, 10-38 and 11-38 Rubber Tires)   Wheel, Spoke Type, with Rim Strip. (For 9.38 Rubber Tires)   Wheel, Spoke Type, with Rim Strip. (For 9.38 Rubber Tires)   Wheel, Cast Disk, B684 R, with Studs and Nuts (For 11.25" x 24" Rubber Tires)   Wheel, Cast Disk, B684 R, with Studs and Nuts (For 11.25" x 24" Rubber Tires)   Wheel, Cast Disk, B684 R, with Studs and Nuts (For 11.25" x 24" Rubber Tires)   Wheel, Cast Disk, B684 R, with Studs and Nuts (For 11.25" x 24" Rubber Tires)   Wheel, Rear (50" x 6"), Flat Tire   Wheel, Rear (42-3/4" x 10"), Flat Tire   Wheel, Rear (42-3/4" x 10"), Flat Tire   Wheel, Rear, Seleton Type   Wheel, Rear, Seleton Rear Wheel   Spacer, Skeleton Rear Wheel Cast Lug (3/4" x 3")   488000		( F	or $9.00'' \times 36''$ and $11.25'' \times 36''$ Rubber Tires)	410000-459999		21
Manuacturer's Name and Number as Stamped on Rim).  Side Ring, Demountable Rim (For A1282 R Cast Wheel and 10.00" x 36" and 11.25" x 36" Rubber Tires) (Specify Manufacturer's Name and Number as Stamped on Rim).  Wheel, Spoke Type, with Rim Strip (For 10.00" x 36" and 11.25" x 36" Rubber Tires).  Melel, Spoke Type, with Rim Strip (For 9.00" x 36" and 11.25" x 36" Rubber Tires).  Wheel, Spoke Type, with Rim Strip (For 9.00" x 36" and 11.25" x 36" Rubber Tires).  Wheel, Spoke Type, with Rim Strip (For 9.00" x 36" and 11.25" x 36" Rubber Tires).  Wheel, Spoke Type, with Rim Strip (For 10.00" x 36" and 11.25" x 36" Rubber Tires).  Wheel, Spoke Type, with Rim Strip (For 10.00" x 36" and 11.25" x 36" Rubber Tires).  Wheel, Spoke Type, with Rim Strip (For 9.38 Rubber Tires).  Wheel, Spoke Type, with Rim Strip (For 9.38 Rubber Tires).  Wheel, Spoke Type, with Rim Strip (For 9.38 Rubber Tires).  Wheel, Spoke Type, with Rim Strip (For 9.38 Rubber Tires).  Rim with Driver, Demountable (For 9.38 Rubber Tires).  Wheel, Spoke Type, with Rim Strip (For 9.38 Rubber Tires).  Rim with Driver, Demountable (For 9.38 Rubber Tires).  Rim with Driver, Demountable (For A2366 R Cast Wheel with 11-38 8-ply Rubber Tires).  Rim with Driver, Demountable (For A2366 R Cast Wheel with 11-38 8-ply Rubber Tires).  Rim with Driver, Demountable (For A2366 R Cast Wheel with 11-38 8-ply Rubber Tires).  Rim with Driver, Demountable (For A2366 R Cast Wheel with 11-38 8-ply Rubber Tires).  Rim with Driver, Demountable (For A2366 R Cast Wheel with 11-38 8-ply Rubber Tires).  Rim with Driver, Demountable (For A2366 R Cast Wheel with 11-38 8-ply Rubber Tires).  Rim with Driver, Demountable (For A2366 R Cast Wheel Wheel, Rear (For X 24" Rubber Tires).  Rim with Driver, Demountable (For A2366 R Cast Wheel Rubber Tires).  Rim with Driver, Demountable (For A2366 R Cast Wheel Rubber Tires).  Rim with Driver, Demountable (For A2366 R Cast Wheel Rubber Tires).  Rim with Driver, Demountable (For A2366 R Cast Wheel Rubber Tires).  Rim with Driver, Demountable (For	Si	l W	heels and 9.00" x 36" Rubber Tires) (Specify)			
Side Ring, Demountable Rim (For A1282 R Cast Wheel and 10.00" x 36" and 11.25" x 36" Rubber Tires) (Specify Manufacturer's Name and Number as Stamped on Rim).		[	anufacturer's Name and Number as Stamped on	44.0000		
Wheel and 10.00" x 36" and 11.25" x 36" Rubber Tires)	Si	9 R   Side	Ring, Demountable Rim (For A1282 R. Cast	410000-		21
A 1433 R A 1437 R Wheel, Spoke Type, with Rim Strip (For 10.00" x 36" and 11.25" x 36" Rubber Tires). Wheel, Cast Disk, A1815 R, with Studs and Nuts (For 9.00" x 36", Rubber Tires). Wheel, Spoke Type, with Rim Strip (For 9.00" x 36" Rubber Tires). Wheel, Spoke Type, with Rim Strip (For 10.00" x 36" Rubber Tires). Wheel, Spoke Type, with Rim Strip (For 10.00" x 36" A3200 R A 2320 R A 2478		W	heel and $10.00''$ x $36''$ and $11.25''$ x $36''$ Rubber			
Neel, Spoke Type, with Rim Strip (For 10.00" x 36" and 11.25" x 36" Rubber Tires).		as	Stamped on Rim)	410000-		21
Wheel, Cast Disk, A1815 R, with Studs and Nuts (For 9.00" x 36", 10.00" x 36" and 11.25" x 36" Rubber Tires).	W		el, Spoke Type, with Rim Strip (For 10.00" x 36" d 11.25" x 36" Rubber Tires	410000 450000		00
Rubber Tires    Wheel, Spoke Type, with Rim Strip (For 9.00" x 36" Rubber Tires    Wheel, Spoke Type, with Rim Strip (For 10.00" x 36" and 11.25" x 36" Rubber Tires    Wheel, Cast Disk, A2366 R, with Studs and Nuts (For 9-38, 10-38 and 11-38 Rubber Tires    Rim with Driver, Demountable (For 9-38 Rubber Tires    Wheel, Spoke Type, with Rim Strip    A88000	W	$7 \mathbf{R} \mid \mathbf{Wh} \epsilon$	el. Cast Disk. A1815 R. with Stude and Nuts	410000-455555		20
Wheel, Spoke Type, with Rim Strip (For 9.00" x 36" Rubber Tires).		R	bber Tires)	460000-487999		22
Wheel, Spoke Type, with Rim Strip (For 10.00" x 36" and 11.25" x 36" Rubber Tires)	W	ZK Whe	el, Spoke Type, with Rim Strip (For 9.00" x 36" lbber Tires).			21
Wheel, Cast Disk, A2366 R, with Studs and Nuts (For 9-38, 10-38 and 11-38 Rubber Tires)	W	7 R   Whe	el, Spoke Type, with Rim Strip (For 10.00" x 36"			
Rim with Driver, Demountable (For 9-38 Rubber Tires).   488000-	W	8 <b>R</b>   Whe	el, Cast Disk, A2366 R. with Stude and Nuts			21
### Wheel, Spoke Type, with Rim Strip  ### Wheel with 11-38 6-ply Rubber Tires).  ### Wheel with 11-38 6-ply Rubber Tires).  ### Wheel, Cast Disk, B684 R, with Studs and Nuts (For 11.25" x 24" Rubber Tires).  ### Clamp, Rim (For A1282 R Cast Wheel).  ### Bolt without Nut, Rear Wheel.  ### Bolt without Nut, Rear Wheel.  ### Bolt, Disk Type Rear Wheel JD1249 R, to Hub A2466 R.  ### Wheel, Rear (50" x 6"), Flat Tire.  ### Wheel, Rear (42-3/4" x 10"), Flat Tire.  ### Wheel, Rear, Skeleton Type  ### 229 R Wheel, Rear, Skeleton Type  ### 230" R Wheel, Rear, 50" x 6", Flat Tire.  ### 240000-459999  ### Wheel, Rear, 50" x 6", Flat Tire.  ### 250000-  ### 2500	Ri	0 R   Rim	with Driver, Demountable (For 9-38 Rubber			21
Rim with Driver, Demountable (For A2366 R Cast Wheel with 11-38 6-ply Rubber Tires).   488000-	W	1 R   Whe	el, Spoke Type, with Rim Strip		•••	$\frac{22}{20}$
Wheel, Cast Disk, B684 R, with Studs and Nuts (For 11.25" x 24" Rubber Tires)	Ri	8 K   Rim	with Driver, Demountable (For A2366 R Cast)			
11.25" x 24" Rubber Tires   250000-	W	3 <b>K</b>   Whe	el. Cast Disk. B684 R. with Stude and Nuts (For	488000-		22
1716 R   Clamp, Rim   Stud, Rim Clamp to Rear Wheel   Stud, Rim Clamp to Rear Wheel   Stud, Rim Clamp to Rear Wheel   JD1249 R, to Hub   A2466 R.   Wheel, Rear (50" x 6"), Flat Tire   410000-459999   Meel, Rear, Skeleton Type   460000-487999   Meel, Rear, Skeleton Type   460000-487999   Meel, Rear, Skeleton Type   460000-487999   Meel, Rear, Skeleton Type   488000-487999   Meel, Rear, Skeleton Type   Meel, Rear, Skeleton Type   488000-487999   Meel, Rear, Skeleton Type   Meel, Rear, Skeleton Type   488000-48		11	25" x 24" Rubber Tires)			20
Clamp, Rim	В	6 K   Bolt	without Nut, Rear Wheel			$\frac{20}{20}$
16 R	CI	6 R   Clan	p, Rim			$\frac{20}{20}$
1214 R Wheel, Rear (50" x 6"), Flat Tire.	St	2 R Stud 6 R Bolt	Rim Clamp to Rear Wheel	••••	250000-	20
1214 R   Wheel, Rear (50" x 6"), Flat Tire		A2	466 R	488000-		20
1226 k   Wheel, Rear, Skeleton Type	W	<b>4 R</b>   Whe	l, Rear (50" x 6"), Flat Tire			$\overline{17}$
1230 R   Wheel, Rear, 50" x 6", Flat Tire   460000-487999   488000-487999   488000-48799   488000-	W	7 K Whe	1, Rear (42-3/4" x 10"), Flat Tire	:::	250000-	19
1246 R   Wheel, Rear, Skeleton Type   460000-487999   488000-	777	9 R Who	d Room 50" w 6" Flot Time		•••	18
1247 R   Wheel, Rear, 50" x 6", Flat Tire	w	O'R Whe	Rear Skeleton Type			17
1247 R       Wheel, Rear, Skeleton Type       488000-         1249 R       Wheel, Rear, Disk with Rim (For 9-38 Rubber Tires)       488000-         1706 R       REAR WHEEL EQUIPMENT         1706 R       Washer, Button Lug       410000-         684 R       Lug, Cast, Skeleton Rear Wheel       410000-         685 R       Spacer, Skeleton Rear Wheel Cast Lug       410000-         686 R       Bolt, Skeleton Rear Wheel Cast Lug (3/4" x 3")       410000-         Lock Washer, Skeleton Rear Wheel Cast Lug (Special)       410000-	ŵ	6 R Whe	l. Rear, 50" x 6" Flat Tire			19
Wheel, Rear, Disk with Rim (For 9-38 Rubber Tires)   488000-	ŵ		l. Rear. Skeleton Type			$\frac{17}{19}$
REAR WHEEL EQUIPMENT   410000-   250000-   100000-   1	W	9 R   Whe	el, Rear, Disk with Rim (For 9-38 Rubber		••••	
1706 R       Washer, Button Lug       410000-       250000-         684 R       Lug, Cast, Skeleton Rear Wheel       410000-       10000-         685 R       Spacer, Skeleton Rear Wheel Cast Lug       410000-       10000-         686 R       Bolt, Skeleton Rear Wheel Cast Lug       410000-       10000-         687 R       Lock Washer, Skeleton Rear Wheel Cast Lug       410000-		111		488000-	••••	20
684 R         Lug, Cast, Skeleton Rear Wheel         410000-           685 R         Spacer, Skeleton Rear Wheel Cast Lug         410000-           686 R         Bolt, Skeleton Rear Wheel Cast Lug (3/4" x 3")         410000-           687 R         Lock Washer, Skeleton Rear Wheel Cast Lug (Special)         410000-	<b>TX7</b>	6 R West	REAR WHEEL EQUIPMENT	410000	270000	
685 R Spacer, Skeleton Rear Wheel Cast Lug . 410000- 686 R Bolt, Skeleton Rear Wheel Cast Lug (3/4" x 3") . 410000- 687 R Lock Washer, Skeleton Rear Wheel Cast Lug (Special) 410000-						19
686 R   Bolt, Skeleton Rear Wheel Cast Lug (3/4" x 3") 410000- 687 R   Lock Washer, Skeleton Rear Wheel Cast Lug (Special) 410000-	Sn		or Skeleton Rear Wheel Cost Luc			18
687 R   Lock Washer, Skeleton Rear Wheel Cast Lug (Special) 410000-	Br	6 R   Bolt	Skeleton Rear Wheel Cast Lug (2/4" v 2//			18
	Lo	7 R   Lock	Washer, Skeleton Rear Wheel Cost Lug (Special)			18
808 R   Support for AA483 R Road Band 410000-	Su	8 R   Supr	ort for AA483 R Road Band		• • • • • • • • • • • • • • • • • • • •	18 19
840 R Extension Pim Door Wheel (6/1)	Ex		asion Rim. Rear Wheel (6")			18
1062 R   Support, Rear Wheel, to Road Band Support   250000-	Su	2 R   Supp	ort, Rear Wheel, to Road Band Support.	110000		19
1298 R   Lug, Spud	Lu	8 R   Lug.	Spud	410000-		18

<sup>\*</sup>Repairs for AR tractors equipped with rear wheel brakes.

Part	NAME AND DESCRIPTION		Number	Pla
Number	WAND MAD DISCOULTED.	A, AN, AW	AR, AO	
	REAR WHEEL EQUIPMENT—Continued			
A 1533 R	Extension Rim Skeleton Type Wheel.	410000-		13
A 1534 R	Lug Skeleton Type Wheel Extension Rim	410000-		13
A 1828 R	Hook Bolt, used with A 1826 R Wheel Weights	410000-		
AA 483 R	Road Band with Supports	410000-	250000-	
AA 899 R	Mud Guard, Rear Wheel			1
AC 649 R	Lug, Cast Cone	410000-	250000-	1
AC 918 R	Road Band with Supports	410000	250000-	
B 1563 R	Hook Bolt (Use with D2628 R Wheel Weight)	410000-		1
C 744 R	Washer, Hook Bolt (2" Outside Diameter 13/16" In-	410000		1
	side Diameter)	410000-		-
C 744 R	Washer, Rear Wheel Support to Road Band Support Bolt (2" Outside Diameter, 13/16" Inside Diameter)	410000-	250000-	1
C 4007 D	Extension Rim, Drive Wheel (6")	410000-	250000-	li
C 1027 R C 1030 R	Clip, Rear Wheel Extension Rim	410000-	250000-	li
C 1030 R C 1294 R	Grouser, Meadow (Channel), R. H.		1	
C 1295 R	Grouser, Meadow (Channel), L. H.		1	]
C 1517 R	Bolt with Nut, Sand Lug (3/4" x 2-1/4")	410000-	250000-	:
C 1646 R	Lug Button	410000-	250000-	1:
2147 R	Lug, Button Support, for AC918 R Road Band	·	250000-	1:
2148 R	Support, Rear Wheel, to Road Band Support	410000-		
2199 R	Lug, Sand	410000-	250000-	
D 233 R	Lug. Spade, 4" High	410000-	250000-	
D 411 R	Bolt. Spade Lug $(3/4'' \times 1-7/8'')$	410000-	250000-	
0 411 R	Rolt Road Band Support to Rear Wheel Support	410000-	250000~	
D 411 R	Bolt, Rear Wheel Support to Rear Wheel (Road			
	Band)	410000-	250000-	
D 530 R	Grouser (2-1/4" x 2-1/4" x 5/16" x 22"), R. H	<b></b>		
D 531 R	Grouser (2-1/4" x 2-1/4" x 5/16" x 22"), L. H. Grouser (2-1/4" x 2-1/4" x 5/16" x 16"), R. H.			
D 574 R	Grouser $(2-1/4'' \times 2-1/4'' \times 5/16'' \times 16'')$ , R. H.	410000-	250000-	
D 575 R	Grouser $(2-1/4'' \times 2-1/4'' \times 5/16'' \times 16'')$ , L. H	410000-	250000-	
D 938 R	Washer, Spade Lug and Sand Lug	410000-	250000-	
D 1078 R	Lug, Spade (5" High)	410000-	250000-	
D 1283 R	Lug, Spade, "A" Shape (5" High)	410000-	250000- 250000-	
D 2121 R	Lug, Spade, Heavy Duty (5" High).	410000- 410000-	250000-	
D 2184 R	Hook Bolt with Nut for Inner Rear Wheel Weight	410000-	250000-	1
D 2447 R	Lug, Spade, Heavy Duty (4" High).	410000-	200000	'
D 2629 R	Washer, Wheel Weight Bolt (1-7/16" Outside Diameter, 25/32" Inside Diameter)	410000	250000-	
		410000	200000	1
	WHEEL SCRAPERS	44.0000		١.
1705 R	Washer, Front Wheel Scraper (A only)	410000-		- 1
A 651 R	Bracket, Front Wheel Scraper	410000-		
A 652 R	Blade, Front Wheel Scraper (A only)	410000-		- 1
A 1084 R	Bracket, Scraper, Rear Wheel, R. H	410130-		
A 1085 R	Bracket, Scraper, Rear Wheel, L. H	410130-		
A 1090 R	Spacer, Scraper Bracket, Rear Wheel.  Bar, Scraper, Rear Wheel, R. H. and L. H.	410100-	252100 252601	1
A 1265 R	Bar, Scraper, Kear Wheel, K. H. and L. H.		252199-252691	-
A 1266 R	Blade, Scraper, Rear Wheel.  Bar, Scraper, Extension, Rear Wheel.	· · · · · · · · · · · · · · · · · · ·	252199-	
A 1267 R	Bar, Scraper, Extension, Rear Wheel Bar, Scraper, Rear Wheel, R. H		252692-	
A 1357 R	Bar, Scraper, Rear Wheel, L. H		252692-	1
A 1358 R AA 399 R	Scraper, Front Wheel, Complete (A only).	410000-		
AA 700 R	Holder, A1087 R, Scraper Blade, Rear Wheel	410130-		
AA 701 R	Blade, Complete, Scraper, Rear Wheel	410130-		
C 264 R	Holder, Scraper Blade.		252199-	1
E 2229 R	Stud, Scraper Bracket, Rear Wheel	410130-	<b></b>	.
	EMERGENCY BRAKE (AR ONLY)		250000-	
A 133 R	Washer on Differential ShaftSpring, Brake Lever		250000-	
A 348 R	Gasket, Differential Quill (Thin)		250000-	
A 406 R	Gasket, Brake Housing Opening Cover to Case		250000-	1
A 413 R	Shim Differential Regring Quill Steel (Thick)	1	. 250000-	1
A 610 R A 611 R	Shim, Differential Bearing Quill, Steel (Thick)		250000-	
	Gasket, Differential Bearing Quill (Thick)	1	250000-	
A 612 R A 973 R	Shaft, Brake Band Lever	1	250000-	ł
A 975 R	Retainer, Brake Housing Felt	1	250000-	
- 310 D	Drum, Brake	1	250000-	
	End, Brake Band Adjusting	1	250000-	
A 976 R		,		
A 976 R A 981 R	Lining Broke Band		250000-	
A 976 R A 981 R A 982 R	Lining Brake Band	1 <b></b>	.   250000-	
A 976 R A 981 R A 982 R A 983 R	Lining, Brake Band. Nut, Brake Band Adjusting		250000- 250000- 250000-	
A 976 R A 981 R A 982 R	Lining Brake Band		250000- 250000- 250000-	İ

Part	NAME AND DESCRIPTION	Serial 1	Number	Plate
Number	NAME AND DESCRIPTION	A, AN, AW	AR, AO	No.
A 989 R AA 582 R AA 583 R AA 586 R AA 610 R AA 664 R C 284 R C 1067 R D 1950 R D 1969 R JD 7759	EMERGENCY BRAKE (AR ONLY)—Continued Cover, Brake Housing Opening. Housing, A972 R, Brake, with Lever Shaft Lever, Brake Band. Brake Band with Lining. Pedal, A984 R, with Latch, Brake Support, Brake Lever. Washer, Felt, Brake Housing Yoke, Brake Operating Rod Pin, Brake Rod Yoke. Spring, Brake Band Adjusting End. Pin in Brake Band (Drilled). Alemite Fitting No. 1610, in Brake Housing.		250000- 250000- 250000- 250000- 250000- 250000- 250000- 250000-	22 22 22 22 22 22 22 22 22 22 22 22 22
27 R 88 R A 133 R A 134 R A 151 R A 151 R A 321 R A 348 R A 441 R A 441 R A 509 R A 441 R A 509 R A 1056 R A 1163 R A 1169 R A 116	DIFFERENTIAL BRAKES  Washer on Brake Latch Pivot. Pedal, Brake, R. H Pedal, Brake, L. H Washer, Brake Shaft Pinion. Pin, Brake Adjusting. Roller, Brake Shoe. Screw, Brake Adjusting. Shaft, Brake Lever. Cam, Brake. Spring, Brake Lever Gasket, Brake Housing to Transmission Case. Lining, Brake Shoe. Bushing, Brake Shaft. Guard, Brake Shaft Dust (Outer). Pinion, Brake Shaft. Pin, Brake Pedal (Drilled). Lever, Brake. Arm, Brake Lever Shaft. Rod, Brake Operating. Pinion, Brake Shaft (Outer). Washer, Brake Shaft (Inner). Washer, Brake Shaft (Inner). Washer on Brake Shaft (Inner). Washer on Brake Shaft (Inner). Shoe with Lining, Brake. Support, Brake Latch Housing, Brake Latch Housing, Brake, A508 R, with Bushing. Shaft and Drum, Brake. Pedal, A984 R, Brake, with Latch, R. H. and L. H. Shaft and Drum, Brake Oil Cup, Outer Brake Shaft Bearing. Housing, Brake, A1161 R, with Bushing and Oiler Pin, Break Shoe Roller, with Washers (Substitute for	410000- 410000- 410000- 410000- 410000- 410000- 410000- 410000- 410000- 410000- 410000- 410000- 410000- 410000- 424024- 424025- 424025- 424025- 424025- 424025- 424025- 410000- 410000- 410000- 410000- 410000- 410000- 410000- 410000- 410000- 410000- 410000- 410000- 410000- 410000- 410000- 410000- 410000-	250000- 250000- 250000- 250000- 250000- 250000- 250000- 250000- 250000- 250000- 250000- 250000- 250000- 250000- 250000- 250000- 250000-	22 22 22 22 22 22 22 22 22 22 22 22 22
AB 330 R B 305 R C 284 R C 1067 R C 2182 R D 136 R D 1821 R JD 7760 K 2525 R	A345 R). Support, Brake Latch Latch, Brake. Yoke, Brake Operating Rod. Pin, Brake Rod Yoke. Latch, Brake. Washer, Brake Shaft. Washer, Brake Shaft Pinion. Alemite Fitting No. 1612, Brake Housing. Pipe Plug in Brake Housing.	410000-464071 424025- 410000-424024 410000-424024	250000- 250000- 250000- 251486- 250000-251485 250000-251485 250000-	22 22 22 22 22 22 22 22 22 22 22
A 348 R A 676 R A 981 R A 983 R *A 1319 R *A 1321 R *A 1322 R *A 1363 R A 1364 R A 1365 R A 1366 R	REAR WHEEL BRAKES (AR ONLY) Spring, Brake Shoe Woodruff Key in Brake Cross Shaft. End, Brake Band Adjusting. Nut, Brake Band Adjusting. Pivot, Brake Pedal. Lining, Brake Band. Pedal, Brake. Pin, Brake Pedal Carrier, Brake Shoe. Screw, Brake Adjusting. Shaft, Brake Cam Pin, Brake Adjusting.		250000- 250000- 250000- 250000- 250000- 250000- 250000- 250000- 250000- 250000- 250000- 250000- 250000-	23 23 23 23 23 23 23 23 23 23 23 23 23 2

<sup>\*</sup>Repairs only for emergency brake on AR tractors equipped with rear wheel brakes.

Part		Serial N	lumber	P
Number	NAME AND DESCRIPTION	A, AN, AW	AR, AO	1
	REAR WHEEL BRAKES (AR ONLY)—Continued			
A 1368 R	Facing, Brake		250000-	
A 1369 R	Bracket, Brake Shaft, R. H	<b></b>	250000-	
A 1370 R	Bracket, Brake Shaft, L. H		250000-	
A 1371 R	Lever, Brake Cross Shaft		250000-	
A 1372 R	Shaft, Brake Cross	<b></b>	250000-	
A 1373 R	Lever, Brake Hand	<b> </b> .	250000-	
A 1374 R	Rod. Hand Lever Pawl	<b></b>	250000-	
A 1375 R	Latch Plate, Brake	<b></b>	250000-	
A 1459 R	Pedal, Brake, R. H		250000-	
A 1460 R	Pedal. Brake, L. H	<b></b>	250000-	
A 1461 R	Spring, Brake Pedal, R. H	<b></b>	250000-	
A 1462 R	Spring, Brake Pedal, L. H	<b></b>	250000-	
AA 610 R	Support, Brake Lever		2500 (	İ
AA 976 R	Spring, Brake Pedal, L. H Support, Brake Lever. Housing, A1318 R, Brake, with Pedal Pivot and Bear-			
	ing Cup	<b></b>	250000-	
AA 977 R	Band, Brake, with Lining	<b></b>	250000-	
AA 1043 R	Shoe, Brake, A1367 R, with Facing Bracket, A1370 R, Left Brake Shaft with Latch Plate	· · • • • • · · · · · · · · · · · · · ·	250000-	
AA 1046 R	Bracket, A1370 R, Left Brake Shaft with Latch Plate		250000-	
B 178 R	Pin, Brake Control Link		250000-	
8 639 R	Latch, Brake Pedal	. <b></b>	250000-	
886 R	Link, Brake Control	· • • • • • • • • • • • • • • • • • • •	250000-	ŀ
C 1224 R	Spring, Brake Pedal	. <b></b>	250000-	
D 1950 R	Spring, Brake Band Adjusting End	. <b></b>	250000-	- [
2594 R	Roller, Brake Shoe	. <b></b>	250000-	
D 2595 R	Pin. Brake Shoe Roller.	. <b></b>	250000-	ĺ
D 2596 R	Cam, Brake Pawl, Hand Lever		250000-	-
D 2606 R	Pawl, Hand Lever.		250000-	1
D 2608 R	Spring, Hand Lever Pawl Rod	· • • • • • • • • • • • • • • • • • • •	250000-	ł
D 2609 R	Button, Hand Lever Pawl Rod		250000-	i
	BROWN AND BROWN END SUPPORT			
A 077. TO	FRONT AXLE AND FRONT END SUPPORT Bushing, Front Axle Pivot Pin, Front (AW only)	410000-		
A 876 R	Bushing, Knuckle Pin (AW only)	410000-		
A 877 R	Busning, Knuckle Fin (AW only)	410000-		- 1
A 880 R	Pin, Front Axle Pivot, Front (AW only).		•••	- 1
A 881 R	Pin, Front Axle Pivot, Rear (AW only)	410000-		- 1
A 882 R	Bushing, Front Axle Pivot Pin, Rear (AW only)	410000-		- 1
A 887 R	U-Bolt, Front Axle (5/8") (AW only)	410000-		- 1
A 890 R	Washer, Front Wheel Knuckle Thrust (AW only)	410000-	050000	
A 950 R	Support, Front End	• • • • • • • • • • • • • • • • • • • •	250000-	
A 952 R	Axle, Front	•••	l	
A 955 R	Pin, Front Axle Pivot	410000-		- 1
A 1101 R	Bolt, Front Axle Lock (1" x 7-1/8") (AW only)	410,000-	050044	
A 1297 R	Eyebolt, Front End Support.	410000 450000	252644-	- 1
AA 296 R	Support, Front End (A only)	410000-476999		
AA 569 R	Radius Rods with Pivot	:::	250000-	
AA 631 R	Support, Front End (Except A)	410000-476999		
AA 633 R	Pivot Bracket, A1050 R, with Bushing, Front Axle			
	(AW only)	410000-		
AA 729 R	Housing, A1100 R, with Pivot Pin, Front Axle (AW	410000		
	only)	410000-	•••	
AA 730 R	Knee with Bushing and Pin, Front Axle (AW only)	410000-		
AA 1168 R	Knuckle with Spindle and Dust Excluder (AW only).	410000-	• • • • • • • • • • • • • • • • • • • •	
AA 1809 R	Support, Front End	477000-487999		
AA 2222 R	Support, Front End	488000-		
AB 411 R	Axle with Bearing Spacer, Front (A N only)	410000-	0.0000	
AD 452 R	Nut, Front Wheel Knuckle (Except A N).	410000-	250000-	
AD 1381 R	Knuckle, Front Wheel, with Bushing and Dust Ex-		0.0000	
	cluder	1 :::	250000-	
B 547 R	Spacer, Front Wheel Bearing (A N only)	410000-		
B 548 R	Nut, Front Axle Bearing Adjusting (A N only).	410000-		
B 549 R	Lock Plate, Front Axle Nut (A N only)	410000-		
B 550 R	Cap Screw, Front Axle Lock Plate, Special Dog Point		1	- 1
	$(3/8'' \times 1/2'')$ (A N only)	410000-		
B 551 R	Nut. Front Axle (A N only)	410000-		
B 817 R	Pin, Front Axle Pivot Pin to Front End Support			
	(Drilled)		252250-	
C 535 R	Nut, Front Axle (A N only)	410000-		
	Pin, Thrust Washer Anchor (AW only)	410000-	l	
		l .	0.50000	
D 186 R	Bushing, Radius Rod Pivot	• • • • · · · · · · · · ·	250000-	
D 186 R D 486 R	Bushing, Radius Rod Pivot.	•••	250000-	
D 186 R				

<sup>\*</sup>Repairs only for emergency brake on AR tractors equipped with rear wheel brakes.

Part		Serial N	umber	Plat
Number	NAME AND DESCRIPTION	A, AN, AW	AR, AO	No.
	FRONT AXLE AND FRONT END SUPPORT			
D 4504 D	Continued Pin, Spindle		250000-	23
D 1701 R D 1881 R	Cap, Knuckle Dust (4 used)		250000-	23
D 1888 R	Bushing, Front Wheel Knuckle (4 used)		250000-	23
D 1969 R	Pin, Front Axle Pivot Pin to Front End Support		250000-252249	24
JD 7759 R	Alemite Fitting No. 1610, in Front Axle and Knuckles		950000	00
JD 7760 R	(5 used) Alemite Fitting No. 1612, in Radius Rod Pivot		250000- 250000-	23 24
	FRONT WHEELS AND FRONT WHEEL EQUIPMENT			
27 R	Washer on Weight to Wheel Bolts (3 used) (Disk Type)	410000-	250000-	25
A 215 R	Band, Front Wheel Guide (1-1/2" High) (Except A N)			
A 777 R	Band, Front Wheel Guide (2" High) (Except A N).	410000-	. <b></b>	26
A 1132 R	Band, Front Wheel Guide (Half) (1-1/2" High) (2 used	410000		١.,
4 4550 5	per Wheel) (A N only)	410000- 410000-	250000-	
A 1556 R	Hook Bolt, Front Wheel Hub Cap (Disk Type)	410000-	250000- 250000-	$\begin{array}{ c c c c c c c c c c c c c c c c c c c$
A 1828 R AA 663 R	Felt Washer, Front Wheel (Except A N)	410000-	250000-	$\begin{vmatrix} 25 \\ 25 \end{vmatrix}$
AA 787 R	Wheel, Front, with Bearing Cups (A N only)	420660-		
AA 847 R	Wheel, Front, with Bearing Cups (For 7.50" x 10" or			"
	9.00" x 10" Rubber Tires) (A N only)			25
AA 1395 R	Hub with Bearing Cups, Front Wheel.		254515-	25
AA 1399 R	Hub with Bearing Cups, Front Wheel (Disk Type)	445995	•	
A A 440= =	(Except A N)	445325-	· · • • • • • • • • • • • • • • • • • •	25
AA 1407 R	Hub Cap with Alemite Fitting, Front Wheel (Disk Type) (Except A N)	445325-	254515-	25
AA 2345 R	Wheel, Front, with Bearing Cups, less Hub Caps (A only)	488000-	2010	
AB 474 R	Washer, Front Wheel, Felt (A N only)			
AC 119 R	Hub Cap with Alemite Fitting (Except A N).	410000-	250000-	25
AC 513 R	Hub, C391 R, with Bearing Races (A only)	410000-		
AC 847 R	Wheel, Front C334 R, with Bolts (A only)	410000-	· · • • • • • • • • • • • • • • • • • •	25
AC 885 R	Wheel, Front, with Bearing Cups, less Hub Cap (AW	410000-		25
AC 885 R	only). Wheel, Front, with Bearing Cup less Hub Cap (A only)	410000-487999		25
AC 1062 R	Wheel, Front, Spoke Type, with Bearing Cups and			1 20
HO 1002 10	Hub Cap (For 6.00" x 16" Rubber Tires).	<b></b>	250000-254514	25
AC 1088 R	Wheel. Front, Spoke Type, with Bearing Cups (For	410000 445004		
	5.50" x 16" or 5.25' x 16" Rubber Tires (Except A N)		050000	
AD 900 R	Wheel, Front, with Hub Cap and Bearing Cups	410000-	250000-	25
B 89 R C 677 R	Retainer, Front Wheel Felt (A N only) Gasket, Front Wheel Hub Cap (Except A N)	410000-	250000-	25
C 677 R C 1732 R	Band, Front Wheel Guide (2-1/2" High) (Except A N)	410000-		
C 2308 R	Rim. Front Wheel Extension (4" Wide) (A only)	410000-		
C 2309 R	Clip, Front Wheel Extension (use with C2308 R) (A			
	only)	410000-	************	
D 582 R	Rim, Front Wheel Extension (5" Wide) Clamp, Front Wheel Extension Rim to Wheel		250000-	26
D 583 R	Ulamp, Front Wheel Extension Rim to Wheel		250000- 250000	20
D 584 R	Washer, Front Wheel Extension Rim Clamp Retainer, Front Wheel Felt (Except A N).	410000-	250000- 250000-	2
D 635 R D 827 R	Washer on Front Wheel Weight Hook Bolt (3 used)	110000-	<b>200000</b>	4
J 021 10	(Spoke Type)	410000-	250000-	2
D 849 R	Band, Front Wheel Guide (Half) for Listed Corn (2)		050000	_
<b>D</b> 4055 =	used per Wheel).	<b></b>	250000-	20
D 1050 R	Band, Front Wheel Guide (Half) (3-1/2" High) for Listed Corn (2 used per Wheel)		250000-	2
D 1524 R	Band, Front Wheel Guide (2-1/2" High)		250000-	2
D 1551 R	Clamp, Front Wheel Weight.		250000-	$\frac{1}{2}$
JD 15 R	Bolt, Front Wheel, Hub Cap to Hub (For Disk Type			1
	wheel) (Except A.N)	410000-400400	250000-257176	3 2
JD 17 R	Bolt, Front Wheel Hub Cap to Hub (For Disk Type	400000	057177	_
TD 40.5	Wheel) (Except A N)	483260-	257177-	2
JD 18 R	Bolt, Front Wheel Spacer to Front Wheel Hub Disk and Rim, Front Wheel (For 5.50" x 16" Rubber	410000-		.
JD 1232 R	Tires) (Except A N)	445325-	254515-	2
JD 7216 R	Cone with Rollers, Front Wheel Outer Bearing (Ex-	110023		~
	cept A N)	410000-	250000-	2
	Cone with Rollers, Front Wheel R. H. and L. H.			_
JD 7222 H		410000-	<b></b>	2
	Bearings (A N only)	410000		1
JD 7222 H JD 7224 R	Cone with Rollers, Front Wheel Inner Bearing (Ex-			9
	Bearings (A N only)  Cone with Rollers, Front Wheel Inner Bearing (Except A N)  Cup, Front Wheel, R. H. and L. H. Bearings (A N	410000-		. 2

Part Number	NAME AND DESCRIPTION	Serial	Number	_ 1
		A, AN, AW	AR, AO	
	FRONT WHEELS AND FRONT WHEEL			
	EQUIPMENT—Continued			
D 7266 R	Cup, Front Wheel Outer Bearing (Except A N)	410000-	950000	
D 7270 R	Cup, Front Wheel Inner Bearing (Except A N)		250000-	
D 7759	Alemite Fitting No. 1610, Front Axle and Front Wheel	410000-	250000-	
2	Hub Cap	410000-	250000-	
		110000	200000-	
5 C D	PEDESTAL (F. A.W.)			
56 R	Quill, Steering Worm (Except AW)	410000-476999		
257 R	Cover, Steering Gear Housing.	410000 - 476999		
. 275 R	Retainer, Steering Shaft Cork (Except AW)	410000-476999	<b></b>	İ
. 283 R	Washer, Spindle, Lower (Steel)	410000-	<b></b>	
288 R	Gasket, Steering Worm Quill, Thick	410000-476999	<b></b>	
. 289 R	Gasket, Steering Worm Quill, Thin	410000-476999		
. 360 R	Spring, Steering Shaft Oil Seal (Except AW)	410000 - 476999		
377 R	Snap Ring, Steering Worm Quill (Except AW)	410000-476999	<b></b>	
394 R	Washer, Cork, Steering Shaft Worm Seal (Except AW)	410000 - 476999	<b></b>	
. 396 R	Packing, Spindle Adjusting Bushing	410000-	<b></b>	
. 435 R	Gasket, Steering Gear Housing Cover.			
490 R	Shim, Steering Spindle, Upper Bushing, Steering Spindle Eccentric.	410000-		
491 R 776 R	Stop Din Steering Spindle Eccentric	410000-		
	Stop Pin, Steering Sector (Except AW).	411583-	<b></b>	
875 R	Stop Pin, Steering Sector (AW only)	410000 - 476999	<b></b>	
877 R $1052 R$	Bushing, Pedestal Lower (1 used) (AW only)	410000-	· · • • • · · · · · · · · · · ·	
	Gasket, Steering Worm Quill (AW only).			
1129 R 1130 R	Washer, Spindle, Lower (Steel) (A N only)	410000-		
1130 R	Retainer, Spindle Lower (Cork) (A N only).	410000-		
1422 R	Washer, Spindle Lower (Cork) (A N only)	410000-		
1423 R	Washer, Spindle Lower (Cork) (A only)	439465-	• • • • • • • • • • • •	
1892 R	Cap, Spindle Lower (A only) Nut, Special Hex., on Pedestal Lower Implement At-	439465-		
1002 10	tachment Studs	460000-		
2002 R	Stop Pin, Steering Sector (AW only)	410000-		
2118 R	Cover, Steering Gear Housing.			
2158 R	Stud, Pedestal to Front End (2 used)			
A 381 R	Pedestal, A489 R, with Stud and Stop Pin (A only)	410000-459999		
A 632 R	Pedestal, A1047 R. with Bushing, Stop Pin and Rear-	110000 100000		
	ing Cups (AW only)	410000-476999		1
A 634 R	Quill, A1051 R, Steering Worm, with Bearing Cup			
A 756 R	(AW only).	410000-476999		
A 1612 R	Pedestal, A1128 R, with Stop Pin (A N only)	410000-476999		
A 1798 R	Pedestal, A1933 R, with Stud and Stop Pin (A only).	460000-476999		
AIIIOL	Pedestal, A2117 R, with Stop Pin and Bearing Cup (A only)	455000		
A 1830 R	Pedestal, A2169 R, with Stop Pin and Bearing Cup	477000-	· · • • • · · • • • • • • • • • • • • •	:
11 1000 10	(AW only)	477000		١.
A 2282 R	Pedestal, A2168 R, or A2450 R, with Stop Pin and	477000-	· · • • • · · · · · · · · · · · · ·	1
	Bearing Cup (A N only)	477000-		
33 R	Nut, Steering Shaft Packing (AW only)	440000		
33 R	Nut, Steering Shaft Packing (Except AW)			
1532 R	Stop Pin. Steering Sector (AW only)	477000-		
1564 R	Packing, Steering Shaft (Except AW)			
1564 R	Packing, Steering Shaft (AW only)	440000	· · • • • · · · · · · · · · · · · · · ·	
1479 R	Stud in Pedestal Lower Implement Attachment Holes	4		
2271 R	Stud, Pedestal to Front End (4 used) (3/4" x 2-1/2")		· · • • • · · · · · · · · · · · · · · ·	
2271 R	Stud, Pedestal to Front End (In Lower Hole) (1 used)			
	(A only)	410000 - 476999	· · • • • · · · · · · · · · · · · · · ·	
2325 R	Washer, Spindle, Lower (Cork)	410000-439464		1:
2326 R	Cap, Spindle, Lower	410000-439464		1:
2327 R	Gasket, Spindle Lower Cap.	410000-		:
7663 R	Bearing, Steering Spindle, Lower (A only)		<b></b>	:
7679 R 7759	Bearing, Steering Spindle, Lower (A N only).		<b></b>	
2525 R	Alemite Fitting No. 1610, Upper Pedestal Bearing		· · • • • · · · · · · · · · · · · · · ·	1
4040 K	Pipe Plug, Steering Housing Drain	410000-481660	· · · • • · · · · · · · · · · · · · ·	2
	STEERING PARTS			
294 R	Stud, Steering Housing to Transmission Case (2 used)	İ	250000-	1
59 R	Bracket, Steering Shaft Bearing	410000-413398	450000-	4
	Sector, Steering	410000-476999		2
110 R	Washer, Steering Gear Arm (AW only).	440000	· · • • • · · · · · · · · · · · · · · ·	2
110 R 133 R	washer, bleering Gear Arm (A w only)			1 4
	Washer, Steering Sector			
133 R	Washer, Steering Sector Bushing, Steering Shaft Rear Bearing (For A57 R		· · · · · · · · · · · · · · · · · · ·	2

Part Number		Serial 1	Number	Plate
	NAME AND DESCRIPTION	A, AN, AW	AR, AO	No.
	STEERING PARTS—Continued			
A 389 R	Support, Steering Shaft, Rear.			5
A 492 R	Lockscrew, Steering Spindle Adjusting Bushing	410000-	<b></b>	
A 891 R	Arm, Steering (2 used) (AW only)	410000-	<b></b>	28
A 892 R	Rod, Drag Link (AW only)	410000-		28
A 893 R	Clamp Half, Drag Link (8 used) (AW only) Tube, Vertical Steering Shaft	410000-	250000-	28 28
A 934 R A 936 R	Bushing, Vertical Steering Shaft, Lower	<b></b>	250000-	28
A 930 R A 937 R	Housing, Steering Gear		250000-	28
A 939 R	Gear. Steering Worm		250000-	28
A 940 R	Gear, Steering Worm		250000-	28
A 943 R	Support, Steering Shaft Bracket, Steering Shaft Bearing		250000-	5
A 946 R	Bracket, Steering Shaft Bearing	• • • • • • • • • • • • • • • • • • •	250000-	5
A 956 R	Tie Rod			28
A 1049 R	Arm, Steering Gear, Pedestal (AW only)	410000-		28
A 1421 R	Dust Excluder, Front Wheel (A only)	439465 439465		28
A 1424 R A 1910 R	Dust Excluder, Front Wheel (AW only). Bushing, Steering Shaft Bearing (For A1909 R Steer-	455405-		20
A 1910 K	ing Shaft Bearing)	460000-	<b></b>	5
A 2123 R	Sector, Steering	477000-		28
A 2159 R	Shim, Steering Worm Bearing Housing (Thin)	477000-	<b></b>	27
A 2160 R	Shim, Steering Worm Bearing Housing (Medium)	477000-		27
A 2161 R	Shim, Steering Worm Bearing Housing (Thick)	477000	250000-	27
A 2215 R	Washer on Steering Gear Shaft.		250000-	28
AA 248 R	Shaft and Worm, Steering		950000	28
AA 380 R AA 567 R	Wheel, Steering	410000-	250000- 250000-	28
AA 568 R	Shaft and Worm, Steering	<b></b>	250000-	28
AA 755 R	Drag Link, Complete Yoke and Spindle, Front Wheel (A N only)	410000-476999		28
AA 1163 R	Double Knuckle with Spindle and Dust Excluders (A		1	
	only) (Substitute for AA295 R)	410000-476999		28
AA 1168 R	Knuckle with Spindle and Dust Excluder (AW only).	410000-		23
AA 1575 R	Bearing, A1909 R, Steering Shaft, with Bushing	410000-		5
AA 1604 R	Steering Spindle with Nuts (AW only)	410000-476999	250000-	28 28
AA 1605 R	Shaft, Steering Gear Vertical (Substitute for A938 R) Knuckle with Dust Excluder (Offset) (A only)	410000-	250000-	28
AA 1702 R AA 1708 R	Knuckle Hub with Spindle (Offset) (A only)	410000-		28
AA 1771 R	Double Knuckle with Spindle and Dust Excluders	410000 410000		
1111 1111 10	(A only)	477000-		28
AA 1776 R	Shaft and Worm, Steering	477000-		28
AA 1803 R	Yoke, Front Wheel (A N only)	410000-476999		
AA 1828 R	Housing, A2122 R, with Cup, Steering Worm Bearing	477000-		27
AA 1829 R	Spindle with Nuts, Steering (AW only).	477000- 477000-	<b></b>	28 28
AA 1843 R AB 214 R	Knuckle Hub with Spindle (Offset) (A only) Bearing, B36 R, with Bushing, Steering Shaft, Upper		250000-	5
AC 352 R	Cover, Drag Link Dust (AW only)	410000-	290000	28
AD 452 R	Nut, Front Wheel Knuckle (Except A N).	410000-	250000-	25
AD 1381 R	Knuckle, Front Wheel, with Bushings, Studs and Dust			
	Evoludore		250000-	23
B 37 R	Bushing, Steering Shaft, Upper Bearing Washer, Steering Arm (AW only)		250000-	5
B 111 R	Washer, Steering Arm (AW only)	410000-		28 5
B 389 R	Support, Steering Shaft, Rear	413399- 413399-		5
B 392 R B 1233 R	Bracket, Steering Shaft Bearing Clamp Half, Drag Link, Lower (AW only)	468414-		28
B 1532 R	Stop Pin, Steering Sector (AW only)	477000-		27
C 838 R	Bearing, Ball Stud, Drag Link and Tie Rod (AW	1		
	only)	410000-	250000-	28
C 840 R	Screw Plug, Drag Link and Tie Rod (AW only)	410000-	250000-	28
C 977 R	Screw, Steering Gear Vertical Shaft Adjusting		250000-	28
C 1109 R	End, Tie Rod		250000- 250000-	28 28
	Dowel Pin, Steering Gear Housing. Gasket, Steering Worm Housing (Thick)		250000-	28
C 1220 R	Gasket, Steering Worm Housing (Thick)		250000-	28
C 1231 R	Gasket, Spindle Lower Cap (A only)	410000-	1	27
C 1231 R C 1242 R				23
C 1231 R	Bolt, Taper, Steering Knuckle Pivot Pin			1 00
C 1231 R C 1242 R C 2327 R D 156 R D 186 R	Bolt, Taper, Steering Knuckle Pivot Pin Pin, Thrust Washer Anchor (AW only).	410000-		
C 1231 R C 1242 R C 2327 R D 156 R D 186 R D 342 R	Bolt, Taper, Steering Knuckle Pivot Pin	410000- 410000-	250000-	28
C 1231 R C 1242 R C 2327 R D 156 R D 186 R D 342 R D 467 R	Bolt, Taper, Steering Knuckle Pivot Pin. Pin, Thrust Washer Anchor (AW only). Woodruff Key in Steering Shaft to Steering Wheel Washer, Steering Arm Shim (AW only).	410000- 410000- 410000-	250000-	28 28
C 1231 R C 1242 R C 2327 R D 156 R D 186 R D 342 R D 467 R D 1250 R	Bolt, Taper, Steering Knuckle Pivot Pin. Pin, Thrust Washer Anchor (AW only). Woodruff Key in Steering Shaft to Steering Wheel Washer, Steering Arm Shim (AW only). Washer, Spindle Pin	410000- 410000- 410000-	250000- 250000-	28 28 23
C 1231 R C 1242 R C 2327 R D 156 R D 186 R D 342 R D 467 R D 1250 R D 1673 R	Bolt, Taper, Steering Knuckle Pivot Pin. Pin, Thrust Washer Anchor (AW only). Woodruff Key in Steering Shaft to Steering Wheel Washer, Steering Arm Shim (AW only) Washer, Spindle Pin. Arm. Steering R. H.	410000- 410000- 410000-	250000- 250000- 250000-	28 28 23 28
C 1231 R C 1242 R C 2327 R D 156 R D 186 R D 342 R D 467 R D 1250 R D 1673 R D 1674 R	Bolt, Taper, Steering Knuckle Pivot Pin. Pin, Thrust Washer Anchor (AW only). Woodruff Key in Steering Shaft to Steering Wheel Washer, Steering Arm Shim (AW only) Washer, Spindle Pin. Arm, Steering, R. H Arm, Steering, L. H	410000- 410000- 410000-	250000- 250000- 250000- 250000-	23 28 28 23 28 28 28 23
C 1231 R C 1242 R C 2327 R D 156 R D 186 R D 342 R D 467 R D 1250 R D 1673 R	Bolt, Taper, Steering Knuckle Pivot Pin. Pin, Thrust Washer Anchor (AW only). Woodruff Key in Steering Shaft to Steering Wheel Washer, Steering Arm Shim (AW only) Washer, Spindle Pin. Arm. Steering R. H.	410000- 410000- 410000-	250000- 250000- 250000- 250000- 250000-	28 28 28 28 28

Part	NAME AND DESCRIPTION	Serial N	Number	Plate
Number	NAME AND DESCRIPTION	A, AN, AW	AR, AO	No.
	STEERING PARTS—Continued			
D 1768 R	Washer, Steering Worm Adjusting Nut, Oil Seal (Cork)			
D 1769 R	(2 used) Housing, Steering Worm		250000-	28
D 1898 R	Stud, Steering Arm (4 used)		250000-	28
D 2638 R	Dust Excluder, Front Wheel		250000- 253145-	$\begin{vmatrix} 23 \\ 28 \end{vmatrix}$
JD 7205 R	Retainer with Rollers, Steering Shaft Worm, Front	··•••	200140-	40
	and Rear.	410000-	250000-	28
JD 7253 R	Cup, Steering Shaft Worm Bearing, Front and Rear.	410000-	250000-	28
JD 7759	Alemite Fitting, No. 1610, Steering Worm Housing		050000	
JD 7759	and Vertical Steering Shaft Lower Bushing Alemite Fitting No. 1610, in Drag Link and Tie Rod		250000-	28
· · · · · ·	(4 used)		250000-	28
JD 7759	Alemite Fitting No. 1610, in Lower Pedestal Bearing	410000-479999		28
	DD AWD AD			
A 9 R	DRAWBAR Roller, Drawbar.	410000 414504		20
A 211 R	Swivel, Drawbar	$410000 - 414564 \ 410000 - 432496$	• • • • • • • • • • • • • • • • • • • •	29 29
A 212 R	Support, Drawbar Rear	410000-	250000-	29
A 216 R	Support, Drawbar, R. H.	410000-		
A 217 R	Support, Drawbar, L. H.	410000-		$\frac{29}{29}$
A 334 R	Nut, Drawbar Clevis (Grip)	410000-	250000-	$\overline{29}$
1 505 R	Support, Drawbar	410000-414564		29
A 506 R A 507 R	End, Drawbar Pin, Drawbar Roller	410000-459999	050000	29
A 850 R	Roller, Drawbar.	$410000-\ 414565-$	250000-	29
A 1020 R	End, Drawbar	414060-	250000 - 250000 - 254702	29
A 1286 R	Swivel, Drawbar	432497-	250000-254(02	29 29
1821 R	End, Drawbar	460000-		$\frac{29}{29}$
A 1822 R	End, Drawbar		254703-	29
AA 354 R	Swinging Drawbar Assembly.	410000-432496		29
AA 605 R	Swinging Drawbar Assembly.		250000-	29
AA 607 R AA 610 R	Support, Drawbar, with Brake Lever Pivot.  Brake Lever Support with Pivot.		250000-	29
AA 956 R	Swinging Drawbar Assembly.	132107	250000-	29
D 349 R	Spacer, Drawbar Support	410000-	250000-	29 29
1706 R	Weghen on Seat to Cont Control D. It	400000		
1706 R	Washer, on Seat to Seat Support Bolt. Washer, Seat Clamp (Use with K-W Lighting)	488000-	257961-	29
4 60 R	Body. Seat Support	410000- 410000-	• • • • • • • • • • • •	$\frac{29}{29}$
222 R	Body, Seat Support. Channel, Seat Support.	410000-		29
329 R	Bolt, Seat Spring (8" Long).	410000-412270		29
333 R	Nut. Seat Spring Bolt (Special)	410000-	250000-	$\overline{29}$
618 R	Spring, Seat Bolt, Seat Spring (9" Long).	412271-	250000-	29
A 619 R A 928 R	Channel Sout Support	412271-	250000-	29
928 R	Channel Seat Support	1	250000-	29
2298 R	Body, Seat Support. Spacer, Seat Bolt	488000-	250000- 257961-	29
A 379 R	Spring, with Bolt, Seat.	410000-412270	257961-	$\frac{29}{29}$
D 1606 R	Seat	410000-412210	250000-	$\frac{29}{29}$
1980 R	Pin, Channel Seat Support	410000-	250000-	$\frac{20}{29}$
1982 R	Washer, Seat Spring	410000-	250000-	29
C 1985 R D 1797 R	Spacer, Seat Clamp	410000-487999	250000-257960	29
, TISI E	Nut, Seat Clamp.	410000-487999	250000-257960	29
	PLATFORM			
999 R	Platform		250000-252691	31
1000 R 1001 R	Support, Platform, R. H	<b></b>	250000-252198	31
1001 R	Support, Platform, L. H. Cross Angle, Platform (65" Long).		250000-252198	31
1258 R	Support, Platform, R. H.		250000-252198	31
1259 R	Support, Platform, L. H.		$252199 - 252691 \ 252199 - 252691$	$\frac{31}{31}$
1260 R	Cross Angle, Platform (63-3/4" Long)		252199-252691	31
1326 R	Platform		250000-258329	30
1327 R	Brace, Platform, Rear		250000-	30
1341 R	Platform		252692-258329	31
1342 R	Cross Angle, Platform (63-3/4" Long)		252692-258329	30
1343 R 1344 R	Support, Flatform, R. H.	<b></b>	252692-258329	30
2531 R	Support, Platform, L. H	• • • • • • • • • • • • • • • • • • • •	252692-258329 258330-	30
2533 R	Platform	1	258330- 258330-	32
A 2534 R	Support, Platform, R. H.		258330-	30
				50

<sup>\*</sup>Repairs only for AR tractors equipped with rear wheel brakes.

Number	NAME AND DESCRIPTION	Serial	1
		A, AN, AW	AR, AO
	PLATFORM—Continued		
2535 R	Support, Platform, L. H.	<b></b>	258330-
2536 R	Angle, Fender Support, R. H.		258330-
2537 R	Angle, Fender Support, L. H.		258330-
2542 R	Safety Shield		258330-
A 318 R	Flatiorm with Brake Latch Supports	L 410000_	
A 319 R	Support, Brake Latch Platform with Supports and Cross Angle Platform with Supports and Cross Angle	410000-464071	
A 598 R	Platform with Supports and Cross Angle	<b></b>	250000-252198
A 905 R	Platform with Supports and Cross Angle	· · • • • · · · · · · · · · · · ·	252199-252691
A 1025 R	Platform with Supports and Cross Angle. Platform with Supports and Cross Angle.	<b></b>	252692-258329
A 1032 R A 3000 R	Platform with Supports and Cross Angle	<b></b>	250000-258329
A 3000 R	Flatform with Supports and Cross Angle		958330_
B 330 R	Platform with Support Angle	. :::	258330-
2182 R	Platform with Support Angle Support, Brake Latch with Pivot Latch, Brake	464072-	· • • • · · · · · · · · · · · · · · · ·
		410000-404071	
241 R	FENDERS Spacer Brake Dust Guard		250000
792 R	Spacer, Brake Dust Guard. Pedestal, Fender, R. H. and L. H. (For AA467 R and		250000-
	A400 It renuers)	410130-	
963 R	Dust Shield, L. H.		250000-252691
968 R	Extension, Dust Shield, R. H.		250000
969 R	Guard, Dust, Brake, L. H Brace, Fender, Front, R. H		250000-
996 R	Brace, Fender, Front, R. H		250000-
997 R	Brace, Fender, Front, L. H Extension, Dust Shield, Brake, L. H. (Used only with		250000-
1057 R	Extension, Dust Shield, Brake, L. H. (Used only with		
1078 R	Differential Brakes).		250000-
1078 R 1079 R	Support, R. H. Citrus Fender, Front.	· · • • • · · · · · · · · · · · · · · ·	250000-
1079 R 1080 R	Plate, R. H. Citrus Fender, Front Support		250000-
1080 R	Extension, R. H. Citrus Fender, Front Support		250000-
1051 R 1258 R	Support, L. H. Citrus Fender, Front.	· · • • • · · · · · · · · · · · · · · ·	250000-
1250 R	Support Platform R H		959100 959601
1260 R	Support, Platform, L. H.  Cross Angle, Platform (63-3/4" Long) Shield, Dust, L. H. Fender B. H.	· · • • • · · · · · · · · · · · ·	252199-252691
1359 R	Shield Dust I. H	· · • • • · · · · · · · · · · · · · · ·	252199-252691
A 467 R	Fender R H	410100	252692-
A 468 R	Fender, R. H Fender, L. H	410130-	· · • • • · · · · · · · · · · · · · ·
A 591 R	Fender R H	410130-	050000 05050
A 592 R	Fender, R. H.	• • • • • • • • • • • • • • • • • • •	250000-252198
A 595 R	Fender, L. H. Shield, Dust, and Fender Reinforcement, R. H	· · • • • · · · · · · · · · ·	250000-252198
A 596 R			
A 692 R	Guard, Pulley.	· · • • • • • • • • • • • • • • • • • •	250000-
A 693 R	Fender, Citrus Grove, R. H. Fender, Citrus Grove, L. H. Fender, R. H. Fender, I. H.	· · • • • • • · · · · · • • • • • • • •	250000-252198
901 R	Fender R H	· · • • • · · · · · · · · · · · · · · ·	250000-252198
902 R	Fender, L. H.	· · • • • · · · · · · · · · · · · · · ·	252199-252691
907 R	Fender, Citrus Grove, R. H.		252199-252691
908 R	Fender Citrus Grove I. H	· · • • • • • • • • • • • • • • • • • •	252199-252691
987 R	Fender, Citrus Grove, L. H. Guard, Dust, Brake, with Flange.	· · • • • · · · · · · · · · · · · · · ·	252199-252691
1021 R	Fender, R. H.	• • • • • • • • • • • • • • • • • •	250000-
1022 R	Fender, L. H.	• • • • • • • • • • • • • • • • • •	252692-
1027 R	Fender, Citrus Grove, R. H.		252692-
1028 R	Fender, Citrus Grove, L. H.	· · • • • · · · · · · · · · · · · · · ·	252692-
1034 R	Fender, R. H.	· · • • • · · · · · · · · · ·	252692-
1035 R	Fender, L. H.		250000-
1112 R	Fender, Front, L. H		250000-
1582 R	Fender, Front, L. H Fender, R. H., (Cannot be used with 1937 or previous		252799-
	Hand Lift Cultivators)	410000-	• • • • • • • • • • • • • • • • • • • •
1583 R	Fender, L. H. (Cannot be used with 1937 or previous)		••••
	Hand Lift Cultivators)	410000-	•••••
200	MAGNETO, SPARK PLUGS, CABLES		
629 R	Washer, Magneto to Governor Case	410000-	250000-
43 R	Flange, Magneto Drive	410000-424024	250000-251485
470 R	Clamp, Spark Plug Cable	410000-	250000-
471 R	Clip, Spark Plug Cable.	410000-	250000-
500 R	Gasket, Magneto to Governor Case	410000-	250000-
1134 R	Insulator, Spark Plug and Wire Terminal (Rubber)	410000-	
2303 R	Flange, Magneto Drive	488000	258800-
1			

<sup>\*</sup>Repairs only on AR tractors equipped with rear wheel brakes.

Part		Serial N	umber	Plate
Number	NAME AND DESCRIPTION	A, AN, AW	AR, AO	No.
	MAGNETO, SPARK PLUGS, CABLES —Continued			
AA 201 R	Magneto (Fairbanks Morse Type RV2A) (Substitute	410000-424024	250000-251485	
AA 1084 R	Porcelain for AC600 R Spark Plug (Champion No. 2)	410000-487999 414810-438176	250000-	35 35
AA 1129 R AA 1130 R	Shield, Spark Plug, and Spark Plug Cables Shield and Cable Conduit, Spark Plug	438177-		35
AA 1225 R	Cable, Spark Plug, R. H.,	$oxed{478500-487999} \ 410000-466399$	257000-258799 250000-255339	
AA 1225 R	Cable, Spark Plug, L. H.			
	Except	$\left[ egin{array}{c} 464500 - 465099 \ 488000 - \end{array} \right]$	<b></b>	35
AA 1225 R AA 1890 R	Cable, Spark Plug, L. H	410000-424024	250000-251485	
AA 1890 R	Cable Spark Plug, L. H.	478500-487999	258800-	35
AA 2044 R AB 336 R	Spark Plug (Edison-Splitdorf). Conduit, Spark Plug Cable	$\begin{array}{c ccccccccccccccccccccccccccccccccccc$	250000- 251486-	35 35
AB 706 R	Magnoto (Fairbanks Marsa Type RV2R) (Substitute	1	051404 055000	
	either AB757 R or AD1400 R)	424025-462099	251486-255339	
	Except	465100-466399		
AB 757 R	Magneto (Wico Type AP477 B)	478500 - 487999 $424025 - 466399$	257000-258799 251486-255339	
AB 829 R	Except.	( 100100 100100		
4 D 000 D	Cable, Spark Plug, R. H.	1 464500-465099 488000-	258800-	35
AB 829 R AC 600 R	Spark Plug, No. 2 (Champion)	410000-487999	250000-	35
	Magneto (Edison-Splitdorf Type CD)	1 462100-462499	255340-256999	35
AD 1400 R		466400-478499		
AD 1415 R	Cable, Spark Plug, L. H	466400-478499	255340-256999 $255340-256999$	
AD 1454 R	Cable, Spark Plug, R. H.	462100-462499	<b></b>	
	Also on	1 404000-400000		
AD 1454 R	Cable, Spark Plug, L. H			
	Also on	464500-465099		
AD 1498 R AH 653 R	Cable, Spark Plug, L. H	488000-	257000–258799   258800–	35
AH 702 R	Spark Plug (Edison-Splitdorf)	488000-		
AH 830 R B 281 R	Spark Plug (Champion) Flange, Magneto Drive	488000-	251486-258799	$\begin{vmatrix} 35 \\ 9 \\ 35 \end{vmatrix}$
B 465 R	Clamp, Spark Plug Cable Conduit.	424025-	251486-	35
C 1300 R	Safety Nipple, Spark Plug Wire (Rubber) Porcelain for AC600 R Spark Plug (Champion C4	410000-466399	250000-255339	9 35
C 2331 R	or 3X)	410000-487999		35
D 465 R	Gasket, Spark Plug.	$\begin{array}{c ccccccccccccccccccccccccccccccccccc$		$\begin{vmatrix} 35 \\ 9 \\ 35 \end{vmatrix}$
D 2808 R	Gauge, Contact Point (For AD1400 R Magneto)	702100-401400	1 20020 20 20000	-, 50

Part Number	NAME AND DESCRIPTION	Magneto Serial Number
	AA201 R MAGNETO PARTS	
	(Fairbanks-Morse Type RV2A)	
692 R	Insulating Strip. Distributor Regring	509-
693 R	Cover. Frame 100	F00
694 R	Gasket, Frame 100 Cover	509-
695 R	Gasket, Drush Holder	509-
698 R 698 R	1 Nut, Frimary Lead Wire	509-
699 R	1 Nuc. Stationary Contact Screw	509-
700 R	Screw, Breaker Bar Clip. Snap Ring, Distributor Shaft	509 – 726
701 R	Screw Bridge Clamp	509-
702 R	Screw, Bridge Clamp. Washer, Cork, Distributor Bearing Oil Seal. Washer, Cork, Boton Shoft Bearing	509-
702 R	Washer, Cork, Rotor Shaft Bearing Oil Seal	509-
703 R	Retainer, Distributor Bearing Seal Washer.	509-
704 R	washer, riat, Distributor Bearing	509-
705 R	Delew, Dreaker Dar Clin	707
705 R	i Screw, Distributor Rotor	727– 509–
706 R	Shap King, Distributor Clip	509-
707 R	Duacer, Distributor Bearing Cun	509- 509-
708 R	Dock Nut. Stationary Contact Screw and Point	509
709 R	Delew, Stationary Contact Support	3482-179114
710 R	Support, Stationary Contact	509-179114
711 R	1 Mivel, Stationary Contact Support	509-3481
712 R	Insulator, Stationary Contact Support	509-179114
713 R	Insulator, Stationary Contact Support Rivet	509-3481
714 R 715 R	Insulator, Stationary Contact Support Scrow	509-3481
716 R	Fin, Dreaker Bar Fulcrum	509-
710 R	Illsulating Strip, Rotor Rearing	509-
718 R	insulating washer, Rotor Bearing	509-
719 R	Terminal, Connection Frimary Lean Wire	509
720 R	Shell, Impulse Coupling	509
721 R	Screw, Condenser. Retainer, Rotor Shaft Bearing, Cork Washer. Geor. Rotor	509-
722 R	Gear, Rotor	509
723 R	Woodruff, Key, Rotor Gear Drive	509-
724 R	Oil Seal, Frame, Cork	509 - 725
765 R	LUCK Washer, Breaker Bar Clin Scrow	509-
766 R	Lock Washer, Breaker Bar Clin Screw	509-726
766 R	LUCK Washer, Stationary Contact Support Scrow	509 <b>–</b> 509–
766 R	LUCK WASHER, Primary Lead Nut	509- 509-
766 R	DUCK WASHER, DISTRIBUTOR ROTOR SOPOR	509-
766 R	Lock washer, Condenser Screw	509-
767 R	Lock washer, frame Screws	509-
767 R	LUCK Washer, Driish Holder Screws	509-
768 R	Lock Washer, Bridge Clamp Screw	509
768 R	Lock washer, End Cab Screw	509-
769 R 770 R	screw, End Cab	509-
894 R	Gasket, End Can	509
1046 R	Im, Notor Gear Drive	726-
1102 R	Mivet. Impulse Pawl	509-136199
1103 R	Rivet, Stationary Contact Support.	3482-
1104 R	Insulator, Stationary Contact Support Rivet. Insulator, Stationary Contact Support Screw.	3482-
2074 R	Screw, Stationary Contact Support	3482-
414 R	Diugh Holder with Screws (1988 Brillian)	509-3481
415 R	Distributor Brush with Spring	509-
415 R	Confector Drush with Spring	509-
416 R	Bridge Clamp with Rivet	509– 509–
417 R	Coll Complete.	509-
419 R	Bearing, Distributor	509-
419 R	Dearing, Rotor Shaft	509-
421 R	Distributor Rotor Complete.	509-
422 R	Distributor Shaft with Gear	509-
424 R	End Cap Assembly	509-179114
425 R	Condenser with Lead wire	509-
426 R	Rotor with Gear, less Bearings	509-
427 R	Frame Complete with Lead Wire	509-
428 R 429 R	Frimary Lead Wire with Terminals	509-
443 IL	Drive Mempers with Pawls, Impulse	509-136199
TIII IL	Drive Member with Pawis, Impulse	136200-
TOZE IL	wick and Retainer, Rupping Block	509-
4000 IC	Breaker Point Assembly (1 AA418 R and 1 AA423 R). End Cap Assembly.	509-
TD	Line Cap Assembly	179115-

Part Number	NAME AND DESCRIPTION	Magneto Serial Number	1
	AA201 R MAGNETO PARTS—Continued		
	(Fairbanks-Morse Type RV2A)	<b>F</b> 00	
507 R	Sarow Frame Cover	509-	
510 R	Scrow Brush Holder	509-	
518 R	Holder Oil Wick	5991- 5991-	
3 519 R	Wick, Oil	5991- 5991-	
520 R	Lock Washer, Cam Wick Holder	136200-	
595 R	Rivet, Impulse Pawl	179115-	
977 R	Support, Stationary Contact	179115-	
978 R	Insulator, Stationary Contact Support	179115-	
979 R	Screw, Stationary Contact Support	136200-	1
980 R	Nut, Impulse Coupling	509-	1
1330 R	Lock Wire, Impulse Nut	509-136199	
1331 R	Nut, Impulse Coupling	509-	-
1333 R	Spring, Impulse Coupling.	509-	
1334 R	Pawl, Impulse Ovuping.	509-	
1335 R	Key, Woodruff, Impulse Coupling	509	1
2 1336 R	Screw, Impulse Stop	000	
	AB706 R MAGNETO PARTS		
	(Fairbanks-Morse Type DRV2B) Insulating Strip, Distributor Bearing	56577-	
692 R	Gasket, Cork, Brush Holder	56577-	
695 R	Nut How Primary Load	56577	
A 698 R A 698 R	Nut, Hex., Stationary Contact Screw	56577-	-
::=	Snap Ring, Distributor Shaft	56577-	-
	Screw, Bridge Clamp.	56577-	-
	Washer, Cork, Distributor Bearing Oil Seal.	56577-	1
A 702 R A 702 R	Woshor Cork Rotor Shaft Rearing	56577-	- 1
703 R		56577-	
103 R 103 R	Washer Flat Distributor Bearing	90911-	
705 R	Scrow Distributor Rotor	56577-	ŀ
705 R	Sarow Breaker Bar Clin	56577-	
A 706 R	Snan Ring Distributor Cup	56577-	
A 707 R	Spaces Distributor Regging Cup	56577-	
A 708 R	Lock Nut Stationary Contact Screw and Point	56577-	.
A 709 R	Scrow Stationary Contact Support	OOOII TIVITT	
A 710 R	Support Stationary Contact	56577-179114	
A 712 B	Ingulator Stationary Contact Support	56577-179114	•
A 715 R	Pin Breaker Bar Fulcrum	00011	-
A 716 F	Insulating Strip Rotor Bearing	90911-	1
A 717 F	Insulating Washer Rotor Regring	00011-	- 1
A 718 F	Terminal Connection. Primary Lead Wire	00011-	
A 719 F	Shell Impulse Counling		
A 721 F	Detainer Roter Shaft Bearing Cork Washer	90911-	
A 722 F	Goor Rotor	90911-	
A 723 F	Woodruff, Key, Distributor Shaft		
A 766 I	I Look Washer Stationary Contact, Support Screw	90911-	
A 766 E	L Lock Washer Breaker Bar Clip Screw	30311-	
A 766 I	Lock Washer, Lead Wire Nut.		
A 766 I	Lock Washer, Distributor Rotor Screw	56577-	
A 766 I	I Joek Washer Condenser Screw	1 00011	
A 767 I	Lock Washer, Frame Cover Screws.		
A 767 I	Lock Washer, Brush Holder Screws	56577-	
A 768 ]	Lock Washer, Bridge Clamp Screw		
A 768 1	Lock Washer, End Cap Screw		
A 769 1	Screw, End Cap.		
A 770 ]	Gasket, End Cap.		
A 894 ]	Pin, Rotar Gear.	56577-	
A 1102 ]	Rivet, Stationary Contact Support.		
A 1103	Insulator, Stationary Contact Support Rivet.	56577-	
A 1104	Insulator, Stationary Contact Support Screw		
AA 414 ]	Brush Holder with Screws (less Brush)	56577-	
AA 415	Brush, Distributor, With Spring	56577-	
AA 416	Bridge Clamp with Rivet		
AA 417	Coil Complete	56577-	
AA 419	Bearing, Distributor		
AA 419	Position Rotor Shaft	.   50511-	
AA 422	Digtributor Shoft with Goar	.   50577-	4
AA 424	Pind Can Assambly	' 90911-TISTE	-
AA 425	Condenger with Load Wire	.   00011-	
AA 428	Condenser with Beau Wife Lead Wire, Primary, with Terminals	56577-	
AA 1624		.  00011-	

Number	NAME AND DESCRIPTION	Magneto Serial Number	Plate No.
A A COFO TO	AB706 R MAGNETO PARTS—Continued (Fairbanks-Morse Type DRV2B)		
AA 2059 R	Breaker Point Assembly (1 AA418 R and 1 AA423 R).	56577-	36
AB 379 R	Brush, Collector, with Spring	56577-	36
AB 380 R AB 383 R	Distributor Rotor Complete	56577-	36
AB 384 R	Rotor with Gear (less Bearings) Frame, with Lead Wire	56577 56577	36
AB 386 R	Shell, Impulse Coupling with Spring Clip	56577-136199	36
AB 707 R	Drive Member with Pawls, Impulse	56577-136199	36
AB 1084 R	End Cap Assembly	179115-	36
AB 1085 R	Drive Member with Pawls, Impulse	136200-	36
B 507 R	Screw, Frame Cover	56577-	36
B 508 R B 509 R	Cover, Frame Top	56577-	36
B 510 R	Gasket, Frame Top Cover	56577- 56577-	36
B 514 R	Screw, Condenser.	56577-	36
B 515 R	Oil Seal, Frame (Cork)	56577-	36
B 516 R	Nut, Impulse Coupling	56577-136199	36
B 517 R	Spring, Impulse Coupling.	56577 - 136199	36
B 518 R	Holder, Oil Wick	56577-	36
B 519 R	Oil Wick	56577-	36
B 520 R B 521 R	Lock Washer, Cam Wick Holder	56577-	36
B 521 R	Spring Clip, İmpulse Coupling	56577-	36
B 523 R	Shim Copper Rotor Regring (1002" Thin)	56577- 56577-	36
B 524 R	Rivet, Impulse Coupling Spring Clip Shim, Copper, Rotor Bearing (.002", Thin) Shim, Copper, Rotor Bearing (.004", Medium) Shim, Copper, Rotor Bearing (.006", Thick)	56577-	36
B 525 R	Shim, Copper, Rotor Bearing (.006", Thick)	56577-	36
B 594 R	screw, impulse stop	56577-	36
B 595 R	Rivet, Impulse Pawl	56577 -	36
B 977 R	Support, Stationary Contact	179115-	36
B 978 R B 979 R	Insulator, Stationary Contact Support	179115-	36
B 980 R	Screw, Stationary Contact Support. Nut, Impulse Coupling	179115- 136200-	36
C 1330 R	Lock Wire, Armature Shaft Nut.	56577-	36
C 1333 R	Spring, Impulse Coupling.	136200-	36
C 1334 R	Pawl, Impulse Drive Member	56577-	36
C 1335 R	Key, Woodruff, Impulse Coupling	56577-	36
	AD1400 R MAGNETO PARTS		
	(Edison-Splitdorf Type CD Flange Mounted)		
62	Nut, Breaker Bar Terminal (Was D2723 R)	100-	37
62	Nut, Condenser Lead Wire (Was D2723 R)	100-	37
72 72	Key, Distributor Gear (Was D2727 R)	100-	1 97/
			37
	Key, Pinion Gear (Was D2727 R)	100-	37
515	Key, Pinion Gear (Was D2727 R)  Hex. Nut, Ground Terminal (Was D2725 R).  Screw, Front Cover (Was D1145 R)	100- 100-	37 37
	Screw, Front Cover (Was D1145 R) Connection Clip, Ground Outside (Was D2688 R)	100- 100- 100-	37 37 37
515 1212 2635 3055	Screw, Front Cover (Was D1145 R)  Connection Clip, Ground Outside (Was D2688 R)  Lock Washer, Front Bearing Plate Screw (Was D2720 R)	100- 100-	37 37
515 1212 2635 3055 3055	Screw, Front Cover (Was D1145 R)  Connection Clip, Ground Outside (Was D2688 R)  Lock Washer, Front Bearing Plate Screw (Was D2720 R).  Lock Washer, Distributor Shaft Screw (Was D2720 R)	100- 100- 100- 100- 100- 100-	37 37 37 37 37 37
515 1212 2635 3055 3055 3055	Screw, Front Cover (Was D1145 R)  Connection Clip, Ground Outside (Was D2688 R)  Lock Washer, Front Bearing Plate Screw (Was D2720 R).  Lock Washer, Distributor Shaft Screw (Was D2720 R).  Lock Washer, Ground Terminal Screw (Was D2720 R).	100- 100- 100- 100- 100- 100- 100-	37 37 37 37 37 37 37
515 1212 2635 3055 3055 3055 3055	Screw, Front Cover (Was D1145 R)  Connection Clip, Ground Outside (Was D2688 R)  Lock Washer, Front Bearing Plate Screw (Was D2720 R).  Lock Washer, Distributor Shaft Screw (Was D2720 R).  Lock Washer, Ground Terminal Screw (Was D2720 R).  Lock Washer, Pinion Gear Screw (Was D2720 R).	100- 100- 100- 100- 100- 100- 100- 100-	37 37 37 37 37 37 37 37
515 1212 2635 3055 3055 3055 3055 3055 3058	Screw, Front Cover (Was D1145 R)  Connection Clip, Ground Outside (Was D2688 R)  Lock Washer, Front Bearing Plate Screw (Was D2720 R).  Lock Washer, Distributor Shaft Screw (Was D2720 R).  Lock Washer, Ground Terminal Screw (Was D2720 R).  Lock Washer, Pinion Gear Screw (Was D2720 R).  Washer, Ground Stud (Was D2716 R)	100- 100- 100- 100- 100- 100- 100- 100-	37 37 37 37 37 37 37 37
515 1212 2635 3055 3055 3055 3055	Screw, Front Cover (Was D1145 R)  Connection Clip, Ground Outside (Was D2688 R)  Lock Washer, Front Bearing Plate Screw (Was D2720 R).  Lock Washer, Distributor Shaft Screw (Was D2720 R).  Lock Washer, Ground Terminal Screw (Was D2720 R).  Lock Washer, Pinion Gear Screw (Was D2720 R).  Washer, Ground Stud (Was D2716 R).  Screw, Rear Bearing Oil Hole Plug (Was D2675 R).  Lock Washer, Breaker Bar Spring Screw (Was C1324 R).	100- 100- 100- 100- 100- 100- 100- 100-	37 37 37 37 37 37 37 37 37
515 1212 2635 3055 3055 3055 3055 3398 3722 3794 6140	Screw, Front Cover (Was D1145 R)  Connection Clip, Ground Outside (Was D2688 R)  Lock Washer, Front Bearing Plate Screw (Was D2720 R).  Lock Washer, Distributor Shaft Screw (Was D2720 R).  Lock Washer, Ground Terminal Screw (Was D2720 R).  Lock Washer, Pinion Gear Screw (Was D2720 R).  Washer, Ground Stud (Was D2716 R).  Screw, Rear Bearing Oil Hole Plug (Was D2675 R).  Lock Washer, Breaker Bar Spring Screw (Was C1324 R)  Washer, Insulating, Breaker Bar Terminal Screw (Was D2712 R).	100- 100- 100- 100- 100- 100- 100- 100-	37 37 37 37 37 37 37 37
515 1212 2635 3055 3055 3055 3055 3398 3722 3794 6140 6214	Screw, Front Cover (Was D1145 R)  Connection Clip, Ground Outside (Was D2688 R)  Lock Washer, Front Bearing Plate Screw (Was D2720 R).  Lock Washer, Distributor Shaft Screw (Was D2720 R).  Lock Washer, Ground Terminal Screw (Was D2720 R).  Lock Washer, Pinion Gear Screw (Was D2720 R).  Washer, Ground Stud (Was D2716 R).  Screw, Rear Bearing Oil Hole Plug (Was D2675 R).  Lock Washer, Breaker Bar Spring Screw (Was C1324 R).  Washer, Insulating, Breaker Bar Terminal Screw (Was D2712 R).  Distributor Brush with Spring (Was AD1524 R).	100- 100- 100- 100- 100- 100- 100- 100- 100- 100- 100-	37 37 37 37 37 37 37 37 37 37 37
515 1212 2635 3055 3055 3055 3055 3398 3722 3794 6140 6214 6763	Screw, Front Cover (Was D1145 R)  Connection Clip, Ground Outside (Was D2688 R)  Lock Washer, Front Bearing Plate Screw (Was D2720 R).  Lock Washer, Distributor Shaft Screw (Was D2720 R).  Lock Washer, Ground Terminal Screw (Was D2720 R).  Lock Washer, Pinion Gear Screw (Was D2720 R).  Washer, Ground Stud (Was D2716 R).  Screw, Rear Bearing Oil Hole Plug (Was D2675 R).  Lock Washer, Breaker Bar Spring Screw (Was C1324 R).  Washer, Insulating, Breaker Bar Terminal Screw (Was D2712 R).  Distributor Brush with Spring (Was AD1524 R).  Washer, Oil Seal (Impulse End) (Leather).	100- 100- 100- 100- 100- 100- 100- 100- 100- 100- 100- 100- 100- 100- 100- 100- 100-	37 37 37 37 37 37 37 37 37 37 37
515 1212 2635 3055 3055 3055 3055 3398 3722 3794 6140 6214 6763 6822	Screw, Front Cover (Was D1145 R)  Connection Clip, Ground Outside (Was D2688 R)  Lock Washer, Front Bearing Plate Screw (Was D2720 R).  Lock Washer, Distributor Shaft Screw (Was D2720 R).  Lock Washer, Ground Terminal Screw (Was D2720 R).  Lock Washer, Pinion Gear Screw (Was D2720 R).  Washer, Ground Stud (Was D2716 R).  Screw, Rear Bearing Oil Hole Plug (Was D2675 R).  Lock Washer, Breaker Bar Spring Screw (Was C1324 R).  Washer, Insulating, Breaker Bar Terminal Screw (Was D2712 R).  Distributor Brush with Spring (Was AD1524 R).  Washer, Oil Seal (Impulse End) (Leather).  Plate, Impulse with Stop Pin (Was AD1543 R).	100- 100-	37 37 37 37 37 37 37 37 37 37 37 37
515 1212 2635 3055 3055 3055 3055 3398 3722 3794 6140 6214 6763 6763 7316	Screw, Front Cover (Was D1145 R)  Connection Clip, Ground Outside (Was D2688 R)  Lock Washer, Front Bearing Plate Screw (Was D2720 R).  Lock Washer, Distributor Shaft Screw (Was D2720 R).  Lock Washer, Ground Terminal Screw (Was D2720 R).  Lock Washer, Pinion Gear Screw (Was D2720 R).  Washer, Ground Stud (Was D2716 R).  Screw, Rear Bearing Oil Hole Plug (Was D2675 R).  Lock Washer, Breaker Bar Spring Screw (Was C1324 R).  Washer, Insulating, Breaker Bar Terminal Screw (Was D2712 R).  Distributor Brush with Spring (Was AD1524 R).  Washer, Oil Seal (Impulse End) (Leather).  Plate, Impulse with Stop Pin (Was AD1543 R).  Shell, Impulse Coupling, with Spring Locating Pin (Was AD1541 R).	100- 100-	37 37 37 37 37 37 37 37 37 37 37 37 37
515 1212 2635 3055 3055 3055 3055 3398 3722 3794 6140 6214 6763 6822	Screw, Front Cover (Was D1145 R)  Connection Clip, Ground Outside (Was D2688 R)  Lock Washer, Front Bearing Plate Screw (Was D2720 R).  Lock Washer, Distributor Shaft Screw (Was D2720 R).  Lock Washer, Ground Terminal Screw (Was D2720 R).  Lock Washer, Pinion Gear Screw (Was D2720 R).  Washer, Ground Stud (Was D2716 R).  Screw, Rear Bearing Oil Hole Plug (Was D2675 R).  Lock Washer, Breaker Bar Spring Screw (Was C1324 R).  Washer, Insulating, Breaker Bar Terminal Screw (Was D2712 R).  Distributor Brush with Spring (Was AD1524 R).  Washer, Oil Seal (Impulse End) (Leather).  Plate, Impulse with Stop Pin (Was AD1543 R).  Shell, Impulse Coupling, with Spring Locating Pin (Was AD1541 R).  Impulse Drive Member (Was AD1531 R).	100- 100-	37 37 37 37 37 37 37 37 37 37 37 37 37 3
515 1212 2635 3055 3055 3055 3055 3398 3722 3794 6140 6214 6763 6822 7316 7334 A 7340 7343	Screw, Front Cover (Was D1145 R)  Connection Clip, Ground Outside (Was D2688 R)  Lock Washer, Front Bearing Plate Screw (Was D2720 R).  Lock Washer, Distributor Shaft Screw (Was D2720 R).  Lock Washer, Ground Terminal Screw (Was D2720 R).  Lock Washer, Pinion Gear Screw (Was D2720 R).  Lock Washer, Ground Stud (Was D2716 R).  Screw, Rear Bearing Oil Hole Plug (Was D2675 R).  Lock Washer, Breaker Bar Spring Screw (Was C1324 R).  Washer, Insulating, Breaker Bar Terminal Screw (Was D2712 R).  Distributor Brush with Spring (Was AD1524 R).  Washer, Oil Seal (Impulse End) (Leather).  Plate, Impulse with Stop Pin (Was AD1543 R).  Shell, Impulse Coupling, with Spring Locating Pin (Was AD1541 R).  Impulse Drive Member (Was AD1531 R).  Screw, Stop Pin Plate (Was D2709 R).  Washer, Notched Impulse Coupling Nut (Was D2717 R).	100- 100-	37 37 37 37 37 37 37 37 37 37 37 37 37
515 1212 2635 3055 3055 3055 3055 3398 3722 3794 6140 6214 6763 6763 6822 7316 7334 A 7340 7343	Screw, Front Cover (Was D1145 R)  Connection Clip, Ground Outside (Was D2688 R)  Lock Washer, Front Bearing Plate Screw (Was D2720 R).  Lock Washer, Distributor Shaft Screw (Was D2720 R).  Lock Washer, Ground Terminal Screw (Was D2720 R).  Lock Washer, Pinion Gear Screw (Was D2720 R).  Lock Washer, Ground Stud (Was D2716 R).  Screw, Rear Bearing Oil Hole Plug (Was D2675 R).  Lock Washer, Breaker Bar Spring Screw (Was C1324 R).  Washer, Insulating, Breaker Bar Terminal Screw (Was D2712 R).  Distributor Brush with Spring (Was AD1524 R).  Washer, Oil Seal (Impulse End) (Leather).  Plate, Impulse with Stop Pin (Was AD1543 R).  Shell, Impulse Coupling, with Spring Locating Pin (Was AD1541 R).  Impulse Drive Member (Was AD1531 R).  Screw, Stop Pin Plate (Was D2709 R)  Washer, Notched Impulse Coupling Nut (Was D2717 R).  Hex. Nut, Impulse Starter (Was D2726 R)	100- 100-	37 37 37 37 37 37 37 37 37 37 37 37 37 3
515 1212 2635 3055 3055 3055 3055 3398 3792 6140 6214 6763 6822 7316 7344 7340 7344	Screw, Front Cover (Was D1145 R)  Connection Clip, Ground Outside (Was D2688 R)  Lock Washer, Front Bearing Plate Screw (Was D2720 R).  Lock Washer, Distributor Shaft Screw (Was D2720 R).  Lock Washer, Ground Terminal Screw (Was D2720 R).  Lock Washer, Pinion Gear Screw (Was D2720 R).  Washer, Ground Stud (Was D2716 R).  Screw, Rear Bearing Oil Hole Plug (Was D2675 R).  Lock Washer, Breaker Bar Spring Screw (Was C1324 R).  Washer, Insulating, Breaker Bar Terminal Screw (Was D2712 R).  Distributor Brush with Spring (Was AD1524 R).  Washer, Oil Seal (Impulse End) (Leather).  Plate, Impulse with Stop Pin (Was AD1543 R).  Shell, Impulse Coupling, with Spring Locating Pin (Was AD1541 R).  Impulse Drive Member (Was AD1531 R).  Screw, Stop Pin Plate (Was D2709 R).  Washer, Notched Impulse Coupling Nut (Was D2717 R).  Hex. Nut, Impulse Starter (Was D2726 R).  Spring, Impulse Coupling, with Felt (Was AD1542 R).	100- 100-	37 37 37 37 37 37 37 37 37 37 37 37 37 3
515 1212 2635 3055 3055 3055 3055 3398 3722 3794 6140 6214 6763 6822 7316 7344 7340 7343 7344 7343	Screw, Front Cover (Was D1145 R)  Connection Clip, Ground Outside (Was D2688 R)  Lock Washer, Front Bearing Plate Screw (Was D2720 R).  Lock Washer, Distributor Shaft Screw (Was D2720 R).  Lock Washer, Ground Terminal Screw (Was D2720 R).  Lock Washer, Pinion Gear Screw (Was D2720 R).  Washer, Ground Stud (Was D2716 R).  Screw, Rear Bearing Oil Hole Plug (Was D2675 R).  Lock Washer, Breaker Bar Spring Screw (Was C1324 R).  Washer, Insulating, Breaker Bar Terminal Screw (Was D2712 R).  Distributor Brush with Spring (Was AD1524 R).  Washer, Oil Seal (Impulse End) (Leather).  Plate, Impulse with Stop Pin (Was AD1543 R).  Shell, Impulse Coupling, with Spring Locating Pin (Was AD1541 R).  Impulse Drive Member (Was AD1531 R).  Screw, Stop Pin Plate (Was D2709 R).  Washer, Notched Impulse Coupling Nut (Was D2717 R).  Hex. Nut, Impulse Starter (Was D2726 R).  Spring, Impulse Coupling, with Felt (Was AD1542 R).  Felt, Impulse Drive Member (Was D2667 R).	100- 100-	377 377 377 377 377 377 377 377 377 377
515 1212 2635 3055 3055 3055 3055 3398 3722 3794 6140 6214 6763 6822 7316 7334 A 7344 7343 7344 7343	Screw, Front Cover (Was D1145 R)  Connection Clip, Ground Outside (Was D2688 R)  Lock Washer, Front Bearing Plate Screw (Was D2720 R).  Lock Washer, Distributor Shaft Screw (Was D2720 R).  Lock Washer, Ground Terminal Screw (Was D2720 R).  Lock Washer, Pinion Gear Screw (Was D2720 R).  Washer, Ground Stud (Was D2716 R).  Screw, Rear Bearing Oil Hole Plug (Was D2675 R).  Lock Washer, Breaker Bar Spring Screw (Was C1324 R).  Washer, Insulating, Breaker Bar Terminal Screw (Was D2712 R).  Distributor Brush with Spring (Was AD1524 R).  Washer, Oil Seal (Impulse End) (Leather).  Plate, Impulse with Stop Pin (Was AD1543 R).  Shell, Impulse Coupling, with Spring Locating Pin (Was AD1541 R).  Impulse Drive Member (Was AD1531 R).  Screw, Stop Pin Plate (Was D2709 R).  Washer, Notched Impulse Coupling Nut (Was D2717 R).  Hex. Nut, Impulse Starter (Was D2726 R).  Spring, Impulse Coupling, with Felt (Was AD1542 R).  Felt, Impulse Drive Member (Was D2667 R).  Pawl, Impulse Coupling (Was D2718 R).	100- 100-	37   37   37   37   37   37   37   37
515 1212 2635 3055 3055 3055 3055 3398 3722 3794 6140 6214 6763 6822 7316 7344 7340 7343 7344 7343	Screw, Front Cover (Was D1145 R)  Connection Clip, Ground Outside (Was D2688 R)  Lock Washer, Front Bearing Plate Screw (Was D2720 R).  Lock Washer, Distributor Shaft Screw (Was D2720 R).  Lock Washer, Ground Terminal Screw (Was D2720 R).  Lock Washer, Pinion Gear Screw (Was D2720 R).  Lock Washer, Ground Stud (Was D2716 R).  Screw, Rear Bearing Oil Hole Plug (Was D2675 R).  Lock Washer, Breaker Bar Spring Screw (Was C1324 R).  Washer, Insulating, Breaker Bar Terminal Screw (Was D2712 R).  Distributor Brush with Spring (Was AD1524 R).  Washer, Oil Seal (Impulse End) (Leather).  Plate, Impulse with Stop Pin (Was AD1543 R).  Shell, Impulse Coupling, with Spring Locating Pin (Was AD1541 R).  Impulse Drive Member (Was AD1531 R).  Screw, Stop Pin Plate (Was D2709 R)  Washer, Notched Impulse Coupling Nut (Was D2717 R).  Hex. Nut, Impulse Starter (Was D2726 R).  Spring, Impulse Coupling, with Felt (Was AD1542 R).  Felt, Impulse Drive Member (Was D2667 R).  Pawl, Impulse Stop Lever (Was D2719 R).	100- 100-	37   37   37   37   37   37   37   37
515 1212 2635 3055 3055 3055 3055 3398 3722 3794 6140 6214 6763 67334 7344 7344 7343 7344 7347 7348 7349 7350	Screw, Front Cover (Was D1145 R)  Connection Clip, Ground Outside (Was D2688 R)  Lock Washer, Front Bearing Plate Screw (Was D2720 R).  Lock Washer, Distributor Shaft Screw (Was D2720 R).  Lock Washer, Ground Terminal Screw (Was D2720 R).  Lock Washer, Pinion Gear Screw (Was D2720 R).  Lock Washer, Ground Stud (Was D2716 R).  Screw, Rear Bearing Oil Hole Plug (Was D2675 R).  Lock Washer, Breaker Bar Spring Screw (Was C1324 R).  Washer, Insulating, Breaker Bar Terminal Screw (Was D2712 R).  Distributor Brush with Spring (Was AD1524 R).  Washer, Oil Seal (Impulse End) (Leather).  Plate, Impulse with Stop Pin (Was AD1543 R).  Shell, Impulse Coupling, with Spring Locating Pin (Was AD1541 R).  Impulse Drive Member (Was AD1531 R).  Screw, Stop Pin Plate (Was D2709 R)  Washer, Notched Impulse Coupling Nut (Was D2717 R).  Hex. Nut, Impulse Starter (Was D2726 R).  Spring, Impulse Coupling, with Felt (Was AD1542 R).  Felt, Impulse Drive Member (Was D2667 R).  Pawl, Impulse Stop Lever (Was D2719 R).	100- 100- 100- 100- 100- 100- 100- 100-	37   37   37   37   37   37   37   37
515 1212 2635 3055 3055 3055 3055 3398 3722 3794 6140 6214 6763 6822 7316 7334 A 7344 7344 7344 7344 7348 7349 7350 7351 7366 7523	Screw, Front Cover (Was D1145 R)  Connection Clip, Ground Outside (Was D2688 R)  Lock Washer, Front Bearing Plate Screw (Was D2720 R).  Lock Washer, Distributor Shaft Screw (Was D2720 R).  Lock Washer, Ground Terminal Screw (Was D2720 R).  Lock Washer, Pinion Gear Screw (Was D2720 R).  Lock Washer, Pinion Gear Screw (Was D2720 R).  Washer, Ground Stud (Was D2716 R).  Screw, Rear Bearing Oil Hole Plug (Was D2675 R).  Lock Washer, Breaker Bar Spring Screw (Was C1324 R).  Washer, Insulating, Breaker Bar Terminal Screw (Was D2712 R).  Distributor Brush with Spring (Was AD1524 R).  Washer, Oil Seal (Impulse End) (Leather).  Plate, Impulse with Stop Pin (Was AD1543 R).  Shell, Impulse Coupling, with Spring Locating Pin (Was AD1541 R).  Impulse Drive Member (Was AD1531 R).  Screw, Stop Pin Plate (Was D2709 R).  Washer, Notched Impulse Coupling Nut (Was D2717 R).  Hex. Nut, Impulse Starter (Was D2726 R).  Spring, Impulse Coupling, with Felt (Was AD1542 R).  Felt, Impulse Drive Member (Was D2667 R).  Pawl, Impulse Stop Lever (Was D2718 R).  Washer, Impulse Stop Lever (Was D2719 R).  Snap Ring, Impulse Pawl (Was D2666 R).  Insulation, Ground Terminal Connector (Was D2687 R).	100- 100-	37   37   37   37   37   37   37   37
515 1212 2635 3055 3055 3055 3055 3398 3722 3794 6140 6214 6763 6822 7316 7334 7340 7343 7344 7347 7348 7349 7350 7351 7366 7524	Screw, Front Cover (Was D1145 R)  Connection Clip, Ground Outside (Was D2688 R)  Lock Washer, Front Bearing Plate Screw (Was D2720 R).  Lock Washer, Distributor Shaft Screw (Was D2720 R).  Lock Washer, Ground Terminal Screw (Was D2720 R).  Lock Washer, Pinion Gear Screw (Was D2720 R).  Lock Washer, Pinion Gear Screw (Was D2720 R).  Washer, Ground Stud (Was D2716 R).  Screw, Rear Bearing Oil Hole Plug (Was D2675 R).  Lock Washer, Breaker Bar Spring Screw (Was C1324 R).  Washer, Insulating, Breaker Bar Terminal Screw (Was D2712 R).  Distributor Brush with Spring (Was AD1524 R).  Washer, Oil Seal (Impulse End) (Leather).  Plate, Impulse with Stop Pin (Was AD1543 R).  Shell, Impulse Coupling, with Spring Locating Pin (Was AD1541 R).  Impulse Drive Member (Was AD1531 R).  Screw, Stop Pin Plate (Was D2709 R).  Washer, Notched Impulse Coupling Nut (Was D2717 R).  Hex. Nut, Impulse Starter (Was D2726 R).  Spring, Impulse Coupling, with Felt (Was AD1542 R).  Felt, Impulse Drive Member (Was D2667 R).  Pawl, Impulse Coupling (Was D2718 R).  Washer, Impulse Stop Lever (Was D2719 R).  Snap Ring, Impulse Pawl (Was D2666 R).  Insulation, Ground Terminal Connector (Was D2687 R).  Felt Washer, Rotor Bearing, Impulse End (Was D2673 R).	100- 100- 100- 100- 100- 100- 100- 100-	37   37   37   37   37   37   37   37
515 1212 2635 3055 3055 3055 3055 3398 3722 3794 6140 6214 6763 6822 7316 7334 A 7344 7344 7344 7344 7345 7348 7349 7350 7351 7366 7523	Screw, Front Cover (Was D1145 R)  Connection Clip, Ground Outside (Was D2688 R)  Lock Washer, Front Bearing Plate Screw (Was D2720 R).  Lock Washer, Distributor Shaft Screw (Was D2720 R).  Lock Washer, Ground Terminal Screw (Was D2720 R).  Lock Washer, Pinion Gear Screw (Was D2720 R).  Lock Washer, Pinion Gear Screw (Was D2720 R).  Washer, Ground Stud (Was D2716 R).  Screw, Rear Bearing Oil Hole Plug (Was D2675 R).  Lock Washer, Breaker Bar Spring Screw (Was C1324 R).  Washer, Insulating, Breaker Bar Terminal Screw (Was D2712 R).  Distributor Brush with Spring (Was AD1524 R).  Washer, Oil Seal (Impulse End) (Leather).  Plate, Impulse with Stop Pin (Was AD1543 R).  Shell, Impulse Coupling, with Spring Locating Pin (Was AD1541 R).  Impulse Drive Member (Was AD1531 R).  Screw, Stop Pin Plate (Was D2709 R).  Washer, Notched Impulse Coupling Nut (Was D2717 R).  Hex. Nut, Impulse Starter (Was D2726 R).  Spring, Impulse Coupling, with Felt (Was AD1542 R).  Felt, Impulse Drive Member (Was D2667 R).  Pawl, Impulse Stop Lever (Was D2718 R).  Washer, Impulse Stop Lever (Was D2719 R).  Snap Ring, Impulse Pawl (Was D2666 R).  Insulation, Ground Terminal Connector (Was D2687 R).	100- 100- 100- 100- 100- 100- 100- 100-	37   37   37   37   37   37   37   37

Number	NAME AND DESCRIPTION	Magneto Serial Number	P
	AD1400 R MAGNETO PARTS—Continued		
	(Edison-Splitdorf Type CD Flange Mounted)		
7572	Screw, Magnet (Was D2710 R).	100-	1
7593	Insulator, Coil (Top) (Was D2684 R)	100-	{
7595	Insulator, Coil (Bottom) (Was D2685 R)	100-	5
7606	Lead Wire, Coil to Ground (Was AD1528 R)	100-	{
7616	Gasket, Timing Slot (Was D2671 R)	100-	{
7617	Stud, Ground Terminal (Was D2708 R)	100-	1
7717	Insulator, Coil Lead (Was D2686 R).	100-	3
7775	Terminal, Ground, Primary and Condenser Lead Wire (Was D2665 R)	100-	
16640	Screw, Breaker Bar Spring (Was D2700 R)	100-	
16756	Screw, Coil Clamp (Was D2707 R)	100-	
17394	Screw, Timing Slot (Was D2672 R)	100-	
18309	Screw, Distributor Shaft (Was D2706 R)	100-	
18309	Screw, Rotor and Distributor Gears (Was D2706 R)	100-	
29335	Washer, Breaker Bar Terminal Screw (Brass) (Was D2713 R)	100-	
29411	Washer, Distributor Gear (Was D2714 R)	100-	
29411	Washer, Rotor Pinion (Was D2714 R)	100-	
29555	Lock Washer, Magnet Screw (Was D2722 R)	100-	
29631	Screw, Breaker Terminal (Was D2705 R)	100-	
30537	Lock Washer, Impulse Shaft (Was D2721 R).	100-	
35207	Screw, Distributor Bearing Oil Hole (Was D2692 R)	100-18567	
35251	Screw, Breaker Base Plate (Was D2704 R)	100-	
35252	Screw, Contact Bracket Holding (Long) (Was D2703 R)	100-	
51202	Rotor Assembly (Was AD1540 R)	100-	
51209	Plate, Front Bearing (Was D2691 R)	100	
*51226	Breaker Point Assembly (51274 with 51275) (Was AD1535 R with	100	
	AD1536 R)	100-	
51227	Thumb Nut, Distributor Block (Was D2660 R)	100-	
51229	Pinion, Rotor (Was D2690 R)	100-	
51230	Gear, Distributor (Was D2680 R)	100-	
51231	Adjusting Plate, Breaker Bar (Was D2677 R)	100-	
51233	Clamp, Coil (Was D2683 R)	100-	
51234	Rotor Bearing (Was AD1539 R)	100-	
51236	Magnet (Was D2697 R)	100-	
51237	Oil Hole Plug (Was D2669 R)	100-	- 1
51244	Nut, Breaker Terminal (Special Round) (Was D2724 R).	100-	1
51252	Collar, Distributor Gear Spacing (Was D2681 R)	100-	
51253	Distributor Bearing (Was AD1537 R)	100-	
51254	Gasket, Front Cover (Was D2663 R).	100-	•
51255	Dowel Pin, Front Cover (Was D2664 R)	100-	
51256	Insulation, Breaker Stud (Was D2679 R).	100-	
51257	Terminal Bracket, Breaker Bar Spring (Was D2678 R)	100-	
51266	Retainer, Felt Washer Rotor Bearing (Was D2674 R)	100-	
51267	Gasket, Distributor Block (Was D2662 R)	100-	İ
51271	Disk Safety Can (Was D2676 R)	100-	
51272	Screw, Contact Bracket Pivot (Was D2701 R)	100-	
51273	Washer, Contact Bracket (Was D2711 R)	100-	
51283	Distributor Cam and Shaft (Was D2682 R)	100-	
51285	Wire Condenser Lead (Was AD1526 R)	100-	
51286	Wire, Breaker Lead (Was AD1530 R)	100-	
51287	Terminal Connector, Ground (Was D2689 R)	100-	
51301	Cover, Timing Slot (Was D2670 R).	100-	
51315	Wire, Primary Lead (Was AD1529 R).	100-	
51432	Coil Complete, with Primary and Ground Leads (Was AD1527 R)	100-	
51435	Sealing Cap, Main Bearing (Was D2693 R)	100-	
51436	Center Brush (Was AD1510 R)	100-	
51439	Front Cover, Gasket and Dowel Pin (Was AD1525 R)	100-	
51441	Condenser (Was AD1538 R)	100-	
51452	Distributor Block Complete (Was AD1523 R)	100-	
51459	Coil Spring, Distributor Block, High Tension Contact (Was D2661 R).	100-	
51530	Housing, Magneto (Was AD1532 R)	100-	
51580	Cam Wiper and Bracket (Was AD1533 R).	100-	
51655	Washer, Distributor Bearing Seal (Was D2888 R)	18568-	
51656	Felt. Distributor Bearing Seal (Was D2889 R)	18568-	
51664	Distributor Brush with Spring (Was AD1882 R)	41757-	- 1
	Snap Ring, Distributor Bearing (Was D2937 R)	42889-	
51666	Distributor Rotor (Was AD1534 R).	100-	
	Screw, Connector Plate (Was D2702 R)	100-	
51673	Screw, Connector Plate (was D2/04 N)	100	
51673 53367	Screw, Contact Bracket Holding (Short) (Was D2702 R)	100-	
51673 53367 53367	Screw, Contact Bracket Holding (Short) (Was D2702 R)		
51673 53367	Screw, Connector Flate (Was D2702 R)  Screw, Contact Bracket Holding (Short) (Was D2702 R)  Shim, Rotor Bearing, .002" (Was D2694 R)  Shim, Rotor Bearing, .003" (Was D2695 R)  Screw, Distributor Block (Was D2699 R)	100-	

<sup>\*</sup>Set of points. For best results replace both points. Individual points will be furnished only on special order.

Part Numbe		NAME AND DESCRIPTION	Magneto Serial Number	F
		AD1400 R MAGNETO PARTS—Continued		
		(Edison-Splitdorf Type CD Flange Mounted)		
	35 R	Key, Rotor Shaft (Splitdorf 73)	100-	
	50 R	Lock Washer, Timing Slot Screw (Splitdorf 23149)	100-	
	50 R	Lock Washer, Condenser Lead (Splitdorf 23149)		
	50 R	Lock Washer, Distributor Block Screw (Splitdorf 23149).	100-	
	50 R	Lock Washer, Breaker Bar Terminal Screw (Splitdorf 23149)	100-	
	50 R	Lock Washer, Coil Clamp Screw (Splitdorf 23149)	100 100	
	50 R	Lock Washer, Ground Stud (Splitdorf 23149) Lock Washer, Front Cover Screw (Splitdorf 23149)	100-	
D 221	13 R	Screw, Front Bearing Plate	100-	
	10 10	AB757 R MAGNETO PARTS		
103	91	(Wico Type AP477 B)	5867	1
108		Nut, Pinion (Was B1082 R)	5867-	
	84B	Gasket, Gear Case (Was B1064 R). Washer, Gear Case Sealing (Cork) (Was B1041 R).	5867-	1
108		Screw, Gear Case (Was B1093 R).	5867-	
109		Spring, Drive (Was B1074 R)	5867-	
109		Trin Arm (Was B1075 R)	5867-	
109		Lock Nut, Impulse (Was B1072 R)	5867-	
111		Pad, Gear Case Oil (Was B1065 R)	5867-	
111		Gasket, Cover (Was B1042 R)	5867-	
111		Screw, Cover (Was B1044 R)	5867-	
111 112		Washer, Cover Screw (Leather) (Was B1045 R)	5867- 5867-	
112		Coil Contact (Was B1043 R). Gasket, End Plate (Was B1077 R)	5867-	
113		Felt, Drive Shaft Seal (Was B1078 R).	5867-	
114		Key, Pinion Gear (Was B1083 R)	5867-	١.
114	47	Pinion Gear (Was B1066 R)	5867-	
115		Disk, Oiling (Was B1067 R)	5867-	
115		Scraper, Oil (Was B1080 R). Spring, Oil Scraper (Was B1081 R).	5867-	
115		Spring, Oil Scraper (Was B1081 R)	5867-	1
116		Bearing, Rotor (Was AB1226 R)	5867-	
116		Clip, Condenser (Was B1051 R)	5867-17866	
116 116		Stud, Cam (Was B1057 R) Wick, Cam Stud Oil (Was B1058 R)	5867- 5867-	
116		Pad, Cam Stud Oil (Was B1059 R)	5867-	
117		Support, Cam Stud Oil Pad (Was B1060 R)	5867-	
117	71	Pad. Main Oil (Was B1061 R)	5867-	1.
119		Block, Breaker Point Spring (Was AB1213 R)	5867-	
119		Pad, Cam Oil (Was B1038 R)	5867-	
119		Washer, Breaker Arm Spacing (Was B1087 R)	5867-	
	97 <b>T</b>	Shim, Breaker Arm Spacing Washer Washer, Breaker Arm Clamp (Was B1086 R)	5867-	
120 120		Washer, Friction (Was B1090 R)	5867- 5867-	
121		Clip, Distributor (Was B1039 R)	5867-	
121		Brush, Distributor (Was B1034 R).	5867-	
121		Spring, Distributor Brush (Was B1035 R)		
123	32	Clamp, Coil Core (Was B1069 R).	5867-	1.
141		Spacer, Breaker Arm (Was B1063 R)	5867-	
	33B	Drive Cup (Was B1108 R).	5867-	
	34B	End Plate (Was B1109 R)	5867-	
164		Screw, End Plate (Was B1094 R).	5867-	
	29 R 30 R	Lock Washer, Pinion Nut	5867-	
173 175		Cotter Key, Impulse Lock Nut. Plate, Coil Protecting (Was B1071 R).	5867- 5867-	1.
178		Nut, Condenser Lead (Was B1068 R)	5867 <del>-</del>	
188		Cover, Gear Case Sealing Washer (Was B1040 R)	5867-	
221		Gasket, Distributor Cap (Was B1106 R)	5867-	
223	36	Lock Washer, End Plate Screw (Was B1091 R)	5867-	
	64B	Coil Wedge (Was B1070 R)	5867-	
240		Support, Condenser (Was B1050 R).	5867-	
244		Clip, Condenser (Was B1271 R) Screw, Condenser Clip Drive (Was B1272 R)	17867-	
244		Screw, Condenser Clip Drive (Was B12'(2 R)	17867- 5867	
	8XA   43X	Pivot Trip, Arm (Was B1054 R) Snap Ring, Trip Arm (Was B1076 R)	5867- 5867-	
	95 R	Screw, Breaker Arm Clamp.	5867-	
	05 R	Screw, Breaker Arm Spring.	5867-	
	05 R	Screw, Condenser Support	5867-	
	05 R	Screw, Breaker Plate.	5867-	
132	20 R	Lock Washer, Gear Case Screw	5867-	
C 134	44 R	Lock Washer, Condenser Clip Nut.	5867-	

	NAME AND DESCRIPTION	Magneto Serial Number	Pl N
	AB757 R MAGNETO PARTS—Continued		
	(Wico Type AP477 B)		
C 1344 R	Lock Washer, Condenser Lead Nut	5867-	3
C 1344 R	Lock Washer, Coil Contact Screw		3
	Lock Washer, Con Contact Screw.	5867-	
C 1350 R	Lock Washer, Breaker Plate Screw	<u> 5867</u> –	3
C 1350 R	Lock Washer, Breaker Arm Clamp Screw	5867-	3
C 1350 R	Lock Washer, Breaker Arm Spring Screw	5867-	3
C 1350 R	Lock Washer, Fixed Contact Screw	5867-	3
C 1350 R	Lock Washer, Condenser Support Screw.	5867-	3
C 1350 R	Lock Washer, Coil Core Clamp Screw.	5867-	3
KA 761		5867-	3
XA 256	Was bondenser Contact (Was B1040 R)		
		5867-	3
XA 256	Washer, Fixed Contact Screw (Was B1047 R)	5867-	3
XA 345	Oil Plug (Was B1107 R).	5867–	3
M 32XA	Bushing, Condenser Contact Screw Insulating (Was B1053 R)	5867-	3
M 71X	Nut, Condenser Clip (Was B1052 R)	5867-17866	3
M 94X		5867-	3
M 126XB		5867-	3
M 127X	Washen Condensor Insulating (Was D1040 D)		3
		5867-	
M 155X		5867-	3
X 1097	Driven Flange Group (Was AB1221 R)	5867-	3
X 1122	Cover Assembly (Was AB1217 R)	5867-	3
X 1134	Impulse Stop Group (Was AB1222 R).	5867-	3
X 1145	Rotor Assembly (Was AB1223 R)	5867-	3
X 1220	Ventilating Screen Group (Was AB1208 R)	5867-	1 5
X 1230			3
	Con core Group (was AB1219 K).	5867-	
	Condenser to Breaker Lead Group (Was AB1225 R)	5867-	3
X 1570		5867-	8
X 2226		5867-	8
X 2228	Distributor Cap (Was AB1230 R)	5867-	1 8
X 2229	Secondary Interlead Group (Was AB1229 R)	5867-	1 8
X 2231		5867-	1
X 2237		5867-	1
X 2296	Main Housing Aggoraly (Was AD1294 D)	5867-	1
X 2595	Condenser Assembly (Was AB1220 R)	5867-	3
X 2770	Coil Unit	5867	3
X 3342	Breaker Point Assembly (X1205 with 1196) (Was AB1211 R with		
	AB1214 R)	5867-	3
X 3543	End Plate with Oil Seal		
		5867-	3
	AH653 R MAGNETO PARTS (Wico Type C Flange Mounted) Also repairs for Models "A", "A N" and "AW" Tractors Serial Nos. 410000-424024 and Models "AR" and "AO" Serial Nos. 250000-251485 on which original magneto has been replaced by	5867-	3
15 100	AH653 R MAGNETO PARTS (Wico Type C Flange Mounted) Also repairs for Models "A", "A N" and "AW" Tractors Serial Nos. 410000-424024 and Models "AR" and "AO" Serial Nos. 250000-251485 on which original magneto has been replaced by an AH653 R Magneto.		
15-186	AH653 R MAGNETO PARTS (Wico Type C Flange Mounted) Also repairs for Models "A", "A N" and "AW" Tractors Serial Nos. 410000-424024 and Models "AR" and "AO" Serial Nos. 250000-251485 on which original magneto has been replaced by an AH653 R Magneto. Spring, Drive (Was H648 R)	04600-	
16-480	AH653 R MAGNETO PARTS (Wico Type C Flange Mounted) Also repairs for Models "A", "A N" and "AW" Tractors Serial Nos. 410000-424024 and Models "AR" and "AO" Serial Nos. 250000-251485 on which original magneto has been replaced by an AH653 R Magneto. Spring, Drive (Was H648 R). Lock Spring, Distributor Arm (Was H642 R).	04600- 04600-	60 60
16-480 16-491C	AH653 R MAGNETO PARTS (Wico Type C Flange Mounted) Also repairs for Models "A", "A N" and "AW" Tractors Serial Nos. 410000-424024 and Models "AR" and "AO" Serial Nos. 250000-251485 on which original magneto has been replaced by an AH653 R Magneto. Spring, Drive (Was H648 R). Lock Spring, Distributor Arm (Was H642 R). Lock Nut. Impulse (Was H646 R)	04600- 04600- 04600-	دن دن دن
16-480 16-491C	AH653 R MAGNETO PARTS (Wico Type C Flange Mounted) Also repairs for Models "A", "A N" and "AW" Tractors Serial Nos. 410000-424024 and Models "AR" and "AO" Serial Nos. 250000-251485 on which original magneto has been replaced by an AH653 R Magneto. Spring, Drive (Was H648 R). Lock Spring, Distributor Arm (Was H642 R). Lock Nut, Impulse (Was H646 R). Distributor Arm with Spring (Was AH766 R).	04600- 04600-	69 69
16-480 16-491C	AH653 R MAGNETO PARTS (Wico Type C Flange Mounted) Also repairs for Models "A", "A N" and "AW" Tractors Serial Nos. 410000-424024 and Models "AR" and "AO" Serial Nos. 250000-251485 on which original magneto has been replaced by an AH653 R Magneto. Spring, Drive (Was H648 R). Lock Spring, Distributor Arm (Was H642 R). Lock Nut, Impulse (Was H646 R). Distributor Arm with Spring (Was AH766 R). Washer, Drive Cup Spacing (Brass) (Was H649 R).	04600- 04600- 04600- 04600-	د ق د ق د ق د ق
16-480 16-491C 16-X477B 16-583	AH653 R MAGNETO PARTS (Wico Type C Flange Mounted) Also repairs for Models "A", "A N" and "AW" Tractors Serial Nos. 410000-424024 and Models "AR" and "AO" Serial Nos. 250000-251485 on which original magneto has been replaced by an AH653 R Magneto. Spring, Drive (Was H648 R). Lock Spring, Distributor Arm (Was H642 R). Lock Nut, Impulse (Was H646 R). Distributor Arm with Spring (Was AH766 R). Washer, Drive Cup Spacing (Brass) (Was H649 R).	04600- 04600- 04600- 04600- 04600-	در و درو درو درو
16-480 16-491C 16-X477B 16-583 16-738	AH653 R MAGNETO PARTS (Wico Type C Flange Mounted) Also repairs for Models "A", "A N" and "AW" Tractors Serial Nos. 410000-424024 and Models "AR" and "AO" Serial Nos. 250000-251485 on which original magneto has been replaced by an AH653 R Magneto. Spring, Drive (Was H648 R). Lock Spring, Distributor Arm (Was H642 R). Lock Nut, Impulse (Was H646 R). Distributor Arm with Spring (Was AH766 R). Washer, Drive Cup Spacing (Brass) (Was H649 R). Screw, Breaker Point (Was E214 R).	04600- 04600- 04600- 04600- 04600- 04600-	
16-480 16-491C 16-X477B 16-583 16-738 16-738	AH653 R MAGNETO PARTS (Wico Type C Flange Mounted) Also repairs for Models "A", "A N" and "AW" Tractors Serial Nos. 410000-424024 and Models "AR" and "AO" Serial Nos. 250000-251485 on which original magneto has been replaced by an AH653 R Magneto. Spring, Dive (Was H648 R). Lock Spring, Distributor Arm (Was H642 R). Lock Nut, Impulse (Was H646 R). Distributor Arm with Spring (Was AH766 R). Washer, Drive Cup Spacing (Brass) (Was H649 R). Screw, Breaker Point (Was E214 R). Screw, Breaker Arm Spring (Was E214 R).	04600- 04600- 04600- 04600- 04600- 04600- 04600-	
16-480 16-491C 16-X477B 16-583 16-738 16-738 1118	AH653 R MAGNETO PARTS (Wico Type C Flange Mounted) Also repairs for Models "A", "A N" and "AW" Tractors Serial Nos. 410000-424024 and Models "AR" and "AO" Serial Nos. 250000-251485 on which original magneto has been replaced by an AH653 R Magneto. Spring, Drive (Was H648 R). Lock Spring, Distributor Arm (Was H642 R). Lock Nut, Impulse (Was H646 R). Distributor Arm with Spring (Was AH766 R). Washer, Drive Cup Spacing (Brass) (Was H649 R). Screw, Breaker Point (Was E214 R). Screw, Breaker Arm Spring (Was E214 R). Washer, Cover Screw (Leather) (Was B1045 R).	04600- 04600- 04600- 04600- 04600- 04600- 04600- 04600-	
16-480 16-491C 16-X477B 16-583 16-738 16-738 1118 1118	AH653 R MAGNETO PARTS (Wico Type C Flange Mounted) Also repairs for Models "A", "A N" and "AW" Tractors Serial Nos. 410000-424024 and Models "AR" and "AO" Serial Nos. 250000-251485 on which original magneto has been replaced by an AH653 R Magneto. Spring, Drive (Was H648 R). Lock Spring, Distributor Arm (Was H642 R). Lock Nut, Impulse (Was H646 R). Distributor Arm with Spring (Was AH766 R). Washer, Drive Cup Spacing (Brass) (Was H649 R). Screw, Breaker Point (Was E214 R). Screw, Breaker Arm Spring (Was E214 R). Washer, Cover Screw (Leather) (Was B1045 R). Washer, Distributor Cap (Leather) (Was B1045 R).	04600- 04600- 04600- 04600- 04600- 04600- 04600- 04600- 04600-	
16-480 16-491C 16-X477B 16-583 16-738 1118 1118 1118	AH653 R MAGNETO PARTS (Wico Type C Flange Mounted) Also repairs for Models "A", "A N" and "AW" Tractors Serial Nos. 410000-424024 and Models "AR" and "AO" Serial Nos. 250000-251485 on which original magneto has been replaced by an AH653 R Magneto. Spring, Divive (Was H648 R). Lock Spring, Distributor Arm (Was H642 R). Lock Nut, Impulse (Was H646 R). Distributor Arm with Spring (Was AH766 R). Washer, Drive Cup Spacing (Brass) (Was H649 R). Screw, Breaker Point (Was E214 R). Screw, Breaker Arm Spring (Was E214 R). Washer, Cover Screw (Leather) (Was B1045 R). Washer, Distributor Cap (Leather) (Was B1045 R). Scraper, Oil (Was B1080 R).	04600- 04600- 04600- 04600- 04600- 04600- 04600- 04600- 04600- 04600-	
16-480 16-491C 16-X477B 16-583 16-738 16-738 1118 1118 11152 1152	AH653 R MAGNETO PARTS (Wico Type C Flange Mounted) Also repairs for Models "A", "A N" and "AW" Tractors Serial Nos. 410000-424024 and Models "AR" and "AO" Serial Nos. 250000-251485 on which original magneto has been replaced by an AH653 R Magneto. Spring, Dive (Was H648 R). Lock Spring, Distributor Arm (Was H642 R). Lock Nut, Impulse (Was H646 R). Distributor Arm with Spring (Was AH766 R). Washer, Drive Cup Spacing (Brass) (Was H649 R). Screw, Breaker Point (Was E214 R). Screw, Breaker Arm Spring (Was E214 R). Washer, Cover Screw (Leather) (Was B1045 R). Washer, Distributor Cap (Leather) (Was B1045 R). Scraper, Oil (Was B1080 R).	04600- 04600- 04600- 04600- 04600- 04600- 04600- 04600- 04600-	
16-480 16-491C 16-X477B 16-583 16-738 1118 1118 1118	AH653 R MAGNETO PARTS (Wico Type C Flange Mounted) Also repairs for Models "A", "A N" and "AW" Tractors Serial Nos. 410000-424024 and Models "AR" and "AO" Serial Nos. 250000-251485 on which original magneto has been replaced by an AH653 R Magneto. Spring, Dive (Was H648 R). Lock Spring, Distributor Arm (Was H642 R). Lock Nut, Impulse (Was H646 R). Distributor Arm with Spring (Was AH766 R). Washer, Drive Cup Spacing (Brass) (Was H649 R). Screw, Breaker Point (Was E214 R). Screw, Breaker Arm Spring (Was E214 R). Washer, Cover Screw (Leather) (Was B1045 R). Washer, Distributor Cap (Leather) (Was B1045 R). Scraper, Oil (Was B1080 R).	04600- 04600- 04600- 04600- 04600- 04600- 04600- 04600- 04600- 04600-	
16-480 16-491C 16-X477B 16-583 16-738 16-738 1118 1118 11152 1152	AH653 R MAGNETO PARTS (Wico Type C Flange Mounted) Also repairs for Models "A", "A N" and "AW" Tractors Serial Nos. 410000-424024 and Models "AR" and "AO" Serial Nos. 250000-251485 on which original magneto has been replaced by an AH653 R Magneto. Spring, Divive (Was H648 R). Lock Spring, Distributor Arm (Was H642 R). Lock Nut, Impulse (Was H646 R). Distributor Arm with Spring (Was AH766 R). Washer, Drive Cup Spacing (Brass) (Was H649 R). Screw, Breaker Point (Was E214 R). Screw, Breaker Arm Spring (Was E214 R). Washer, Cover Screw (Leather) (Was B1045 R). Washer, Distributor Cap (Leather) (Was B1045 R). Scraper, Oil (Was B1080 R). Spring, Oil Scraper (Was B1081 R). Washer, Breaker Arm Spacing (Was B1087 R).	04600- 04600- 04600- 04600- 04600- 04600- 04600- 04600- 04600- 04600- 04600-	
16-480 16-491C 16-X477B 16-583 16-738 16-738 1118 1118 1115 1152 1153 1197	AH653 R MAGNETO PARTS (Wico Type C Flange Mounted) Also repairs for Models "A", "A N" and "AW" Tractors Serial Nos. 410000-424024 and Models "AR" and "AO" Serial Nos. 250000-251485 on which original magneto has been replaced by an AH653 R Magneto. Spring, Drive (Was H648 R). Lock Spring, Distributor Arm (Was H642 R). Lock Nut, Impulse (Was H646 R). Distributor Arm with Spring (Was AH766 R). Washer, Drive Cup Spacing (Brass) (Was H649 R). Screw, Breaker Point (Was E214 R). Screw, Breaker Arm Spring (Was E214 R). Washer, Cover Screw (Leather) (Was B1045 R). Washer, Distributor Cap (Leather) (Was B1045 R). Spring, Oil (Was B1080 R). Spring, Oil Scraper (Was B1081 R). Washer, Breaker Arm Spacing (Was B1087 R). Shim, Breaker Arm Spacing.	04600- 04600- 04600- 04600- 04600- 04600- 04600- 04600- 04600- 04600- 04600- 04600- 04600-	واق والم واق واق واق واق واق واق واق واق واق واق
16-480 16-491C 16-X477B 16-583 16-738 16-738 1118 1118 1118 1152 1153 1197 1197T 1207	AH653 R MAGNETO PARTS (Wico Type C Flange Mounted) Also repairs for Models "A", "A N" and "AW" Tractors Serial Nos. 410000-424024 and Models "AR" and "AO" Serial Nos. 250000-251485 on which original magneto has been replaced by an AH653 R Magneto. Spring, Drive (Was H648 R). Lock Spring, Distributor Arm (Was H642 R). Lock Nut, Impulse (Was H646 R). Distributor Arm with Spring (Was AH766 R). Washer, Drive Cup Spacing (Brass) (Was H649 R). Screw, Breaker Point (Was E214 R). Screw, Breaker Arm Spring (Was E214 R). Washer, Cover Screw (Leather) (Was B1045 R). Washer, Distributor Cap (Leather) (Was B1045 R). Scraper, Oil (Was B1080 R). Spring, Oil Scraper (Was B1081 R). Washer, Breaker Arm Spacing (Was B1087 R). Shim, Breaker Arm Spacing. Washer, Breaker Arm Clamp (Was B1086 R).	04600- 04600- 04600- 04600- 04600- 04600- 04600- 04600- 04600- 04600- 04600- 04600- 04600- 04600-	واق والم واق واق واق واق واق واق واق واق واق واق
16-480 16-491C 16-X477B 16-583 16-738 1118 1118 11152 1153 1197 1197T 1207 1379	AH653 R MAGNETO PARTS (Wico Type C Flange Mounted) Also repairs for Models "A", "A N" and "AW" Tractors Serial Nos. 410000-424024 and Models "AR" and "AO" Serial Nos. 250000-251485 on which original magneto has been replaced by an AH653 R Magneto. Spring, Drive (Was H648 R). Lock Spring, Distributor Arm (Was H642 R). Lock Nut, Impulse (Was H646 R). Distributor Arm with Spring (Was AH766 R). Washer, Drive Cup Spacing (Brass) (Was H649 R). Screw, Breaker Point (Was E214 R). Screw, Breaker Arm Spring (Was E214 R). Washer, Cover Screw (Leather) (Was B1045 R). Washer, Distributor Cap (Leather) (Was B1045 R). Spring, Oil Scraper (Was B1081 R). Spring, Oil Scraper (Was B1081 R). Washer, Breaker Arm Spacing (Was B1087 R). Shim, Breaker Arm Clamp (Was B1086 R). Pad, Main Oil (Was E209 R).	$\begin{array}{c} 04600-\\04$	
16-480 16-491C 16-X477B 16-583 16-738 16-738 1118 1118 1152 1153 1197 1197T 1207 1379 1383	AH653 R MAGNETO PARTS (Wico Type C Flange Mounted) Also repairs for Models "A", "A N" and "AW" Tractors Serial Nos. 410000-424024 and Models "AR" and "AO" Serial Nos. 250000-251485 on which original magneto has been replaced by an AH653 R Magneto. Spring, Dive (Was H648 R). Lock Spring, Distributor Arm (Was H642 R). Lock Nut, Impulse (Was H646 R). Distributor Arm with Spring (Was AH766 R). Washer, Drive Cup Spacing (Brass) (Was H649 R). Screw, Breaker Point (Was E214 R). Screw, Breaker Arm Spring (Was E214 R). Washer, Cover Screw (Leather) (Was B1045 R). Washer, Distributor Cap (Leather) (Was B1045 R). Scraper, Oil (Was B1080 R). Spring, Oil Scraper (Was B1081 R). Washer, Breaker Arm Spacing (Was B1087 R). Shim, Breaker Arm Spacing. Washer, Breaker Arm Clamp (Was B1086 R). Pad, Main Oil (Was E209 R). Screw, Condenser (Was E215 R).	04600- 04600- 04600- 04600- 04600- 04600- 04600- 04600- 04600- 04600- 04600- 04600- 04600- 04600- 04600- 04600-	
16-480 16-491C 16-X477B 16-583 16-738 1118 1118 11152 1153 1197 1197T 1207 1379 1383 1397	AH653 R MAGNETO PARTS (Wico Type C Flange Mounted) Also repairs for Models "A", "A N" and "AW" Tractors Serial Nos. 410000-424024 and Models "AR" and "AO" Serial Nos. 250000-251485 on which original magneto has been replaced by an AH653 R Magneto. Spring, Dive (Was H648 R). Lock Spring, Distributor Arm (Was H642 R). Lock Nut, Impulse (Was H646 R). Distributor Arm with Spring (Was AH766 R). Washer, Drive Cup Spacing (Brass) (Was H649 R). Screw, Breaker Point (Was E214 R). Screw, Breaker Arm Spring (Was E214 R). Washer, Cover Screw (Leather) (Was B1045 R). Washer, Distributor Cap (Leather) (Was B1045 R). Scraper, Oil (Was B1080 R). Spring, Oil Scraper (Was B1081 R). Washer, Breaker Arm Spacing (Was B1087 R). Shim, Breaker Arm Spacing. Washer, Breaker Arm Clamp (Was B1086 R). Pad, Main Oil (Was E209 R). Screw, Condenser (Was E215 R). Coil Contact, Secondary Interlead (Was E221 R).	04600- 04600- 04600- 04600- 04600- 04600- 04600- 04600- 04600- 04600- 04600- 04600- 04600- 04600- 04600- 04600- 04600-	
16-480 16-491C 16-X477B 16-583 16-738 1118 1118 11152 1153 1197 1197T 1207 1379 1383 1397 1404	AH653 R MAGNETO PARTS (Wico Type C Flange Mounted) Also repairs for Models "A", "A N" and "AW" Tractors Serial Nos. 410000-424024 and Models "AR" and "AO" Serial Nos. 250000-251485 on which original magneto has been replaced by an AH653 R Magneto. Spring, Drive (Was H648 R). Lock Spring, Distributor Arm (Was H642 R). Lock Nut, Impulse (Was H646 R). Distributor Arm with Spring (Was AH766 R). Washer, Drive Cup Spacing (Brass) (Was H649 R). Screw, Breaker Point (Was E214 R). Screw, Breaker Arm Spring (Was E214 R). Washer, Cover Screw (Leather) (Was B1045 R). Washer, Distributor Cap (Leather) (Was B1045 R). Scraper, Oil (Was B1080 R). Spring, Oil Scraper (Was B1081 R). Washer, Breaker Arm Spacing (Was B1087 R). Shim, Breaker Arm Clamp (Was B1086 R). Pad, Main Oil (Was E209 R). Screw, Condenser (Was E215 R). Coil Contact, Secondary Interlead (Was E221 R). Screw, Secondary Interlead Contact (Was H664 R).	04600- 04600- 04600- 04600- 04600- 04600- 04600- 04600- 04600- 04600- 04600- 04600- 04600- 04600- 04600- 04600- 04600-	والمن الرائع الرائع الرائع الرائع الرائع الرائع الرائع الرائع الرائع الرائع الرائع الرائع الرائع الرائع الرائع
16-480 16-491C 16-X477B 16-583 16-738 1118 1118 11152 1153 1197 1197T 1207 1379 1383 1397 1404	AH653 R MAGNETO PARTS (Wico Type C Flange Mounted) Also repairs for Models "A", "A N" and "AW" Tractors Serial Nos. 410000-424024 and Models "AR" and "AO" Serial Nos. 250000-251485 on which original magneto has been replaced by an AH653 R Magneto. Spring, Distributor Arm (Was H642 R). Lock Spring, Distributor Arm (Was H642 R). Lock Nut, Impulse (Was H646 R). Distributor Arm with Spring (Was AH766 R). Washer, Drive Cup Spacing (Brass) (Was H649 R). Screw, Breaker Point (Was E214 R). Screw, Breaker Arm Spring (Was E214 R). Washer, Cover Screw (Leather) (Was B1045 R). Washer, Distributor Cap (Leather) (Was B1045 R). Spring, Oil (Was B1080 R). Spring, Oil Scraper (Was B1081 R). Washer, Breaker Arm Spacing (Was B1087 R). Shim, Breaker Arm Clamp (Was B1086 R). Pad, Main Oil (Was E209 R). Screw, Condenser (Was E215 R). Coil Contact, Secondary Interlead (Was E221 R). Screw, Secondary Interlead Contact (Was H664 R). Spacer, Breaker Arm (Was B1063 R).	04600- 04600- 04600- 04600- 04600- 04600- 04600- 04600- 04600- 04600- 04600- 04600- 04600- 04600- 04600- 04600- 04600-	واق والم واق واق واق واق واق والم والم واق واق واق واق واق واق واق واق واق واق
16-480 16-491C 16-X477B 16-583 16-738 1118 1118 11152 1153 1197 1197T 1207 1379 1383 1397 1404	AH653 R MAGNETO PARTS (Wico Type C Flange Mounted) Also repairs for Models "A", "A N" and "AW" Tractors Serial Nos. 410000-424024 and Models "AR" and "AO" Serial Nos. 250000-251485 on which original magneto has been replaced by an AH653 R Magneto. Spring, Distributor Arm (Was H642 R). Lock Spring, Distributor Arm (Was H642 R). Lock Nut, Impulse (Was H646 R). Distributor Arm with Spring (Was AH766 R). Washer, Drive Cup Spacing (Brass) (Was H649 R). Screw, Breaker Point (Was E214 R). Screw, Breaker Arm Spring (Was E214 R). Washer, Cover Screw (Leather) (Was B1045 R). Washer, Distributor Cap (Leather) (Was B1045 R). Spring, Oil (Was B1080 R). Spring, Oil Scraper (Was B1081 R). Washer, Breaker Arm Spacing (Was B1087 R). Shim, Breaker Arm Clamp (Was B1086 R). Pad, Main Oil (Was E209 R). Screw, Condenser (Was E215 R). Coil Contact, Secondary Interlead (Was E221 R). Screw, Secondary Interlead Contact (Was H664 R). Spacer, Breaker Arm (Was B1063 R).	04600- 04600- 04600- 04600- 04600- 04600- 04600- 04600- 04600- 04600- 04600- 04600- 04600- 04600- 04600- 04600- 04600-	واق والم واق واق واق واق واق والم والم واق واق واق واق واق واق واق واق واق واق
16-480 16-491C 16-X477B 16-583 16-738 16-738 1118 11152 1153 1197 1197T 1207 1379 1383 1397 1404 1418	AH653 R MAGNETO PARTS (Wico Type C Flange Mounted) Also repairs for Models "A", "A N" and "AW" Tractors Serial Nos. 410000-424024 and Models "AR" and "AO" Serial Nos. 250000-251485 on which original magneto has been replaced by an AH653 R Magneto. Spring, Distributor Arm (Was H642 R). Lock Spring, Distributor Arm (Was H642 R). Lock Nut, Impulse (Was H646 R). Distributor Arm with Spring (Was AH766 R). Washer, Drive Cup Spacing (Brass) (Was H649 R). Screw, Breaker Point (Was E214 R). Screw, Breaker Arm Spring (Was E214 R). Washer, Cover Screw (Leather) (Was B1045 R). Washer, Distributor Cap (Leather) (Was B1045 R). Spring, Oil Scraper (Was B1081 R). Washer, Breaker Arm Spacing (Was B1087 R). Shim, Breaker Arm Spacing. Washer, Breaker Arm Clamp (Was B1086 R). Pad, Main Oil (Was E209 R). Screw, Condenser (Was E215 R). Coil Contact, Secondary Interlead (Was E221 R). Screw, Secondary Interlead (Was H664 R). Spacer, Breaker Arm (Was B1063 R). Gasket, Condenser Case (Was E216 R)	04600- 04600-	واق والم المواد والم والم والم والم والم والم والم والم
16-480 16-491C 16-X477B 16-583 16-738 1118 1118 1152 1153 1197 1197T 1207 1379 1383 1397 1404 1418 1533 1727A	AH653 R MAGNETO PARTS (Wico Type C Flange Mounted) Also repairs for Models "A", "A N" and "AW" Tractors Serial Nos. 410000-424024 and Models "AR" and "AO" Serial Nos. 250000-251485 on which original magneto has been replaced by an AH653 R Magneto. Spring, Distributor Arm (Was H642 R). Lock Spring, Distributor Arm (Was H642 R). Lock Nut, Impulse (Was H646 R). Distributor Arm with Spring (Was AH766 R). Washer, Drive Cup Spacing (Brass) (Was H649 R). Screw, Breaker Point (Was E214 R). Screw, Breaker Arm Spring (Was E214 R). Washer, Distributor Cap (Leather) (Was B1045 R). Washer, Distributor Cap (Leather) (Was B1045 R). Scraper, Oil (Was B1080 R). Spring, Oil Scraper (Was B1081 R). Washer, Breaker Arm Spacing (Was B1087 R). Shim, Breaker Arm Spacing. Washer, Breaker Arm Clamp (Was B1086 R). Pad, Main Oil (Was E209 R). Screw, Condenser (Was E215 R). Coil Contact, Secondary Interlead (Was E221 R) Screw, Secondary Interlead Contact (Was H664 R). Spacer, Breaker Arm (Was B1063 R). Gasket, Condenser Case (Was E216 R) Terminal, Primary Lead (Was H643 R).	04600- 04600-	රට පට පට පට පට පට පට පට පට පට පට පට පට පට
16-480 16-491C 16-X477B 16-583 16-738 1118 1118 11152 1153 1197 1197T 1207 1379 1383 1397 1404 1418 1533 1727A	AH653 R MAGNETO PARTS (Wico Type C Flange Mounted)  Also repairs for Models "A", "A N" and "AW" Tractors Serial Nos. 410000-424024 and Models "AR" and "AO" Serial Nos. 250000-251485 on which original magneto has been replaced by an AH653 R Magneto.  Spring, Drive (Was H648 R). Lock Spring, Distributor Arm (Was H642 R). Lock Nut, Impulse (Was H646 R). Distributor Arm with Spring (Was AH766 R). Washer, Drive Cup Spacing (Brass) (Was H649 R). Screw, Breaker Point (Was E214 R). Screw, Breaker Arm Spring (Was E214 R). Washer, Cover Screw (Leather) (Was B1045 R). Washer, Distributor Cap (Leather) (Was B1045 R). Scraper, Oil (Was B1080 R). Spring, Oil Scraper (Was B1081 R). Washer, Breaker Arm Spacing (Was B1087 R). Shim, Breaker Arm Spacing. Washer, Breaker Arm Clamp (Was B1086 R). Pad, Main Oil (Was E209 R). Screw, Condenser (Was E215 R). Coil Contact, Secondary Interlead (Was E221 R). Screw, Secondary Interlead Contact (Was H664 R). Spacer, Breaker Arm (Was B1063 R). Gasket, Condenser Case (Was E216 R) Terminal, Primary Lead (Was H643 R). Plate, Coil Protecting (Was E224 R).	04600- 04600-	යට යට යට යට යට යට යට යට යට යට යට යට යට ය
16-480 16-491C 16-X477B 16-583 16-738 1118 1118 11152 1153 1197 1197T 1207 1379 1383 1397 1404 1418 1533 1727A 1760 1814	AH653 R MAGNETO PARTS (Wico Type C Flange Mounted) Also repairs for Models "A", "A N" and "AW" Tractors Serial Nos. 410000-424024 and Models "AR" and "AO" Serial Nos. 250000-251485 on which original magneto has been replaced by an AH653 R Magneto. Spring, Drive (Was H648 R). Lock Spring, Distributor Arm (Was H642 R). Lock Nut, Impulse (Was H646 R). Distributor Arm with Spring (Was AH766 R). Washer, Drive Cup Spacing (Brass) (Was H649 R). Screw, Breaker Point (Was E214 R). Screw, Breaker Arm Spring (Was E214 R). Washer, Cover Screw (Leather) (Was B1045 R). Washer, Distributor Cap (Leather) (Was B1045 R). Spring, Oil (Was B1080 R). Spring, Oil Scraper (Was B1081 R). Washer, Breaker Arm Spacing (Was B1087 R). Shim, Breaker Arm Clamp (Was B1086 R). Pad, Main Oil (Was E209 R). Screw, Condenser (Was E215 R). Coil Contact, Secondary Interlead (Was E221 R). Screw, Secondary Interlead (Was H664 R). Spacer, Breaker Arm (Was B1063 R). Gasket, Condenser Case (Was E216 R) Terminal, Primary Lead (Was E224 R). Terminal, Primary Ground (Was H644 R).	04600- 04600-	00 00 00 00 00 00 00 00 00 00 00 00 00
16-480 16-491C 16-X477B 16-583 16-738 1118 1118 11152 1153 1197 1197T 1207 1379 1383 1397 1404 1418 1533 1727A 1760 1814 2061B	AH653 R MAGNETO PARTS (Wico Type C Flange Mounted) Also repairs for Models "A", "A N" and "AW" Tractors Serial Nos. 410000-424024 and Models "AR" and "AO" Serial Nos. 250000-251485 on which original magneto has been replaced by an AH653 R Magneto. Spring, Drive (Was H648 R). Lock Spring, Distributor Arm (Was H642 R). Lock Nut, Impulse (Was H646 R). Distributor Arm with Spring (Was AH766 R). Washer, Drive Cup Spacing (Brass) (Was H649 R). Screw, Breaker Point (Was E214 R). Screw, Breaker Arm Spring (Was E214 R). Washer, Cover Screw (Leather) (Was B1045 R). Washer, Distributor Cap (Leather) (Was B1045 R). Scraper, Oil (Was B1080 R). Spring, Oil Scraper (Was B1081 R). Washer, Breaker Arm Spacing (Was B1087 R). Shim, Breaker Arm Clamp (Was B1086 R). Pad, Main Oil (Was E209 R). Screw, Condenser (Was E215 R). Coil Contact, Secondary Interlead (Was E221 R). Screw, Secondary Interlead Contact (Was H664 R). Spacer, Breaker Arm (Was B1063 R). Gasket, Condenser Case (Was E216 R) Terminal, Primary Lead (Was H643 R). Plate, Coil Protecting (Was E224 R). Terminal, Primary Ground (Was H644 R). Cup, Drive (Was H647 R).	04600- 04600-	0.0 0.0 0.0 0.0 0.0 0.0 0.0 0.0 0.0 0.0
16-480 16-491C 16-X477B 16-583 16-738 16-738 1118 1118 11152 1153 1197 1197T 1207 1383 1397 1404 1418 1533 1727A 1760 1814	AH653 R MAGNETO PARTS (Wico Type C Flange Mounted) Also repairs for Models "A", "A N" and "AW" Tractors Serial Nos. 410000-424024 and Models "AR" and "AO" Serial Nos. 250000-251485 on which original magneto has been replaced by an AH653 R Magneto. Spring, Drive (Was H648 R). Lock Spring, Distributor Arm (Was H642 R). Lock Nut, Impulse (Was H646 R). Distributor Arm with Spring (Was AH766 R). Washer, Drive Cup Spacing (Brass) (Was H649 R). Screw, Breaker Point (Was E214 R). Screw, Breaker Arm Spring (Was E214 R). Washer, Cover Screw (Leather) (Was B1045 R). Washer, Distributor Cap (Leather) (Was B1045 R). Spring, Oil (Was B1080 R). Spring, Oil Scraper (Was B1081 R). Washer, Breaker Arm Spacing (Was B1087 R). Shim, Breaker Arm Clamp (Was B1086 R). Pad, Main Oil (Was E209 R). Screw, Condenser (Was E215 R). Coil Contact, Secondary Interlead (Was E221 R). Screw, Secondary Interlead (Was H664 R). Spacer, Breaker Arm (Was B1063 R). Gasket, Condenser Case (Was E216 R) Terminal, Primary Lead (Was E224 R). Terminal, Primary Ground (Was H644 R).	04600- 04600-	3 3 3 3 3 3 3 3 3 3 3 3 3 3 3 3 3 3 3 3

Number	AH653 R MAGNETO PARTS—Continued   Number   Num	Plate No.	
2288 2495 2496 2497 2503 2504 2505 2537 2538 2641 2745 A 179X A 243X A 705 R C 1350 R C 1350 R C 1350 R C 1350 R I 1350	(Wico Type C Flange Mounted) Also repairs for Models "A", "AN" and "AW" Tractors Serial Nos. 410000-424024 and Models "AR" and "AO" Serial Nos. 250000-251485 on which original magneto has been replaced by an AH653 R Magneto. Wedge, Coil (Was B1070 R). Retainer, Drive Spring (Was H652 R). Bushing, Rotor (Was H645 R). Gasket, Impulse Stop (Was H655 R). Gasket, Distributor Cap (Was H655 R). Gasket, Distributor Cap (Was H656 R). Clamp, Coil Core (Was H657 R). Plate, Oil Pad Spring (Was H660 R). Screw, Distributor Cap (Was H662 R). Screw, Cover (Was H663 R). Screw, Impulse Stop Group (Was H661 R). Disk, Oiling (Was H669 R). Oil Seal, Impulse (Was AH763 R). Pawl, Impulse (Was H641 R). Snap Ring, Trip Arm (Was B1076 R). Screw, Fixed Contact. Lock Washer, Fixed Contact Screw. Lock Washer, Secondary Interlead Contact Screw. Lock Washer, Coll Core Clamp Screw. Lock Washer, Condenser Screw. Lock Washer, Drive Cup Spacing (Steel) (Was H650 R). Washer, Drive Cup Spacing (Steel) (Was H650 R). Washer, Drive Cup Spacing (Steel) (Was H650 R). Washer, Drive Cup Spacing (Steel) (Was H650 R). Washer, Fixed Contact Screw (Was B1047 R). Washer, Fixed Contact Screw (Was B1047 R). Washer, Fixed Contact Screw (Was B1047 R). Washer, Drive Cup (Was H651 R). Screw, Coil Core Clamp (Was B1092 R). Condenser (Was AH768 R). Core, Coil (Was AH768 R). Secondary Interlead (Was AH762 R). Secondary Interlead (Was AH764 R). Coil Unit (Was AH768 R). Cop, Distributor (Was AH765 R). Housing Group, Main (Was AH771 R). Rotor (Was AH770 R).	04600- 04600-	999999999999999999999999999999999999999

<sup>\*</sup>Set of points. For best results replace both points. Individual points will be furnished only on special order.

Part	NAME AND DESCRIPTION	Serial N	umber
Number	NAME AND DESCRIPTION	A, AN, AW	AR, AO
	AA200 R AND AA580 R SCHEBLER		
	CARBURETORS	440000 407000	070000
1-K	Spring, Friction Ball (Was 57 W)	410000-487999	
15-29	Screw, Choker Disk (Was SI-18)	410000-487999	250000-
15-57	Adjusting Screw, Throttle Lever (Was 71 W)	410000-487999	250000-
15-285	Screw, Throttle Disk (Was 70 W)	410000-487999	250000-
18-O	Spring, Throttle Stop  Spring, Nozzle Retaining (Was 65 W)	410000-487999	250000-
25-J	Spring, Nozzle Retaining (Was 65 W).	410000-487999	250000-
25-V	Shring. Unoker Lever Friction (was 00 w/	410000-487999	250000-
321 R	Gasket. Carburetor to Manifold.	410000-487999	250000-
A 705 R	Screw in Swivel Pin	410000-487999	250000-
AA 200 R	Carburetor Complete	410000-487999	
AA 580 R	Carburetor Complete Choker Lever and Shaft Assembly.		250000-
AB 1843 R	Choker Lever and Shaft Assembly.	410000-487999	
B 1663 R	Pin, Swivel	410000-487999	
B 1664 R	Washer, on Swivel Pin	410000-487999	
D 392 R	Body, Solder Bushing, Fuel Pipe (Schebler S2192)	410000-487999	
DLT7-A	Bowl. Casting (Was 97 W)	410000-425850	
DLT-13	Bowl, Casting (Was B449 R).	425851-487999	
P 52	Washer, Choke Lever Friction Spring (Was 72 W)	410000-487999	
P 348	Choker Disk, Air Valve	410000-487999	
P 710	Gasket, Bowl Retaining Nut (Was B457 R).	425851-487999	252406-
P 713	Gasket, Bowl Nut (Was 64 W)	410000-425850	
P 791	Gasket, Float Valve Seat (Was 73 W)	410000-487999	
P 850	Washer, Choker Friction (Was 74 W)	410000-487999	
P 947	Lever. Float (Was 75 W)	410000-487999	
P 948	Disk, Throttle (Was 76 W)	410000-487999	
P 950 P 951 S 93B	Gasket, Strainer (Was 77 W)	410000-487999	
P 951_	Gasket, Bowl (Was 78 W)	410000-487999	
S 93B	Screw, Throttle Lever (Was 17 W)	410000-487999	
S 98	Pipe Plug, Hex. Head (Was 79 W).	410000-487999	
S 98 S 98B S 211G S 245	Pipe Plug, Headless (Was 80 W) Stop Pin, Throttle Lever (Was 67 W)	410000-487999	
S 211G	Stop Pin, Throttle Lever (Was 67 W)	410000-487999	
S 245	Lock Washer, Throttle Disk Screw (Was 81 W)	410000-487999	
S 251A	Friction Ball, Needle Valve (Was 41 W)	410000-487999 $410000-487999$	
S 763	Plug Screw for Drilled Holes (Was A1830 R).	410000-487998	250000-252405
S 1096	Nut, Bowl Retaining (Was 46 W)	410000-423830	
S 1121	Drain Cock.	410000-487999	
S 1393	Lock Washer, Choker Disk Screw (Was 63 W)	410000-487999	
S 1506	Drill Plug (7/32", -32) (Was 83 W)	410000-487999	
S 1506 S 2041 S 2146	Drill Plug (1/4", -28) (Was 85 W)	410000-487999	
S 2146	Pin, Float Pivot (Was 90 W).	410000-487999	
S 2147 S 2151C	Screw, Float Bearing (Was 91 W)	410000-487999	
S 2151C	Idle Plug (Was A832 R)	410000-487999	
S 2154	Screw, Choker Friction Spring (Was 94 W)	410000-487999	
S 2183A	Nozzle (Was 95 W). Shaft, Throttle (Was C2502_R)	410000-487999	
S 2369	Shait, Infottle (was 0.2002 R)	425851-487999	1 - 1 - 1 - 1
S 2424	Nut, Bowl Retaining (Was B450 R)	410000-487999	
S 2471 S 2472	Bushing, Throttle Shaft, Upper (Was C2504 R) Bushing, Throttle Shaft, Lower (Was C2505 R)	410000-487998	
	Bushing, Throttle Shart, Lower (Was C2503 R)	425851-487999	
S 2482	Busning, Inrottle Shart, Lower (Was D2000 It)	410000-487999	
S 2502	Plug Screw for Drilled Holes (Was 45 W). Clamp Screw, Throttle Lever Adjusting Screw (Was	410000-40199	20000
SI -10		410000-487999	250000-
************	10 W) Body, Carburetor (Was AA219 R)	410000-48133	
*WSX2721	Screw and Washer, Float (Was 4 W).	410000-423838	
X 1178B	Cork Float (Was 69 W)	410000-487999	
X 2457	Needle, High Speed.	410000-487999	
X 2458	Needle, High Speed.	410000-487999	
X 2461	Needle, Idle	410000-487999	
X 2462	Strainer, Complete Throttle Lever Assembly (Was C2506 R).	410000-487999	
X 2648	Throttle Lever Assembly (Was C2500 R).	410000-40199	
X 2653	Float Valve and Seat Assembly (Was C2501 R)	410000-48799	
*X 2691	Body, Carburetor (Was AA581 R).		250000-252400
X 2692	Throttle Lever Assembly (Was AA578 R)	425851-48799	9
X 2773	Body and Bushing Assembly (Was AA743 R) Body, Carburetor, with Bushing (Was AA744 R)	440001-40199	252406-
*X 2774			

<sup>\*</sup>Used only on Carburetors with Gray Iron Bodies.
\*\*Used only on Carburetors with Bronze Bodies.

Part	NAME AND DESCRIPTION	Serial	Number	_ 1
Number	MARE AND DESCRIPTION	A, AN, AW	AR, AO	
	AA2498 R SCHEBLER CARBURETOR			
1-K	Spring, Friction Ball (Was 57 W)	488000-		١
15-29	Screws, Choker Disk (Was SI-18)	488000-		
15-57	Adjusting Screws, Throttle Lever (Was 71 W)	488000-		- 1
15-285	Scrows Throttle Disk (Was 70 W)	488000- 488000-		
18-O	Screws, Throttle Disk (Was 70 W)			- 1
25-J	Spring, Inrottle Stop	488000-		
25-V	Spring, Nozzle Retainer (Was 65 W). Spring, Choke Lever Friction (Was 68 W).	488000-		
47-193	Spring, Choke Lever Friction (was 68 w)	488000-		
	Nozzle	488000-		
705 R	Screw in Choke Lever and Shaft Swivel Pin	488000-		
A 2498 R	Carburetor Complete (Substitute for AF240 R)	488000-		
B 1843 R	Choke Lever and Shaft Assembly	488000-		
1663 R	Swivel Pin.	488000-	<b></b>	1
1664 R	Washer on Swivel Pin	488000-		
392 R	Bushing (Fuel Pipe to Carburetor) (Schebler S2192)	488000-		1
LT-13	Bowl Casting (Was B449 R)	488000-		1
52	Washer, Choke Lever Friction Spring (Was 72 W).	488000-	<b></b>	ľ
348	Disk, Air Valve Choker	488000-		١
710	Gasket, Bowl Nut (Was B457 R)	488000-		1
791	Gasket, Float Valve Seat (Was 73 W)	488000-		
850	Washer, Choke Friction (Was 74 W)	488000-		
947	Lever, Float (Was 75 W)	488000-		
948	Disk, Throttle (Was 76 W)	488000-		- 1
950	Gasket, Strainer (Was 77 W)	488000-		- 1
951	Gasket, Bowl (Was 78 W)	488000-		- 1
93B	Screw, Throttle Lever (Was 17 W)	488000-		
98	Pipe Plug, Hex. Head (Was 79 W)	488000-		
98B	Pine Plug Headless (Was 80 W)	488000-		
211G	Pipe Plug, Headless (Was 80 W)	488000-	·   · · · · · · · · · · · · · · · · · ·	
98B 211G 245	Lock Washer, Throttle Disk Screws (Was 81 W)	488000- 488000-		
251A	Existing Dall Adjusting Mondle (Was of W)			
763	Friction Ball Adjusting Needle (Was 41 W)	488000-		
	Drill Plug (Was A1830 R)	488000-		
1121	Drain Cock	488000-		1
1393 1506	Lock Washer Choker Disk Screw (Was 63 W)	488000-		- 1
1506	Drill Plug (Was 83 W)	488000-		- 1
2041	Drill Plug (Was 85 W)	488000-		
2146	Pin, Float Pivot (Was 90 W)	488000-		
2147	Screw, Float Bearing (Was 91 W) Plug, Economizer (Was B855 R)	488000-		
2151E 2154	Plug, Economizer (Was B855 R)	488000-		
	Screw, Choke Friction Spring (Was 94 W) Shaft, Throttle (Was C2502 R)	488000-		
2369	Shaft, Throttle (Was C2502 R)	488000-		
2424	Nut. Bowl Retaining (Was B450 R)	488000-		
2471	Bushing, Throttle Shaft, Upper (Was C2504 R)	488000-		.
2482	Bushing, Throttle Shaft, Lower (Was D2530 R)	488000-		.
2502	Plug Screw for Drilled Holes (Was 45 W).	488000-	<b></b>	. 1
I -10	Clamp Screw, Throttle Lever Adjusting (Was 10 W).	488000-		. 1
1178B	Screw and Washer, Float (Was 4 W)	488000-		. 1
2457	Float, Cork (Was 69 W)	488000-		
2458	Load Needle Assembly	488000-	1	
2461	Idle Needle Assembly	488000-	1	
2462	Strainer Complete	488000-		- 1
2648	Lever, Throttle (Was C2506 R)	488000-	1	
Z 2653	Float Valve and Seat Assembly (Was C2501 R)	488000-		٠.
Σ 2890	Body with Plugs and Bushings (Was AF241 R)	488000-		
	wown minimatings and washings ( ) as Allari Ib)	**************************************		٠ ۱

### A 14 R	$\begin{array}{c} 00 - \\ 00 - \\ 00 - 476999 \\ 00 - 476999 \\ 00 - 476999 \\ 00 - 476999 \end{array}$	250000- 250000- 250000-
## A 444 R	00-00-00-476999 $00-476999$ $00-476999$ $00-476999$	250000-
## A 444 R	00-00-00-476999 $00-476999$ $00-476999$ $00-476999$	250000-
A 444 R	00-00-00-476999 $00-476999$ $00-476999$ $00-476999$	250000-
A 447 R. Clamp, Air Cleaner to Carburetor Elbow Hose.  4100 A 526 R. Elbow, Carburetor Air Intake. 4100 A 527 R. Gasket, Vortox Cleaner. 4100 A 688 R. Spring, Disk Retaining. 4100 A 690 R. Washer, Cup Retaining Rod A 970 R. Plug, Air Cleaner Bracket.  4710 A 2063 R. Cup, Air Cleaner Elbow to Carburetor. A 2063 R. Cup, Air Cleaner Clubow to Carburetor. A 2065 R. Cup, Air Cleaner Clubow to Carburetor. A 2066 R. Gasket, Air Cleaner Cup. A 2167 R. Gasket, Air Cleaner Cup. A 2447 R. Elbow, Carburetor Air Intake. A 361 R. Air Cleaner Complete (Vortox). A 362 R. Stack, Air Cleaner Intake. A 363 R. Body Assembly, Vortox Air Cleaner. A 393 R. Cup with Bottom Strap, Vortox Air Cleaner. A 474 R. Stack, Air Cleaner Intake (15" High). AA 474 R. Stack, Air Cleaner Intake (15" High). AA 579 R. Rod, Retaining, with Washer and Nut. A 799 R. Body Assembly, Vortox Air Cleaner. AA 799 R. Body Assembly, Vortox Air Cleaner. AA 799 R. Body Assembly, Vortox Air Cleaner. AA 799 R. Rod, Retaining, with Washer and Nut. A 2225 AA 791 R. Rod, Retaining, with Washer and Nut. A 2242 R. Rod, Retaining, with Washer and Nut. A 2242 R. Bracket, A215 R., with Air Stack, Air Cleaner AA 2428 R. Air Cleaner Intake (Low). AA 1770 R. Al 1889 R. Spring, Bail Assembly, Air Cleaner. AA 2003 R. Bracket, A215 R., with Air Stack, Air Cleaner AA 2428 R. Air Cleaner (Substitute AA2423 R). Bracket, A215 R., with Air Stack, Air Cleaner AA 2428 R. Air Cleaner (Substitute AA2423 R). Bracket, A215 R., with Air Stack, Air Cleaner AA 2428 R. Air Cleaner (Substitute AA2423 R). Bracket, A215 R., with Air Stack, Air Cleaner AA 2428 R. Air Cleaner (Substitute AA2423 R). Bracket, A215 R., with Air Stack, Air Cleaner AA 2428 R. Bracket, Cleaner (Substitute AA2423 R). Bracket, A215 R., with Air Stack, Air Cleaner AA 2428 R. Bracket, A216 R. With Air Stack, Air Cleaner AA 2428 R. Socket Wrench for Spade Lug and Flywheel Bolt Nuts. A 578 R. Socket Wrench for Connecting Rod Bolt Nuts. A 667 R. Socket Wrench for Lug and Flywheel Bolt Nuts. A 668 R. Socket Wrench for Connecting	$\begin{array}{c} 00-476999 \\ 00-476999 \\ 00-476999 \\ 00-476999 \end{array}$	
A 526 R Gasket, Vortox Cleaner. 4100 A 527 R Gasket, Vortox Cleaner. 4100 A 688 R Spring, Disk Retaining Rod. 4100 A 970 R Hose, Air Cleaner Bracket. 4100 A 970 R Cup, Air Cleaner Elbow to Carburetor. 4100 A 2065 R Cup, Air Cleaner Clubow to Carburetor. 4770 A 2065 R Spring, Baffle Retaining, Air Cleaner. 4770 A 2067 R Gasket, Air Cleaner Cup. 4770 A 2167 R Gasket, Air Cleaner. 4770 A 2447 R Elbow, Carburetor Air Intake. 4770 A 361 R Air Cleaner Intake. 4100 AA 362 R Scack, Air Cleaner Intake. 4100 AA 392 R Body Assembly, Vortox Air Cleaner. 4100 AA 394 R Disk with Handle, Air Cleaner Cup. 4100 AA 394 R Disk with Handle, Air Cleaner Cup. 4100 AA 379 R Rod, Retaining, with Washer and Nut. 4100 AA 474 R Scack, Air Cleaner Intake (15" High) 4100 AA 474 R Scack, Air Cleaner Intake (15" High) 4100 AA 477 R Scack, Air Cleaner Intake (Low). 510 AA 790 R Rod, Retaining, with Washer and Nut. 4100 AA 1879 R Rod, Retaining, with Washer and Nut. 4100 AA 1879 R Scack, Air Cleaner Intake (Low). 510 AA 1981 R Cup with Bottom Strap, Vortox Air Cleaner. 4225 AA 790 R Rod, Retaining, with Washer and Nut. 4100 AA 1970 R Spring, Bail Assembly, Air Cleaner. 4225 AA 790 R Rod, Retaining, With Washer and Nut. 4100 AA 1879 R Scack, Air Cleaner Intake (Low). 510 AA 1981 R Cup with Bottom Strap, Vortox Air Cleaner 4770 AA 1887 R Scack, Air Cleaner Intake (Low). 510 AA 1981 R Scacket, A2115 R, with Air Stack, Air Cleaner 4770 AA 2424 R Saffle, Air Cleaner (Substitute AA2423 R). 610 AA 2424 R Saffle, Air Cleaner Substitute AA2423 R). 610 AA 2425 R Cup with Bottom Strap, Vortox Air Cleaner 4951 AA 2426 R Cup and AA2063 R Baffle) 610 AA 348 R Tool Box. 4100 AA 348 R Tool Box. 4100 AA 348 R Tool Box. 4100 AA 348 R Tool Box. 4100 AA 348 R Tool Box. 4100 AA 348 R Tool Box. 4100 AA 348 R Tool Box. 4100 AA 348 R Tool Box. 4100 AA 348 R Tool Box. 4100 AA 348 R Tool Box. 4100 AA 348 R Tool Box. 4100 AA 348 R Tool Box. 4100 AA 348 R Tool Box. 4100 AA 348 R Tool Box. 4100 AA 350 R Tool Box A Tool Box A Tool Box A Tool Box A Tool Box A Tool Box A Too	$00-476999 \ 00-476999 \ 00-476999$	250000-
A 527 R         Gasket, Vortox Cleaner         4100           A 688 R         Spring, Disk Retaining         4100           A 970 R         Washer, Cup Retaining Rod         4100           A 971 R         Hose, Air Cleaner Elbow to Carburetor	$00-476999 \ 00-476999$	250000-
A 688 R         Spring, Disk Retaining.         4100           A 690 R         Washer, Cup Retaining Rod.         4100           A 971 R         Hose, Air Cleaner Bracket.	00-476999	
A 970 R         971 R         Hose, Air Cleaner Elbow to Carburetor.           A 2063 R         Cup, Air Cleaner (Substitute AA2423 R).         4770           A 2066 R         Spring, Baffle Retaining, Air Cleaner.         4770           A 2167 R         Gasket, Air Cleaner Cup.         4770           A 2447 R         Clebow, Carburetor Air Intake.         4770           AA 361 R         Air Cleaner Complete (Vortox).         4100           AA 392 R         Body Assembly, Vortox Air Cleaner.         4100           AA 393 R         Body Assembly, Vortox Air Cleaner.         4100           AA 394 R         Body Assembly, Vortox Air Cleaner.         4100           AA 395 R         Rod, Retaining, with Washer and Nut.         4100           AA 394 R         Rod, Retaining, with Washer and Nut.         4100           AA 579 R         Rod, Retaining, with Washer and Nut.         4205           AA 790 R         Rod, Retaining, with Washer and Nut.         4225           AA 790 R         Rod, Retaining, with Washer and Nut.         4225           AA 790 R         Rod, Retaining, with Washer and Nut.         4225           AA 291 R         Bracket, A2115 R, with Air Stack, Air Cleaner         4770           AA 1941 R         Bracket, A215 R, with Air Stack, Air Cleaner         4770		250000-
A 970 R         971 R         Hose, Air Cleaner Elbow to Carburetor         4.770           A 2063 R         Cup, Air Cleaner (Substitute AA2423 R)         4.770           A 2066 R         Spring, Baffle Retaining, Air Cleaner         4.770           A 2167 R         Gasket, Air Cleaner Cup         4.770           AA 361 R         Air Cleaner Complete (Vortox)         4.100           AA 362 R         Stack, Air Cleaner Intake         4.100           AA 393 R         Body Assembly, Vortox Air Cleaner         4.100           AA 393 R         Cup with Bottom Strap, Vortox Air Cleaner         4.100           AA 394 R         Ako 474 R         Rod, Retaining, with Washer and Nut         4.100           AA 595 R         Rod, Retaining, with Washer and Nut         4.100           AA 790 R         Rod, Retaining, with Washer and Nut         4.225           AA 790 R         Rod, Retaining, with Washer and Nut         4.225           AA 790 R         Rod, Retaining, With Washer and Nut         4.225           AA 790 R         Rod, Retaining, With Washer and Nut         4.225           AA 790 R         Rod, Retaining, With Washer and Nut         4.225           AA 298 R         Asomatic Retains         4.225           AA 1941 R         Rod, Retaining, With Washer and Nut	00_476000!	250000-
A 2063 R Cup, Air Cleaner Elbow to Carburetor. Cup, Air Cleaner (Substitute AA2423 R). 4770 A 2065 R Spring, Baffle Retaining, Air Cleaner. 4770 A 2167 R Gasket, Air Cleaner. 4770 A 2167 R Gasket, Air Cleaner. 4770 AA 361 R Air Cleaner Complete (Vortox). 4100 AA 362 R Stack, Air Cleaner Intake. 4100 AA 392 R Body Assembly, Vortox Air Cleaner. 4100 AA 394 R Cup with Bottom Strap, Vortox Air Cleaner. 4100 AA 395 R Rod, Retaining, with Washer and Nut. 4100 AA 477 R Rod, Retaining, with Washer and Nut. 4100 AA 798 R Body Assembly, Vortox Air Cleaner. 4225 AA 790 R Rod, Retaining, with Washer and Nut. 4225 AA 791 R Cup with Bottom Strap, Vortox Air Cleaner. 4225 AA 791 R Cup with Bottom Strap, Vortox Air Cleaner. 4225 AA 887 R Rod, Retaining, with Washer and Nut. 4225 AA 887 R Rod, Retaining, with Washer and Nut. 4225 AA 887 R Rod, Retaining, with Washer and Nut. 4225 AA 1717 R Body Assembly, Vortox Air Cleaner. 4225 AA 1717 R Bracket, A2115 R, with Air Stack, Air Cleaner 4224 R). Bracket, A2115 R, with Air Stack, Air Cleaner 4770 AA 2424 R Bracket, A2387 R, with Air Stack, Air Cleaner 4770 AA 2424 R Bracket, A2387 R, with Air Stack, Air Cleaner 4770 AA 2424 R Bracket, A2387 R, with Air Stack, Air Cleaner 4770 AA 2424 R Bracket, A2387 R, with Air Stack, Air Cleaner 4880 AA 2425 R Cip Cleaner (Substitute AA2423 R). 4770 AA 2426 R Gracket, A2663 R Cup and AA2063 R Baffle) Bracket, Air Cleaner (Substitute AA2423 R). 4770 AA 2424 R Bracket, A2663 R Cup and AA2063 R Baffle) Bracket, Air Cleaner 670 R Cup with Baffle and Eyebolts (Substitute for A2063 R Cup and A2063 R Baffle) Bracket, A1700 R Gasket, Elbow to Carburetor. 4100  **TOOL BOX AND TOOLS**  **A 358 R Socket Wrench for Lug and Flywheel Bolt Nuts. 4667 C 1551 R Socket Wrench for Lug and Flywheel Bolt Nuts. 4667 C 1551 R Socket Wrench for Connecting Rod Bolt Nuts. 4667 C 1551 R Socket Wrench for Connecting Rod Bolt Nuts. 4667 C 1551 R Socket Wrench for Connecting Rod Bolt Nuts. 4667 C 1551 R Socket Wrench for Connecting Rod Bolt Nuts. 4667 C 1551 R Socket Wrench f		250000-
A 2068 R		250000-
A 2065 R Gasket, Air Cleaner Cup. 4770 A 2167 R Gasket, Air Cleaner Cup. 4770 AA 361 R Air Cleaner Cup 4770 AA 361 R Air Cleaner Intake. 4770 AA 362 R Air Cleaner Intake. 4100 AA 362 R Stack, Air Cleaner Intake. 4100 AA 393 R Cup with Bottom Strap, Vortox Air Cleaner 4100 AA 394 R Rod, Retaining, with Washer and Nut. 4100 AA 579 R Inlet Pipe and Elbow, A959 R, Carburetor Body Assembly, Vortox Air Cleaner 4225 AA 790 R Rod, Retaining, with Washer and Nut. 4225 AA 791 R Cup with Bottom Strap, Vortox Air Cleaner 4225 AA 191 R Cup with Bottom Strap, Vortox Air Cleaner 4225 AA 191 R Cup with Bottom Strap, Vortox Air Cleaner 4225 AA 191 R Cup with Bottom Strap, Vortox Air Cleaner 4225 AA 191 R Cup with Bottom Strap, Vortox Air Cleaner 4225 AA 2024 R Air Cleaner Intake (Low). 5848 R R Challen A 191 R Cup with Bottom Strap, Vortox Air Cleaner 4770 AA 1839 R Spring, Bail Assembly, Air Cleaner 4770 AA 1941 R Cup with Bottom Strap, Vortox Air Cleaner 4770 AA 1941 R Cup with Bottom Strap, Vortox Air Cleaner 4770 AA 1941 R Cup with Bottom Strap, Vortox Air Cleaner 4770 AA 2242 R Air Cleaner (Substitute AA2423 R) 4770 AA 2242 R Coll Cup Assembly with Baffle and Eyebolts (Substitute for A2063 R Cup and AA2063 R Baffle) 4170 AA 2424 R Coll Cup, Complete 6101 Cup, Complete 6101 Cup, Complete 6101 Cup, Complete 6101 Cup, Complete 6101 Cup, Complete 6101 Cup, Complete 6101 Cup, Complete 6101 Cup, Complete 6101 Cup, Complete 6101 Cup, Complete 6101 Cup, Complete 6101 Cup, Complete 6101 Cup, Complete 6101 Cup, Complete 6101 Cup, Complete 6101 Cup, Complete 6101 Cup, Complete 6101 Cup 6101 C		250000-
A 2066 R Gasket, Air Cleaner Cup. A 2147 R Gasket, Air Cleaner Cup. A 2447 R Gasket, Air Cleaner. Elbow, Carburetor Air Intake. AA 361 R Air Cleaner Complete (Vortox). AA 362 R Stack, Air Cleaner Intake. AA 392 R Body Assembly, Vortox Air Cleaner. AA 393 R Cup with Bottom Strap, Vortox Air Cleaner. AA 395 R Rod, Retaining, with Washer and Nut. AA 396 R Rod, Retaining, with Washer and Nut. AA 579 R Body Assembly, Vortox Air Cleaner. AA 789 R Body Assembly, Vortox Air Cleaner. AA 789 R Body Assembly, Vortox Air Cleaner. AA 789 R Body Assembly, Vortox Air Cleaner. AA 789 R Body Assembly, Vortox Air Cleaner. AA 789 R Body Assembly, Vortox Air Cleaner. AA 789 R Body Assembly, Vortox Air Cleaner. AA 789 R Body Assembly, Vortox Air Cleaner. AA 789 R Body Assembly, Vortox Air Cleaner. AA 789 R Body Assembly, Vortox Air Cleaner. AA 2063 R Body Assembly, Vortox Air Cleaner. AA 1779 R Bracket, A2115 R, with Air Stack, Air Cleaner. AA 1778 R Bracket, A215 R, with Air Stack, Air Cleaner. AA 2242 R Bracket, A2387 R, with Air Stack, Air Cleaner. AA 2242 R Bracket, A2387 R, with Air Stack, Air Cleaner. AA 2424 R Bracket, A2387 R, with Air Stack, Air Cleaner. AA 2424 R Bracket, A2387 R, with Air Stack, Air Cleaner. AA 2424 R Bracket, A2387 R, with Air Stack, Air Cleaner. AA 2424 R Bracket, A2387 R, with Air Stack, Air Cleaner. AA 2424 R Bracket, A2387 R, with Air Stack, Air Cleaner. AA 2424 R Bracket, A2387 R, with Air Stack, Air Cleaner. AA 2425 R Bracket, A2387 R, with Air Stack, Air Cleaner. AA 2426 R Bracket, A2387 R, with Air Stack, Air Cleaner. AA 2427 R Bracket, A2387 R, with Air Stack, Air Cleaner. AA 2428 R Bracket, A2387 R, with Air Stack, Air Cleaner. AA 2428 R Bracket, A2387 R, with Air Stack, Air Cleaner. AA 2428 R Bracket, A2387 R, with Air Stack, Air Cleaner. AA 2428 R Bracket, A2387 R, with Air Stack, Air Cleaner. AA 2428 R Bracket, A2387 R, with Air Stack, Air Cleaner. AA 2428 R Bracket, A2387 R, with Air Stack, Air Cleaner. AA 2428 R Bracket, A2387 R, with Air Stack, Air Cleaner. AA 2428 R Bracket, A2387 R, wi	00-495106	
A 2167 R A 2147 R Bibow, Carburetor Air Intake. 4770 AA 361 R Air Cleaner Complete (Vortox). 4100 AA 362 R AA 392 R Body Assembly, Vortox Air Cleaner. 4100 AA 394 R Disk with Handle, Air Cleaner Cup. 4100 AA 395 R R Rod, Retaining, with Washer and Nut. 4100 AA 789 R Body Assembly, Vortox Air Cleaner. 4100 AA 395 R R Rod, Retaining, with Washer and Nut. 4100 AA 779 R Body Assembly, Vortox Air Cleaner. 4225 AA 790 R AA 781 R Cup with Bottom Strap, Vortox Air Cleaner. 4225 AA 791 R Cup with Bottom Strap, Vortox Air Cleaner. 4225 AA 791 R Cup with Bottom Strap, Vortox Air Cleaner. 4225 AA 791 R Cup with Bottom Strap, Vortox Air Cleaner. 4225 AA 791 R Cup with Bottom Strap, Vortox Air Cleaner. 4225 AA 887 R Stack, Air Cleaner Intake (15" High). 4100 AB 4761 R AA 2424 R AA 1941 R AA 2063 R AA 2424 R AA 2424 R AA 2424 R AA 2424 R AA 2424 R AA 2424 R AA 2424 R AA 2424 R AA 2424 R AA 2424 R AA 2424 R Cup with Bottom Strap, Vortox Air Cleaner 4770 AA 2424 R AA 2424 R AA 2424 R AA 2424 R AA 2425 R Cup and AA263 R Cup and AA2063 R Cup Assembly, With Air Stack, Air Cleaner 4770 AA 2424 R AA 2425 R Cup Assembly with Baffle and Eyebolts (Substitute for A2063 R Cup and AA2063 R Baffle) Baffle, Air Cleaner (Substitute A24223 R) AA 2424 R Cup Assembly with Baffle and Eyebolts (Substitute for A2063 R Cup and AA2063 R Baffle) Baffle, Air Cleaner Conplete. 4951 AA 2425 R Cup Assembly with Baffle and Eyebolts (Substitute for A2063 R Cup and AA2063 R Baffle) Baffle, Air Cleaner Coll Cup, Complete. 4951 AA 2426 R Cup Assembly Nut. 4951 AA 2426 R Cup Assembly Nut. 4951 AA 2426 R Cup Assembly Nut. 4951 AA 2426 R Cup Assembly Nut. 4951 AA 2426 R Cup Assembly Nut. 4951 AA 2426 R Cup Assembly Nut. 4951 Au 2426 R Cup And A250 Au 240 Au 2426 R Au 2427 R Au 2426 R Au 2426 R Au 2427 R Au 2426 R Au		
A 2447 R A 361 R A 361 R Air Cleaner Complete (Vortox)		
AA 361 R AA 362 R AA 392 R Body Assembly, Vortox Air Cleaner		••••
AA 362 R AA 392 R AA 393 R AA 394 R AA 394 R Cup with Bottom Strap, Vortox Air Cleaner Disk with Handle, Air Cleaner Cup AA 395 R AA 474 R AA 474 R AA 474 R Stack, Air Cleaner Intake (15" High) AA 579 R AA 789 R Body Assembly, Vortox Air Cleaner AA 789 R Body Assembly, Vortox Air Cleaner AA 789 R Body Assembly, Vortox Air Cleaner AA 789 R Body Assembly, Vortox Air Cleaner Cup with Bottom Strap, Vortox Air Cleaner AA 791 R Cup with Bottom Strap, Vortox Air Cleaner Cup with Bottom Strap, Vortox Air Cleaner AA 1797 R AA 1797 R Bracket, Air Cleaner Intake (Low) Cup with Bottom Strap, Vortox Air Cleaner Air Stack, Air Cleaner Intake (Low) Spring, Bail Assembly, Air Cleaner Air Stack less Bracket (Part of AA1779 R and A2242 R) Baffle, Air Cleaner (Substitute AA2423 R) Baffle, Air Cleaner (Substitute AA2423 R) Baffle, Air Cleaner Air Cleaner Complete Cil Cup Assembly with Baffle and Eyebolts (Substitute for A2063 R Cup and AA2063 R Baffle) Baffle, Air Cleaner Cil Cup, Complete Cil 1572 R Cil Cup, Complete Cil 1572 R Cil Cup, Complete Cil 1572 R Cil Cup, Complete Cil 1572 R Col Box Col		250000-
AA 392 R AA 393 R Cup with Bottom Strap, Vortox Air Cleaner	00-476999	200000-
AA 393 R AA 394 R Disk with Handle, Air Cleaner Cup. 4100 AA 474 R AA 579 R AA 789 R AA 790 R AA 790 R AA 791 R Cup with Bottom Strap, Vortox Air Cleaner. 4225 AA 790 R Body Assembly, Vortox Air Cleaner. 4225 AA 791 R Cup with Bottom Strap, Vortox Air Cleaner. 4225 AA 791 R Cup with Bottom Strap, Vortox Air Cleaner. 4225 AA 887 R AA 887 R AA 887 R AA 1779 R Bracket, A2115 R, with Air Stack, Air Cleaner 4770 AA 1889 R AA 1941 R AI 75 Stack, Air Cleaner Intake (Low). 4770 Bracket, A2115 R, with Air Stack, Air Cleaner 4770 AA 2063 R Baffle, Air Cleaner (Substitute AA2423 R). 4770 AA 2242 R Bracket, A2387 R, with Air Stack, Air Cleaner 4880 AA 2299 R AA 2423 R Oil Cup Assembly with Baffle and Eyebolts (Substitute for A2063 R Cup and AA2063 R Baffle) Baffle, Air Cleaner. 4951 AA 2424 R BAA 2425 R AA 2425 R Coil Cup, Complete. 4951 AA 2426 R Baffle, Air Cleaner. 4951 Cup, Complete. 4951 Cup, Cup, Cup, Cup, Cup, Cup, Cup, Cup,		250000-251377
AA 394 R AA 395 R AA 395 R AA 474 R AA 474 R AA 579 R AA 579 R AA 789 R AA 789 R AA 789 R AA 789 R AA 791 R Cup with Bottom Strap, Vortox Air Cleaner AA 1791 R AA 1797 R AA 1797 R AA 1797 R AA 1797 R AA 1797 R AA 1797 R AA 1797 R AA 1797 R AA 1797 R AA 1797 R AA 1797 R AA 1797 R AA 1797 R AA 1797 R AA 1797 R AA 1797 R AA 1797 R AA 1794 R AA 1794 R AA 1794 R AA 1795 R AA 1795 R AA 1795 R AA 1796 R AA 1797 R AA 1797 R AA 1797 R AA 1797 R Bracket, A2115 R, with Air Stack, Air Cleaner Air Stack less Bracket (Part of AA1779 R and Aa-2242 R) AA 2242 R AA 2242 R Bracket, A2387 R, with Air Stack, Air Cleaner Air Cleaner Complete Oil Cup Assembly with Baffle and Eyebolts (Substitute for A2063 R Cup and AA2063 R Baffle) Baffle, Air Cleaner. Oil Cup, Complete AA 2425 R AA 2426 R C 1572 R C 0il Cup, Complete C 1572 R C 0il Cup, Complete C 1572 R C 0il Cup, Complete C 1572 R C 0il Cup, Complete C 1572 R C 0il Cup, Complete C 1572 R C 0il Cup, Complete C 1573 R C 1574 R C 1575 R C 1575 R C 1575 R C 1575 R C 1576 R C 1577 R C 1577 R C 1577 R C 1577 R C 1577 R C 1577 R C 1577 R C 1577 R C 1577 R C 1577 R C 1577 R C 1578 R C 1579 R C 1579 R C 1579 R C 1579 R C 1579 R C 1579 R C 1579 R C 1579 R C 1579 R C 1579 R C 1579 R C 1579 R C 1579 R C 1570 R C 1571 R C 1571 R C 1571 R C 1572 R C 1571 R C 1572 R C 1574 R C 1575 R C 1575 R C 1575 R C 1575 R C 1576 R C 1577 R		250000-251377
AA 395 R AA 474 R AA 474 R AA 579 R AA 579 R Inlet Pipe and Elbow, A959 R, Carburetor AA 789 R AA 790 R AA 790 R AA 791 R Cup with Bottom Strap, Vortox Air Cleaner AA 1779 R AA 1889 R AA 1871 R AA 1889 R AA 1941 R AA 2263 R AA 2242 R AA 2242 R AA 2242 R AA 2423 R AA 2424 R AA 2424 R AA 2424 R AA 2425 R AA 2426 R C 1572 R C 1572 R C 1572 R C 1572 R C 1573 R AA 348 R AA 348 R AA 348 R AA 348 R A 577 R AA 188 G AB 689 R A 577 R AB 689 R AB 689 R C 1 591 R C 1 578 R C 1 591 R C 1 578 R C 1 591 R C		250000-
AA 474 R AA 579 R AA 789 R AA 790 R AA 790 R AA 791 R AA 791 R AA 791 R AA 791 R AA 887 R AA 1791 R Bracket, Air Cleaner Intake (Low). AA 1799 R Bracket, A2115 R, with Air Stack, Air Cleaner. AA 1799 R AA 1889 R AA 1941 R AA 2063 R AA 2242 R AA 2242 R AA 2242 R AA 2242 R AA 2424 R AA 2424 R AA 2424 R AA 2424 R AA 2424 R AA 2424 R AA 2424 R AA 2424 R AA 2424 R AA 2425 R AA 2426 R AA 2426 R AA 2426 R AA 2426 R AA 2427 R AA 2426 R AA 2426 R AA 2427 R AA 2428 R AA 2428 R AA 2428 R AA 2428 R AA 2429 R AA 2429 R AB 2429 R AB 2420 R AB 2420 R AA 2		250000-251377
AA 579 R		250000-
AA 789 R       Body Assembly, Vortox Air Cleaner       4225         AA 791 R       Rod, Retaining, with Washer and Nut       4225         AA 887 R       Stack, Air Cleaner Intake (Low)       4770         AA 1779 R       Bracket, A2115 R, with Air Stack, Air Cleaner       4770         AA 1941 R       Air Stack less Bracket (Part of AA1779 R and AA2242 R)       4770         AA 2063 R       Baffle, Air Cleaner (Substitute AA2423 R)       4770         AA 2242 R       Bracket, A2387 R, with Air Stack, Air Cleaner       480         AA 2424 R       Bracket, A2387 R, with Air Stack, Air Cleaner       480         AA 2424 R       Oil Cup Assembly with Baffle and Eyebolts (Substitute for A2063 R Cup and AA2063 R Baffle)       4770         AA 2424 R       Baffle, Air Cleaner       4951         AA 2425 R       Oil Cup, Complete       4951         AA 2426 R       Eyebolt and Wing Nut       4951         C 1572 R       Wing Nut, Cup Retaining Bolt       4100         AA 348 R       Tool Box       4100         AA 459 R       Tool Box       4770         AA 348 R       Tool Box       4770         AB 689 R       Socket Wrench for Spade Lug and Flywheel Bolt Nuts       4667         C 1591 R       Socket Wrench for Connecting Rod Bolt Nuts       4667 </td <td></td> <td>250000-</td>		250000-
AA 790 R AA 791 R AA 791 R AA 887 R AA 1799 R AA 1799 R AA 1799 R AA 1799 R AA 1799 R Bracket, A2115 R, with Air Stack, Air Cleaner AIr Stack less Bracket (Part of AA1779 R and AA2242 R AA 2063 R AA 2242 R AA 2242 R AA 2243 R AA 2243 R AA 2424 R AA 2424 R AA 2424 R AA 2424 R AA 2425 R C 1572 R D 1034 R C 1572 R D 1034 R C 1572 R D 1034 R C 1577 R AA 388 R AA 577 R AA 577 R AA 577 R AA 578 R AA 577 R AA 578 R AA 1783 R C 1591 R C 15		251378-
AA 791 R       Cup with Bottom Strap, Vortox Air Cleaner       4225         AA 1779 R       Stack, Air Cleaner Intake (Low)       4770         AA 1889 R       Bracket, A2115 R, with Air Stack, Air Cleaner       4770         AA 2063 R       Baffle, Air Cleaner (Substitute AA2423 R)       4770         AA 2242 R       Baffle, Air Cleaner (Substitute AA2423 R)       4770         AA 2423 R       Baffle, Air Cleaner (Substitute AA2423 R)       4770         AA 2424 R       Baffle, Air Cleaner Complete       4770         AA 2425 R       Air Cleaner Complete       4770         Baffle, Air Cleaner       4951         Gil Cup, Complete       4951         Baffle, Air Cleaner       4951         Oil Cup, Complete       4951         Eyebolt and Wing Nut       4951         Wing Nut, Cup Retaining Bolt       4100         Gasket, Elbow to Carburetor       4100         AA 348 R       Tool Box       4770         AA 459 R       Aa 1783 R       450         AA 1783 R       Aa 1783 R       450         B 353 R       Cocket Wrench for Lug and Flywheel Bolt Nuts       4667         C 1591 R       Socket Wrench for Connecting Rod Bolt Nuts       467         B 368 R       Ball, Power Shaft Sliding Gea		251378-
AA 887 R         Stack, Air Cleaner Intake (Low)         4770           AA 1779 R         Bracket, A2115 R, with Air Stack, Air Cleaner         4770           AA 1941 R         Air Stack less Bracket (Part of AA1779 R and A2242 R)		251378-
AA 1889 R AA 1941 R Air Stack less Bracket (Part of AA1779 R and AA2242 R) AA 2063 R AA 2242 R AA 2299 R AA 2423 R AA 2424 R AA 2425 R AA 2426 R AA 2426 R AA 2426 R AA 2426 R AA 2426 R AA 2427 R AA 2426 R AA 2427 R AA 2426 R AA 2426 R AA 2426 R AA 2426 R AA 2426 R AA 2426 R AA 2426 R AA 2427 R AA 2426 R AA 2426 R AA 2426 R AA 2426 R AA 2426 R AA 2426 R AA 2426 R AA 2426 R AA 2427 R AA 2426 R AA 2426 R AA 2426 R AA 2426 R C 1572 R C 1572 R C 1572 R AA 348 R AA 348 R AA 348 R AA 348 R AA 459 R AA 348 R AA 459 R AA 1783 R AA 1783 R AA 1783 R AA 1783 R AA 1783 R AA 1783 R AA 1783 R AA 1783 R AA 1783 R AA 1783 R AA 1783 R AA 1783 R B 353 R C 1591 R		250000-
AA 1889 R AA 1941 R Air Stack less Bracket (Part of AA1779 R and AA2242 R) AA 2063 R AA 2242 R AA 2299 R AA 2423 R AA 2424 R AA 2425 R AA 2425 R AA 2426 R AA 2426 R AA 2426 R AA 2426 R AA 2427 R AA 2427 R AA 2427 R AA 2428 R AA 2428 R AA 2428 R AA 2428 R AA 2428 R AA 2428 R AA 2429 R AA 2420 R A		
2242 R) Baffle, Air Cleaner (Substitute AA2423 R) AA 2242 R Bracket, A2387 R, with Air Stack, Air Cleaner AA 2299 R AA 2423 R Oil Cup Assembly with Baffle and Eyebolts (Substitute for A2063 R Cup and AA2063 R Baffle) Baffle, Air Cleaner Oil Cup, Complete Baffle, Air Cleaner Oil Cup, Complete Baffle, Air Cleaner Oil Cup, Complete Baffle, Air Cleaner Oil Cup, Complete Baffle, Air Cleaner Oil Cup, Complete Baffle, Air Cleaner Oil Cup, Complete Baffle, Air Cleaner Oil Cup Assembly with Baffle and Eyebolts (Substitute for A2063 R Cup and AA2063 R Baffle) Baffle, Air Cleaner Oil Cup Assembly with Baffle and Eyebolts (Substitute for A2063 R Cup and AA2063 R Baffle) Baffle, Air Cleaner Oil Cup Assembly with Baffle and Eyebolts (Substitute for A2063 R Cup and AA2063 R Baffle) Baffle, Air Cleaner Oil Cup Assembly with Baffle and Eyebolts (Substitute for A2063 R Cup and A2063 R Baffle) Baffle, Air Cleaner Oil Cup Assembly with Baffle and Eyebolts (Substitute for A2063 R Baffle) Baffle, Air Cleaner Oil Cup Assembly with Baffle and Eyebolts (Substitute for A2063 R Baffle) Baffle, Air Cleaner A501 R Cup and AA2063 R Baffle) Baffle, Air Cleaner A502 R A501 R Cup and Flywheel Bolt Nuts. A100 A100 A100 A100 A100 A100 A100 A10	00-495106	
AA 2063 R       Baffle, Air Cleaner (Substitute AA2423 R)       4770         AA 2242 R       Bracket, A2387 R, with Air Stack, Air Cleaner       4880         AA 223 R       Air Cleaner Complete       4770         AA 2423 R       Oil Cup Assembly with Baffle and Eyebolts (Substitute for A2063 R Cup and AA2063 R Baffle)       4770         AA 2424 R       Baffle, Air Cleaner       4951         AA 2426 R       Oil Cup, Complete       4951         AA 2426 R       Eyebolt and Wing Nut       4951         C 1572 R       Wing Nut, Cup Retaining Bolt       4100         Gasket, Elbow to Carburetor       4100         TOOL BOX AND TOOLS       Socket Wrench for Spade Lug and Flywheel Bolt Nuts       4100         AA 459 R       Tool Box       4770         AA 1783 R       Tool Box       4770         AA 1783 R       Socket Wrench for Lug and Flywheel Bolt Nuts       4667         C 1591 R       Socket Wrench for Connecting Rod Bolt Nuts       4667         C 1591 R       Socket Wrench for Connecting Rod Bolt Nuts       4100         TOOL BOX SHAFT PARTS       Ball, Power Shaft Shifter       4100         A 175 R       A 551 R       Arm. Power Shaft Sliding Gear       4100         A 552 R       Arm. Power Shaft Shifter       4100 <td></td> <td></td>		
AA 2242 R       Bracket, A2387 R, with Air Stack, Air Cleaner       4880         AA 223 R       Air Cleaner Complete       4970         AA 2423 R       Oil Cup Assembly with Baffle and Eyebolts (Substitute for A2063 R Cup and AA2063 R Baffle)       4770         AA 2424 R       Baffle, Air Cleaner.       4951         AA 2425 R       Cil Cup, Complete.       4951         AA 2426 R       Eyebolt and Wing Nut.       4951         C 1572 R       Wing Nut, Cup Retaining Bolt.       4100         Gasket, Elbow to Carburetor       4100         A 577 R       Socket Wrench for Spade Lug and Flywheel Bolt Nuts.       4100         A 459 R       Tool Box.       4100         AA 459 R       Tool Box.       4100         AA 1783 R       Socket Wrench for Spade Lug and Flywheel Bolt Nuts.       4667         C 1591 R       Socket Wrench for Lug and Flywheel Bolt Nuts.       4667         C 1591 R       Socket Wrench for Connecting Rod Bolt Nuts.       4100         JD 7751       Grease Gun No. 6556       4100         POWER SHAFT PARTS       Ball, Power Shaft Shifter       4100         A 551 R       Am, Power Shaft Sliding Gear       4100         A 552 R       Arm, Power Shaft Shifter       4100		
AA 2299 R AA 2423 R Oil Cup Assembly with Baffle and Eyebolts (Substitute for A2063 R Cup and AA2063 R Baffle) Baffle, Air Cleaner. Oil Cup, Complete Oil Cup, Complete Eyebolt and Wing Nut. 4951 Wing Nut, Cup Retaining Bolt Gasket, Elbow to Carburetor  A 577 R AA 348 R AA 348 R AA 459 R AA 1783 R AA 1783 R AB 689 R B 353 R C 1591 R D 1083 R D 1084 R A 551 R A 551 R A 552 R A 7m. Power Shaft Sliding Gear A 100 A		
AA 2423 R       Oil Cup Assembly with Baffle and Eyebolts (Substitute for A2063 R Cup and AA2063 R Baffle)       4770         AA 2424 R       Baffle, Air Cleaner.       4951         AA 2425 R       Oil Cup, Complete.       4951         AA 2426 R       Eyebolt and Wing Nut.       4951         C 1572 R       Wing Nut, Cup Retaining Bolt.       4100         Gasket, Elbow to Carburetor.       4100         TOOL BOX AND TOOLS         Socket Wrench for Spade Lug and Flywheel Bolt Nuts.       4100         AA 1783 R       Tool Box.       4770         AB 689 R       Socket Wrench for Lug and Flywheel Bolt Nuts.       4667         C 1591 R       Socket Wrench for Connecting Rod Bolt Nuts.       4667         Socket Wrench for Connecting Rod Bolt Nuts.       4100         405 R       Ball, Power Shaft Sliding Gear Shifter       4100         POWER SHAFT PARTS         Ball, Power Shaft Sliding Gear       4100         A 552 R       Arm. Power Shaft Sliding Gear       4100         And 700       Arm. Power Shaft Shifter       4100		
AA 2424 R AA 2425 R AA 2426 R C 1572 R D 1034 R         stitute for A2063 R Cup and AA2063 R Baffle)         4770           AB 2426 R C 1572 R D 1034 R         Goll Cup, Complete.         4951           AB 577 R AA 348 R AA 459 R AA 4783 R AA 1783 R B 353 R C 1591 R D 1083 R JD 7751         TOOL BOX AND TOOLS         4100           AB 689 R B 353 R C 1591 R D 1083 R JD 7751         Socket Wrench for Spade Lug and Flywheel Bolt Nuts.         4100           A 1750 R A 551 R A 552 R         405 R Shifter, Power Shaft Sliding Gear.         4100           A 552 R A 7m. Power Shaft Sliding Gear.         4100           A 1750 R A 1750 R A 1750 R A 1750 R A 1750 R A 1750 R         4100           A 1750 R A 1750 R A 1750 R A 1750 R A 1750 R A 1750 R A 1750 R         4100           A 1750 R A 1750	00-	
AA 2424 R       Baffle, Air Cleaner.       4951         AA 2425 R       Oil Cup, Complete.       4951         AA 2426 R       Eyebolt and Wing Nut.       4951         C 1572 R       Wing Nut, Cup Retaining Bolt.       4100         A 577 R       Gasket, Elbow to Carburetor.       4100         AA 348 R       Tool Box.       4100         AA 1783 R       Tool Box.       4125         AA 1783 R       Tool Box.       4770         AB 689 R       Socket Wrench for Lug and Flywheel Bolt Nuts.       4667         C 1591 R       Socket Wrench for Connecting Rod Bolt Nuts.       4667         C 1591 R       Socket Wrench for Connecting Rod Bolt Nuts.       4100         FOWER SHAFT PARTS       Ball, Power Shaft Shifter       4100         POWER SHAFT PARTS       Shaft, Power Shaft Sliding Gear       4100         A 551 R       Arm. Power Shaft Sliding Gear       4100         A 552 R       Arm. Power Shaft Shifter       4100		
AA 2425 R       Oil Cup, Complete.       4951         AA 2426 R       Eyebolt and Wing Nut.       4951         C 1572 R       Wing Nut, Cup Retaining Bolt.       4100         D 1034 R       Tool Box       4100         A 577 R       Socket Wrench for Spade Lug and Flywheel Bolt Nuts.       4100         AA 348 R       Tool Box       4100         AA 459 R       Tool Box       4100         AA 1783 R       Tool Box       4770         AB 689 R       Socket Wrench for Lug and Flywheel Bolt Nuts       4667         C 1591 R       Socket Wrench for Connecting Rod Bolt Nuts       4667         D 1083 R       Socket Wrench for Connecting Rod Bolt Nuts       4100         FOWER SHAFT PARTS       Ball, Power Shaft Shifter       4100         POWER SHAFT PARTS       Shaft, Power Shaft Sliding Gear       4100         A 551 R       Arm. Power Shaft Sliding Gear       4100         A 552 R       Arm. Power Shaft Shifter       4100		
AA 2426 R C 1572 R Wing Nut, Cup Retaining Bolt. 4100 Gasket, Elbow to Carburetor 4100  TOOL BOX AND TOOLS Socket Wrench for Spade Lug and Flywheel Bolt Nuts. 4100 AA 459 R AA 1783 R Tool Box 4125 Tool Box 4770 AB 689 R Tool Box 577 R C 1591 R C 1591 R D 1083 R D 1083 R JD 7751  A 551 R A 551 R A 552 R A 7m. Power Shaft Sliding Gear . 4100 A 7m. Power Shaft Sliding Gear . 4100 A 7m. Power Shaft Sliding Gear . 4100 A 7m. Power Shaft Sliding Gear . 4100 A 7m. Power Shaft Sliding Gear . 4100 A 7m. Power Shaft Sliding Gear . 4100 A 7m. Power Shaft Sliding Gear . 4100 A 7m. Power Shaft Sliding Gear . 4100 A 7m. Power Shaft Sliding Gear . 4100 A 7m. Power Shaft Sliding Gear . 4100		
Wing Nut, Cup Retaining Bolt.   4100		
TOOL BOX AND TOOLS   A 577 R   Socket Wrench for Spade Lug and Flywheel Bolt Nuts.   4100		250000-
TOOL BOX AND TOOLS  Socket Wrench for Spade Lug and Flywheel Bolt Nuts.  Tool Box		250000-
A 577 R AA 348 R AA 459 R AA 1783 R AA 1783 R Tool Box. Tool Box. 4125 AB 689 R Tool Box. Socket Wrench for Lug and Flywheel Bolt Nuts. Socket Wrench for Lug and Flywheel Bolt Nuts. Socket Wrench for Lug and Flywheel Bolt Nuts. Socket Wrench for Connecting Rod Bolt Nuts. 4667 4100 FOWER SHAFT PARTS Ball, Power Shaft Shifter. A 551 R A 552 R Arm. Power Shaft Sliding Gear. 4100 4100 4100 4100 4100 4100 4100 410	00-	200000-
A 577 R AA 348 R AA 459 R AA 1783 R AA 1783 R Tool Box. Tool Box. 4125 AB 689 R Tool Box. Socket Wrench for Lug and Flywheel Bolt Nuts. Socket Wrench for Lug and Flywheel Bolt Nuts. Socket Wrench for Lug and Flywheel Bolt Nuts. Socket Wrench for Connecting Rod Bolt Nuts. 4667 4100 FOWER SHAFT PARTS Ball, Power Shaft Shifter. A 551 R A 552 R Arm. Power Shaft Sliding Gear. 4100 4100 4100 4100 4100 4100 4100 410		
AA 348 R AA 459 R Tool Box. 4100 AB 689 R Tool Box. 4770 AB 689 R Tool Box. 4770 AB 689 R C 1591 R D 1083 R D 1083 R Socket Wrench for Lug and Flywheel Bolt Nuts. 4667 Socket Wrench for Connecting Rod Bolt Nuts. 4100 Grease Gun No. 6556. 4100  POWER SHAFT PARTS Ball, Power Shaft Shifter. 4100 A 551 R A 552 R Arm. Power Shaft Sliding Gear. 4100 Arm. Power Shaft Sliding Gear. 4100	00-466736	250000-
AA 459 R AA 1783 R Tool Box. 4125 AB 689 R Tool Box. 4770 B 353 R Socket Wrench for Lug and Flywheel Bolt Nuts. 4667 C 1591 R D 1083 R Socket Wrench for Connecting Rod Bolt Nuts. 4100 Grease Gun No. 6556. 4100  POWER SHAFT PARTS Ball, Power Shaft Shifter. 4100 A 551 R Shifter, Power Shaft Sliding Gear. 4100 A 552 R Arm. Power Shaft Shifter. 4100 A 700	00-400730 $00-412517$	250000-
AA 1783 R AB 689 R B 353 R C 1591 R D 1083 R JO 7751  C 1591 R D 1083 R JO 7751  C 1591 R A 551 R A 552 R A A 552 R A A 552 R A A 552 R A A 552 R A A 552 R A A 552 R A A 552 R A A 552 R A A 552 R A A 552 R A A 552 R A A 552 R A 253 R C Tool Box. 4770 4667 4100 4667 4100 4667 4100  POWER SHAFT PARTS 8100 4100 4100 4100 4100 4100 4100 4100		
AB 689 R B 353 R Socket Wrench for Lug and Flywheel Bolt Nuts. 1591 R Socket for Cylinder Head Nuts. 100 1083 R Socket Wrench for Connecting Rod Bolt Nuts. 4100 Grease Gun No. 6556.  100 POWER SHAFT PARTS Ball, Power Shaft Shifter. 100 Shaft, Power Shaft Sliding Gear Shifter 4100 A 551 R A 552 R Arm. Power Shaft Shifter. 4100 4100		
Socket for Cylinder Head Nuts.   4100		250000-
Socket for Cylinder Head Nuts.   4100	37-	••••
No.   1083 R   Socket Wrench for Connecting Rod Bolt Nuts.   4100		250000-
To 7751   Grease Gun No. 6556   4100		250000-
405 R       Ball, Power Shaft Shifter.       4100         A 175 R       Shaft, Power Shaft Sliding Gear Shifter.       4100         A 551 R       Shifter, Power Shaft Sliding Gear.       4100         A 552 R       Arm. Power Shaft Shifter.       4100		250000-
405 R         Ball, Power Shaft Shifter.         4100           A 175 R         Shaft, Power Shaft Sliding Gear Shifter.         4100           A 551 R         Shifter, Power Shaft Sliding Gear.         4100           A 552 R         Arm. Power Shaft Shifter.         4100		
A         175 R         Shaft, Power Shaft Sliding Gear Shifter         4100           A         551 R         Shifter, Power Shaft Sliding Gear         4100           A         552 R         Arm. Power Shaft Shifter         4100		
A 551 R Shifter, Power Shaft Sliding Gear 4100 A 552 R Arm. Power Shaft Shifter 4100		250000-
A 552 R Arm. Power Shaft Shifter		250000-
A 552 R Arm, Power Shaft Shifter		250000-
A FEAD   Coon Down Chaft Down (17 Month)		
A 554 R   Gear, Power Shaft Bevel (17 Teeth) 4100		250000-
		250000-
		250000-
		250000-
		250000-
A 564 R Bushing, Power Shaft Drive Shaft. 4100		250000-
A 565 R Cover, Power Shaft Bearing, R. H		250000-
A 567 R Gasket, Power Shaft R. H. Bearing Cover (Thin). 4100		250000-
A 568 R Gasket, Power Shaft R. H. Bearing Cover (Thick). 4100		250000-
A 569 R   Lever, Power Shaft Shifter, Hand 4100	00–487999	

<sup>\*</sup>Also repairs on Tractors Serial Numbers 477000-495106 equipped with AA2423 R Oil Cup Assembly with Baffle and Eyebolts.

Part	NAME AND DESCRIPTION	Serial	Number	Plat
Number	NAME AND DESCRIPTION	A, AN, AW	AR, AO	No.
	POWER SHAFT PARTS—Continued			
A 571 R	Shaft, Power	410000-487999	250000-	43
A 572 R	Snap Ring, Power Shaft Rear End	410000-487999	250000-	43
A 574 R	Gasket, Power Shaft Stuffing Box	410000-487999	250000-258329	43
A 574 R	Gasket, Power Shaft Guard.	410000-487999	250000-	43
*A 574 R	Gasket, Power Shaft Oil Seal Housing.		250000-	43
A 575 R	Packing, Power Shaft Rear End (3 used)	410000-487999	250000-258329	43
A 774 R	Stuffing Box, Power Shaft, Rear End	410929-487999	250000-258329	43
A 775 R	Gland, Power Shaft Rear End Packing.	410929-487999	250000-258329	
A 919 R	Lever, Power Shaft Shifter Hand		250000-	43
A 1031 R	Gear, Power Shaft Sliding (21 Teeth)	415082-450508	250000-	43
A 1032 R	Pinion, Power Shaft Bevel Drive (17 Teeth)	415082-487999		43
A 1033 R	Shaft, Power Shaft Drive.	415082-487999	250000-	43
A 1242 R	Guard, Power Shaft End	410000-487999	250000-258329	43
A 1580 R	Gear, Power Shaft Sliding (19 Teeth)	450504-487999	) . <b></b>	43
°A 2062 R	Drive Shaft and Bevel Pinion, Power Shaft (16 Teeth)	410000-487999		43
°A 2195 R	Gear, Power Shaft Bevel (16 Teeth)	410000-487999	250000-	43
°A 2196 R	Thrust Washer, Power Shaft Bevel Gear (Bronze)	410000-487999	250000-	43
°A 2197 R	Shaft, Power Lift Pump (No. stamped on Outer End)	410000-487999	250000-	44
A 2364 R	Bushing, Power Shaft Drive Shaft	488000-		43
A 2365 R	Bushing, Power Shaft, Bevel Gear.	488000 -		43
A 2388 R	Shaft and Bevel Pinion, Power Shaft Drive	488000-		43
A 2389 R	Gear, Power Shaft Sliding (17 Teeth)	488000-		43
A 2390 R	Gear, Power Shaft Bevel (16 Teeth)	488000-		43
A 2391 R	Washer, Power Shaft Bevel Gear Thrust	488000-		43
A 2392 R	Shifter, Power Shaft	488000-		43
A 2393 R	Shaft, Power Shaft Shifter	488000-		43
*A 2395 R	Cover, Power Shaft Opening.	488000-		43
*A 2396 R	Gasket, Power Shaft Opening Cover	488000-		43
A 2396 R	Gasket, Power Shaft Oil Seal Housing.	488000-		43
A 2451 R	Shaft, Power.	488000-		43
A 2454 R	Spring, Flipper Guard	488000-		43
A 2458 R	Lever, Power Shaft Shifter	488000-		43
AA 452 R	Stuffing Box with Packing Gland, Power Shaft Rear			
	End	410000-410928	3  <b></b>	43
AA 625 R	Shaft with Gear and Pinion, Power Shaft Drive	410000-415081		43
†AA 2295 R	Housing, A2452 R, Power Shaft Oil Seal with Flipper			
	Guard and Oil Seal	488000-		43
AA 2296 R	Oil Seal, Power Shaft	488000-		43
†*AA 2297 R	Shield, Power Shaft Safety	488000-		43
†AA 2343 R	Flipper Guard	488000-		43
†AA 3004 R	Housing, A2543 R, Rear Power Shaft with Oil Seal.		258330-	43
+AB 2578 R	Oil Seal, Rear Power Shaft Housing			43
†AB 2594 R	Housing, B1679 R, Power Shaft Oil Seal with Flipper			10
,	Guard and Oil Seal	410000-487999		١.
B 1680 R	Cover, Power Shaft Opening		258330-	43
D 377 R	Spring, Power Shaft Shifter Hand Lever	410000-	250000-	43
*D 469 R	Welsh Plug in Power Shaft Shifter Lever Opening	110000	200000	10
	in Case	488000-	1	43
D 993 R	Spring, Power Shaft Shifter Yoke	410000-	250000-	43
D 1164 R	Woodruff Key, Power Shaft Drive Shaft Pinion	415082-487999		43
F 215 R	Snap Ring, Power Shaft Bevel Gear	488000-	250000-	43
F 215 R	Snap Ring, Power Shaft Bearing	488000-		43
F 215 R	Snap Ring, Power Shaft Coupling Retaining.	488000-		43
JD 7664 R	Rearing Power Shaft Rear	410000-487999		43
JD 7664 R	Bearing, Power Shaft, Rear.  Bearing, Power Shaft Drive Shaft R. H. Bearing	410000-487999		43
OT 1004 V.	Bearing, Power Shaft Drive Shaft R. H. Bearing	#10000-#01995	40000-	40
	Dearing, 10wer phare Drive phare, 16, 11, (Dearing	410000-487999	250000-	49
°JD 7673 R				
°JD 7673 R	No. 1303) Chaft Drive Shaft D U (Passing	410000-401998	450000-	43
	No. 1305) Bearing, Power Shaft Drive Shaft, R. H. (Bearing			43
°JD 7673 R	No. 1309) Bearing, Power Shaft Drive Shaft, R. H. (Bearing No. 1305) Bearing, Power Shaft, Rear.	488000- 488000- 488000-	250000-	43 43

<sup>\*</sup>Used only on tractors without Power Shaft.
†Also repairs for Tractors Nos. 410000-487999 equipped with Power Shaft Safety Shield and Flipper Guard.

<sup>°</sup>Repairs only for tractors equipped with Heavy Duty Power Shaft.

Part Number	NAME AND DESCRIPTION	Serial Number
14 dimper		A, AN, AW
	POWER LIFT PARTS	
1450 R		P.L. 100-29999
1452 R	Pipe Plug, Oil Level Drain Plug in Power Lift Housing	P.L. 100-
140 R	Valve, Relief	P.L. 100-
147 R	Key Washer, in Power Lift Pedals	P.L. 1325-
354 R	Spring, Cam Trip Lever Gasket, Relief Valve Spring Nut (Copper)	P.L. 30000- P.L. 30000-
521 R 608 R	Washer on Control Shaft.	P.L. 30000-
621 R	Bearing, Pump Shaft Oil Seal	P.L. 100-59999
622 R	Cylinder	P.L. 100-
623 R	Gasket, Cylinder	P.L. 100-
625 R	Piston	P.L. 100-
626 R	Cup, Piston (Leather)	P.L. 100-
627 R 628 R	Retainer, Piston Cup Lock Plate, Piston Cup Retainer	P.L. 100– P.L. 100–
628 R	Pin, Piston	P.L. 100-
631 R	Snap Ring, Piston Pin	P.L. 100-
633 R	Crank Arm.	P.L. 100-
635 R	Pin, Crank	P.L. 100-
637 R	Guide, Valve	P.L. 100–29999
638 R	Valve, Check	P.L. 100-29999
639 R 640 R	Spring, Valve. Gasket, Check Valve Spring Plug (Copper Asbestos).	P.L. 100–29999 P.L. 100–
640 R 641 R	Plug, Check Valve Spring	P.L. 100-29999
642 R	Valve, By-Pass	P.L. 100-
643 R	Shaft, Power Lift Control	P.L. 100-29999
644 R	Washer, on Control Shaft	P.L. 100–29999
645 R	Packing, Control Shaft	P.L. 100-29999
646 R	Lever, Control	P.L. 100–29999 P.L. 100–29999
647 R 647 R	Pawl, Control Lever. Pawl, Trip Lever.	P.L. 100-29999 P.L. 100-29999
648 R	Pin, Trip Lever Pawl	P.L. 100–29999
648 R	Pin, Control Lever Pawl	P.L. 100-
649 R	Cam.	P.L. 100–29999
650 R	Lever, Trip	P.L. 100-29999
653 R	Ratchet	P.L. 100-29999
654 R	Spring, Trip Lever Pawl	P.L. 100–29999 P.L. 100–29999
655 R 659 R	Spring, Trip Lever Spring, Relief Valve	P.L. 100-23333
660 R	Retainer, Relief Valve Spring.	
661 R	Gasket, Valve Housing	P.L. 100-29999
662 R	Pedal, Power Lift	P.L. 100-1324
663 R	Pin, Pedal.	P.L. 100–1324
664 R		P.L. 100– P.L. 100–
665 R 667 R	Pin, Pump Follower Gear Cup, Oil Seal, Pump Shaft	
668 R		
669 R	Washer, Pump Shaft Oil Seal	P.L. 100–59999
670 R	Spring, Pump Shaft Oil Seal	P.L. 100-59999
671 R	Gear, Pump Drive	P.L. 1576–
672 R		
674 R		P.L. 100– P.L. 100–
A 676 R A 679 R		
680 R		
731 R		P.L. 100-
800 R	Shaft, Power Lift Pump.	P.L. 457–59999
805 R		
816 R		
A 817 R A 818 R		P.L. 1576-5999 P.L. 1576-
A 818 R		L.P. 1576-
1427 R		P.L. 30000-
1428 R		P.L. 30000-
1429 R		P.L. 30000-
1431 R		P.L. 30000-
1432 R		
A 1433 R A 1434 R		
A 1434 R A 1435 R		P.L. 30000-
A 1436 R		
1437 R	Packing, Control Shaft (Cork)	P.L. 30000-
A 1438 R		P.L. 30000-

Part	NAME AND DESCRIPTION	Seria	l Number	Pl
Number	NAME AND DESCRIPTION	Α,	AN, AW	_N
	POWER LIFT PARTS—Continued			
A 1439 R	Screw, Relief Valve Spring		30000-	4
A 1440 R	Valve, Check	P.L. 3		4
A 1441 R	Plug, Check Valve Spring		30000-	4
A 1444 R		P.L.		4
A 1445 R A 1446 R	Bearing, Rock Shaft. Valve, Throttle		30000- 30000 <b>-</b>	4
A 1447 R	Gasket Valve Housing		30000-	$\frac{1}{4}$
A 1449 R	Gasket, Valve Housing Screw, Throttle Valve Adjusting		30000-	4
A 1450 R	Spring, Pedal Return	P.L.	30000-	4
A 1452 R	Spring, Pedal Return Stud, Valve Housing to Power Lift Housing		30000-	4
A 1453 R	Shield, Rock Shaft Return Spring	P.L.	30000-	4
A 1861 R	Washer under Power Lift Relief Valve Spring	P.L. (	60000-	4
A 2197 R	Shaft, Power Lift Pump (Number Stamped on Outer End)	P.L. 4	457–59999 60000–	4
A 2396 R	Gasket, Power Shaft Oil Seal Shaft, Power Lift Pump.		60000— 60000—	4
A 2429 R A 2430 R	Body, Pump.	P L.	60000-	4
A 2431 R	Cover Pump	P.L.	60000-	4
2432 R	Cover, Pump Cup, Oil Seal, Pump Shaft	P.L.	60000-	4
2433 R	Gear, Pump Drive	P.L.	60000-	4
2434 R	Washer, Pump Shaft Oil Seal		60000-	4
2435 R	Spring, Pump Shaft Oil Seal Packing, Pump Shaft Oil Seal		60000-	4
2436 R	Packing, Pump Shaft Oil Seal		60000-	4
2454 R	Spring, Power Shaft Flipper Guard		60000-	4
2480 R	Bearing, Pump Shaft Oil Seal.		60000-	4
2481 R	Bushing, Pump Drive Shaft	P.L.	60000–	4
AA 401 R	Housing, A830 R, with Oil Seal Bearing and A800 R and AA480 R Shafts	PТ.	100-456	4
AA 402 R	Connecting Rod	P.L.		4
AA 404 R	Housing, A636 R, Valve with Guide and Plug		100-29999	
A 408 R	Vent Plug.	P.L.	100-29999	
AA 432 R	Gear, Pump Follower, with Bushing	P.L.	1576-	١.
AA 452 R	Stuffing Box with Packing Gland, Power Shaft Rear End	P.L.	100-59999	1
AA 480 R	Shaft with Coupling, Power Lift Drive.	P.L.	457-59999	
AA 488 R	Housing, A830 R, with Oil Seal Bearing and Bushing	P.L.	$457 - 29999 \\ 100 - 1575$	1
AA 498 R AA 1103 R	Pump Body with Gears and Cover	P.L.	30000-	
AA 1103 R AA 1104 R	Cam Follower Assembly		30000-	
AA 1105 R	Lever Control		30000-	١.
AA 1108 R	Lever, Control. Rock Shaft with Dowel Pin, R. H.	P.L.		] .
AA 1111 R	Housing, A1442 R, Power Lift with Pump Shaft Bushing, Oil Seal			
	Bearing and Pump Follower Gear Pin		0000-59999	
AA 1902 R	Shaft with Coupling, Power Lift Drive.		457-59999	
AA 2097 R	Housing, A2424 R, with Bushing and Oil Seal Bearing, Power Lift		60000-	
AA 2103 R	Shaft with Coupling, Power Lift Drive.	P.L.	60000-	
AA 2295 R	Housing, A2452 R, Power Shaft Oil Seal with Flipper Guard and Oil Seal	ъτ	60000-	
AA 2296 R	Oil Seal, Power Shaft.		60000-	
AA 2297 R	Shield, Power Shaft Safety.			
AA 2343 R	Flipper Guard	P.L.	60000-	
B 170 R	Spring, Control Shaft	P.L.	30000-	
B 268 R	Spring, Check Valve.	P.L.	30000-	
B 268 R	Spring, Throttle Valve		30000-	
365 R	Spring, Cam Follower.		30000-	
B 425 R	Washer, Throttle Valve Adjusting Screw (Copper) (2 used)		30000-	
B 427 R	Cap Nut, Throttle Valve Adjusting Screw Shaft, Pedal	P.L.	30000- 1325-	1.
B 489 R B 490 R	Pedal, R. H	P.L.	1325-29999	۱,
B 491 R	Pedal, L. H.		1325-29999	
C 1220 R	Dowel Pin, R. H. Rock Shaft.	P.L.	30000-	9
C 1224 R	Spring Pedal	P.L.	100-29999	
C 1335 R	Woodruff Kev. Ratchet and Cam	P.L.	100-29999	
D 469 R	Welsh Plug. Valve Housing.	P.L.	100-29999	
D 1969 R	Pin, Cam Trip	P.L.	30000-	
E 2142 R	Pine Plug Oil Level Test	F.T.	30000-	
E 2244 R	Pipe Plug, Oil Filler in Valve Housing. Pipe Plug, Power Lift Housing Transmission Filler and Level	L.T.	30000-	
E 2244 R	Pipe Flug, Power Lift Housing Transmission Filler and Level	P.L.	1325-29999	9
E 2272 R	Spring, Control Shaft Snap Ring, Power Lift, Pump Shaft Rear Bearing		100-29999 60000-	
F 215 R F 215 R	Span Ring Power Lift Drive Shaft Coupling Retaining	PI.	60000-	
F 215 R	Bearing, Power Lift, Drive Shaft Coupling Retaining.  Bearing, Power Lift Pump Shaft, Rear.  Alemite Fitting No. 1610 on Rock Shaft Bearings.	DI.	60000-	
JD 7686 C	Rearing Power Lift Plimb Shaft, Rear			

<sup>\*</sup>Also Repairs for tractors equipped with Power Lift with Power Shaft Safety Shield and Flipper Guard. 
°Repairs only for tractors equipped with Heavy Duty Power Shaft.

Part Number	NAME AND DESCRIPTION	Serial I	Number
		A, AN, AW	AR, AO
	K. W. LIGHTING OUTFITS		
110F D	AA637 R, AA640 R, AA642 R and AA1928 R		270000
1105 R 1219 R	Bracket, Lamp, Front Bracket, Lamp, Front	410000 470000	250000-
1219 R 1219 R	Bracket, Lamp, Rear	410000-476999	250000-
1225 R	Cable Clin	410000-	250000- 250000-
1226 R	Cable Clip. Support, Strap, Ignition Wire.	410000-414808	250000-
2209 R	Bracket, Lamp, Front.	477000-414808	•••
A 832 R	Lamp Complete.	410000-	250000-
A 833 R	Cable Complete with Contacts	410000-414808	
A 834 R	Plug, Single Contact.	410000 - 476999	
A 835 R	Plug, Double Contact	410000 - 476999	
.A 836 R .A 837 R	Cable Complete with Contacts	414000 4770000	250000-
A 1684 R	Bracket, Lamp, Rear	$414809 – 476999 \ 410000 –$	• • • • • • • • • • • • •
A 1929 R	Cable Complete with Contacts.	477000-	•••
1592 R	Nut, Lamp Supporting Bolt	410000-	250000-
1108 R	Bulb, 27 Candle Power, Direct Current, 9 Volts	410000-	250000-
2141 R	Moulding or Lens Retainer	410000-	250000-
2142 R	Reflector, Complete	410000-	250000-
2143 R	Wiring for Lamp Complete	410000-	250000-
2144 R	Lamp Body Complete	410000-	250000-
2145 R	Clip, Lens Holder	410000-	250000-
2146 R 2147 R	Gasket, Lens (Cork)	410000-	250000-
2141 R 2148 R	Lens. Spring Lens Retaining	410000- 410000-	250000-
2149 R	Spring, Lens, Retaining	410000-	250000- 250000-
2569 R	Washer, Lamp Support Bolt Bearing.	410000-	250000-
	CENEDAMOD		
	GENERATOR (For KW Lighting Outfits)		
1503 R	Nut on Rotor Shaft	410000-	<b> </b>
1707 R	Washer, Seat Clamp		<b></b>
2364 R	Rawhide Pin.		
767 R	Lock Washer, Generator Cover Screws	410000-	250000-
1200 R	Pin, Rotor Shaft (Taper)	410000-	250000-
1201 R 1202 R	Spring, Contact Plug Socket. Cover, Generator	410000-	250000-
1202 R	Screw, Generator Cover, Fillister Head Steel Machine.	410000- 410000-	250000- 250000-
1204 R	Spacer, Rotor	410000-	250000 <del>-</del> 250000-
1205 R	Housing, Bearing, Brass	410000-	250000-
1206 R	Washer, Bearing Housing, 5/8" Inside Diameter	410000-	250000-
1207 R	Felt Washer, Bearing Dust Cap, Pulley End, 3/32"		
	Thick	410000-	250000-
1208 R	Dust Cap, Bearing, Pulley End	410000-	250000-
1209 R	Dust Cap, Bearing	410000-	250000-
1210 R	Screw, Bearing Housing, Fillister Head Machine	410000-	250000-
1211 R 1211 R	Lock Washer on Bearing Housing Oiler	410000-	250000-
1211 R 1212 R	Lock Washer on Bearing Housing Screws Bottom, Generator Body, Sheet Brass.	$410000-\ 410000-$	250000- 250000-
1212 R 1213 R	Nut, Winding Side Spacer, 3/8", Brass	410000-	250000- 250000-
1214 R	Oiler, Bearing Housing, 1/4", Hinged Lid	410000-	250000-
1215 R	Packing, Cover, Short.	410000-	250000-
1216 R	Packing, Cover, Long.	410000-	250000-
1217 R	Screw, Generator Body to Bottom.	410000-	250000-
1218 R	Pulley, Generator		<b></b>
1221 R	Bracket, Generator		<b></b>
1222 R	Generator Base Pivot, Generator Base (3/8" x 3-11/16")		<b></b>
1223 R 1227 R	Broaket Congretor	410000-414808	250000-
1228 R	Bracket, Generator Pulley, Generator	414809- 414809-	250000-
1230 R	Belt, Generator (Vee Type).	414809-476999	250000-
1231 R	Heat Shield, Generator.	414809-470999	250000-
1232 R	Strap, Generator Bracket Clamp	77.70.00	250000-
1233 R	Support, Fan Shaft	414809-476999	
1234 R	Lock Washer, Drive Pulley Screw (5/16" Special)	$\left[\begin{array}{c} 410000-414809 \\ 477000- \end{array}\right]$	· . <b></b>
2208 R	Bracket, Generator	477000-	
A 825 R	Generator, less Pulley	410000-	250000-
A 826 R	Body, Generator Complete	410000-	250000-
A 827 R	Rotor Shaft Complete	410000-	250000-
	Winding Complete	410000-	250000-
A 828 R A 829 R	Socket, Contact Plug with Wire.	410000-	250000-

Part	NAME AND DESCRIPTION	Serial Number			
Number	NAME AND DESCRIPTION	A, AN, AW	AR, AO	No.	
AA 830 R AA 831 R AA 838 R AA 862 R AA 1930 R AF 443 R C 1570 R C 1827 R D 1124 R D 1158 R F 462 R F 481 R K 3151 R	GENERATOR—Continued (For KW Lighting Outfits) Wire, Contact Plug Socket. Magnet with Keeper Belt, Complete, Fasteners and Pin. Drive Pulley Complete. Pulley, Complete, D2911 R, Fan Shaft Drive. Pulley, Fan Shaft Drive, Complete Spring, Belt Tension Washer, Generator Shaft Bearing, Rotor Shaft. Woodruff Key, Rotor Shaft. Screw, Fan Shaft Drive Pulley. Belt, Generator Washer, Spring Bolt (3/4" Outside Diameter, 21/64" Inside Diameter)	41000-414808 41000-476999 477000- 41000-414808 41000- 410000- 410000- 477000- 477000-	250000-	45 45 45 45 45 45 45 45 45 45 45 45 45 4	

Part Number	NAME AND DESCRIPTION				Serial Number	]
Number	NAME AND DESCRIPTION				A, AN, AW	
		-g	ıly	Only		
		and	Lighting Only	ŏ		İ
		Starting a Lighting	ting	Starting		
	MODELS "A"-"A N"-"AW" STARTING AND	tari	igh	tart		ļ
	LIGHTING EQUIPMENT	SH.	Г	Ś		
A 258 R	Body, Solder Bushing, Governor Case to Oil Pressure	37	37	77	455000 400000	
401 B	Gauge Line	$\mathbf{X}$	$_{ m X}^{ m X}$	$\mathbf{X}$	477000-489983 477000-	
A 401 R A 844 R	Gasket, Crankcase CoverSupport, Fan Shaft	$\mathbf{x}$	X	X	477000-	
A 903 R	Gasket, Crankcase Cover	$\mathbf{X}$		X	<b>477000</b> →	
1225 R	Clip. Generator Cable $(3/4")$ Wide to fit $1/4"$ Tube).	$\mathbf{X}$	· ·	$\mathbf{X}$	477000-	
1225 R	Clip. Choke Tube $(3/4'')$ Wide to fit $1/4''$ )	X		$\mathbf{X}$	477000-	1
1225 R	Clip, Rear Lamp Wire (3/4" Wide to fit 1/4")	X	$_{ m X}^{ m X}$	X.	477000 477000	
A 1712 R A 2217 R	Clamp, Heat Indicator	X	X	X	477000-	
2222 R	Partition, Instrument Compartment.	X	X	X	477000-	
2223 R	Tubing, Dash and Battery Support Frame	$\mathbf{X}$	$\mathbf{X}$	X	477000-	
2227 R	Top, Battery Box	X	X	X	477000-	
A 2228 R	Adapter, Generator Bracket.	X	X	37	477000-	1
A 2229 R	Extension, Fuel Control Rod	$\mathbf{X}$	$\mathbf{X}$	$\mathbf{X}$	477000-	
A 2230 R A 2231 R	Link, Fuel Control	X	X	X	477000- 477000-	
2231 R	Cover, Crankcase.	X	21	X	477000-	
2236 R	Rod, Shutter Control.	X	X	X	477000-	
2238 R	Gear, Flywheel Starter	X		X	477000-	
2246 R	Cover, Crankcase	37	X	77	477000-	
A 2499 R A 2500 R	Sleeve on Oil Pressure Gauge Pipe Nut, Compression Type, on Oil Gauge Pressure Pipe	X	X	X	489984 <del>-</del> 489984	
A 2500 R A 2502 R	Connector in Governor Case	X	X	X	489984-	
2563 R	Pine. Oil Pressure Gauge (3/16" Tubing)	$\hat{\mathbf{x}}$	X	X	489984-	
A 2564 R	Pipe, Oil Pressure Gauge (3/16" Tubing). Connector, Compression Type, Oil Pressure Gauge to					ļ
	Oil Pressure Gauge Pipe	X	X	X	489984-	
A 2565 R	Tube, Rubber, on Oil Pressure Gauge Pipe	X	X	X	489984-	
AA 1730 R	Gauge with Clamp, Oil Pressure	X	X	X	477000-489983 477000-	
AA 1930 R AA 1986 R	Heat Indicator	X	$\frac{\Lambda}{X}$	X	477000-	
AA 1997 R	Heat Indicator Oil Pipe, Pressure Gauge (5/16" Tubing)	$\bar{x}$	X	X	477000-489983	1
AA 1998 R	Base, Battery Box	A	$\mathbf{X}$	$\mathbf{X}$	477000-487999	-
AA 1999 R	Side with Nut, R. H., Battery Box.	X	X	X	477000-	1
AA 2000 R	Side with Nut, L. H., Battery Box.	X	X	X	477000- 477000-	
AA 2001 R AA 2004 R	Rod, Choke and Tube Starting Motor with Magnetic Switch	X		X	477000-	
AA 2006 R	Body, A2233 R, and Pipe, Breather.	X	X	X	477000-	
AA 2007 R	Cover, A2234 R, Breather	X	X	X	477000-	
AA 2011 R	Guard with Supports, Flywheel	X		X	477000-	
AA 2209 R	Conduit, Wiring Harness, with Clip	X	X	X	477000-	
AA 2308 R	Base, Battery Box Flywheel, A2237 R, with Bolts and Starter Gear		X	X	488000- 477000-	
AA 2367 R AA 3032 R	Shaft, Cranking (Used with Tractor Steering Wheel).	X		X	477000-	
AB 1188 R	Light Switch	X	X	X	477000-	
AB 1189 R	Control Rod, Light Switch	X	$\mathbf{X}$	X	477000-	
AB 1199 R	Tractor Lamp, R. H.		X		477000-	
AB 1201 R	Tractor Lamp, L. H		X	37	477000-	
AB 1204 R	Generator.		X	X	477000- 489984-	
AB 1549 R AB 1829 R	Gauge, Oil Pressure  Dash Light	$\hat{\mathbf{x}}$	X	Α.	477000-	
AB 1830 R	Wire, Battery to Ammeter.	$\mathbf{X}$	X	X	477000-	
AB 1831 R	Wiring Harness, Generator and Lamp	X	X		477000-	
AB 1833 R	Cable, Battery Ground	X	X	X	477000-	
AB 1834 R	Clamp with Cushions, Battery		X	X	477000-	
AB 1837 R AB 1838 R	Starter Switch. Control Rod, Starter Switch.	X	1 ::	X	477000- 477000-	
AB 1840 R	Wire, Ammeter to Starting Switch	X		X	477000-	
AB 1842 R	Cable, Battery to Starting Motor	X		X	477000-	
AB 1857 R	Wheel, Cranking, with Pilot.	X		X	477000-	
AB 1860 R	Clamp, Negative Battery Terminal	1	X	. 37	477000-	
AB 1913 R	Wiring Harness, Generator Ammeter with Clamp	X	X	X	477000- 477000-	
AB 2568 R AD 1861 R	Tractor Lamp, Rear	x	X	A	477000-	
B 1030 R	Pulley, Generator.	X	X	X	477000-	
B 1033 R	Strap, Generator Adjusting	X	X	X	477000-	
B 1574 R	Bracket, Dash Light	$\mathbf{X}$	X	X	477000-	

Part Number	NAME AND DESCRIPTION				Serial Number A, AN, AW	- Pla
	MODELS "A"-"A N"-"AW" STARTING AND LIGHTING EQUIPMENT—Continued	Starting and Lighting	Lighting Only	Starting Only	an, and, shw	
B 1576 R B 1577 R B 1580 R B 1582 R B 1587 R B 1588 R B 1592 R B 1593 R B 1601 R B 1608 R B 1662 R	Clamp, Outlet. Cover, Instrument Panel. Grommet, Rubber, in Instrument Panel. Cushion, Battery Clamp Belt, Generator Clip, Conduit (1" Wide to fit 3/4" Tube) Pad, Battery. Support, Choke Tube. Bracket, Generator. Bracket, Rear Lamp. Ratchet, Flywheel Crank Pin in AA3032 R Cranking Shaft. Washer, Generator Adjusting Strap to Generator Screw	X X X X X X X X X	X X X X X X	X X X X X X X X X	477000- 477000- 477000- 477000- 477000- 477000- 477000- 477000- 477000- 477000- 477000- 477000-	40 40 40 40 40 40 40 40 40 40 40 40 40 4
342 R 392 R 2914 R 2149 R 2150 R 448 R	Woodruff Key in AA3032 R Cranking Shaft Body, Solder Bushing.  Lamp Bracket Nut, Solder Bushing, on Oil Pressure Gauge Oil Pipe. Gland, Solder Bushing, on Oil Pressure Gauge Oil Pipe Washer, Dash and Battery Support (6 used).	X X X X X X	X X X X X	X X X X X	477000- 477000- 477000- 477000- 477000- 477000-	46 46 46 46 46
	STARTING AND LIGHTING EQUIPMENT— AR ONLY				AR	-
1225 R 1225 R 1225 R 1225 R 1225 R 1712 R 1971 R 2071 R 2072 R 2230 R 2232 R 2238 R 2238 R 2290 R 2290 R 22911 R 2004 R 2075 R 2077 R 2077 R 2077 R 2077 R 2077 R 2078 R 2086 R 2086 R 21188 R 2004 R 2075 R 2077	Clip, Cable, Wiring Harness to Tractor Clip, Cable, Tail Lamp on Rear Lamp Wire to Tractor Clip, Cable, Choke Tube to Crankcase. Clamp, Heat Indicator. Shield, Dust, L. H Bracket, Battery Box. Bracket, Generator Belt, Generator Link, Fuel Control Rod. Cover, Crankcase. Gear, Flywheel Starter. Cross Plate, Battery Clamp Body, Breather Extension, Fuel Control Rod Rod, Fuel Control. Lid, Battery Box. Gauge, Oil Pressure Tool Box. Pulley, D2911 R, Generator Drive Rod and Tube, Choke. Motor, Starting, with Magnetic Switch. Clamp with Bolts. Cover, Breather, with Stack. Fuel Pipe. Gasoline Pipe. Gasoline Pipe. Guard, Flywheel, with Support Flywheel, A2237 R, with Bolts and Starter Gear Battery Box Complete. Switch, Light. Control Rod, Light Switch Cable, Battery Ground Lamp, Tractor, R. H. Lamp, Tractor, R. H. Lamp, Tractor, L. H. Generator Fuel Cock, Three-Way. Switch, Starter Pull Control Rod, Starter Switch Lead, Ammeter to Starting Motor Wheel, Cranking, with Shaft and Pin. Indicator, Heat Oil Pipe, Pressure Gauge. Harness Assembly, Wiring. Wire, Rear Lamp	XXXXXXXXXXXXXXXXXXXXXXXXXXXXXXXXXXXXXX		XXXXXXXXXXXXXXXXXXXXXXXXXXXXXXXXXXXXXX	250000- 250000-	464447 47747747747747747747747747747747747

Part	WANT AND DESCRIPTION			Serial Number	Plate
Number	NAME AND DESCRIPTION			 AR	No.
AB 1964 R AB 1965 R AB 1979 R AB 2568 R AB 2571 R AD 1855 R AD 1861 R B 994 R B 1026 R B 1026 R B 1028 R B 1030 R B 1033 R B 1535 R B 1588 R B 1589 R B 1642 R B 1642 R B 1645 R B 1645 R B 1645 R B 1647 R B 1662 R C 1827 R D 342 R D 417 R D 2914 R E 2149 R E 2149 R E 2149 R E 2149 R E 2150 R	STARTING AND LIGHTING EQUIPMENT— AR ONLY—Continued  Wire, Starter Switch to Magnetic Switch. Wire, Ammeter to Magnetic Switch. Wire, Ammeter to Battery. Harness, Generator Wiring Ammeter with Clamp. Shaft, Cranking (Use with Tractor Steering Wheel). Lamp, Dash. Lamp, Tractor Rear. Clip, Battery Box. Pin, Battery Box Clip. Grommet, in Battery Box. Bracket, Head Lamp. Pulley, Generator Strap, Generator Adjusting. Stop, Three-Way Cock Indexing. Clip, Conduit. Pad, Battery. Support, Choke Tube. Ratchet, Flywheel Crank. Support, Dash and Steering. Conduit, Starting and Lighting Control. Cover, Dash. Conduit, Wiring Harness. Bracket, Fuel Control. Rod, Speed Control. Pin, Cranking Shaft Washer on Generator Adjusting Strap. Woodruff Key in AB2571 R Cranking Shaft. Elbow, Pressure Gauge Oil Pipe to Governor Case. Bracket, Rear Lamp. Nut, Solder Bushing, on Fuel Pipe Nut, Solder Bushing, on Pressure Gauge Oil Pipe Gland, Solder Bushing, on Pressure Gauge Oil Pipe. Gland, Solder Bushing, on Fressure Gauge Oil Pipe. Gland, Solder Bushing, on Fressure Gauge Oil Pipe. Gland, Solder Bushing, on Fressure Gauge Oil Pipe. Gland, Solder Bushing, on Gasoline Pipe	X X X X X X X X X	X X X X X X X X X X X X X X X X X X X	 250000-	477 477 477 467 477 466 477 477 477 477

	200 20 10 10 10 10 10 10 10 10 10 10 10 10 10			"AR" AND "AO" TRACTORS		
1	Order Part Number	1	For Attaching	NAME AND DESCRIPTION	Size	Quan tity Used
				CAP SCREWS		
A	1684 R 1674 R 1674 R 309 R 1667 R	A A A A	21 R 27 R 28 R	Differential Bearing Quill to Case. Clutch Fork Bearing to Gear Cover. Oil Pump Cover to Oil Pump Body L. H. Main Bearing Cover to L. H. Main Bearing Housing L. H. Main Bearing Cover to L. H. Main Bearing Housing.	3/8"x1-3/4" 3/8"x1-3/4" 5/16"x1-3/4"	3 4 4 3
A D	1670 R 1683 R 1684 R 1671 R 313 R 942 R	A A A A A	45 R 45 R 46 R 51 R	ing L. H. Governor Bearing Housing to Case Governor Case to Case Governor Case to Case Oil Pump Strainer Elbow to Body Radiator, Bottom Tank to Front End (A-AN-AW) Radiator Bottom Tank to Front End Support (AR	1/2"x1-1/4" 1/2"x1-1/2" 3/8"x1-1/4" 5/8"x1-3/4"	2 5 5 2 1 2
A C D A D D A C	1683 R 1684 R 871 R 1871 R 901 R 473 R 508 R 487 R 1671 R 1670 R 1670 R 1683 R 310 R	AAAAAAAAAAAA	56 R 58 R 60 R 60 R 216 R 217 R 253 R 497 R 512 R 524 R	only). Water Elbow to Radiator. Steering Worm Quill to Pedestal. In Throttle Lever Stop Seat Support Body to Rear Axle Housing. Seat Support Body to Rear Axle Housing (AR-AO) Rear Wheel Sleeve to Wheel. Drawbar Supports to Rear Axle Housing. Drawbar Supports to Rear Axle Housing. Camshaft Lock Plate to Cam Gear. In Gear Shifter Shaft. Oil Filter Body to Head. Crankcase Cover to Case. Carburetor Intake Elbow to Carburetor Air Cleaner Bracket to Radiator Top Tank. Sliding Gear Shaft R. H. Bearing Cover to Case (Drilled)	1/2"x1-1/4" 1/2"x1-1/2" 5/16"x1-1/4" 1/2"x1-7/8" 3/4"x2-1/4" 7/8"x2-3/4" 3/4"x1-1/2" 3/4"x1-1/2" 3/8"x1" 5/16"x9/16" 3/8"x1"	2 2 4 2 4 2 6 6 2 2 2 1 3 8 8 2 4 2 2 1 2 2 1 3 8 8 2 4 2 2 1 3 8 8 2 4 2 2 1 3 8 8 2 4 2 2 1 3 8 8 2 4 2 2 1 3 8 8 2 4 2 2 1 3 8 8 2 4 2 2 1 3 8 8 2 4 2 2 1 3 8 8 2 4 2 2 1 3 8 8 2 4 2 2 1 3 8 8 2 4 2 2 1 3 8 8 2 4 2 2 1 3 8 8 2 4 2 2 1 3 8 8 2 4 2 2 1 3 8 8 2 4 2 2 1 3 8 8 2 4 3 2 4 2 2 1 3 8 8 2 4 3 2 4 3 2 4 3 2 4 3 3 4 3 4 3 4 3 4
A D D A A E K K	1669 R 1676 R 311 R 459 R 1670 R 474 R 624 R 1666 R 1670 R 2027 R 2119 R 1670 R 1670 R 1676 R 311 R 459 R	A AAAAAAAAAAAAAAAA	556 R 556 R 565 R 579 R 616 R 622 R 627 R	Sliding Gear Shaft and Countershaft Bearing Cover to Case First Reduction Gear Cover to Case First Reduction Gear Cover to Case Power Shaft R. H. Bearing Cover to Case (Drilled) Fan Shaft Rear Bearing to Governor Case. Cam Follower Guide Support to Case. Power Lift Cylinder to Housing (Drilled) Pıston Cup Retainer to Piston In Power Lift Crank Arm (Drilled) Spring Retainer to Valve Housing Power Shaft Stuffing Box to Cover Fender to Pedestal Power Lift Pump Body to Housing. Power Lift Pump Cover to Power Lift Pump Body. Fan Shaft Rear Bearing to Governor Case. Crankcase Cover to Case First Reduction Gear Cover to Case First Reduction Gear Cover to Case Gear Shift Interlock to Transmission Case Cover	3/8"x3/4" 7/16"x1-1/4" 7/16"x4-1/2" 3/8"x1" 1/2"x1-3/4" 5/8"x1-3/4" 5/16"x1" 7/16"x2" 5/16"x3/4" 3/8"x1" 5/8"x3-1/4" 7/16"x2-1/2" 3/8"x1" 3/8"x1" 7/16"x1-1/4" 7/16"x4-1/2"	67223324222366773772
D A A B A B A D E	1671 R 1683 R 901 R 1683 R 313 R 871 R 568 R 951 R 568 R 313 R 1682 R 466 R 2027 R	A A A A A A A A A A	918 R 927 R 929 R 931 R 942 R 950 R 950 R 950 R 963 R 989 R 1084 R	(Drilled) In Gear Shift Shaft. Fan Shaft Support to Front End. Seat Support to Rear Axle Housing. Water, Elbow to Radiator. Clutch Lever Bracket to Rear Axle Housing In Speed Control Stop. Front End Support to Cylinder Block. Front End Support to Cylinder Block. Front End Support to Cylinder Block. Front End Support to Cylinder Block. L. H. Dust Shield to Transmission Case.	3/8"x1" 3/8"x1-1/4" 1/2"x1-1/4" 3/4"x2-1/4" 1/2"x1-1/4" 5/8"x1-3/4" 5/8"x3-3/4" 5/8"x3-3/4" 5/8"x3-3/4" 5/8"x3-3/4" 1/2"x1" 1/2"x3/4" 5/8"x3-1/4"	2 1 2 2 2 2 2 2 2 2 2 2 2 2

Order Part Number	For Attaching	NAME AND DESCRIPTION	Size	Quan- tity Used
- Tallion		CAP SCREWS—Continued		
E 2027 R	A 1085 R	In Scraper Bracket, L. H.	5/8''x3-1/4''	2
D 474 R	A 1143 R	Cam Follower Guide to Case	1/2"x1-3/4"	$\frac{2}{2}$
A 871 R 1668 R	A 1150 R A 1150 R	Oil Filter Cover to Oil Filter Head	5/16''x1-1/4'' 5/16''x1-1/2''	1
1671 R	A 1150 R	Oil Filter Cover to Oil Filter Head In Oil Pressure Adjusting Screw Clamp	$3/8'' \times 1 - 1/4''$	1
C 806 R	A 1152 R	Oil Filter Body to Head	5/16''x9/16''	3
1670 R	A 1180 R	Rear Fan Shaft Bearing Housing to Governor Case	3/8"x1"	3
D 474 R	A 1220 R	Rear Lamp Bracket to Platform	1/2''x1-3/4''	2
A 951 R	A 1236 R	In Front Wheel (AA847 R)	5/8"x2" 1/2"x1"	$\begin{array}{ c c }\hline 4\\2 \end{array}$
1682 R A 951 R	A 1359 R A 1363 R	L. H. Dust Shield to Transmission Case Brake Shoe Carrier to Rear Axle Housing	5/8"x2"	$\frac{2}{6}$
1684 R		R. H. Brake Shaft Bracket to Rear Axle Housing	1/2''x1-1/2''	$\frac{1}{2}$
1684 R		L. H. Brake Shaft Bracket to Rear Axle Housing	1/2''x $1-1/2''$	$\overline{2}$
A 1419 R		Retainer Washer to Countershaft (Underdrive)	7/8"x1-3/4"	1
1671 R	A 1416 R	In Gear Shift Shaft	3/8"x1-1/4"	1
1669 R	1 '- '	Spindle Lower Cap to Pedestal	3/8''x3/4''	4
1676 R		Power Lift Rock Shaft Bearing to Housing	7/16"x1-1/4"	3
D 474 R		Cam Follower Guide to Main Case.	1/2"x1-3/4" 5/16"x9/16"	$\begin{vmatrix} 3 \\ 2 \end{vmatrix}$
C 806 R A 1813 R		Control Bracket to Bracket Body  Rear Wheel Hub Clamp to Wheel (used only with	0/10 Y9/10	4
T 1019 V	A 1014 R	Cast and Spoke Wheels)	7/8''x4-1/2''	3
A 2476 R	A 1812 R	Rear Wheel Hub Clamp to Wheel (used only with	-,,-	1
	1	Pressed Steel Disk Rear Wheels)	7/8''x3-3/4''	3
A 951 R		Radiator Bottom Tank to Front End (A-AN).	5/8"x2"	2
D 1564 R		Radiator Bottom Tank to Front End (AW only).	5/8"x2-1/2"	2
1677 R		Side to Top and Bottom Tank.	$7/16'' \times 1 - 1/2''$	8
A 313 R		Cross Member to Frame  Breather Body to Crankcase Cover	5/8''x1-3/4'' 3/8''x1-1/4''	$\frac{4}{2}$
1671 R A 951 R		Radiator Bottom to Front End (A-AN)	$5/8'' \times 2''$	$\frac{2}{2}$
D 1564 R		Radiator Bottom to Front End (AW only)	5/8"x2-1/2"	2
1677 R		Radiator Side to Top and Bottom Tank	7/16''x1-1/2''	8
1676 R		Rear Axle Housing Cover to Rear Axle Cover	7/16''x1-1/4''	16
1669 R	A 2395 R	Power Shaft Opening Cover to Rear Axle Housing	0.1011 0.1411	
1671 R	A 2423 R	Cover	3/8''x3/4'' 3/8''x1-1/4''	$\begin{vmatrix} 3 \\ 1 \end{vmatrix}$
K 2119 R		In Gear Shifter Shaft	7/16''x2-1/2''	7
K 2119 R		Power Lift Pump Cover to Pump Body	7/16''x2-1/2''	7
1670 F		Carburetor Intake Elbow to Carburetor	3/8"x1"	1
A 311 E		First Reduction Gear Cover to Main Case	7/16''x4-1/2''	2
1676 F		First Reduction Gear Cover to Main Case	7/16"x1-1/4"	7
A 311 F		First Reduction Gear Cover to Main Case	7/16''x4-1/2'' 7/16''x1-1/4''	$\begin{array}{ c c }\hline 2\\ 7 \end{array}$
1676 F 1670 F		First Reduction Gear Cover to Main Case	3/8"x1"	2
1671 F		Magneto to Governor Case	3/8"x1-1/4"	2
1670 F		Camshaft Bearing Housing to Case, L. H	3/8"x1"	2
D 475 F	AA 232 R	Clutch Driving Disk to Crankshaft. R. H. Main Bearing to Case (Drilled)	5/8"x1-1/2"	1
A 312 F		R. H. Main Bearing to Case (Drilled)	5/8"x1-1/2"	4
D 475 F		L. H. Main Bearing to Case	5/8"x1-1/2"	5
1683 F 1670 F		Cylinder Water Outlet to Cylinder	1/2"x1-1/4" 3/8"x1"	6
D 475 F		Front End to Case	5/8"x1-1/2"	4
D 475 F		Front End to Case Front End to Cylinder.	5/8"x1-1/2"	$\hat{2}$
1669 I		Muffler to Radiator Top Tank.	3/8"x3/4"	4
D 466 I		Platform to Rear Axle Housing	1/2''x3/4''	2
1682 I		Platform to Rear Axle Housing	1/2"x1"	2
C 834 I		Dust Shield to Cover (Drilled)	5/16"x9/16"	$\begin{vmatrix} 4\\12\end{vmatrix}$
A 313 I C 1871 I		Rear Axle Housing to Case  Brake Housing to Case	5/8"x1-3/4" 1/2"x1-7/8"	2
D 474 I		Brake Housing to Case	1/2 $1/2$ $1/3$	2
C 1539 I		Air Cleaner to Bracket.	$\frac{1}{3}/8'' \times 3 - 1/2''$	1
1670 I		Air Cleaner to Bracket.	3/8"x1"	3
1669 I		Air Stack to Air Cleaner Bracket	3/8"x3/4"	4
A 675 I		Power Lift Housing to Rear Axle Housing	7/16''x5-1/4''	2
E 2025 I		Power Lift Valve Housing to Power Lift Housing	1/2"x3" 1/2"x3-1/2"	3 4
C 529 I 1683 I		Power Lift Valve Housing to Power Lift Housing	$1/2$ " $x_3$ -1/2" $1/2$ " $x_1$ -1/4"	4
1670 I		Cylinder Water Outlet to Cylinder	3/8"x1"	3
1669 I		Muffler to Radiator Top Tank.	3/8"x3/4"	4
1669 I		Air Stack to Bracket	3/8"x3/4"	4
A 675 I	R   AA 488 R	Power Lift Housing to Rear Axle Housing	7/16''x5-1/4''	2
K 2119 I	AA 498 R	Power Lift Pump Body to Housing.	7/16''x2-1/2''	7
	1			1

	Order Part Iumber	For Attaching	NAME AND DESCRIPTION	Size	Quan- tity Used
A B C	2174 R 440 R 834 R	AA 2299 R AA 2299 R AA 2336 R AA 2499 R	CAP SCREWS—Continued  Air Cleaner to Bracket.  Air Cleaner to Bracket.  Pulley Dust Shield and Oil Seal to First Reduction Gear  Cover (Drilled)  Carburetor to Manifold	5/16''x9/16''   3/8''x1''	1 3 2
D	475 R 1670 R 1672 R 1672 R 1671 R 1671 R 1670 R 1683 R 1670 R 916 R	AA 3000 R AA 3004 R  AB 706 R AB 757 R AC 119 R AD 452 R AF 240 R AH 653 R B 241 R B 247 R B 253 R B 273 R	Platform to Rear Axle Housing. Power Shaft Rear Housing with Oil Seal to Rear Axle Housing Cover Magneto to Governor Case Magneto to Governor Front Wheel Hub Cap to Front Wheel. In Front Wheel Knuckle Nut. Carburetor to Manifold. Magneto to Governor Oil Pump to Case. Oil Pump to Case. Oil Pump Drive Gear Bearing to Cam Follower Support (Drilled). Speed Change Spring to Governor Arm	5/8"x1-1/2"  3/8"x1" 3/8"x1-1/2" 3/8"x1-1/2" 3/8"x1-1/4" 3/8"x1-1/4" 3/8"x1" 3/8"x1-1/2" 1/2"x1-1/4" 3/8"x1"  3/8"x1"  3/8"x3/4" 3/8"x3/4" 3/8"x1"	3 2 2 3 1 2 2 3 4 2 1
A A D D	1666 R 871 R 1685 R 871 R 1666 R 474 R 475 R 137 R	B 292 R B 390 R B 639 R B 1028 R B 1033 R B 1601 R B 1608 R B 1680 R	Support Tube, Packing Retainer to Rear Fan Bearing Housing In Speed Control Stop. Brake Latch to Brake Housing Head Lamp Bracket to Radiator Top Tank Generator Adjusting Strap to Generator Rear Lamp Bracket to Platform. Crank Ratchet to Flywheel. Power Shaft Opening Cover to Rear Axle Housing Cover	5/16"x3/4" 5/16"x1-1/4" 1/2"x2" 5/16"x1-3/4" 5/16"x3/4" 1/2"x1-3/4" 5/8"x1-1/2"	3 2 1 2 1 2 2 3
D A	1669 R 1683 R 1669 R 474 R 1677 R 1667 R 2476 R	C 2326 R D 1769 R D 1866 R D 2414 R D 2606 R D 2914 R JD 1249 R	Spindle Cap to Pedestal (Lower). Steering Worm Housing to Steering Gear Housing. Fan Bearing Cover to Housing. Rear Lamp Bracket to Platform Hand Lever Pawl to Hand Lever. Lamp Bracket to Support. Pressed Steel Wheel to Hub Clamp.  CAP SCREWS—FILLISTER HEAD	3/8"x3/4" 1/2"x1-1/4" 3/8"x3/4" 1/2"x1-3/4" 7/16"x1-1/2" 5/16"x1" 7/8"x3-3/4"	4 4 2 2 1 2 3
A A A F	492 R 492 R 492 R 2211 R 462 R	A 491 R AA 887 R AA 888 R AA 1930 R AF 443 R	Steering Spindle Adjusting Bushing Lock Screw Air Stack to Air Cleaner Bracket. Exhaust Opening Cover to Radiator Top Tank In Fan Shaft Drive Pulley. In Fan Shaft Drive Pulley. SET SCREWS—SQUARE HEAD—	3/8"x3/4" 3/8"x3/4" 3/8"x3/4" 5/16"x1-1/4" 5/16"x2"	1 4 4 2 2
A A A	1776 R 318 R 318 R 1791 R 318 R 318 R 1791 R 1791 R	A 42 R A 497 R A 918 R A 1266 R A 1416 R A 2423 R AA 770 R C 264 R	CUP POINT  LENGTH  In Governor Arm Gear Shifter Shaft to Main Case. Gear Shifter Shaft to Main Case. Scraper Blade to Holder Gear Shifter Shaft to Main Case. In Scraper Blade Holder Scraper Blade Holder to Scraper Bar.	3/8"x1-1/4" 1/2"x3-1/4" 1/2"x3-1/4" 5/8"x2" 1/2"x3-1/4" 1/2"x3-1/4" 5/8"x2" 5/8"x2"	1 1 1 1 1 1 2

1	Order Part Number	For Attaching	NAME AND DESCRIPTION	Size	Quan- tity Used
			SET SCREWS—SQUARE HEAD— DOG POINT		
A A A D A	320 R 320 R 320 R 320 R 1086 R 320 R	A 58 R A 80 R A 944 R A 947 R AA 235 R B 390 R	In Speed Control Bracket. In Speed Control Bracket. Speed Control Bracket. Speed Control Lever. In Pulley Brake (Adjusting Screw). Speed Control Bracket.	5/16"x3/4" 5/16"x3/4" 5/16"x3/4" 1/2"x2-1/4"	1 1 1 1 1
			SET SCREWS—SQUARE HEAD— CONICAL POINT		
			LENGTH—>		
B A A	275 R 1253 R 1253 R	A 1036 R A 1241 R B 1644 R	In Governor Arm	3/8"x1"	1 1 1
			SET SCREWS—HEADLESS		
B B B	1529 R 1529 R 1529 R	AA 1798 R AA 1830 R AA 2282 R	LENGTH  In Pedestal Upper Implement Attachment Hole In Pedestal Upper Implement Attachment Hole In Pedestal Upper Implement Attachment Hole	5/8''x3/4'' 5/8''x3/4'' 5/8''x3/4''	2 2 2 2
			MACHINE SCREWS—ROUND HEAD WITHOUT NUTS		
			LENGTH——		
E A E E E E E A D E E E E E E E E E E B	2064 R 330 R 2063 R 2064 R 2062 R 2062 R 2064 R 2319 R 2064 R 2062 R 2062 R 2064 R 2064 R 2064 R 2064 R 2064 R 2064 R	A 235 R A 257 R A 606 R A 1247 R A 2112 R A 2118 R A 2421 R AA 1130 R AA 1438 R AA 1725 R AA 1794 R AA 1824 R AA 2238 R AA 2238 R AA 2253 R AA 2253 R AB 326 R B 271 R B 1592 R B 1645 R		1/4"x1/2" 5/16"x1/2" 1/4"x3/4" 1/4"x1/2" 5/16"x1/2" 5/16"x1/2" 3/8"x1/2" 5/16"x3/4" 1/4"x1/2" 5/16"x3/4" 1/4"x1/2" 5/16"x1/2" 5/16"x1/2" 5/16"x1/2" 5/16"x1/2" 1/4"x1/2"	2642342244444 142212

			"AR" AND "AO" TRACTORS		
	Order Part umber	For Attaching	NAME AND DESCRIPTION	Size	Quan- tity Used
			MACHINE SCREWS—CROSS RECESS— ROUND HEAD—WITHOUT NUTS		
A A A A A A A A A	2189 R 2189 R 2189 R 2189 R 2189 R 2189 R 2189 R 2189 R 2189 R 2189 R 2189 R	A 2112 R A 2118 R AA 1782 R AA 1787 R AA 1794 R AA 1999 R AA 2000 R AA 2240 R AA 2238 R AA 2238 R AA 2237 R	Radiator Grille Center Plate to Pedestal. In Steering Gear Housing Cover. Hood and Grille to Radiator Top Tank End Cap to Hood. Medallion to Hood and Pedestal. Shutter to Radiator Top and Bottom Tank. R. H. Battery Box Side to Support. L. H. Battery Box Side to Support. Shutter to Radiator Top and Bottom Tank. R. H. Radiator Grille to Pedestal. L. H. Radiator Grille to Pedestal. Hood and Grille to Radiator Top Tank.	5/16"x1/2" 5/16"x1/2" 5/16"x1/2" 5/16"x1/2" 5/16"x1/2" 5/16"x1/2" 5/16"x1/2" 5/16"x1/2" 5/16"x1/2" 5/16"x1/2"	342434224442
			MACHINE SCREWS—CROSS RECESS— ROUND HEAD—WITH SQUARE NUTS		
A A	2190 R 2190 R	A 2209 R AA 1781 R	Head Lamp Bracket and Medallion to Hood	5/16"x1"	2 4
A A A A	2190 R 2190 R 2190 R 2190 R	AA 2238 R AA 2239 R AA 2257 R AA 2297 R	R. H. Radiator Grille to Radiator Side. L. H. Radiator Grille to Radiator Side. Hood to Radiator Side. Power Shaft Safety Shield to Oil Seal Housing.	5/16"x1" 5/16"x1" 5/16"x1"	2 2 2 4
			DRIVE SCREWS-ROUND HEAD		
D A	454 R 1217 R	AA 325 R AA 826 R	Radiator Curtain to Roller Generator Bottom to Body	No. 7x3/8" No. 2 (.098)x1/4"	$\begin{pmatrix} 4 \\ 6 \end{pmatrix}$
			CARRIAGE BOLTS WITH HEX. NUTS		
<b>A</b> CCCCCCCCC	1229 R 1647 R 1647 R 1647 R 980 R 1647 R 980 R 1647 R 980 R 1647 R	A 1227 R A 1327 R A 1369 R AA 363 R AA 526 R AA 526 R AA 601 R AA 601 R AA 86 R AA 1046 R	Generator Bracket to Support. Platform Brace to Platform R. H. Brake Shaft Bracket to Platform. Hood to Hood Clip Bracket Hood to Fuel Tank Rear Support. Hood to Fuel Tank Rear Support. Hood to Fuel Tank Rear Support. Hood to Fuel Tank Rear Support. Hood to Fuel Tank Rear Support. Hood to Fuel Tank Rear Support. L. H. Brake Shaft Bracket with Latch Plate to Plat	3/8"x1-1/4" 3/8"x1-1/4" 3/8"x1-1/4" 3/8"x1-1/2" 3/8"x1-1/4" 3/8"x1-1/2" 3/8"x1-1/4" 3/8"x1-1/4" 3/8"x1-1/4"	2 4 1 2 2 2 2 2 2 4 2
C C A D	1647 R 1647 R 1647 R 2224 R 1550 R 1550 R	AA 1781 R AA 2257 R AB 1834 R AD 623 R AD 624 R	form. Hood to Fuel Tank Support. Hood to Fuel Tank Support. Battery Clamp to Base. Wheel Weight to Clamp (Front). Wheel Weight to Clamp (Front).	3/8"x1-1/4" 3/8"x1-1/4" 3/8"x1-1/4" 3/8"x10" 5/8"x3"	1 4 4 2 6 6

		T			
	Order Part Number	For Attaching	NAME AND DESCRIPTION	Size	Quan- tity Used
C B C D D D D H	1647 R 576 R 2235 R 1578 R 585 R 585 R 1550 R 1550 R 1550 R	B 1441 R B 1593 R C 2308 R C 2309 R D 583 R D 584 R D 1548 R D 1549 R	CARRIAGE BOLTS WITH HEX. NUTS —Continued Hood Clip to Fuel Tank Support. Generator Bracket to Fan Shaft Support Front Wheel Extension Rim to Clip. Front Wheel Extension Rim Clip to Wheel. Extension Rim Clamp to Front Wheel. Extension Rim Front Wheel Clamp Washer to Front Wheel. Front Wheel Weight Clamp to Wheel. Front Wheel Weight Clamp to Wheel. Rear Wheel Weights to Wheel.	3/8"x1-1/4" 7/16"x2" 1/2"x2" 1/2"x1-3/4" 1/2"x3" 5/8"x3" 5/8"x3" 3/4"x3-3/4"	4 3 6 6 1 1 6 6 4
	012 20	2 2020 10	CARRIAGE BOLTS WITH SQUARE NUTS	0/4 70-0/4	4
A	2297 R	AD 1606 R	LENGTH————————————————————————————————————	1/2"x1-7/8"	1
A	2297 R	D 1796 R	Seat to Seat Channel	1/2''x1-7/8''	Î
			CARRIAGE BOLTS WITHOUT NUTS		
			LENGTH—>		
A A A B C D D A D D D D	686 R 686 R 1992 R 317 R 1234 R 1513 R 411 R 411 R 411 R 411 R 411 R	A 684 R A 1534 R AD 1606 R AD 1606 R B 1233 R C 367 R C 1030 R C 2148 R D 1796 R All Spade Lugs All Grousers All Road Lugs All Y'A'' Lugs	Skeleton Type Wheel Cast Lug Bolt. Skeleton Type Wheel Extension Rim Bolt. Seat to Seat Support. Seat to Channel Support. In Drag Link Clamp Half. Cast Lug to Skeleton Rear Wheel Extension Rim Clip to Extension Rim Rear Wheel Support to Road Band Support Seat to Channel Support. Lug to Rear Wheel Grousers to Rear Wheel Road Lug to Rear Wheel Lug to Rear Wheel	5/8"x1-1/4" 5/8"x2-1/2" 5/8"x2-3/4" 3/4"x4-1/2" 3/4"x1-7/8" 5/8"x2-1/2" 3/4"x1-7/8" 3/4"x1-7/8" 3/4"x1-7/8"	1 1 1 1 1 1 1 2 6 1 1 1 2 2 2 2
			MACHINE BOLTS WITH SQUARE NUTS		
	1611 R	A 52 R	LENGTH————————————————————————————————————	E/12//w1 1 /0//	
D D A D	1611 R 1612 R 595 R 595 R 1637 R 1634 R 585 R 1634 R 1621 R 1640 R 1614 R 1614 R 1634 R	A 52 R A 60 R A 115 R A 192 R A 192 R A 211 R A 212 R A 215 R A 470 R A 506 R A 777 R A 844 R A 893 R A 996 R A 997 R A 1020 R	In Radiator Side Seat Support Body to Platform In Overdrive Shifter Lever In Radiator Straps Radiator Strap to Bottom Tank Drawbar End and Support to Drawbar Rear Support to R. H. and L. H. Supports (Drawbar) Front Wheel Guide Band to Wheel Spark Plug Cable Clamp to Rear Fan Bearing Housing Drawbar End to Drawbar Front Wheel Guide Band Fan Bearing Support to Front End In Drag Link Clamp Half In Gear Shifter Arm R. H. Front Fender Brace to Platform Support L. H. Front Fender Brace to Platform Support Drawbar End to Drawbar	5/8"x1-3/4" 1/2"x1" 1/2"x1-1/4" 5/8"x3" 3/8"x1-3/4" 3/8"x1"	7 2 1 18 12 2 4 16 1 2 8 2 4 1 1 1 1 2 2 4 1 1 2 2 4 1 1 2 2 2 4 1 1 1 1

Order Part Number	For Attaching	NAME AND DESCRIPTION	Size	Quan tity Used
		MACHINE BOLTS WITH SQUARE NUTS		
1613 R 1622 R 1620 R 1613 R 1622 R 893 R C 893 R C 983 R A 1224 R 1621 R 1625 R 1625 R 1625 R 1634 R 1634 R 1634 R 1634 R 1613 R 1613 R 1613 R 1613 R 1613 R 1613 R 1613 R	A 1078 R A 1078 R A 1080 R A 1081 R A 1081 R A 1105 R A 1132 R A 1219 R A 1223 R A 1223 R A 1227 R A 1233 R A 1427 R A 1428 R A 1514 R A 1520 R A 1821 R A 1821 R A 1822 R A 2071 R A 2102 R A 2114 R A 2208 R A 2369 R A 2369 R A 2369 R A 2373 R AA 268 R AA 270 R AA 270 R AA 270 R AA 272 R	R. H. Fender Support to Citrus Fender Citrus Fender Front Support to Front End Support R. H. Front Support to Citrus Fender L. H. Fender Support to Citrus Fender L. H. Fender Support to Citrus Fender Citrus Fender Front Support to Front End Support Lamp Brackets to Tractor (Front) Guide Band to Front Wheel Lamp Brackets to Tractor (Rear, AR and AO) Front Lamp Bracket to Tractor Spring Bolt, Generator Base Bracket to Generator Fan Bearing Support to Front End Brake Cross Lever (Special Length Thread) In Brake Hand Lever (Special Length Thread) In Power Lift Pedal In Power Lift Pedal Tow Bracket to Front Bumper Bumper and Extension to Support Drawbar End to Drawbar Drawbar End to Drawbar Generator Bracket to Fan Shaft Support Radiator Side to Bottom Tank Fan Shroud to Radiator Side Generator Bracket to Generator Radiator Side to Radiator Bottom Tank, Front Fan Shroud to Radiator Side Fan Shroud to Radiator Side Fan Shroud to Radiator Side Fan Shroud to Radiator Side Fan Shroud to Radiator Sides In Fuel Tank Strap. On Fuel Tank Rear Support to Governor Case	3/8"x1-1/4" 1/2"x1-1/2" 3/8"x1-1/2" 3/8"x1-1/2" 5/8"x1-1/2" 5/16"x1-1/2" 5/8"x1-1/2" 3/8"x1-1/2" 5/8"x1-3/4" 5/8"x2-1/2" 3/8"x1-1/4" 3/8"x1-1/4" 3/8"x1-1/4" 3/8"x3/4" 3/8"x3/4" 3/8"x3/4" 3/8"x3/4" 3/8"x3/4" 3/8"x3/4" 3/8"x3/4" 3/8"x3/4" 3/8"x3/4" 3/8"x3/4"	31 11 12 12 12 88 22 2 11 11 11 12 77 22 22 33 44 44 44 42 22 46 61 11 11 11 11 11 11 11 11 11 11 11 11
1614 R 1614 R D 595 R	AA 299 R AA 348 R AA 348 R	On Fuel Tank Rear Support to Governor Case. Exhaust Pipe Flange to Manifold. Tool Box to Front End. Tool Box to Front End Bolts.	1/2"x1-1/2"   3/8"x1"   5/8"x1"   5/16"x7/8"	$\begin{vmatrix} 4\\2\\2 \end{vmatrix}$
1613 R 1623 R D 595 R 1614 R	AA 376 R AA 399 R AA 459 R AA 459 R	In Fuel Tank Strap Front Wheel Scraper to Double Knuckle Tool Box to Front End Tool Box to Front End	3/8"x1-1/4" 1/2"x1-3/4" 5/16"x7/8"	$\begin{bmatrix} 2\\2\\1\\2 \end{bmatrix}$
1623 R 1623 R 1622 R D 571 R 1614 R 1614 R 1613 R 1622 R	AA 467 R AA 468 R AA 587 R AA 591 R AA 592 R AA 599 R AA 604 R	R. H. Fender to Pedestal. L. H. Fender to Pedestal. Exhaust Pipe to Manifold. Exhaust Pipe to Manifold. Fender, R. H., to Platform Support. Fender, L. H., to Platform Support. In Fuel Tank Strap Rear Fuel Tank Support to Governor Case	1/2"x1-3/4" 1/2"x1-3/4" 1/2"x1-1/2" 1/2"x3-3/4" 3/8"x1" 3/8"x1" 3/8"x1-1/4" 1/2"x1-1/2"	4 4 2 2 3 3 2 2
1636 R 1639 R 1622 R 1619 R 1614 R 1621 R 1614 R 1621 R 1614 R 1621 R 1614 R 1621 R 1614 R 1621 R 1612 R 1612 R 1612 R 1612 R 1622 R 1619 R 1622 R 1622 R 1620 R	AA 633 R  AA 633 R  AA 685 R  AA 755 R  AA 901 R  AA 902 R  AA 902 R  AA 1021 R  AA 1021 R  AA 1022 R  AA 1034 R  AA 1035 R  AA 1035 R  AA 1036 R  AA 1816 R  AA 1998 R  AA 1998 R  AA 1998 R  AA 1900 R  B 490 R	Front Axle Bracket to Front End (AW only) (410000-476999).  Front Axle Bracket to Front End (AW only).  Muffler to Manifold.  In Front Wheel Yoke.  Fender to Platform Support, R. H  R. H. Fender to Platform Support and Cross Angles Fender to Platform Support, L. H  L. H. Fender to Platform Support and Cross Angle  Fender to Platform Support, R. H  R. H. Fender to Platform Support and Cross Angle.  Fender to Platform Support, L. H  L. H. Fender to Platform Support and Cross Angles Fender to Platform Support, R. H  R. H. Fender to Platform Support and Cross Angles Fender to Platform Support, R. H  R. H. Fender to Platform Support and Cross Angles.  Fender to Platform Support, L. H  L. H. Fender to Platform Support and Cross Angles Muffler to Manifold.  In Front Wheel Yoke.  On Fuel Tank Rear Support to Governor Case  Battery Base to Support.  Fuel Tank Rear Support to Governor Case Generator to Bracket (Front).  In Power Lift Pedal.	5/8"x2" 5/8"x2-3/4" 1/2"x1-1/2" 3/8"x3-1/2" 3/8"x1" 1/2"x1-1/4" 3/8"x1" 1/2"x1-1/4" 3/8"x1" 1/2"x1-1/4" 3/8"x1" 1/2"x1-1/4" 3/8"x1" 1/2"x1-1/4" 3/8"x1" 1/2"x1-1/4" 3/8"x1" 1/2"x1-1/2" 3/8"x3-1/2" 1/2"x1-1/2" 3/8"x3-1/2" 1/2"x1-1/2" 3/8"x3-1/2" 1/2"x1-1/2" 3/8"x3-1/2" 1/2"x1-1/2" 3/8"x3-1/2" 1/2"x1-1/2" 3/8"x3-1/2" 1/2"x1-1/2" 3/8"x3-1/2" 1/2"x1-1/2" 3/8"x3-1/2" 1/2"x1-1/2"	44 44 44 44 44 44 44 44 44 44 44 44 44

			AR AND AO IRACIORS		
	Order Part Jumber	For Attaching	NAME AND DESCRIPTION	Size	Quan- tity Used
D A B D	595 R 1622 R 544 R 324 R 544 R 544 R 544 R 1611 R	B 1033 R C 1646 R C 1732 R D 349 R D 849 R D 1524 R D 1050 R D 2914 R	MACHINE BOLTS WITH SQUARE NUTS —Continued  Generator Strap to Generator Bracket In Button Lugs Front Wheel Guide Band Through Drawbar Spacer and Support Front Wheel Listed Corn Guide Band to Wheel Front Wheel Guide Band to Wheel Listed Corn Guide Band to Front Wheel Rear Lamp Bracket to Platform Cross Angle	5/16"x7/8" 1/2"x1-1/2" 1/2"x1" 3/4"x4" 1/2"x1" 1/2"x1" 1/2"x1" 5/16"x1-1/8"	1 1 8 1 4 8 4 2
			MACHINE BOLTS WITH HEX. NUTS		
D	1930 R 1892 R 597 R	A 389 R A 646 R A 917 R	LENGTH——Steering Shaft Rear Support to Cover. Power Lift Control Lever In Gear Shifter Arm.	1/2''x2-1/4'' 5/16''x1-1/4'' 3/8''x1-3/4''	1 1 1
_	1935 R 1938 R	A 943 R A 946 R	Steering Shaft Rear Support to Clutch Lever Bracket. Steering Shaft Bearing Bracket to Steering Shaft Sup-	1/2''x3- $1/2''$	1
A A A	1108 R 1932 R 1906 R 1829 R 1229 R 1932 R	A 1107 R A 1267 R A 1786 R A 1827 R A 2208 R A 2223 R	port. Wheel Weight to Wheel. Extension Scraper Bar to Scraper Blade Holder. For Attaching Shutter Control Lever. On Front Wheel Weights. Generator Bracket to Generator. Dash and Battery Support Frame to Tubing.	1/2"x4-1/2" 3/4"x3-3/4" 1/2"x2-3/4" 3/8"x2-3/4" 1/2"x4-3/4" 7/16"x1" 1/2"x2-3/4"	1 2 2 1 3 2 1
A A	1939 R 821 R 1893 R 1939 R 821 R 1927 R 1938 R	AA 249 R AA 299 R AA 1105 R AA 1575 R AA 1777 R AA 2213 R AB 214 R	Steering Shaft Bearing to Support. Exhaust Pipe Flange to Manifold. On Power Lift Control Lever. Steering Shaft Rear Bearing to Support. Exhaust Pipe Flange to Manifold. Exhaust Pipe Flange to Manifold. Steering Shaft Bearing to Steering Shaft Bearing Bracket.	1/2"x5" 1/2"x1-1/4" 5/16"x1-1/2" 1/2"x5" 1/2"x1-1/4" 1/2"x1-1/2" 1/2"x4-1/2"	1 4 1 1 4 2
D	1896 R 1893 R 1893 R 1946 R 1971 R 1932 R 1930 R 1767 R 1971 R	AB 1204 R AB 1204 R AB 1204 R AC 847 R AD 984 R B 389 R C 264 R D 1769 R D 2183 R	Generator to Bracket (Rear). Generator to Bracket (Front). Generator to Bracket (Rear). Front Wheel to Hub. Auxiliary Rear Wheel Weight Bolt. Steering Shaft Rear Support to Cover. To Scraper Blade Holder to Scraper Bar. In Steering Worm Housing. Wheel Weight to Rear Wheel	5/16"x2-1/4" 5/16"x1-1/2" 5/16"x1-1/2" 5/8"x2-1/2" 3/4"x6"	1 1 1 1 6 2 1 2 1 2
			MACHINE BOLTS WITHOUT NUTS		
			LENGTH—		
A A A A A A D D A B B C A D D D A	734 R 734 R 326 R 329 R 619 R 411 R 326 R 1530 R 1530 R 981 R 411 R 616 R 888 R 1133 R	A 52 R A 192 R A 211 R A 618 R A 1062 R A 1062 R A 2102 R A 2369 R A 2369 R AA 381 R AA 483 R AA 605 R AA 756 R	Sides and Rear Strap to Radiator Top Tank. Radiator Strap to Top Tank. Drawbar Swivel to Clevis. Seat Spring (Tractors 410000-412099). In Seat Spring (Tractors 412100 and up). Rear Wheel Support to Road Band Rear Wheel Support to Rear Wheel Drawbar Swivel to Clevis. Radiator Side to Top Tank. Radiator Side to Top Tank. In Flywheel Pedestal to Front End. Road Band to Rear Wheel Support Drawbar to Drawbar Front Support. Pedestal to Front End (AW only). Pedestal to Front End (AN only).	5/16"x7/8" 5/16"x7/8" 3/4"x2-1/4" 5/8"x8" 5/8"x9" 3/4"x1-7/8" 3/4"x1-7/8" 3/4"x1-1/8" 3/8"x1-1/8" 3/4"x5-1/2" 3/4"x4-3/4" 3/4"x4-3/4" 3/4"x5-1/2" 3/4"x6-3/4"	12 6 1 1 1 1 1 2 2 2 4 1 1 1 4 4

			AR AND AU IRACIURS		
	Order Part Jumber	For Attaching	NAME AND DESCRIPTION	Size	Quan- tity Used
A C C A A	327 R 981 R 981 R 327 R 326 R 327 R	AA 1612 R AA 2280 R AA 2444 R AD 1470 R C 2148 R D 2628 R	MACHINE BOLTS WITHOUT NUTS—Continued Pedestal to Front End. In Flywheel. In Flywheel. For Attaching Rear Wheel Weights. In Rear Wheel Support Wheel Weight to Wheel.	3/4"x4-3/4" 3/4"x5" 3/4"x5" 3/4"x4-3/4" 3/4"x2-1/4" 3/4"x4-3/4"	4 2 2 2 1 2
			SLOTTED TRUSS HEAD BOLTS WITHOUT NUTS		
A	2050 R	A 2217 R	↓ ☐   <> LENGTH In Choke and Starter Switch Hole in Dash	5/16''x1/2''	1
A A A A A A A	2050 R 2050 R 2050 R 2050 R 2050 R 2050 R 2050 R 2050 R	A 2227 R AA 1781 R AA 1782 R AA 1787 R AA 1999 R AA 2000 R AA 2238 R AA 2239 R	Battery Box Top to Sides.  Hood and Grille to Radiator Top Tank End Cap to Hood Medallion to Hood and Pedestal R. H. Battery Box to Support L. H. Battery Box to Support Radiator Grille, R. H., to Pedestal Radiator Grille, L. H., to Pedestal.	5/16"x1/2" 5/16"x1/2" 5/16"x1/2" 5/16"x1/2" 5/16"x1/2" 5/16"x1/2" 5/16"x1/2"	2 2 4 3 2 2 4 4
A	1858 R	AA 1781 R	SLOTTED TRUSS HEAD BOLTS WITH SQUARE NUT Hood and Grille to Radiator Side	5/16′′x1′′	4
A A A B	2568 R 2394 R 2392 R 2392 R 2392 R 1053 R 1053 R 1053 R 991 R	A 470 R A 470 R A 963 R A 969 R A 996 R A 997 R A 1359 R A 1972 R A 2222 R	Spark Plug Cable Clamp to Conduit.  Spark Plug Cable Clamp to Conduit Shield.  L. H. Dust Shield to L. H. Fender.  Brake Dust Guard to Left Dust Shield.  Brake Dust Guard to Left Fender.  R. H. Front Fender Brace to R. H. Fender.  L. H. Dust Shield to L. H. Fender.  L. H. Dust Shield to L. H. Fender.  L. H. Spark Plug Cable Clamp to Conduit Shield.  Brake Dust Guard to Left Fender.  R. H. Front Fender Brace to R. H. Fender.  L. H. Dust Shield to L. H. Fender.  Battery Box, Bracket to Dust Shield.  Instrument Compartment Partition to Dash Lamp	1/4"x1-1/4" 1/4"x5/8" 1/4"x5/8" 1/4"x5/8" 5/16"x3/4" 5/16"x3/4" 5/16"x3/4"	1 1 1 2 1 3 4 4 2
A A A A A A A A A A A	2334 R 1053 R 1053 R 1053 R 1053 R 1053 R 1053 R 1053 R 1053 R 1053 R 1053 R 1053 R 1053 R 1053 R 1053 R 1053 R 2334 R 1053 R 2392 R 2392 R 2392 R	AA 431 R AA 591 R AA 592 R AA 595 R AA 595 R AA 901 R AA 901 R AA 902 R AA 1021 R AA 1022 R AA 1034 R AA 1035 R AA 1420 R AA 1783 R AA 1911 R AA 2074 R AA 2074 R AA 2074 R AA 2074 R AA 2253 R AB 689 R AB 689 R	Bracket. Radiator Guard to Radiator Side. R. H. Fender to Platform Support. L. H. Fender to Platform Support. L. H. Fender to Platform Support. R. H. Dust Shield to R. H. Dust Shield Extension. R. H. Dust Shield to R. H. Fender. Pulley Guard to R. H. Front Dust Shield R. H. Fender to Platform Support. L. H. Fender to Platform Support. Brake Dust Guard to L. H. Dust Shield R. H. Fender to Platform Support. L. H. Fender to Platform Support. L. H. Fender to Platform Support. L. H. Fender to Platform Support. Shutter to Radiator Sides Tool Box to Front End Tool Box to Front End Tool Box to R. H. Fender Battery Box to Dust Shield Battery Box to Bracket Gasoline Tank to Hood Side Tool Box Assembly to L. H. Fender Tool Box to L. H. Front Dust Shield	No. 10x3/8" 5/16"x1" 5/16"x3/4" 5/16"x3/4" 5/16"x3/4" 5/16"x3/4" 5/16"x3/4" 5/16"x3/4" 5/16"x3/4" 5/16"x3/4" 5/16"x3/4" 5/16"x3/4" 5/16"x3/4" 5/16"x3/4" 5/16"x3/4" 5/16"x3/4" 5/16"x3/4" 5/16"x3/4" 5/16"x3/4" 5/16"x3/4" 5/16"x3/4" 1/4"x5/8" 1/4"x5/8" 1/4"x5/8"	1 4 5 5 2 5 1 3 3 2 2 3 3 3 3 4 1 4 2 2 1 2 3 2

	Order Part Jumber	For Attaching		NAME AND DESCRIPTION	Size	Quan- tity Used
В В В	497 R 991 R 991 R 991 R 2392 R 2326 R 2326 R	B B B C C	465 R 1574 R 1576 R 1577 R 1654 R 1400 R 1401 R	STOVE BOLT—ROUND HEAD— SQUARE NUT—Continued  Spark Plug Cable Clamp to Shield.  Dash Light Bracket to Support. Outlet Clamp to Support. Instrument Panel Cover to Support. Fuel Control Bracket to Battery Box. In Dust Cover. In Dust Cover.	5/16"x1-3/4" No. 10x3/8" No. 10x3/8" No. 10x3/8" 1/4"x5/8" No. 10-24x5/8" No. 10-24x5/8"	1 1 2 2 2 1 1
				HEXAGON NUTS		
	1504 R 1505 R 1504 R 1503 R 1506 R 1504 R	A A A A	1776 R 36 R 42 R 58 R 60 R 69 R	On Governor Arm Set Screw.  Manifold to Cylinder Head. Governor Arm, Set Screw. Throttle Lever Stop Screw. On Seat Support Body. Overdrive R. H. Bearing Cover to First Reduction Gear Cover.	3/8" 7/16" 3/8" 5/16" 1/2"	1 4 1 1 4 2
D	1512 RR 1512 RR 1514 RR 1514 RR 1515 RR 1505 RR 1505 RR 1505 RR 1505 RR 1505 RR 1505 RR 1505 RR 1505 RR 1505 RR 1505 RR 1505 RR 1505 RR 1504 R	<b>AAAAAAAAAAAAAAAAAAAAAAAAAAAAAAAAAAAAA</b>	88 RRRR RRR RRRR RRRR RRRR RRRR RRRR R	Brake Pedals to Pedal Shaft. Brake Pedals to Pedal Shaft. Clutch Operating Rod Radiator Strap to Top Tank Stud. On Wheel Weight Attaching Bolt Countershaft R. H. Bearing Housing to Case. On First Reduction Gear Cover Stud. On Pump Body to Housing Stud. Power Lift Pump Body to Power Lift Housing. Power Lift Pump Body to Power Lift Housing. On Throttle Lever Stop Screw. On Front Axle U-Bolt. On Clutch Operating Rod. First Reduction Gear Cover Stud. Seat Support Body to Rear Axle Housing. Steering Gear Housing to Main Case. Clutch Lever Bracket to Rear Axle Housing On Speed Control Rod. On Front Wheel Bolt (AA847 R). On Brake Operating Rod. On Manifold Studs. On Governor Arm Set Screw. Brake Lever to Brake Lever Shaft. On Brake Operating Rod. On Cap Screw, in Scraper Bracket. On Cap Screw, in Scraper Bracket. On Front Axle Lock Bolt. On Speed Control Rod to End Cable Clip to Hood Bolt. Generator Pulley to Generator. On Governor Arm Set Screw. Scraper Blade Holder Set Screw. On Spud Lugs. On Spud Lugs. On Skeleton Type Wheel Extension Rim Lug Bolts. On Shutter Control Lever Bolt. On Front Wheel Weight Hook Bolt. On Front Wheel Weight Hook Bolt. On Front Wheel Weight Hook Bolt. On Front Wheel Weight Hook Bolt. On Front Wheel Weight Hook Bolt. On Seat Clamp (KW). On Bolt in Choke and Starter Switch Hole in Dash. On Radiator Side to Top Tank Stud. On Cross Member to Frame Screws. Cylinder Head Inlet Pipe to Cylinder Head. Tappet Lever Shaft Bracket to Head.	5/8" 5/8" 9/16" 5/16" 3/4" 7/16" 7/16" 7/16" 7/16" 5/16" 5/8" 9/16" 3/4" 1/2" 5/8" 5/8" 3/8" 5/8" 5/8" 5/8" 5/8" 5/8" 5/8" 5/8" 5	211161413331211222314141111221111111216121161111122421

Order Part Number	For Attaching	NAME AND DESCRIPTION	Size	Quan- tity Used
1512 R 1504 R 1506 R 1505 R 1505 R 1505 R 1506 R 1506 R 1512 R 1513 R 1513 R 1512 R 1513 R 1513 R 1514 R 1515 R 1516 R 1507 R 1516 R 1507 R 1516 R 1508 R 1509 R 1510 R 1511 R 1512 R 1512 R 1513 R 1514 R 1515 R 1515 R 1516 R 1507 R 1516 R 1508 R 1509 R 1509 R 1511 R 1512 R 1513 R 1514 R 1515 R 1515 R 1508 R 1509 R 1509 R 1500 R 1501 R 1501 R 1501 R 1502 R 1503 R 1504 R 1505 R 1506 R 1507 R 1518 R 1519 R 1508 R 1509 R	A 2363 RR A 2369 R A 2370 R A 2383 RR A 2430 RR A 2431 RR A 2472 RR A 2474 RR A 2474 RR A 2474 RR A A 246 RR A A 246 RR A A 483 RR A A 483 RR A A 483 RR A A 483 RR A A 483 RR A A 483 RR A A 483 RR A A 483 RR A A 483 RR A A 483 RR A A 1051 RR A A 1051 RR A A 1052 RR A A 1052 RR A A 1052 RR A A 1053 RR A A 1052 RR A A 1053 RR A A 1052 RR A A 1053 RR A A 1053 RR A A 1054 RR A A 1055 RR A A 1055 RR A A 1056 RR A A 1057 RR A A 1057 RR A A 1058 RR A 1058 RR A 1058 RR A 1058 RR A 1058 RR A 1058 RR A 1058 RR A 1058 RR A 1058 RR A 1058 RR A 1058 RR A 1058 RR A 1058 RR A 1058 RR A 1058 RR A 1058 RR A 1058 RR A 1058 RR A	HEXAGON NUTS—Continued  On Tappet Lever Bracket Stud. On Radiator Side to Top Tank Stud. Radiator Water Inlet Elbow to Radiator Top Tank Stud. Manifold to Cylinder Head. Power Lift Pump Body to Housing. Power Lift Pump Cover to Pump Body. On First Reduction Gear Cover to Main Case Stud. On First Reduction Gear Cover to Main Case Stud. Pulley Brake Adjusting Set Screw Nut. L. H. Main Bearing to Case. Flywheel Bolts. Front End to Cylinder. Pedestal to Front End Stud. On Pedestal to Front End Stud. On Pedestal to Front End Stud. On On Pedestal to Front End Stud. On Rear Wheel Support to Road Band Support Power Lift Pump Body to Power Lift Housing. Rear Asle Housing to Case. On Cylinder Flange to Case. On Radius Rod Ends. Rear Asle Housing to Case Readius Rod Pivot to Main Case On Radius Rod Ends. Rear Asle Housing to Case Pedestal to Front End Bolts (AW only). On Scraper Blade Assembly to Holder Set Screw. Pedestal Front End Bolts (AN only). On Clutch Lever Pivot Bolt. On L. H. Main Bearing Stud. Countershaft R. H. Bearing Housing to Case Generator to Generator Bracket. Rotor Shaft. Demountable Rim to Wheel On Rim Clamp Stud. Rear Wheel to Axle. On Camshaft Gear Stud. On Dual Wheel Rim Clamp Stud. Rear Wheel to Axle. On Rim Clamp Stud. Power Lift Valve Housing to Housing. Countershaft R. H. Bearing Housing to Case. First Reduction Gear Cover to Main Case. First Reduction Gear Cover to Main Case. First Reduction Gear Cover to Main Case. First Reduction Gear Cover to Main Case. First Reduction Gear Cover to Main Case. First Reduction Gear Cover to Main Case. First Reduction Gear Cover to Main Case. First Reduction Gear Cover to Main Case. First Reduction Gear Cover to Main Case. First Reduction Gear Cover to Main Case. First Reduction Gear Cover to Main Case. First Reduction Gear Cover to Main Case. First Reduction Gear Cover to Main Case. First Reduction Gear Cover to Main Case. First Reduction Gear Cover to Main Case. First Reduction Gear Cover to Main Case. First Reduction Gear Cover to Main Case. First Reduction	5/8" 3/8" 1/2" 7/16" 7/16" 7/16" 7/16" 7/16" 5/8" 5/8" 5/8" 5/8" 5/8" 5/8" 5/8" 5/8	12 34331111124146669632112241811144261666668814111142424224269
1507 R 1503 R 1513 R 1512 R 1513 R 1513 R 2029 R 1513 R 1502 R 1502 R 1502 R	AA 2336 R AA 2336 R AA 2444 R AB 823 R AC 649 R AC 918 R B 634 R B 1563 R B 1592 R B 1592 R C 264 R	On Cylinder Head Studs. Pulley Dust Shield and Oil Seal to First Reduction Gear Cover. On Flywheel Bolts. Rear Wheel to Axle. On Cast Cone Lugs. On Road Band Support to Rear Wheel Bolts. On Demountable Rim Clamp Stud. On Rear Wheel Weight Hook Bolt. On Choke Tube Support Screw. On Choke Tube Support Tube. On Scraper Blade Set Screw.	5/8"  5/16" 3/4" 5/8" 3/4" 5/8" 3/4" 1/4" 1/4" 5/8"	4 2 6 1 6 8 1 1 1

			AR AND AO IRACIORS	· · · · · · · · · · · · · · · · · · ·	
	Order Part Vumber	For Attaching NAME AND DESCRIPTION		Size	Quan- tity Used
A A	1513 R 1513 R 1892 R 1892 R	C 367 R C 1030 R C 1479 R C 1479 R	HEXAGON NUTS—Continued  Cast Lug to Skeleton Rear Wheel  On Extension Rim Clip to Extension Rim Bolts  On Pedestal Lower Implement Attachment Studs  Rear Axle Housing Quick Implement Attachment Studs.	3/4" 3/4" 5/8"	$egin{array}{c} 1 \\ 2 \\ 1 \\ 1 \\ 12 \\ \end{array}$
D	1512 R 1513 R 1513 R 1513 R 1506 R 1506 R 1515 R 1512 R 1513 R 2583 R 1505 R 1512 R	C 1547 R C 2148 R C 2199 R C 2271 R D 156 R D 488 R D 843 R D 1086 R D 2031 R D 2182 R D 2184 R D 2526 R D 2606 R D 2628 R E 2229 R	Skeleton Rear Wheel to Axle On Rear Wheel Support Bolt On Sand Lugs. On Pedestal Support Studs (A only) On Tapered Spindle Pin Lock Bolt On Cylinder Head Water Inlet Stud On Radius Rod Pivot Stud On Pulley Brake Adjusting Set Screw. On Clutch Lever Pivot Bolt On Wheel Weight Hook Bolt On Inner Rear Wheel Weight Hook Bolt Rim Clamp to Rim. On Brake Pawl to Hand Lever Screw. On Rear Wheel Weight Attaching Bolt On Rear Wheel and Extension Rim Scraper Bracket Stud	5/8" 3/4" 3/4" 5/16" 1/2" 7/8" 1/2" 5/8" 3/4" 3/4" 3/4" 3/4" 5/8"	6 6 1 1 1 2 1 1 1 2 1 1 1 1 2 2 1 1 1 1
	1512 R 1513 R 1513 R 1513 R 1513 R	JD 1217 R All Spade Lugs All "A" Lugs All Road Lugs All Grousers	Rear Wheel to Axle On Lug to Rear Wheel Bolts On Lug to Rear Wheel Bolt	5/8" 3/4" 3/4" 3/4" 3/4"	6 1 2 2 2
		·	HEXAGON NUTS—CASTELLATED		
CAAACCCACCCCCACCCCCCCCCCCCCCCCCCCCCCCCC	8 RR RR RR RR RR RR RR RR RR RR RR RR RR	A 110 R A 135 R A 191 R A 256 R A 976 R AA 353 R AA 463 R AA 755 R AA 757 R AA 1163 R AA 1163 R AA 1163 R AA 1553 R AA 1579 R AA 1593 R AA 1593 R AA 1594 R AA 1604 R AA 1604 R AA 1771 R AA 1771 R AA 1803 R AA 1771 R AA 1803 R AA 1771 R AA 1803 R AA 1771 R AA 1803 R AA 1771 R AA 1803 R AA 1771 R AA 1803 R AA 1771 R AA 1803 R AA 1771 R AA 1803 R AA 1771 R AA 1803 R AA 1771 R AA 1803 R AA 1771 R AA 1803 R AA 1771 R AA 1803 R AA 1771 R AA 1803 R AA 1771 R AA 1803 R AA 1771 R AA 1803 R AA 1771 R AA 1803 R AA 1771 R	Steering Sector to Spindle. On Clutch Operating Bolts. Main Bearing Bolts. Main Bearing Bolts. Brake Drum to Differential Shaft On Steering Spindle, Upper End On Brake Shaft On Connecting Rod Bolts. Countershaft, R. H. and L. H. Ends. On Steering Spindle On Overdrive Gear and Shaft. On Overdrive Gear and Shaft. On Brake Shaft On Steering Spindle On Front Axle Knuckle Spindle On Countershaft On Underdrive Gear and Shaft Countershaft R. H. and L. H. Ends On Overdrive Gear and Shaft Countershaft R. H. and L. H. Ends On Steering Spindle (AW only) On Steering Spindle (AW only) Vertical Steering Shaft On Steering Spindle (Offset) On Steering Spindle (AN only) On Steering Spindle (AN only) On Steering Spindle (AN only) On Steering Spindle (AW only) On Steering Spindle (AW only) On Countershaft L. H. End On Overdrive Gear and Shaft On Countershaft L. H. End	1" 1/2" 5/8" 1" 1" 1" 1" 1" 1" 1" 1" 1" 1" 1" 1" 1"	1 1 1 1 1 1 1 1 1 1 1 1 1 1 1 1 1 1 1

Order Part Number	For Attaching	NAME AND DESCRIPTION	Size	Quan- tity Used
D 528 R A 337 R D 2781 R D 2781 R D 2781 R D 2781 R D 2781 R D 2781 R D 2781 R D 2781 R D 2781 R D 2781 R D 2782 R D 528 R D 528 R D 528 R D 528 R D 528 R D 528 R D 528 R D 528 R D 528 R D 528 R D 528 R D 2783 R D 2784 R D 1771 R	A 118 R A 131 R A 131 R A 181 R A 181 R A 319 R A 497 R A 601 R A 892 R A 918 R A 918 R A 1185 R A 1185 R A 1185 R A 1253 R A 1253 R A 1365 R A 1416 R A 1449 R A 1788 R A 1790 R A 2350 R A 2423 R A 2423 R A A 2423 R A A 1776 R A A 1776 R A A 1788 R A 1776 R A 1788 R A 1790	On Throttle Rod to End. Tappet Lever Adjusting Screw. On Tappet Lever Stud. On Speed Control Rod to End. On Gear Shifter Shaft Set Screw. Piston Pin Lock Screw. On Gear Shifter Shaft Set Screw. Tappet Lever to Cylinder Head (on Tappet Lever Stud). On Drag Link Rod (AW only) On Drag Link Clamp Bolt. On Gear Shift Shaft Set Screw. On Carburetor Throttle Rod. On Tie Rod. On Speed Control Rod to End. On Carburetor Throttle Rod. On Speed Control Rod. On Throttle Rod to End. On Throttle Rod to End. On Conduit to Dash Set Screw. On Tappet Lever Adjusting Screw. On Brake Adjusting Screw. On Brake Adjusting Screw. On Brake Cam Shaft. On Gear Shift Shaft Set Screw. On Power Lift Throttle Valve Adjusting Screw. On Shutter Control Rod. On Shutter Control Rod. On Shutter Control Rod. On Shutter Shaft Set Screw. On Steering Shaft. Steering Wheel to Steering Shaft. On Steering Shaft. On Choke Tube. On Light Switch Control Rod. On Starter Switch Control Rod. On Shutter Control Rod. On Steering Gear Shaft Adjusting Set Screw. On Shutter Control Rod. On Steering Gear Shaft Adjusting Set Screw. On Steering Gear Shaft Adjusting Set Screw. On Steering Arm Stud. On Steering Arm Stud. On Steering Arm Stud.	1/2" 7/8" 5/8" 1/2" 1/4" 7/8" 1/4" 1/4" 1/4" 3/8" 3/4" 3/4" 1/2" 3/4" 1/2" 3/4" 1/2" 3/4" 5/8" 3/8" 5/8" 5/8"	111111 21111211111221111111111111111111
1580 R 1580 R 1580 R 343 R D 432 R D 436 R D 432 R D 437 R D 436 R D 436 R D 437 R B 372 R B 372 R B 372 R B 372 R B 372 R	533 R 534 R 535 R A 150 R A 230 R A 239 R A 351 R A 596 R A 913 R A 981 R A 985 R A 1000 R A 1000 R A 1001 R A 1002 R A 1079 R A 1258 R	Counterweight to Reduction Pulley Rim. Counterweight to Reduction Pulley Rim. Counterweight to Reduction Pulley Rim. In Differential Bevel Pinion Shaft Hood Clip Bracket to Fan Shroud. Gear Shift Interlock to Transmission Case Cover. Clutch Dust Cover Spring to Pulley. Hood Clip Bracket to Fan Shroud. Yoke to Shifter. Gear Shift Interlock to Transmission Cover. In Emergency Brake Band End. In Brake Latch to Pedal. Platform Support and Cross Angles. Platform Support to Platform, R. H. Platform Support to Platform, L. H. Cross Angle to Platform. Plate to Citrus Fender Front Support. Platform Support to Platform, R. H.	5/16"x1"   5/16"x1"	1 1 1 1 2 2 2 2 2 2 2 3 2 14 4 4 6 3 4

Order Part	For Attaching	NAME AND DESCRIPTION	Sign	Quan-
Order Part Number  B 372 R B 372 R B 372 R B 372 R B 372 R B 372 R D 437 R D 436 R D 436 R D 479 R D 443 R D 443 R D 443 R D 432 R D 479 R D 443 R D 432 R D 479 R D 443 R D 432 R D 479 R D 443 R D 432 R D 479 R D 443 R D 432 R C 1286 R A 2032 R C 1286 R A 2032 R C 1286 R A 2032 R C 1286 R A 2032 R D 479 R A 343 R D 432 R D 479 R A 2455 R D 479 R A 2456 R A 2	A 1259 R A 1260 R A 1341 R A 1342 R A 1343 R A 1344 R A 1343 R A 1418 R A 1962 R A 2019 R A 2019 R A 2307 R A 2428 R A 2531 R A 2532 R A 2542 R A 2531 R A 2542 R A 2532 R A 2542 R A 2531 R A 2542 R A 257 R A 2428 R A 257 R A 2428 R A 257 R A 2428 R A 251	RIVETS—ROCK ISLAND OVAL HEAD —Continued Support to Platform, L. H. Fender Cross Angle to Platform. Platform to Supports and Cross Angles. Platform to Supports and Cross Angles. Platform Support to Platform, R. H. Platform Support to Platform, L. H. Yoke to Underdrive Shifter. Shutter Control Rod Guide to Hood. Drawbar Support Plate to Drawbar Support. Gear Shift Interlock to Transmission Cover. In Differential Bevel Pinion Shaft Power Lift Drive Shaft Coupling to Shaft. Platform to Support Angles. Universal Shield Pivot Plate to Platform In Clutch Driving Disk. Double Knuckle to Spindle Brake Latch Support to Platform. Drawbar to Clevis. In Power Lift Drive Shaft Coupling Drawbar to Tongue In Brake Band. Double Knuckle to Spindle Knuckle to Spindle (AW only) Knuckle to Spindle	5/16"x1" 5/16"x1" 5/16"x1" 5/16"x1" 5/16"x1" 3/8"x1-1/2" 3/16"x3/8" 3/4"x1-1/4" 3/8"x1-1/4" 3/8"x1-1/2" 1/4"x2-1/2"	Quantity Used  4 6 14 14 6 4 4 4 2 2 2 2 1 1 1 0 1 0 1 4 1 2 2 2 2 2 2 1 1 1 2 2 2 2 2 2 1 1 1 2 2 2 2 2 2 2 1 1 1 2 2 2 2 2 2 2 1 1 1 2 2 2 2 2 2 2 2 1 1 1 2 2 2 2 2 2 2 2 2 2 1 1 1 2
D 478 R D 432 R	D 2119 R F 473 R	In Breather Body Clip Shutter Control Lever Bracket Inner to Hood	3/16''x3/8'' 1/4''x1/2''	2 2
		RIVETS—BRASS		
AD 1773 R AD 1771 R AD 1772 R AD 1771 R AD 1771 R AD 1771 R AD 1771 R AD 1772 R AD 1771 R AD 1771 R AD 1771 R AD 1771 R	A 441 R A 442 R A 443 R A 982 R A 1013 R A 1013 R A 1014 R A 1321 R A 1368 R B 1451 R D 1932 R D 2406 R	Facing to Brake Shoe (Box of 100).  Cushion to Fuel Tank Front Support (Box of 100).  Cushion to Fuel Tank Rear Support (Box of 100).  Lining to Brake Band (Box of 100).  Cushion to Fuel Tank Front Support (Box of 100).  Cushion to Fuel Tank Front Support (Box of 100).  Cushion to Fuel Tank Rear Support (Box of 100).  Lining to Brake Band (Box of 100).  Facing to Brake Shoe (Box of 100).  Cushion to Fuel Tank Rear Support (Box of 100).  Cushion to Fuel Tank Rear Support (Box of 100).  Pulley Brake Lining to Brake (Box of 100).  Cushion to Fuel Tank Front Support (Box of 100).	3/16"x5/16" 9/64"x5/16" 9/64"x7/16" 9/64"x5/16" 9/64"x5/16" 9/64"x5/16" 9/64"x5/16" 9/64"x5/16" 9/64"x5/16" 9/64"x5/16" 9/64"x5/16" 9/64"x5/16"	8 4 3 10 4 3 4 16 4 2 6 3
A 488 R 2338 R 2338 R 2338 R	A 274 R A 2491 R D 82 R H 577 R	RIVETS—TINNER'S Tappet Lever Oil Trough to Tappet Lever Cover Fuel Outlet Flange to Fuel Tank. Fuel Outlet Flange to Fuel Tank. Gasoline Outlet Flange to Gasoline Tank.	8 lb. 5 lb. 5 lb. 5 lb.	4 3 2 2

# 64 HARDWARE LIST FOR JOHN DEERE MODELS "A", "A N", "AW", "AR" AND "AO" TRACTORS

Order Part Number	For Attaching	NAME AND DESCRIPTION	Size	Quan- tity Used
		RIVETS—COUNTERSUNK HEAD		
A 2053 R D 1416 R A 2053 R	A 808 R A 1375 R C 2147 R	Support to Road Band  Latch Plate to Brake Shaft Bracket	3/8''x1-1/4''	2 2 2



### LOCK WASHERS

Size	No.
3/64''	C1320 R
3/16"	D 603 R
1/4"	1729 R
5/16''	1721 R
3/8′′	1722 R
7/16''	1723 R
1/2"	1724 R
9/16''	1725 R
5/8′′	1726 R
3/4′′	1728 R
7/8′′	1881 R
1′′	1882 R

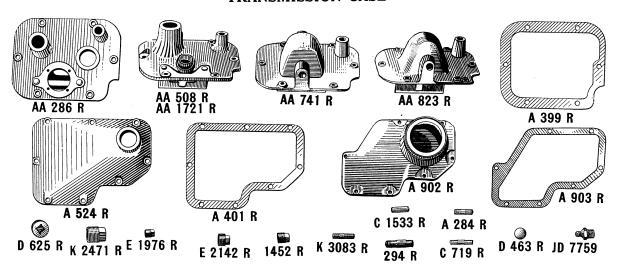
#### COTTER KEYS

Length			Diameter		
	3/32''	1/8"	3/16"	1/4"	3/8′
1/2"	1730 R				***************************************
5/8′′		1732 R			
3/4"		1733 R	D 339 R		
1''	1731 R	1735 R	1741 R		
1-1/4"			1742 R		
1-1/2"	,	1737 R	1743 R	1745 R	
2''		1738 R	2215 R	1748 R	
3-1/2"					M2

Casting Number	NAME AND DESCRIPTION	Order Part Number	Page No.	Pla
	B Wart B A l			-
4 4 10	R   Housing, Rear Axle R   Differential, Complete	AA 509 R AA 345 R	$\frac{20}{19}$	1
10	R   Differential, Complete	AA 559 R	19	
A 10 A 10	R   Differential Gear with Shaft	AA 331 R	19	1
10 12		AA 661 R	19	1
17	R Belt Pulley with Sleeve Gear and Bushing.	AA 231 R	$\begin{array}{c} 17 \\ 15 \end{array}$	1 1
19	R   Disk, Clutch Driving, with Rivet	AA 232 R	15	l î
22	<b>K</b>   Housing, R. H. Main Bearing with Cap	AA 239 R	3	-
23	R Housing, L. H. Main Bearing with Cap.	AA 242 R	3	
29 30		AA 246 R	3 5	
31	R Housing with Cup, L. H. Camshaft Bearing	AA 227 R	5	
40	R   Dust Shield, Pulley	AA 329 R	15	1
53	<b>R</b>   Upper Water Pipe and Fan Support	AA 253 R	12	1
54 54	R Fan Support and Upper Water Pipe	AA 253 R	12	
5 <del>4</del>		AA 435 K	$\begin{array}{c} 12 \\ 27 \end{array}$	1
61	R   Piston with Rings (Standard)	AA 840 R	3	ŀ
68	K   Cover with Oil Trough, Tappet Lever	AA 229 R	6	
72	R   Cover, Transmission.	AA 286 R	3	
79	K   Brake with Lining, Pulley	AA 235 R.	16	]
85 102		AA 244 K	$\frac{3}{4}$	
107	R   Connecting Rod Complete	AA 463 R	3	
454	R   Valve, Intake	AA1810 R	5	
489	$\mathbf{R} \mid \text{Pedestal with Stud and Stop Pin.}$	AA 381 R	26	2
508	Housing with Bushing, Brake	AA 352 R	23	2
541 546		AA 797 R	17 18	
556	R Cover, First Reduction Gear	AA1758 R AA1576 R	17	:
560	R Transmission and Crankcase.	AA 320 R	3	
570		AA 504 R	20	:
587	K   Cylinder Head with valve Guides	1 AA 464 K 1	5	
588 594		AAI8II K	$\begin{array}{c} 5 \\ 16 \end{array}$	
595		AA 371 R	17	
595	R   Shifter, Overdrive, with Shaft and Yoke	AA 757 R.	$\vec{16}$	ĺ
595	R   Shifter, Underdrive and Yoke.	AA1719 R	19	]
620 620	Housing, Power Lift (P. L. 100-P. L. 456)	AA 401 R	43	4
636		AA 488 K	43 43	4
673	R   Pump Body with Gears and Cover	I AA 498 R. I	43	1
732	R   Cylinder, with Upper Water Pipe and Fan Support Assembly	AA 436 R	4	. :
732	R   Cylinder with Studs	AA 437 R.	4	
733 824		AA 435 R	$\frac{12}{2}$	1
828	O 0 1 0 1	AA 508 R AA 509 R	$\frac{3}{20}$	1
830	<b>K</b>   Power Lift Housing with Oil Seal Bearing, P. L. 100-456 P. L. 457-	I AA 401 R. I	43	4
830	R Power Lift Housing with Oil Seal Bearing, P. L. 100-456 P. L. 457-	AA 488 R	$\overline{43}$	4
838	R Power Lift Housing with Oil Seal Bearing, P. L. 100-456 P. L. 457 Gear and Shaft, Overdrive, with Bearing Cover	AA 798 R	17	1
845 845		AA 525 R	12	1
900		AA 565 R AA 551 R	$\frac{12}{8}$	]
909	R   Cover, First Reduction Gear	AA1577 R	17	:
910	R   Gear Shifter, Low and Reverse	AA 553 R	16	:
911	R   Shifter, Overdrive, with Yoke	AA 793 R.	17	]
911 911		AA 758 R	$\begin{array}{c} 16 \\ 19 \end{array}$	
912	R Cover, Transmission Case with Gear Shift Interlock	AA1124 R AA 823 R	3	'
920	R   Case, Transmission, Main	AA 618 R	3	
921	R   Housing with Cups and Oil Seal, Rear Axle	AA 616 R	20	1
959 972	R   Pipe and Elbow Inlet. Carburetor	AA 579 R	40	4
972 984		AA 582 R AA 586 R	$\begin{array}{c} 23 \\ 23 \end{array}$	2
1006	R Exhaust Pipe with Flange.	AA 586 R AA 587 R	23 6	4
1015	R   Shifter, Second Speed, with Yoke	AA 588 R.	16	1
1044	R   Head, Oil Filter, with Cap and Gasket	AA 670 R	9	
1047	K   Pedestal with Bushing, Stop Pin and Bearing Cups	AA 632 R	26	2
1050 1051		AA 633 R	$\begin{array}{c} 24 \\ 26 \end{array}$	2
1066	R Muffler Complete	AA 634 R AA 685 R	26 6	4
	R Elbow with Studs, Muffler Inlet	TITE GOO IF	6	١

		N MODELD A, AN, AW, AN AND HO			
	Casting Tumber	NAME AND DESCRIPTION	Order Part Number	Page No.	Plate No.
A	1087 R	Holder, Scraper Blade, Rear Wheel	AA 700 B	22	19
Ā	1100 R	Housing, Front Axle, with Pivot Pin	AA 729 R	f 24	23
Ā	1109 R	Piston with Rings (.030 Oversize)	AA 737 R	3	1
A	1123 R	Cover, Transmission Case with Gear Shift Interlock	AA 741 R	$\begin{array}{c} 19 \\ 26 \end{array}$	$\begin{vmatrix} 1\\27 \end{vmatrix}$
Ā	1128 R	Pedestal with Stop Pin Case, Transmission, Main	AA 756 R	3	21
A A	1140 R 1141 R	Case, Transmission, Main.	AA 843 R	3	
Â	1146 R	Housing L. H. Main Bearing, with Can	AA 804 R	3	1
A	1155 R	Housing, Countershaft R. H. Bearing, with Cup	AA 806 R	18	14
Ą	1161 R	Brake Housing with Bushing and Oiler	AA1079 R AA 813 R	$\frac{23}{7}$	$\begin{array}{ c c c c c c c c c c c c c c c c c c c$
A A	1170 R 1198 R	Case, Governor, with Lever Shaft Bushing  Head with Stud, Radiator Filler Cap		$1\dot{2}$	10
Ā	1198 R	Radiator Cap. Complete	AA 795 R	$\overline{12}$	10
Ā	1220 R	Radiator Cap, Complete			
		(Substitute for A1220 R)	AA1684 K	$\begin{array}{c} 44 \\ 21 \end{array}$	45
Ą	1272 R 1272 R	Wheel, Solid Cast, Rear Wheel, Solid Cast, Rear, with Demountable Rim	AA1087 R AA 933 R	$\frac{21}{21}$	$\begin{vmatrix} 20 \\ 20 \end{vmatrix}$
A A	1272 R 1277 R	Cover with Bushing, Oil Filter Head	AA 861 R	- 9	6
Ā	1282 R	Rear Wheel with Studs and Nuts	AA1088 R	21	21
A	1289 R	Knee, Front Axle, Complete Housing, Rear Axle, with Bearing Cups and Oil Seals	AA 730 R	24	23
Ą	1308 R	Housing, Rear Axle, with Bearing Cups and Oil Seals	AA1075 R AA 976 R	$\begin{array}{c} 20 \\ 24 \end{array}$	17
A A	1318 R 1324 R	Housing, Brake, with Pedal Pivot and Bearing Cup	AA 976 R AA 1078 R	$\frac{24}{21}$	$\begin{vmatrix} 23 \\ 20 \end{vmatrix}$
A	1324 R 1367 R	Brake Shoe with Facing	AA1043 R	24	23
Ā	1370 R	Bracket, L. H. Brake Shaft, with Latch Plate	AA1046 R	24	23
A	1386 R	Muffler, Complete.	AA1050 R	6	3
A	1387 R 1404 R	Muffler, Complete Underdrive Gear and Shaft with Nut	AA1553 R	$\begin{array}{c c} 6 \\ 19 \end{array}$	33
A A	1404 R 1413 R	Housing, Countershaft R. H. Bearing, with Cup.	AA1122 R	10	15
Ā	1417 R	Shifter, Second Speed Gear with Yoke (Underdrive)	AA1123 R	10	15
A	$1425 \mathbf{R}$	Lever Power Lift Control	AA1105 R	43	44
A	1426 R	Cam Follower Assembly Power Lift	AA1104 R AA1103 R	43 43	44
A A	1430 R 1442 R	Housing Power Lift, with Pump Shaft Bushing, Oil Seal Bearing and			
		Pump Follower Gear Pin	AA1111 R	43	44
À	1553 R	Hub. Front Wheel	AA1399 R AA1407 R	$\begin{array}{c c} 25 \\ 25 \end{array}$	25 25
A	1555 R 1557 R	Hub Cap	AA1395 R	25	25
Ā	1579 R	Hub, Front Wheel. Overdrive Gear and Shaft with Nut.	AA1579 R	17	14
Ā	1815 R	Wheel Rear Cast Disk	AA1497 R	21	22
Ą	1864 R	Belt Pulley, with Sleeve, Gear and Bushing	AA1555 R	$\begin{array}{c c} 15 \\ 20 \end{array}$	$\begin{array}{c c} 12 \\ 16 \end{array}$
A A	1866 R 1893 R	Housing, with Cups and Oil Seal, Rear Axle Piston with Rings (.045" Oversize)	AA1572 R	3	1
Â	1909 R	Bearing Steering Shaft, Rear	AA1575 R	7	5
Ā	1933 R	Pedestal, with Stop Pin	AA1612 R	26	27
Ą	2016 R	Cover, First Reduction Gear	AA1576 R AA1718 R	17	14 15
A A	2017 R 2018 R	Shifter, High Speed Gear. Cover, Transmission Case.	AA1721 R	19	1
Ā	2010 R	Knuckle with Dust Excluder	AA1702 K	27	28
Ā	2031 R	Knuckle Hub with Spindle Top Tank, Radiator, with Filler Flange and Vent Tube	AA1708 R	27	28
Ą	2100 R	Top Tank, Radiator, with Filler Flange and Vent Tube	AA1822 R AA1770 R	13	11
A A	2113 R 2115 R	Pipe, Upper Water Bracket with Air Stack, Air Cleaner	AA1779 R	40	42
A		Pedestal, with Stop Pin and Bearing Cup (A only)	AA1798 R	26	27
Ā		Housing with Cup, Steering Worm Bearing.	AA1828 R	27	27
A		Muffler with Bracket	AA1778 R	$\begin{vmatrix} 6 \\ 27 \end{vmatrix}$	$\begin{vmatrix} 3\\27 \end{vmatrix}$
A A		Pedestal, with Stop Pin and Bearing Cup (AN only)	AA1830 R	27	27
Ā		Body and Pipe. Breather	AA2006 R	46	46
A	2234 R	Cover Breather Flywheel, with Bolts and Starter Gear	AA2007 R	46	46
Ą		Flywheel, with Bolts and Starter Gear	AA2367 R AA2371 R	46	47
A A		Flywheel, with Bolts and Starter Gear	AA2245 R	3	1
Ā		Case, Transmission, Main. Housing with Cup, Countershaft R. H. Bearing.	AA2264 R	18	14
A	2323 R	Gear and Shaft, Overdrive, with Nut	AAZZ65 K	17	14
A		Cylinder, with Studs Cylinder Head, with Valve Guides and Studs	AA2286 R AA2329 R	5	$\begin{vmatrix} 2\\2 \end{vmatrix}$
A A		Valve, Intake	AA2332 R	5	2
A		Valve Exhaust	AA2333 R	5	2
Ā		Pietone with Rings (Standard)	AA2347 R	4	1
Ą		Connecting Rod, Complete Crankshaft with Main Bearings, Connecting Rods and Shims	AA2210 R	4	$\begin{vmatrix} 1\\1 \end{vmatrix}$
A	2360 R	Crankshaft with Main Bearings, Connecting Rods and Snims	AA4Z14 R	4	1
			1		

### TRANSMISSION CASE



# ENGINE, PISTONS, CONNECTING RODS, CRANKSHAFT

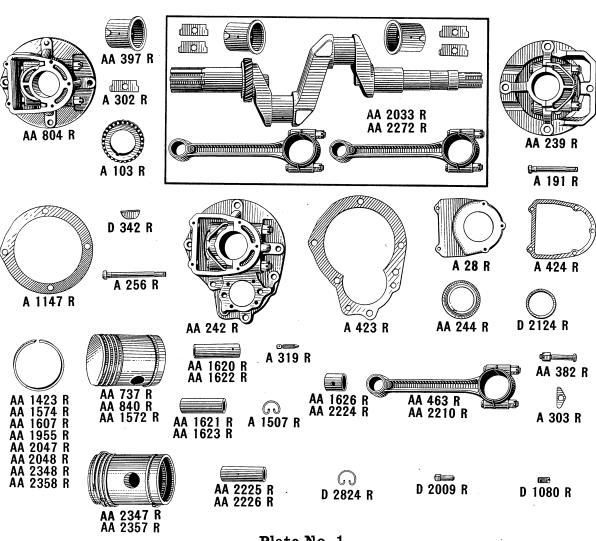


Plate No. 1

## CYLINDER HEAD, MANIFOLD, VALVES

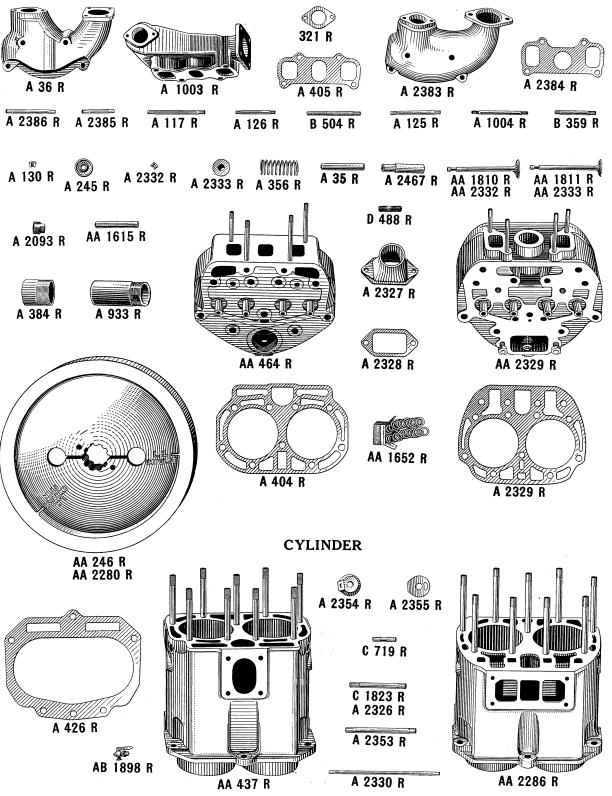


Plate No. 2




Plate No. 3

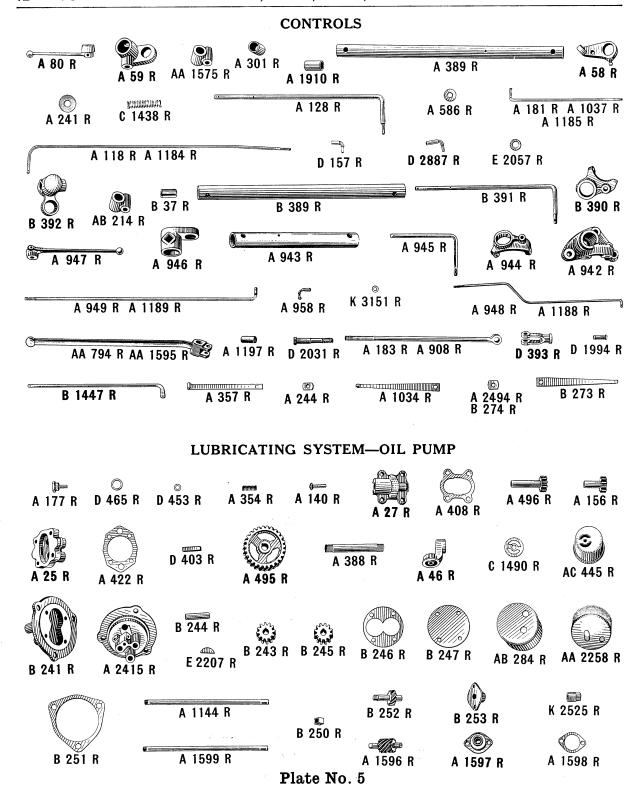
## **EXHAUST PIPE** AA 2213 R AA 299 R AA 1777 R AA 587 R **GOVERNOR** € C 902 R M AA 255 R B 276 R C 998 R AC 667 R A 369 R D 342 R A 584 R A 43 R A 74 R B 281 R JD 7657 R A 1172 R B 280 R AA 814 R AA 1695 R JD 7655 R JD 7656 R A 2303 R A 41 R A 428 R A 1171 R B 432 R A 136 R A 1036 R A 1035 R A 235 R A 42 R B 271 R A 1241 R A 1175 R A 2482 R A 2495 R 1450 R A 429 R CRANKCASE VENTILATOR A 535 R C 1705 R 1 904 R A 1187 R AA 2262 R A 2166 R AA 813 R A 534 R CRANKCASE BREATHER D 2765 R D 2119 R A 1183 R D 1950 R K 3151 R

Plate No. 4

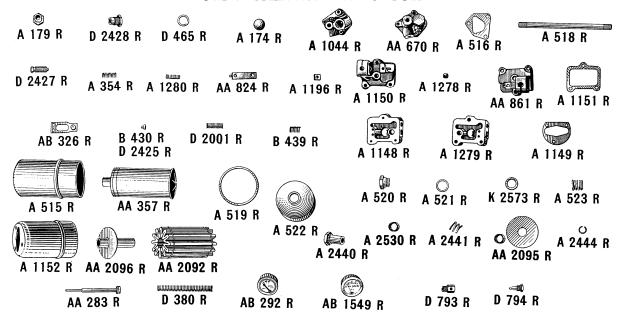
AA 359 R

AA 551 R

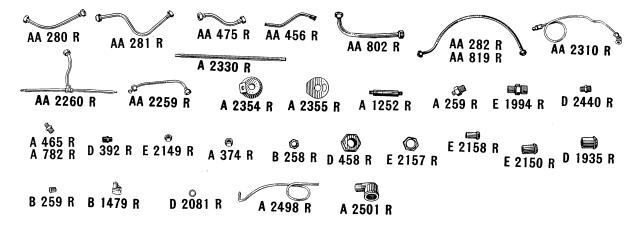
AA 360 R D 1951 R D 1957 R D 1952 R D 2120 R



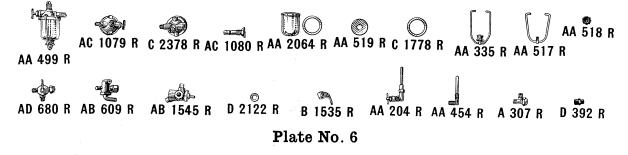
### OIL FILTER AND INDICATOR



## OIL PIPES AND FITTINGS



#### **FUEL SYSTEM**



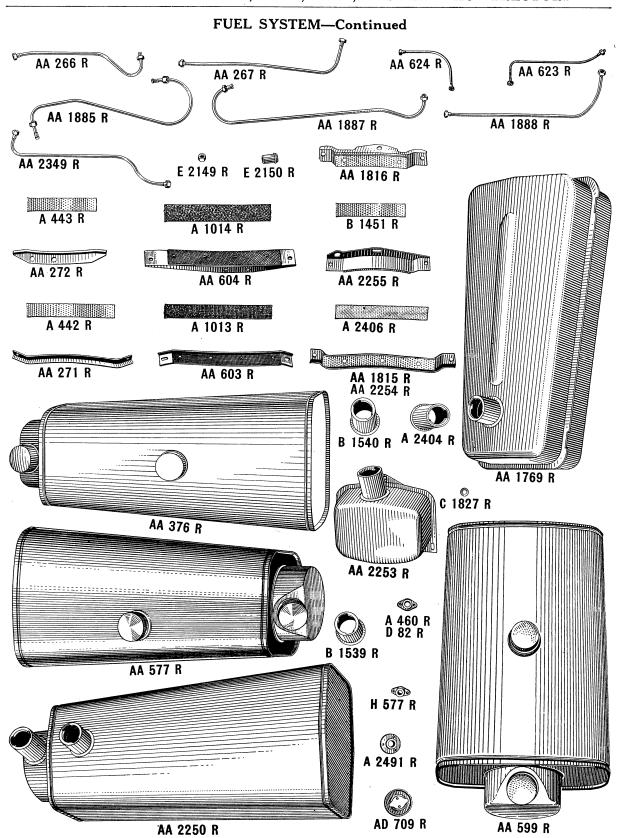


Plate No. 7

## **HOOD AND GRILLES**

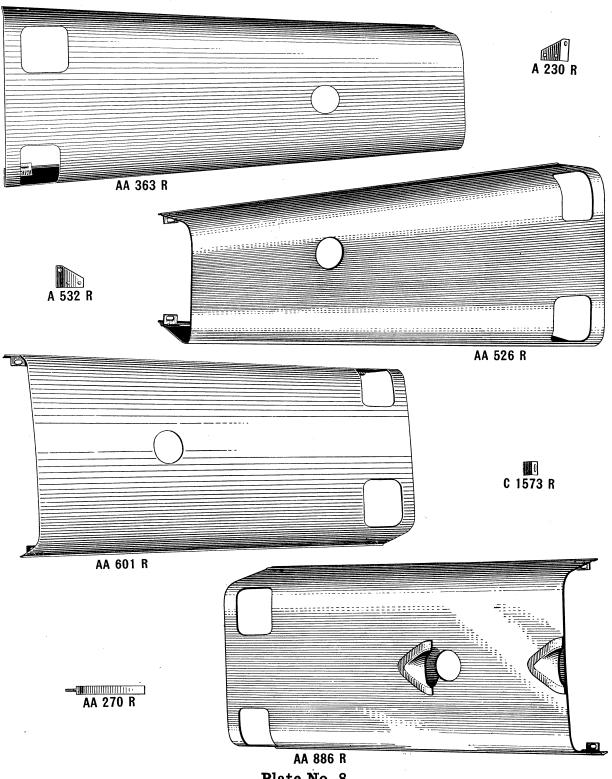
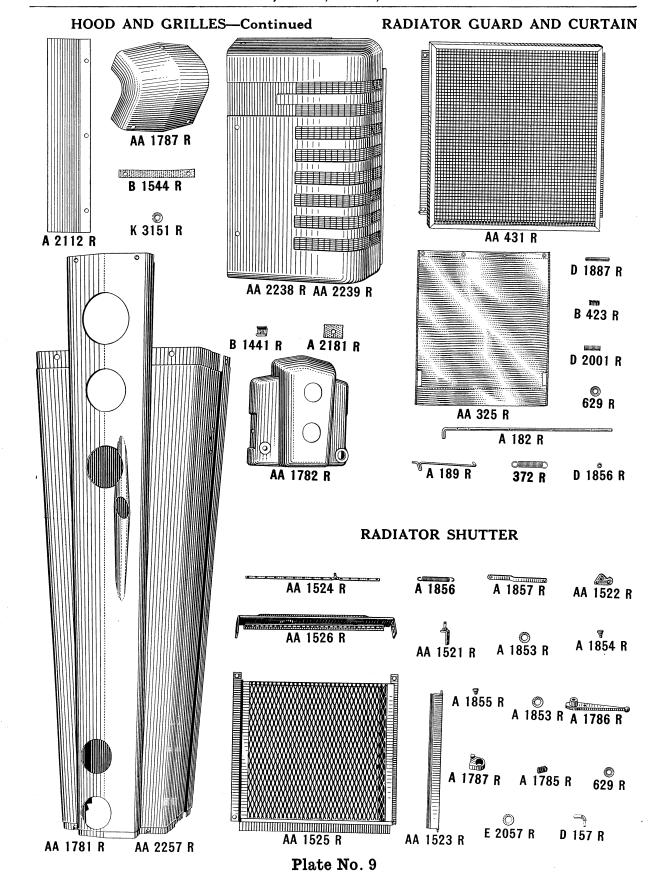


Plate No. 8



## RADIATOR SHUTTER—Continued

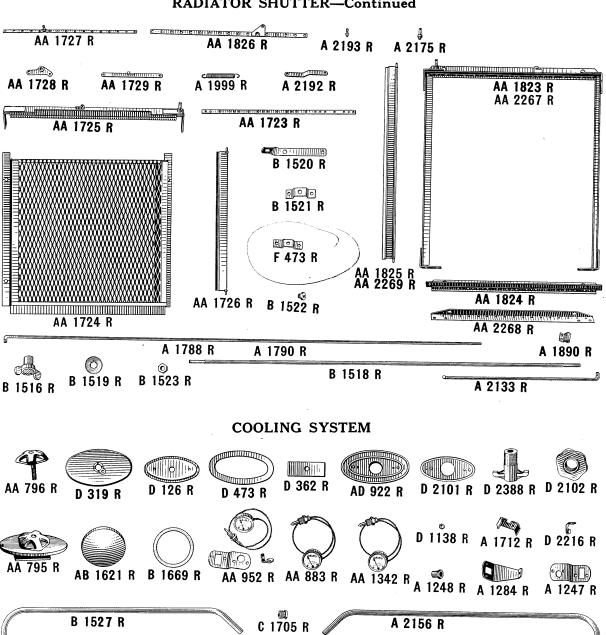


Plate No. 10

A 2372 R

A 2272 R

A 2199 R A 2378 R

B 60 R

B 1526 R

AA 1919 R


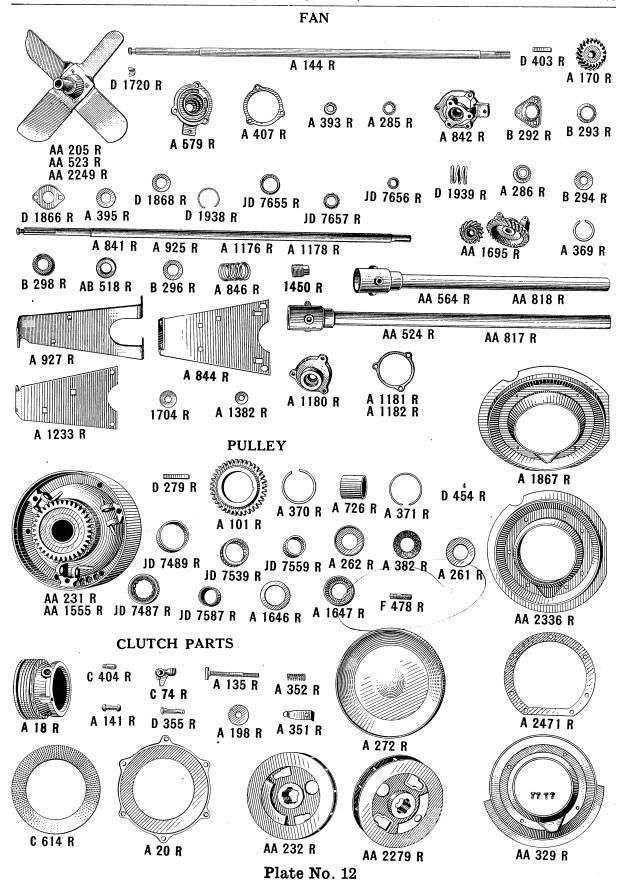
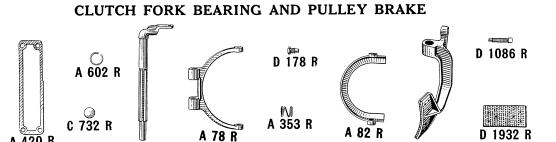


Plate No. 11

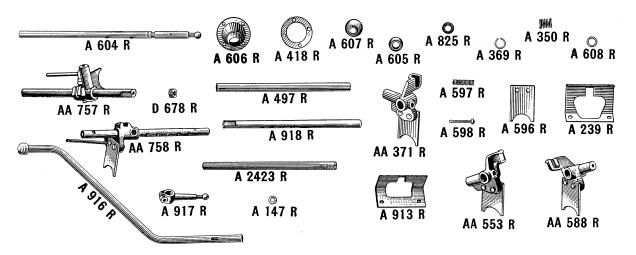




AA 235 R

## **GEAR SHIFT**

A 603 R



## SLIDING GEAR SHAFT



## OVERDRIVE GEAR SHIFT

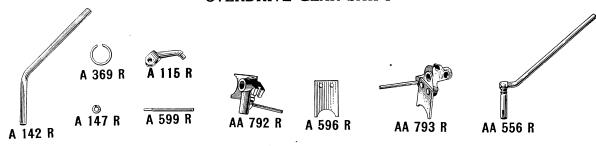
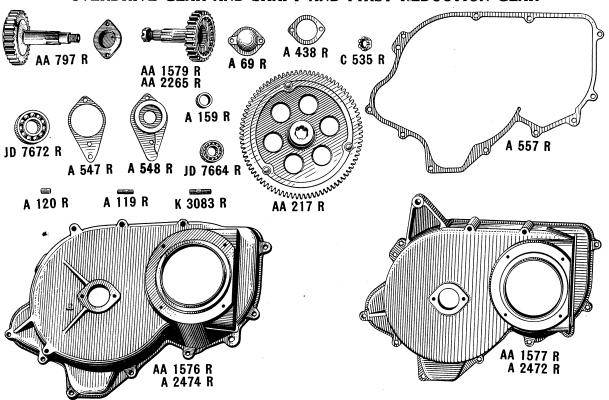


Plate No. 13

## OVERDRIVE GEAR AND SHAFT AND FIRST REDUCTION GEAR



## COUNTERSHAFT IDLER GEAR AND COUNTERSHAFT

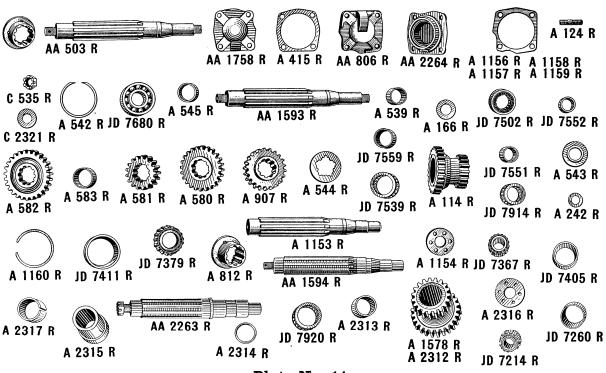



Plate No. 14

## REPAIRS FOR HIGH SPEED GEAR ASSEMBLIES



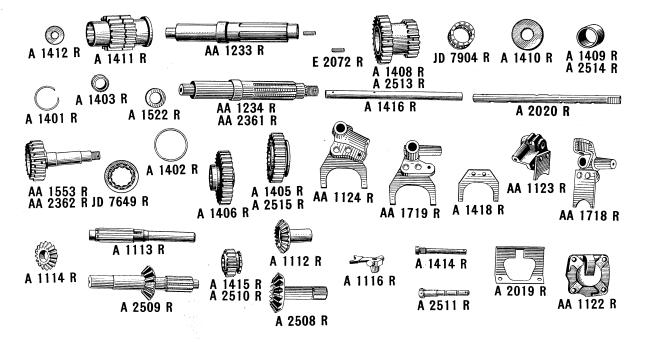




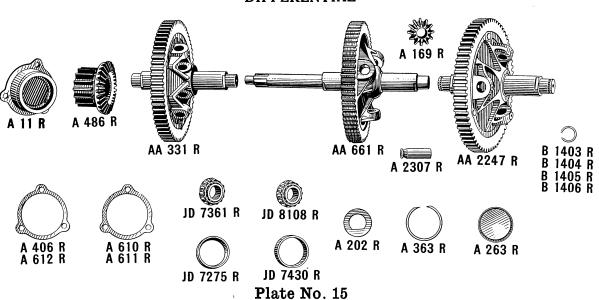




## REPAIRS FOR AA1717 R, AA1120 R AND AA2360 R SLOW SPEED GEAR ASSEMBLIES



## **DIFFERENTIAL**



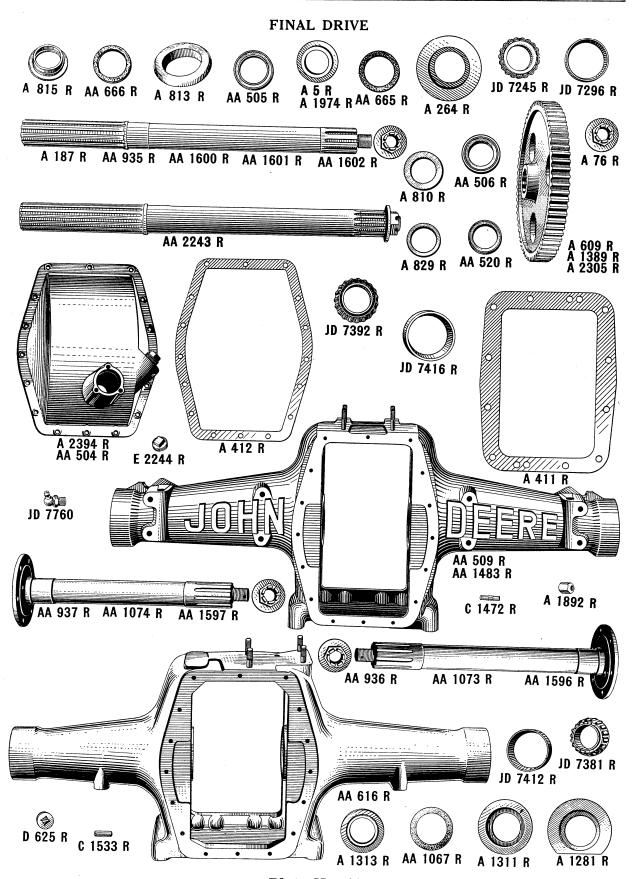
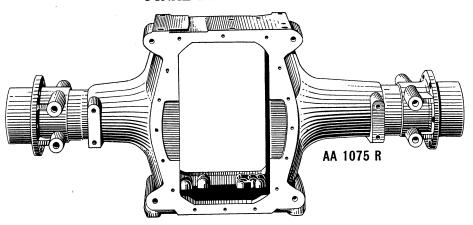


Plate No. 16

## FINAL DRIVE—Continued



REARIWHEELS AND REARIWHEEL EQUIPMENT

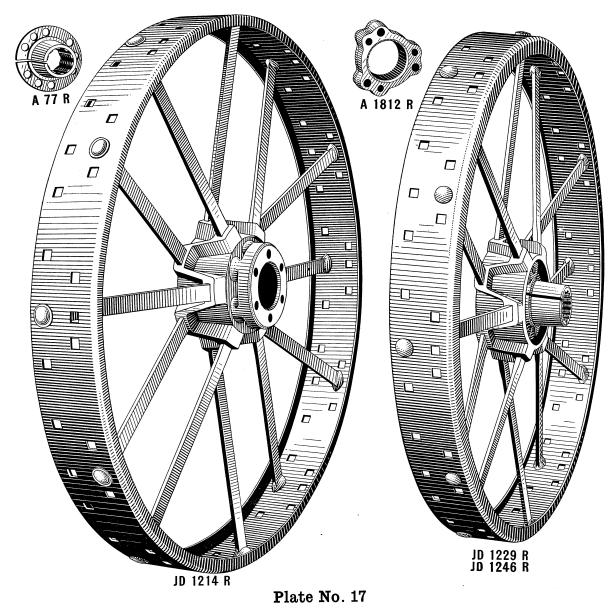
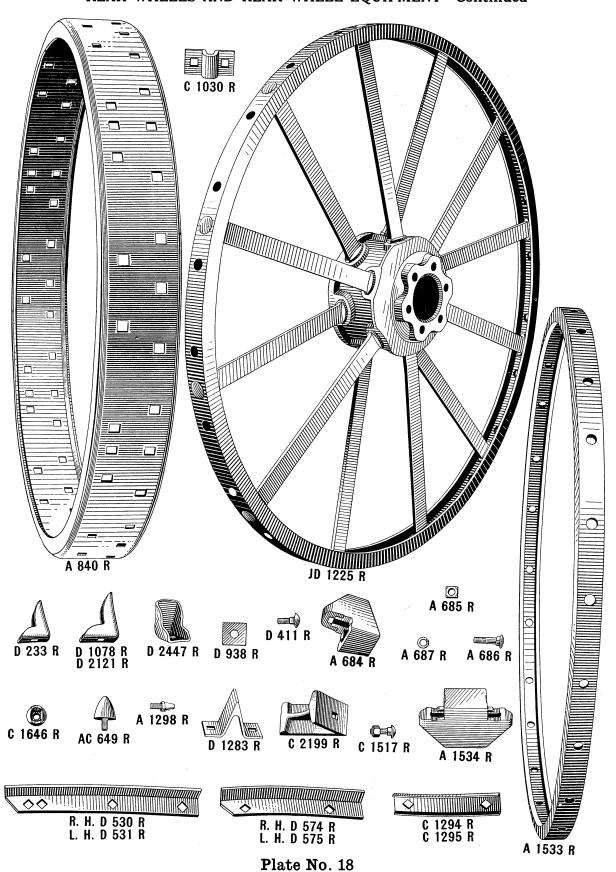


Plate No. 17

## REAR WHEELS AND REAR WHEEL EQUIPMENT—Continued



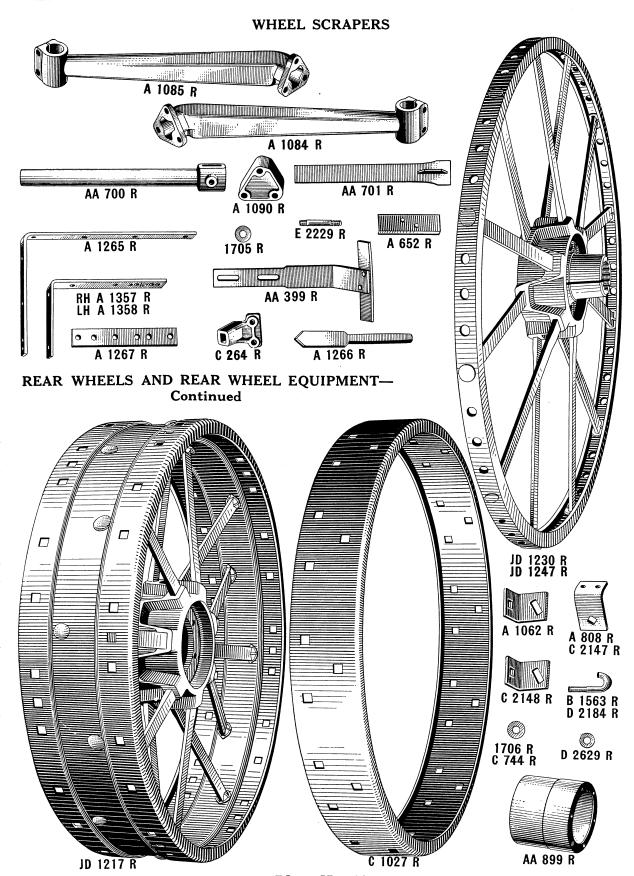
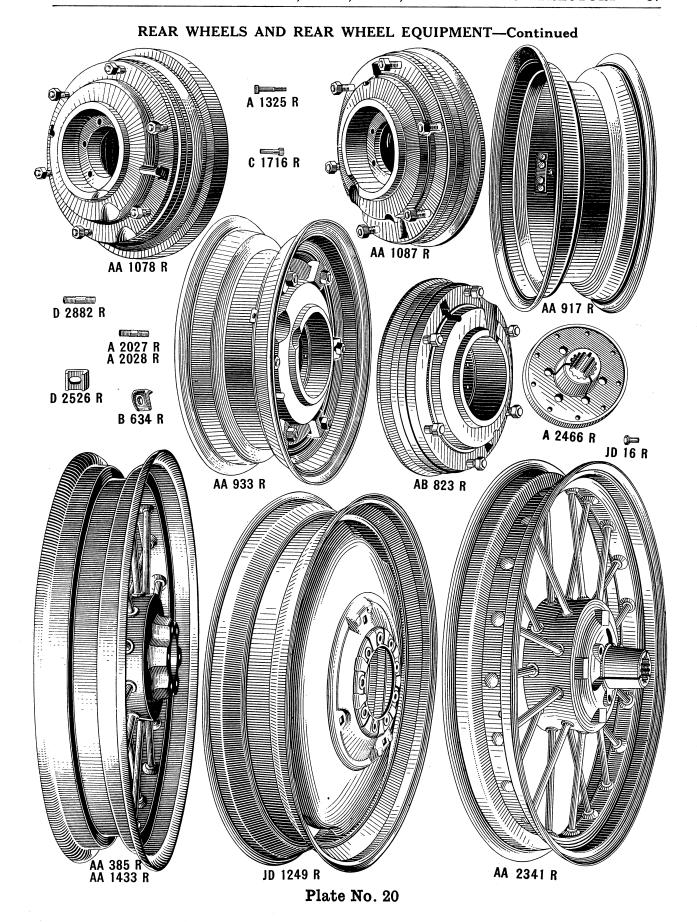


Plate No. 19






Plate No. 21

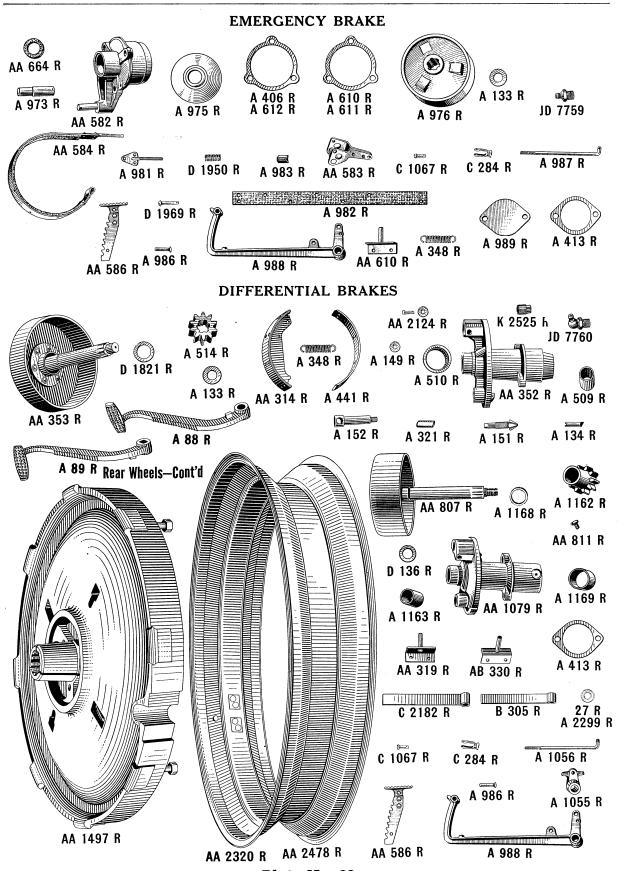
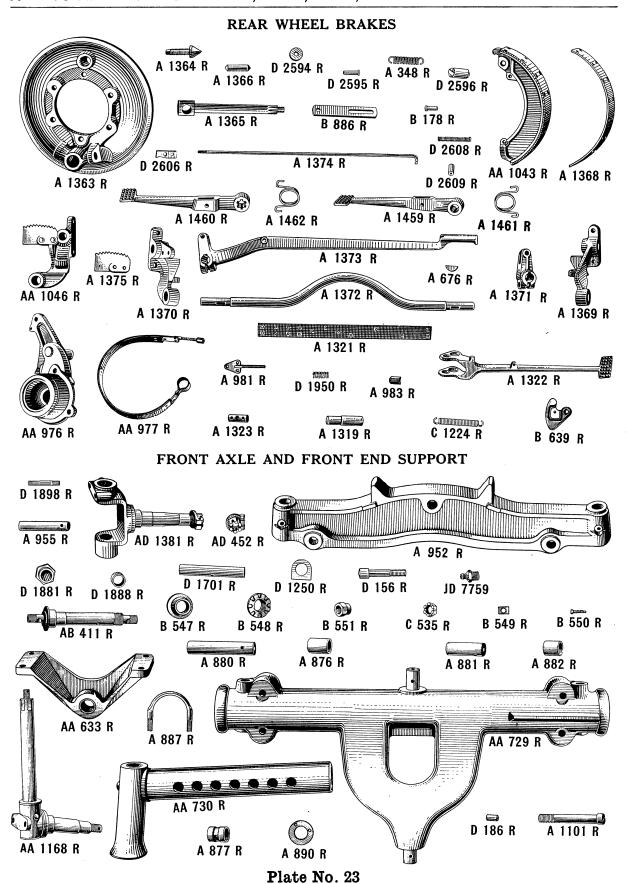
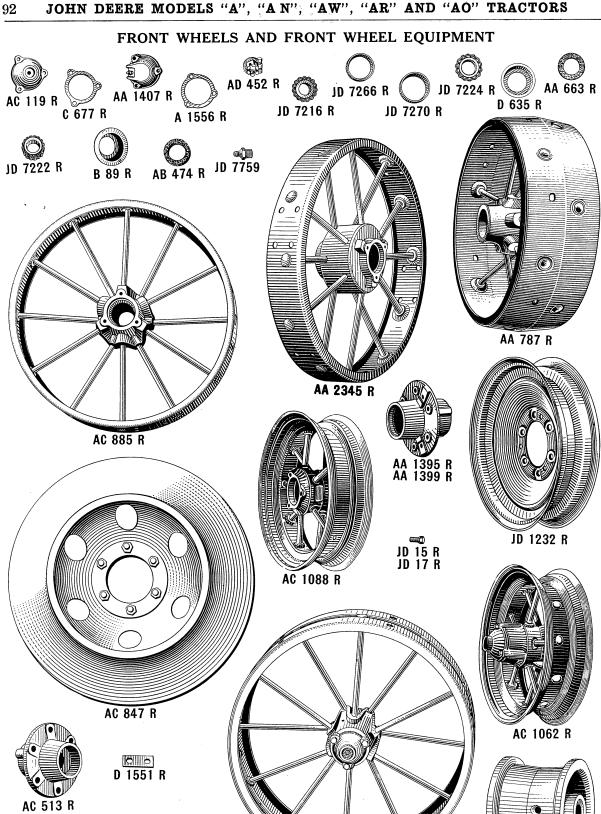


Plate No. 22



## FRONT AXLE AND FRONT END SUPPORT—Continued D 486 R D 843 R AA 569 R D 1969 R B 817 R AA 296 R AA 631 R AA 1809 R AA 2222 R A 950 R A 1297 R Plate No. 24



AD 900 R Plate No. 25

AA 847 R

② 27 R

D 827 R

# FRONT WHEELS AND FRONT WHEEL EQUIPMENT—Continued A 1132 R D 1050 R C 1732 R D 583 R A 215 R 0 D 584 R A 777 R D 582 R C 2309 R C 2308 R D 1524 R

Plate No. 26




Plate No. 27

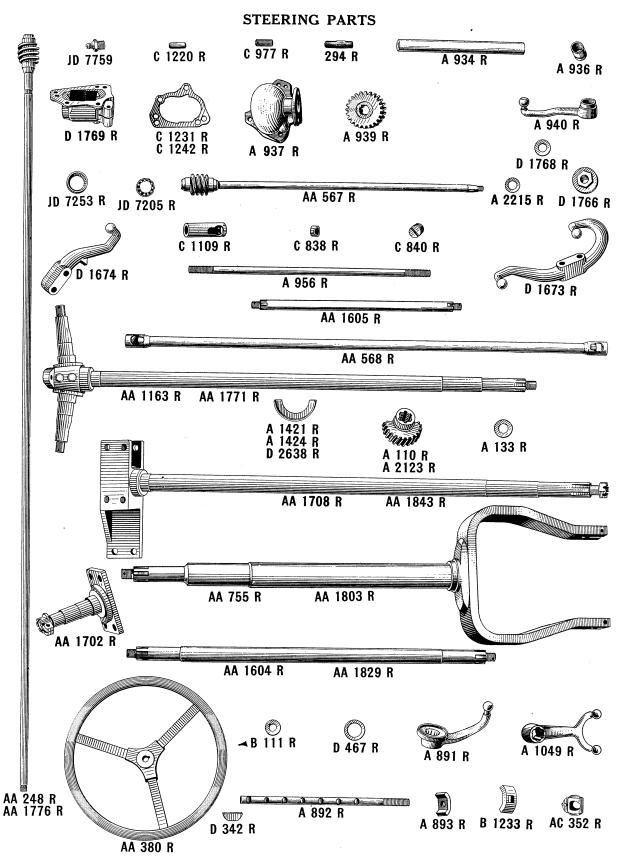


Plate No. 28

## **DRAWBAR**

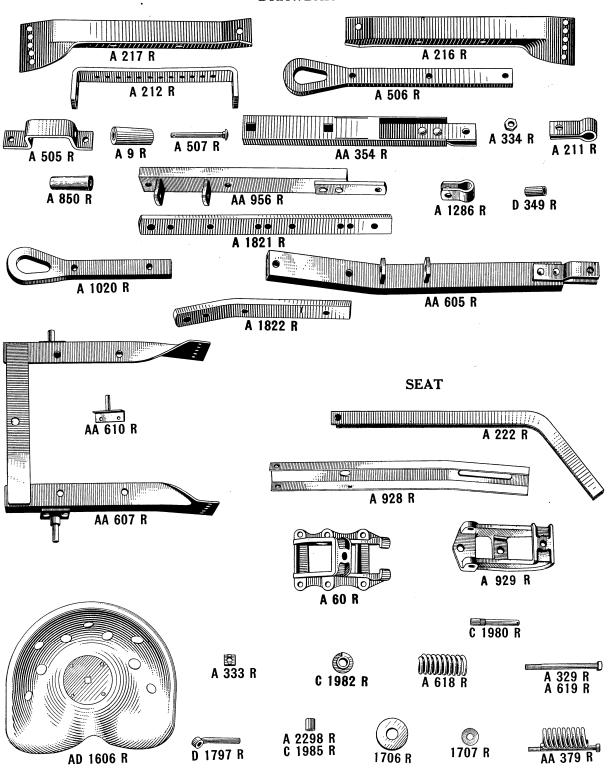


Plate No. 29

## **PLATFORM**

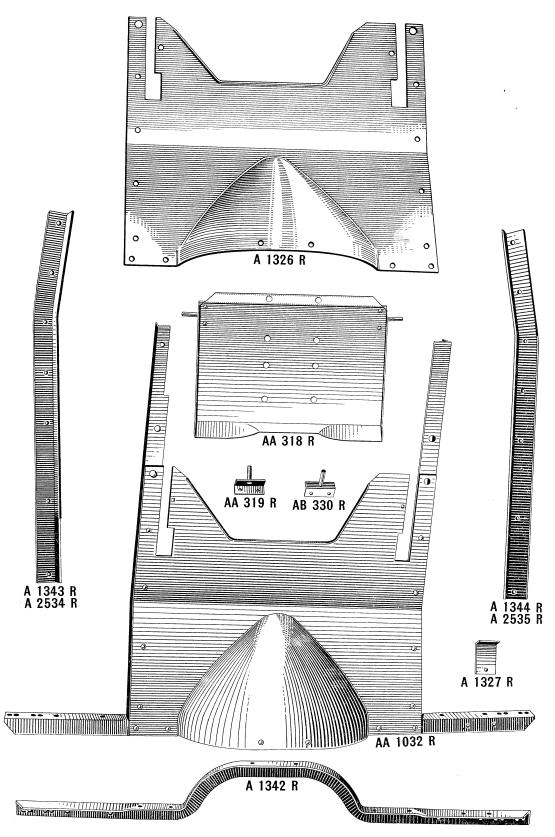


Plate No. 30

## PLATFORM—Continued

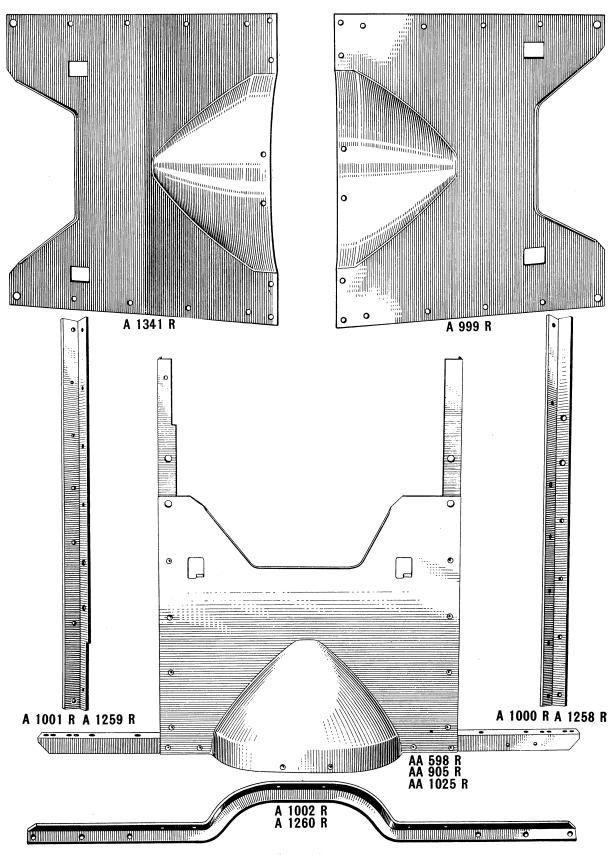
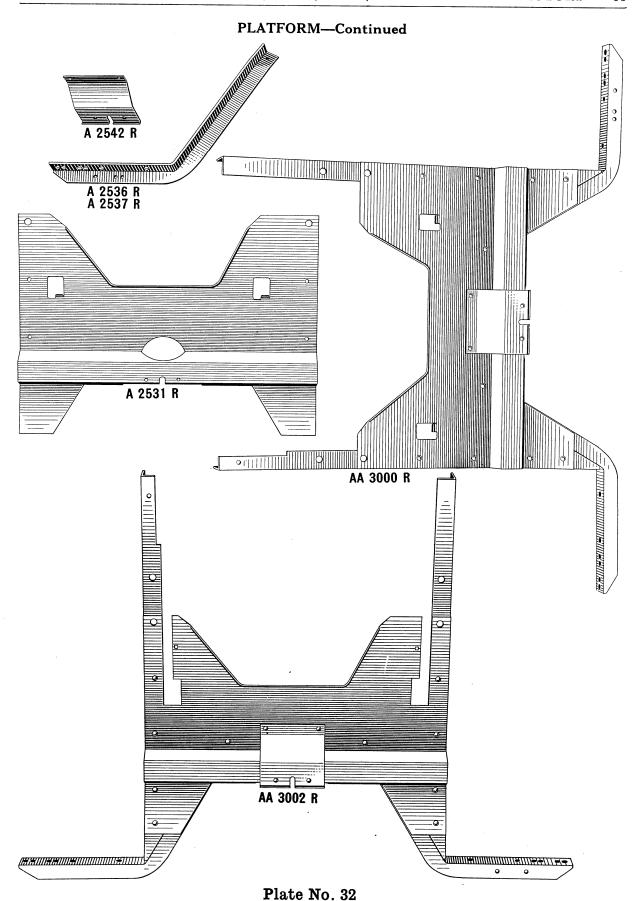


Plate No. 31



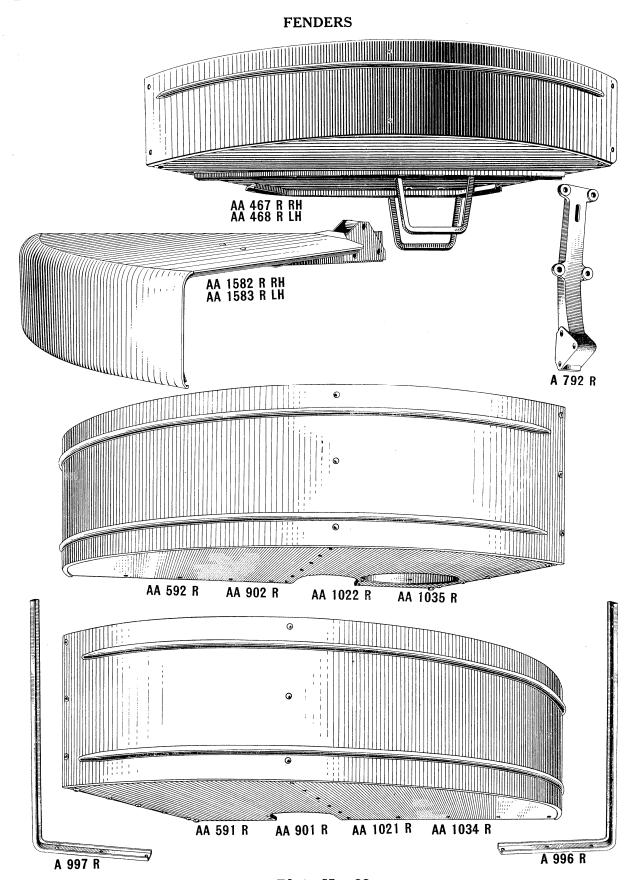
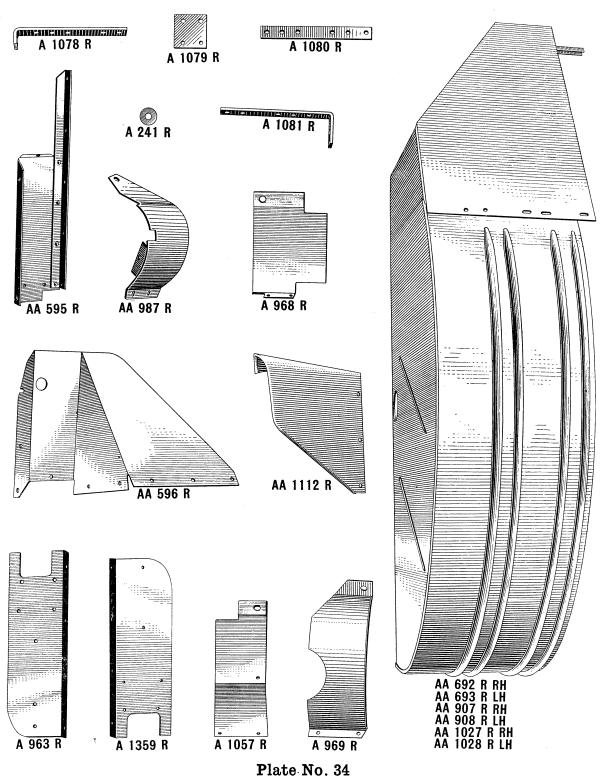


Plate No. 33

## FENDERS—Continued



## MAGNETOS, SPARK PLUGS, AND CABLES

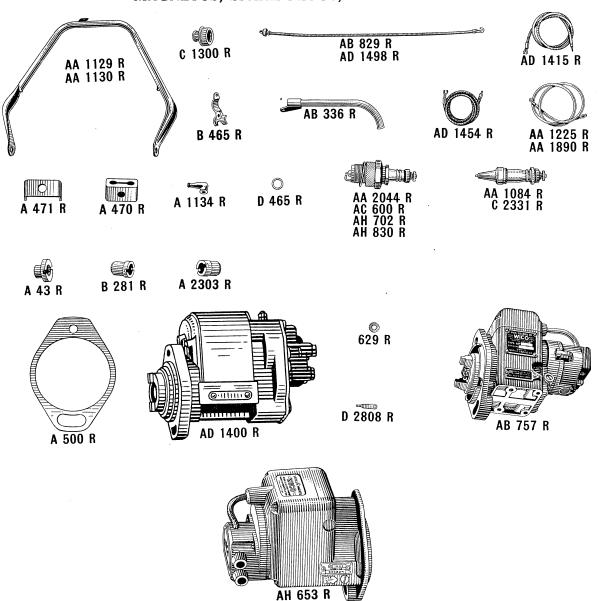


Plate No. 35

## AA201 R AND AB706 R FAIRBANKS-MORSE MAGNETO PARTS

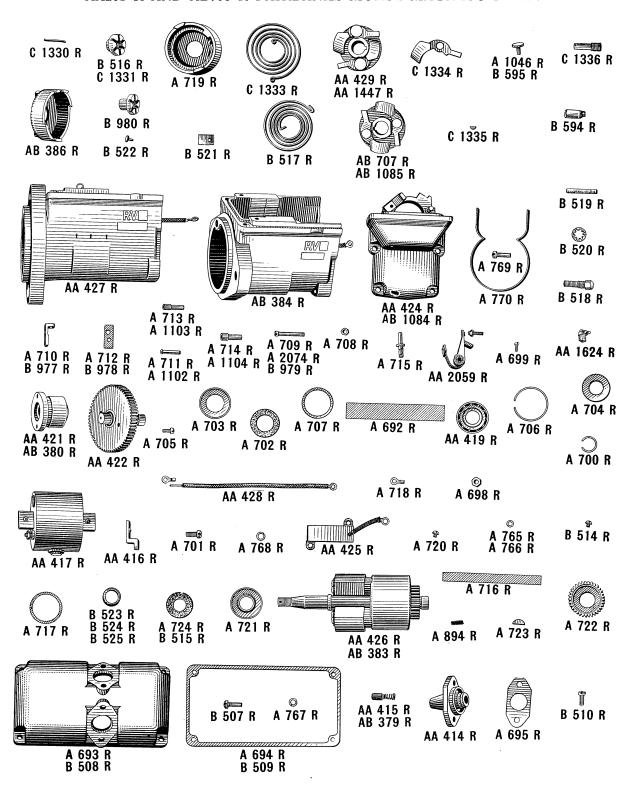
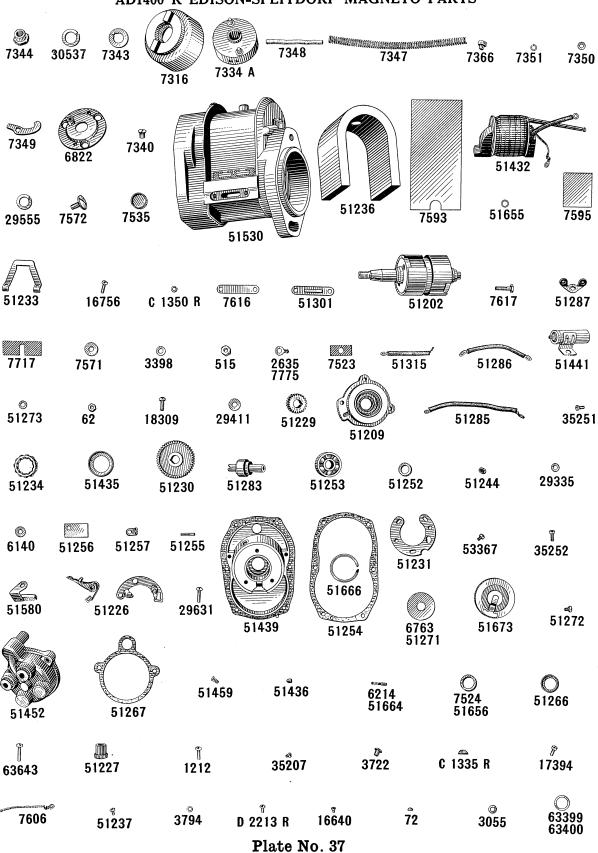


Plate No. 36





## AB757 R WICO MAGNETO PARTS

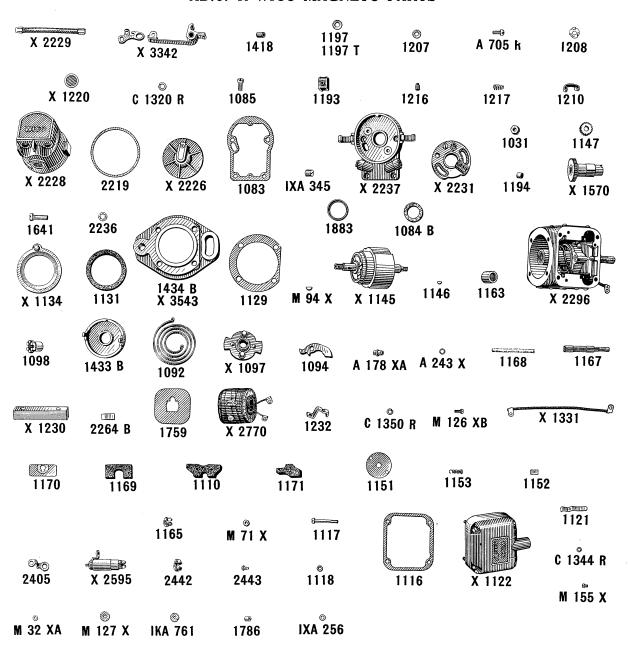


Plate No. 38

## AH653 R WICO MAGNETO PARTS




Plate No. 39

## AA200 R AND AA580 R SCHEBLER CARBURETORS

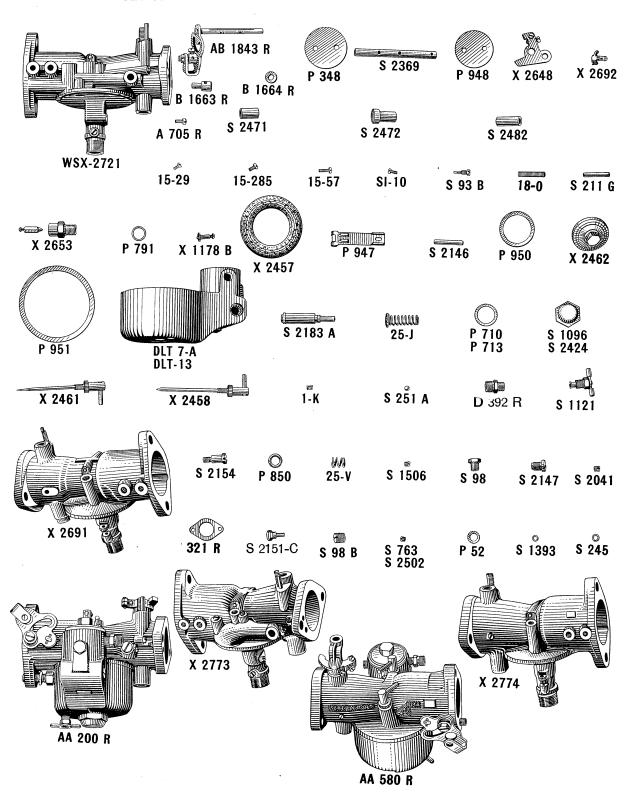


Plate No. 40

## AA2499 R SCHEBLER CARBURETOR PARTS

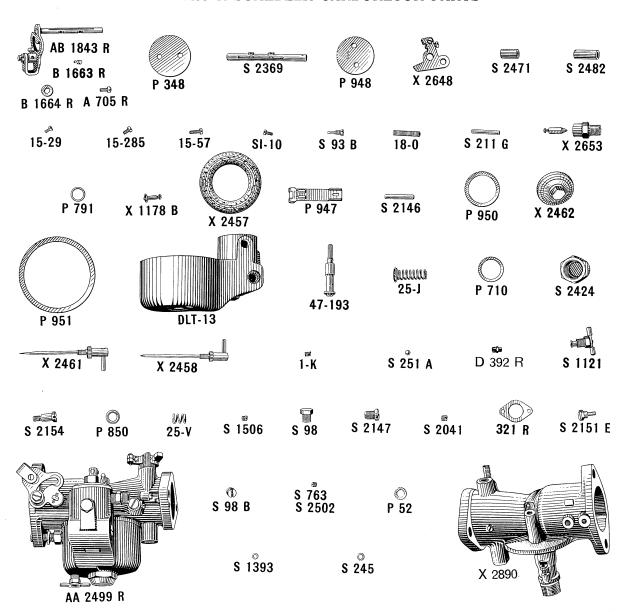


Plate No. 41

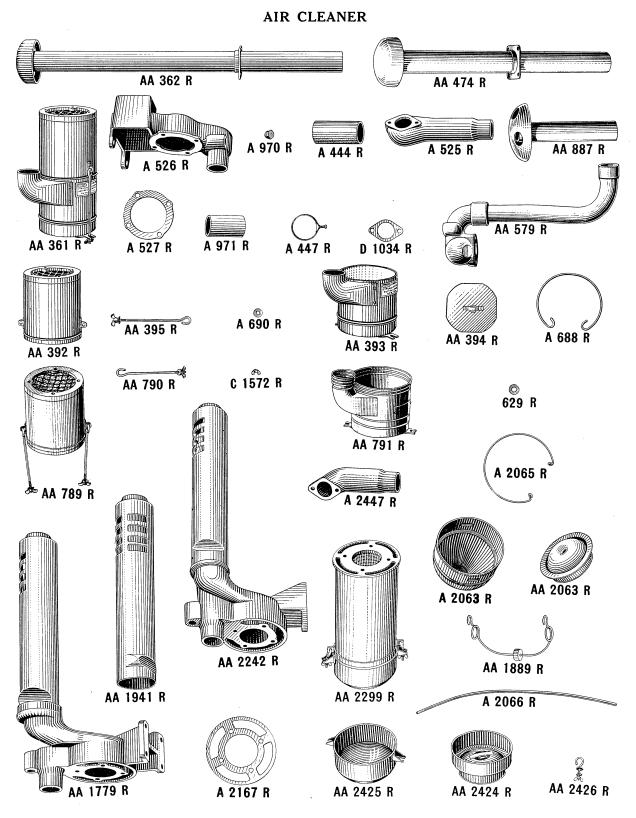
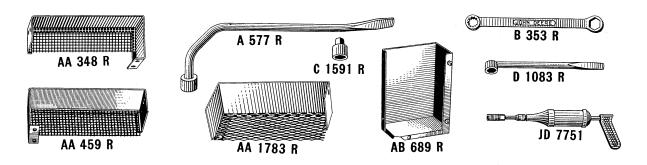


Plate No. 42

## TOOL BOX AND TOOLS



#### POWER SHAFT PARTS

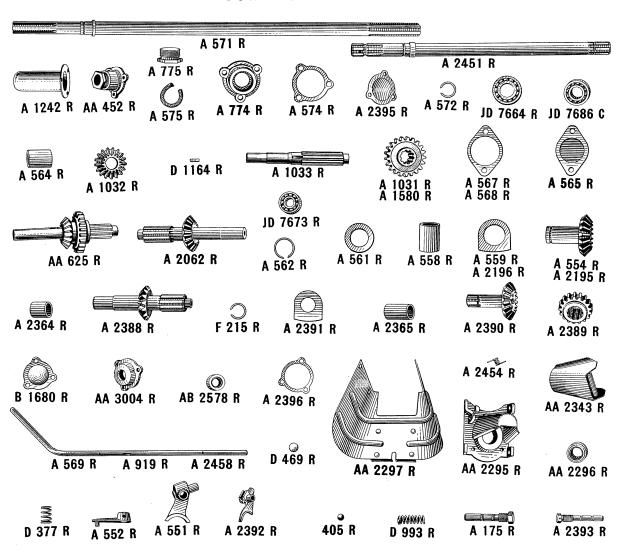


Plate No. 43




Plate No. 44




Plate No. 45

A 1222 R

A 1223 R

1707 R

F 481 R

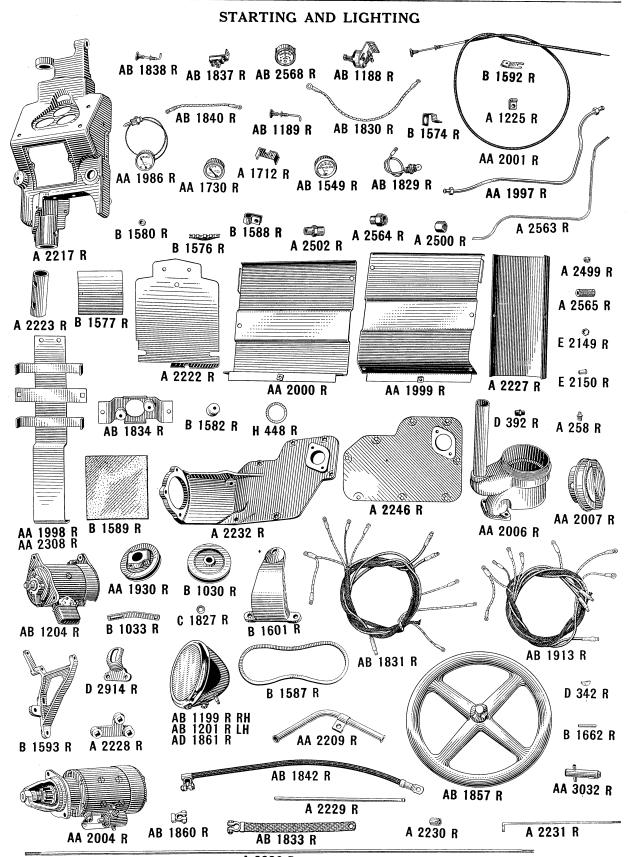
K 3151 R

ammmn

A 1233 R

C 1570 R

A 1232 R A 1234 R



A 2236 R

Plate No. 46

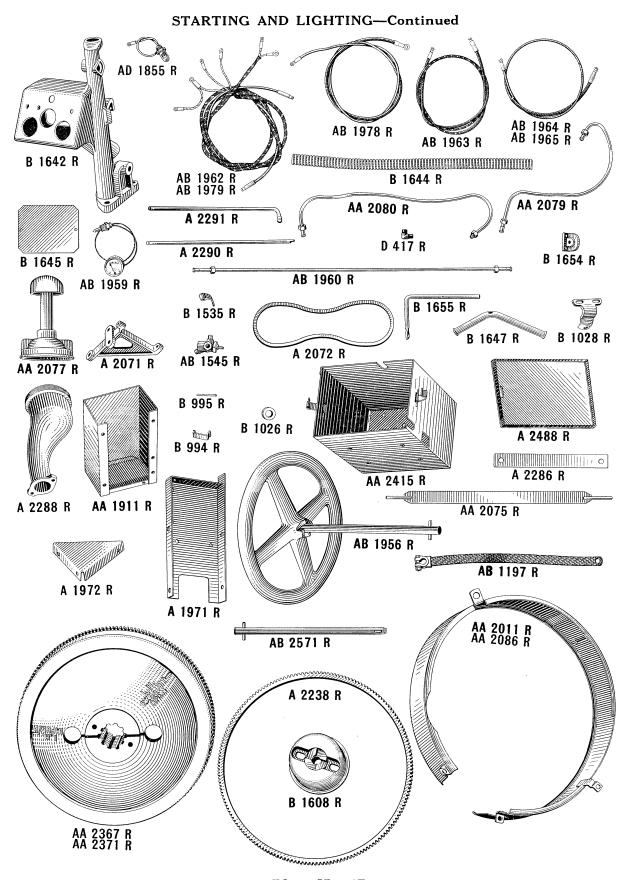


Plate No. 47

Part No.	Page No.	Part No.	Page No.	Part · No.	Page No.	Part No.	Page No.	Part No.	Pa No
7 R	23	1674 R	49	A18 R	15	A142 R	16	A318 R	5:
	25	1676 R	49	A19 R	65	A144 R	14	A319 R	
94 R	3 26		50 51	A20 R	15	A147 R	16 42	A320 R	5 2
21 R	26 5	1677 R	50	A21 R	16			A324 R	5
2 R	38 13	1682 R	52 49	A22 R	65 65	A149 R A151 R	23 23	A326 R	5 5
5 R	40	1002 K	50	A25 R	8 8	A152 R	23 23		3
DO D	6	1602 D	51	1		A156 R	8	A327 R	5
29 R	13	1683 R	49 50	A27 R	8 3	A159 R	17	A329 R	5 2
	29		51	A29 R	65	A166 R	17		5
50 R	40 6		52	A30 R	65 65	A169 R	19 14	A330 R	5 2
	14	1684 R	49	1	65	A172 R	6		
ro D	42		50	A35 R	5	1		A334 R	2
52 R	3 12	1685 R	51 52	A36 R	5 65	A173 R	6 9	A335 R	6
	42	1704 R	14	A41 R	6	A175 R	40	A337 R	6
02 R 03 R	60 44	1705 R	22 21	A42 R	6	A176 R	6	A343 R	6
	59		28	A43 R	6		8		٠
	60 61	1707 P		1	29	A178 R	5	A348 R	2
	ΩŢ	1707 R	28 44	A45 R	6 8	A179 R	9 7	A350 R	2 1
04 R	59	1721 R	64	A51 R	12	A182 R	13	A351 R	1
05 R	60 59	1722 R 1723 R	64 64	A52 R	12	A183 R	7 6	A352 R A353 R	1 1
	60	1724 R	64	∥ A53 R	65				
06 R	61 59	1725 R		A54 R	65	A187 R	19	A354 R	
OU IX	60	1726 R	64 64	A55 R	12 26	A189 R	13 3		4
07 B	61	1728 R	64			A192 R	12	A355 R	
07 R	60 59	1729 R	35	A57 R	65 7	A198 R	15	A356 R	
	60	1	64	∥ A59 R	26	A202 R	19	A360 R	2
	61	1730 R	3 <b>5</b>	∥ A60 R	28	A211 R	28	1	
13 R	59	1731 R	64 64	A61 R	65 65	A212 R	28 25	A363 R	1 1
	60	1732 R	64			A216 R	28	A369 R	
14 R	61 59	1733 R	64 64	A69 R	17 65	A217 R	28		1 1
15 R	60	1737 R	64	A73 R	6	A222 R	28	A370 R	1
16 R	61 59	1738 R		A74 R	6	A230 R	12	A371 R	1
	60	1741 R	64 64		14	A234 R	6 6	A374 R	1
18 R	62	1742 R	64	A76 R	19			A377 R	2
80 R	62	1743 R 1745 R	64 64	A77 R A78 R	20 16	A239 R	16 7	A378 R	1 1
11 R	55	l I		A79 R	65		29	A384 R	
	56 57	1748 R	64 52	A80 R	7	A242 R	18		1
13 R	56	1791 R	52 52	A82 R	16	A244 R	7	A386 R	
14 R	55	1881 R	64	A85 R	65	A245 R	5	A388 R	
15 R	56 55	1882 R	64	A88 R	23 23	A253 R	5 3	A389 R	2 1
		1892 R	57	A94 R	16	A257 R	26	A393 R	i
16 R 19 R	56 56	1893 R 1896 R	57 57			A258 R	46	A394 R	2
20 R	56	1906 R	57 57	A101 R	15 65	A259 R	10	A395 R	1
21 R	55 56	1927 R	57	A103 R	3	A260 R	6	A396 R	2
22 R	55	1930 R	57	A104 R A105 R	5 6	A261 R	15 15	A399 R	
,	56	1932 R	57			A263 R	19		4
	57	1935 R 1938 R	57 57	A107 R	65	A264 R	19	\$404 P	
23 R	56	1939 R	57 57	A110 R	26 16	A272 R	15	A404 R	
25 R	56 55			A114 R	17	A275 R	26	A406 R	1
1	55 56	1946 R	57 57	A115 R	16	A283 R	26 3	A407 R	2: 1-
36 R	56	2215 R	64	A117 R	5			A408 R	-
37 R	55	2235 R 2326 R	55 59	A118 R	7 5	A285 R	14 14	A411 R	1
38 R	56			A119 K	12	A288 R	26	A412 R	1
39 R	56 55	2334 R	58	A120 B	17	A289 R	26	A413 R	2
66 R	49	2338 R	63 44	A120 R	17 18	A301 R	26	A415 R	2 1
	52	2392 R	58	A125 R	5	A302 R	3	A418 R	î
67 R	49 52	2394 R	59 58	A126 R	5	A303 R	3 11	A420 R	1
			30	A128 R	7	A309 R	49	A422 R	
68 R	50 51	2568 R	58	A129 R	6	A310 R	49	A423 R	:
69 R	49			A130 R	5 6	A311 R	49 50	A424 R	
	50	A		4			51		
	51 52	. 73.		A133 R	22	A 212 D		A426 R	
70 R	49	A4 R	65		23 26	A312 R	50 49	A429 R	
	50	A5 R	19	A134 R	23		50	A432 R	13
	51 52	A9 R	28 65	A135 R	15 6	A314 R	51 63	A433 R	1:
71 R	49	A11 R	19	A136 R	6	A317 R	55	A434 R	12
	50				i			A435 R	20
	51 52	A12 R	65 65	A140 R	8 42			A437 R	1
72 R	52			A141 R	15		- 1	A439 R	- 1

Part No.	Page No.	Part No.	Page No.	Part No.	Page No.	Part No.	Page No.	Part No.	Pa No
441 R	23	A570 R	65	A662 R	42	A724 R	31	A910 R	6
442 R	11	A571 R	41	A663 R	42	A726 R	15 42	A911 R	6
443 R 444 R	11 40	A572 R	41	A664 R	42	A732 R	65	A913 R	6
445 R	12	A574 R	41	A665 R	42	A733 R	65	A916 R	î
		A575 R	41	A667 R	42			1	_
146 R	12	A577 R	40 14	A668 R	42 42	A734 R	57 31	A917 R	1
147 R 148 R	40 12	A579 R	14	A669 R	44	A766 R	31	A918 R	1 4
54 R	65	A580 R	18	A670 R	42		32	A920 R	6
160 R	11	A581 R	18	A671 R	42	A767 R	31	A921 R	6
D		A582 R	18 18	A672 R	42 65		32 44	A925 R	1
164 R 165 R	6 10	A583 R	7	A674 R	42	A768 R	31	A927 R	i
170 R	29	71004 10	•	1101 # 101	•	11100 111111111	32	A928 R	2
171 R	29	A585 A	55	A675 R	50	1.700 D	0.4	A929 R	2
173 R	49	A586 R	7 65	A676 R	51 23	A769 R	31 32	A931 R	1
186 R	19	A588 R	65	AUTO IX	42	A770 R	31	A932 R	1
187 R	49	A594 R	65	A679 R	42		32	A933 R	
	51		c.	A680 R	42	A772 R	6	1024 B	1
188 R	63 65	A595 R	65 16	A684 R	21	A774 R	41 41	A934 R A936 R	2
189 R 190 R	26	A597 R	16	A685 R	21		7.	A937 R	2
100 11, 11111111		A598 R	16	A686 R	21	A776 R	26	l l	
191 R	26	A599 R	16	A CO7 D	55	A777 R	25	A939 R	2
192 R	27 53	A600 R	16	A687 R	21 40	A782 R	10 29	A940 R	2
195 R	8	A601 R	6	A690 R	40	A800 R	42	A943 R	2
196 R	8	A602 R	6	t				A944 R	-
197 R	16	1 CO2 D	16 16	A692 R	31	A805 R	42	H	
199 R	7	A603 R	16 16	A693 R	32 31	A808 R	21 19	A945 R	2
600 R	29	1		A694 R	31	A812 R	17	A947 R	'
505 R	28	A605 R	16	A695 R	31	A813 R	19	H A948 R	
606 R	28	A606 R	16 16	A COO D	32 31	A815 R	10	A949 R	
507 R	28	A607 R	16	A698 R	32	A816 R	19 42	A950 R	2
508 R	65	1	42			A817 R	42	A951 R	4
509 R	23	A609 R	19	A699 R	31	A818 R	42	1	5
510 R	23	A610 R	19	A700 R	31 32	A819 R	42	A952 R	2
514 R		AGIU K	22	A701 R	31	A821 R	57	A956 R	2
710 10,	, ,	A611 R	19	H .	32	A824 R	65		
516 R		1	22	A702 R	31	A825 R	16	A958 R	١.
518 R	9	A612 R	22	A703 R	32 31	A828 R	65 19	A959 R	2
519 R		A616 R	19 22 5	A703 K	32	ll .	19	A968 R	2
521 R	9	A618 R	28			A830 R	65	A969 R	2
	42	ACIO D	28	A704 R	31 32	A832 (S2151-C)	38	A970 R	١.
522 R	9	A619 R	57	A705 R	31	A836 R	17 17	A971 R	4
523 R		A620 R	65	1	32	A838 R	65	A972 R	
524 R	3	A621 R	42	į į	35	1		A973 R	2
525 R	40	A622 R	42 42		37 38	A840 R	21 14	A975 R	2
526 R	40	A023 K	44		39	A842 R	14	A976 R	1
527 R	40	A624 R	49	A706 R	31	A844 R	14	A981 R	2
531 R	12	A625 R	42	1505 B	32	LOUE D	46	1000 B	:
532 R	12 8	A626 R	42 42	A707 R	31 32	A845 R	65	A982 R	
534 R	8	A628 R	42	A708 R	31	A846 R	14	A303 K	
					32	A850 R	28	A984 R	
539 R	17	A630 R	42 42	A709 R	31	A871 R	49 50	A986 R	١.
540 R	16 65	A631 R	42	A/09 K	32	1	50 51	A300 K	
542 R	18	A634 R	49	A710 R	31	l	52	A987 R	1 :
		A635 R	42	11	32	A875 R	26	A988 R	1 :
543 R	17	A636 R	65	A711 R	31 31	A876 R	24	A989 R	
544 R 545 R	18	A637 R	42	H	32	A877 R	24	71303 K	1
546 R	65	A638 R	42	A713 R	31		26	A996 R	1
547 R	17	A639 R	42	1		A880 R	24	A997 R	
548 R	17	A640 R	42	A714 R	31 31	A881 R	24 24	A999 R	
549 R	. 16	A641 R	42	li .	32	1		A1001 R	
550 R	. 16	A642 R	42	A716 R	31	A887 R	24		1
551 R	40	A643 R	42 42	A717 R	32 31	A890 R	24 27	A1002 R	
552 R	40	A645 R	42	A	32	A892 R	27	A1004 R	
554 R	. 40			A718 R	31	B .		A1006 R	
556 R	. 65	A646 R	42	N .	32	A893 R	27	A1010 R	-
557 R	. 17 . 40	A647 R	42 42	A719 R	31	A894 R	31 32	A1013 R	
559 R	40	A649 R	42	1	32	A900 R	65	A1014 R	.
		A650 R	42	A720 R	31	A902 R	3	A1015 R	
560 R	65			A721 R	31	A903 R	3	A1020 R	
561 R	40	A651 R	22 22	A722 R	32 31		46	A1025 R	'
562 R	40	A653 R	42	1	32	A904 R	8	A1031 R	
.565 R	40	A654 R	42	A723 R	31	4906 R	16	A1032 R	
		A655 R	42		32	A907 R	18	A1033 R	.] .
567 R	. 40 . 40	A659 R	42	1		A908 R	65	A1034 R	1
568 R 569 R	. 40	A660 R				A303 K	00	A1000 A	
	1	A661 R		IL	1	II	1	R	1

Part No.	Page No.	Part No.	Page No.	Part No.	Page No.	Part No.	Page No.	Part No.	Page No.
A1036 R A1037 R A1044 R	7 7 9	A1182 R	14 7	A1297 R A1298 R A1308 R	24 21 66	A1441 R A1442 R A1444 R	43 66 43	A1909 R A1910 R A1933 R	66 27 66
A1046 R	65 31 65	A1184 R	7 7 6	A1311 R A1313 R	19 19	A1445 R A1446 R	43 43	A1965 R A1971 R	63 47
A1049 R	27 65	A1187 R A1188 R	8 7	A1318 R A1319 R A1321 R	66 23 23	A1447 R A1448 R A1449 R	43 51 43	A1972 R	47 20 55
A1051 R A1052 R	65 26	A1189 R A1190 R A1193 R	7 8 6	A1322 R	23 23	A1450 R	43 51	A1999 R A2002 R	13 26
A1053 R A1055 R A1056 R A1057 R	58 23 23 29	A1196 R A1197 R	9 7	A1324 R A1325 R A1326 R	66 20 28	A1452 R A1453 R A1459 R	43 43 24	A2016 R A2017 R A2018 R	66 66
A1062 R A1066 R	21 65	A1198 R A1200 R A1201 R A1202 R	66 44 44 44	A1327 R A1338 R A1341 R	28 51 28	A1460 R A1461 R A1462 R	24 24 24	A2019 R A2020 R A2027 R	18 18 20
A1078 R A1079 R A1080 R	29 29 29	A1203 R	44 44	A1342 R A1343 R	28 28	A1507 R	3 18	A2028 R A2029 R	20 60
A1081 R	29 22	A1205 R A1206 R A1207 R	44 44 44	A1344 R	28 22 22	A1533 R	22 22 20	A2030 R A2031 R A2032 R	66 66 63
A1085 R A1087 R A1090 R	22 66 22	A1208 R	44	A1359 R	29 23	A1539 R A1543 R	20 53	A2050 R A2053 R	58 63 64
A1100 R A1101 R A1102 R	66 24 31	A1210 R A1211 R A1212 R A1213 R	44 44 44 44	A1364 R A1365 R A1366 R A1367 R	23 23 23 66	A1544 R A1553 R A1555 R	20 66 66	A2062 R A2063 R A2065 R	41 40 40
A1103 R	32 31 32	A1214 R	44 44	A1368 R	24 24	A1556 R A1557 R A1574 R	25 66 6	A2066 R A2071 R	40 47
1104 R	31 32 44	A1216 R	44 44 54	A1370 R	24 66 24	A1575 R A1578 R	6 17	A2072 R A2074 R A2093 R	47 31 5
1108 R	57 66 18	A1218 R	44 44 66	A1372 R	24 24	A1579 R A1580 R A1595 R	66 41 5	A2100 R A2101 R	66 12 12
1113 R 1114 R	18 18	A1221 R	44 44 44	A1375 R A1382 R	24 24 14	A1598 R	8 8 8	A2102 R	12 66 14
A1116 R	18 66 66	A1224 R A1225 R	56 44	A1386 R	66 66 19	A1599 R	8 15 15	A2115 R A2117 R	66 66
11129 R 11130 R	26 26 26	A1226 R A1227 R	46 47 44 44	A1401 R A1402 R	18 18	A1712 R	12 46	A2118 R A2122 R A2123 R	26 66 27
1132 R	25 57 29	A1228 R	44 54	A1403 R A1404 R A1405 R A1406 R	18 66 18 18	A1785 R A1786 R	47 13 13	A2130 R A2133 R A2152 R	66 13 12
1140 R	66 66	A1230 R	57 44 44	A1408 R A1409 R	18 18	A1787 R A1788 R	13 13	A2153 R	12 12 12
1142 R 1143 R 1144 R	5 5 8 66	A1232 R A1233 R	44 14 44	A1410 R A1411 R A1412 R	18 18 18	A1790 R	13 20 50	A2158 R A2159 R	26 27
1147 R	3 9	A1234 R	44 7 41	A1413 R A1414 R A1415 R	66 18 18	A1815 R A1818 R	66 6	A2160 R	27 27 8
1149 R	9 9 9	A1247 R	12 12	A1416 R	18 66 18	A1821 R	28 28 22	A2167 R	40 66 66
.1152 R	9 18	A1252 R A1253 R A1258 R	10 53 28	A1419 R	50 51	A1829 R	25 57	A2174 R	52 13
1154 R 1155 R 1156 R	17 66 18	A1259 R	29 28 29 28	A1421 R A1422 R A1423 R A1424 R	27 26 26 27	A1830 R (S763) A1853 R A1854 R	38 39 13 13	A2176 R A2181 R A2189 R	51 12 54 54
1157 R 1158 R	18 18 18	A1265 R	29 22	A1425 R A1426 R	66 66	A1855 R	13 13	A2190 R	13 13
1160 R	18 66 23	A1266 R A1267 R A1272 R	22 22 66	A1427 R A1428 R A1429 R	42 42 42	A1857 R	13 58 43	A2195 R	41 41 41
1163 R	23 23 23	A1277 R	66 9 9	A1430 R A1431 R A1432 R	66 42 42	A1864 R A1866 R A1867 R	66 66 15	A2199 R A2208 R	43 12 44
1170 R	66 7 7	A1280 R	9 19 66	A1433 R A1434 R	42 42	A1890 R	13 20 26	A2209 R	44 52 61
1172 R	7 7 14	A1283 R A1284 R	20 12	A1435 R	42 42 42	A1893 R	61 66	A2215 R	27
1178 R	14 14 14	A1286 R A1289 R A1290 R	28 66 6	A1438 R A1439 R A1440 R	42 43 43				
	**	A1291 R A1293 R	6 20						

Part No.	Page No.	Part No.	Page No.	Part No.	Page No.	Part No.	Page No.	Part No.	Pag No
2217 R	46	A2369 R	12	A2513 R	18	AA380 R	27	AA567 R	27
2222 R	46	A2370 R	12	A2514 R	18	AA381 R	26	AA568 R	27 24
2223 R	46	A2371 R	12 12	A2515 R	18 67	AA382 R AA385 R	3 21	AA569 R	24
2224 R	54 46	A2372 R	14	A2530 R	9	AA392 R	40	AA577 R	11
•		1	67	A2531 R	28	AA393 R	40	AA578 R (X2692) AA579 R	38 40
2228 R	46 46	A2375 R	12	A2531 R	28	AA394 R	40	AA580 R	38
2230 R	46	A2377 R	12	A2534 R	28	AA395 R	40	AA581 R (X2691)	38
2231 R	47 46	A2378 R	12 5	A2535 R	29 29	AA396 R AA397 R	12 3	AA582 R	23
2232 R	46				1			AA583 R	23
	47	A2384 R	5 5	A2537 R A2542 R	29 29	AA399 R AA401 R	22 43	AA584 R AA586 R	23 23
2233 R	66	A2386 R	5	A2543 R	67	AA402 R	43	AA587 R	-
2234 R	66	A2387 R	67	A2563 R	46	AA404 R AA408 R	43 43	AA588 R	10
2236 R	46 66	A2388 R	41	A2564 R	46	AA400 K	43	AA591 R	29
2238 R	46	A2389 R	41	A2565 R	46	AA414 R	31	AA592 R	29
•	47	A2390 R	41 41	A2571 R	17 17	AA415 R	32 31	AA595 R AA596 R	29
2246 R	46	A2391 R A2392 R	41	A2573 R	17		32		
2272 R	12	A2393 R	41			AA416 R	31 32	AA598 R AA599 R	29
2286 R 2288 R	47 47	A2394 R	20			AA417 R	31	AA601 R	1:
	ŀ	A2395 R	41	AA	1		32	AA603 R	1
2290 R	47	A2396 R	41 43	AA200 R	38	AA419 R	31 32	AA604 R	1
2291 R 2297 R	47 55		4.3	AA201 R	30			AA605 R	2
2298 R	28	A2404 R	11	AA204 R	11	AA421 R	31	AA607 R AA610 R	28
2299 R	23	A2406 R	11 8	AA205 R AA217 R	14 17	AA422 R	31 32	AAUIU A	2
2300 R	66	A2421 R	6			AA424 R	31	A A GIG E	2
2303 R	7	A2422 R	67	AA219 R (WSX 2721)	38	AA425 R	32 31	AA616 R AA618 R	20
2305 R	29 20	A2423 R	16	AA227 R	5	li .	32		
2307 R	19	A2424 R	67	AA229 R	_6	AA426 R	31	AA623 R AA624 R	1
2312 R	17	A2428 R	43	AA231 R AA232 R	15 15	AA427 R	31	AA625 R	4
2313 R	17	A2430 R	43			AA428 R	31	AA631 R	2
2314 R	17	A2431 R	43	AA235 R	16	AA429 R	32 31	AA632 R	
2316 R 2316 R	17 17	A2431 R	43	AA239 R	3	AA431 R	13	AA633 R	2
2317 R	18	A2433 R	43	AA242 R AA244 R	3	AA432 R	43	AA634 R AA661 R	1
.2318 R	66	A2434 R	43 43	AA246 R	3	AA435 R	12	AA663 R	2
.2323 R	66	jj		1	0=	AA436 R	4	AA664 R	2
2324 R 2325 R	66 66	A2436 R	43 9	AA248 R AA253 R	27 12	AA437 R AA452 R	4	AA665 R	2
2326 R	4	A2441 R	9	AA255 R	7		43	AA666 R	2
		A2444 R	9 40	AA266 R AA267 R	11 11	AA454 R	11	AA670 R AA685 R	
2327 R	5 12	A2447 R	40	AA207 K	11	AA456 R	10	AA692 R	2
2328 R	5	A2448 R	67	AA268 R		AA459 R	40 3	AA693 R	2
2329 R	12 5	A2449 R	67 67	AA270 R AA271 R		AA463 R AA464 R	5	AA700 R	2
2330 R	4	A2451 R	41	AA272 R	11	AA465 R	5	AA701 R	2
	10	A2452 R	67	AA280 R	10	AA467 R	29	AA702 R AA729 R	2
2332 R	5	A2454 R	41	AA281 R	10	AA468 R	29		1
2333 R	5		43	AA282 R	10	AA472 R AA474 R	6 40	AA730 R AA737 R	2
12334 R 12335 R	66 66	A2455 R	63 41	AA283 R AA286 R	3	AA475 R	10	AA741 R	1
.2338 R	66	A2466 R	21	AA296 R			49	AA743 R (X2773)	3
2344 R	66	A2467 R	5	AA299 R	6	AA480 R AA483 R	22	AA744 R (X2774)	3
2346 R		A2471 R	15	AA300 R	6	AA488 R	43	AA755 R	2
2347 R	6	A2472 R	17 67	AA314 R AA318 R		AA498 R AA499 R	43 11	AA756 R	1
.2349 R	6	A2474 R	17	AA319 R	23	1	1	AA758 R	
2353 R	4	L	67		29	AA503 R AA504 R	18 20	AA787 R	. 2
2354 R	4	A2476 R	50 52	AA320 R	. 3	AA505 R	20	AA787 R AA789 R	4
	10	A2480 R		AA325 R	. 13	AA506 R	. 20	AA790 R AA791 R	. 4
2355 R	10	A2481 R	43	AA329 R AA331 R	15 19	AA508 R	3	AA791 R	i
2356 R	4	A2482 R	7	AA335 R	ii	AA509 R			
	6 10	A2488 R	47	AA345 R	. 19	AA517 R AA518 R	11	AA793 R AA794 R	.
2360 R	66	A2491 R	7	AA348 R	. 40	AA519 R	. 11	AA795 R	. 1
2363 R	6	1		AA352 R AA353 R	. 23	AA520 R	20	AA796 R AA797 R	1
2364 R	41	A2495 R		AA354 R	23	AA523 R	. 14	H	1
2365 R	41	A2499 R	10	1	ı	AA524 R	. 14	AA798 R AA802 R	1
12366 R	67 67	A2500 R	46 10	AA357 R AA359 R	9 8	AA525 R AA526 R	. 12	∥ AA804 R	.
12367 R 12368 R	12	1	46	AA360 R	. 8	AA534 R	4	AA806 R	. 1
		A2501 R	10	AA361 R AA362 R	40	AA535 R	. 4	AA807 R	. 2
		A2502 R	10	1	1	AA551 R	.  8	AA811 R	. 2
		1	46	AA363 R		AA553 R	. 16	AA813 R AA814 R	
		A2508 R		AA371 R AA376 R	16 11	AA556 R AA559 R	16 19	AA817 R	. 1
		A2510 R	18	AA377 R	. 5	1 .		AA818 R	
		A2511 R		AA379 R	. 28	AA564 R AA565 R			

Part No.	Page No.	Part No.	Page No.	Part No.	Page No.	Part No.	Page No.	Part No.	Page No.
AA819 R	10	AA1225 R	30	AA1781 R	12	AA2240 R	14	AB386 R	33
AA823 R AA824 R	3 9	AA1233 R AA1234 R	19 19	AA1782 R	12	AA2242 R AA2243 R	40	AB411 R	24
AA825 R	44	AA1261 R	21	AA1783 R	40	AA2245 R	20 3	AB474 R AB518 R	25 15
AA826 R	44		10	AA1787 R	12	AA2247 R	19	AB609 R	îĭ
AA827 R	44	AA1342 R AA1395 R	13 25	AA1792 R AA1794 R	13 14	AA2249 R	15	AB689 R	40
AA828 R	44	AA1399 R	25	AA1798 R	26	AA2250 R	11	AB706 R	40 30
AA829 R	44	AA1407 R	25	1 1 1000 D		AA2253 R	11	AB707 R	33
AA830 R AA831 R	45 45	AA1409 R	21	AA1803 R AA1809 R	27 24	AA2254 R AA2255 R	11 11	AB757 R AB823 R	30 21
l		AA1420 R	13	AA1810 R	5			l i	
AA832 R AA833 R	44 44	AA1423 R AA1433 R	3 21	AA1811 R AA1815 R	5 11	AA2257 R	12	AB829 R	30
AA834 R	44	AA1438 R	13	AAIOIS K	11	AA2258 R AA2259 R	8 10	AB1084 R	31 33
AA835 R	44	AA1447 R	31	AA1816 R	11	AA2260 R	6	AB1085 R	33
AA836 R	44	AA1483 R	20	AA1822 R AA1823 R	13 14	AA2262 R	10 7	AB1188 R	46 47
AA837 R	44	AA1497 R	21	AA1824 R	14	1	•	AB1189 R	46
AA838 R AA840 R	45 3	AA1502 R	21	AA1825 R	14	AA2263 R	18		47
AA843 R	3	AA1507 R AA1521 R	21 13	AA1826 R	14	AA2264 R AA2265 R	18 17	AB1197 R	47
AA847 R	25			AA1828 R	27	AA2267 R	14	AB1199 R	46
AA861 R	9	AA1522 R AA1523 R	13	AA1829 R	27	AA2268 R	14		47
AA862 R	45	AA1524 R	13 14	AA1830 R AA1843 R	26 27	AA2269 R	14	AB1201 R	46 47
AA883 R	12	AA1525 R	14			AA2270 R	4	AB1204 R	46
AA886 R AA887 R	12 40	AA1526 R	14	AA1885 R AA1887 R	11	AA2272 R	4		47
1		AA1553 R	19	AA1888 R	11 11	AA2279 R AA2280 R	15 3	AB1208 R (X1220)	36
AA888 R	6	AA1555 R	15	AA1889 R	40			'	J <b>U</b>
AA899 R AA901 R	22 29	AA1572 R AA1575 R	3 7	AA1890 R	30	AA2282 R	26	AB1210 R	20
AA902 R	29	AMIOTO IX	27	AA1902 R	43	AA2286 R AA2295 R	4 41	(X2226) AB1211 R	36
AA905 R	29	A A 1 E 7 C D		AA1911 R	47	4	43	(X3342)	36
AA907 R	29	AA1576 R AA1577 R	17 17	AA1919 R AA1929 R	13 44	AA2296 R	41 43	AB1213 R (1193)	35
AA908 R	29	AA1579 R	17	AA1930 R	45	AA2297 R	41	AB1214 R	33
AA917 R AA933 R	21 21	AA1582 R AA1583 R	29 29		46		43	(X3342)	36
AA934 R	9	AA1363 K	25		47	AA2298 R	13	AB1214 Ř (X3343)	37
		AA1593 R	18	AA1941 R	40	AA2299 R	40	AB1216 R	
AA935 R AA936 R	20 20	AA1594 R AA1595 R	18 7	AA1955 R AA1986 R	4 46	AA2308 R AA2310 R	46	(X1570)	36
AA937 R	20	AA1596 R	20	AA1997 R	46	AA2320 R	10 21	AB1217 R	i
AA945 R	21	AA1597 R	20	AA1998 R	46			(X1122)	36
AA952 R	12	AA1600 R	20	AA1999 R	46	AA2327 R AA2329 R	5 5	AB1219 R (X1230)	36
AA956 R	28	AA1601 R	20	AA2000 R	46	AA2330 R	5	AB1220 R	1
AA958 R AA976 R	5 24	AA1602 R AA1604 R	20 27	AA2001 R	46	AA2332 R	5	(X2595)	36
AA977 R	24	AA1604 R	27	AA2004 R	47 46	AA2333 R	5	AB1221 R (X1097)	36
AA987 R	29	1			47	AA2336 R	15	AB1222 Ŕ	
AA1002 R	21	AA1607 R AA1612 R	4 26	AA2006 R	46	AA2341 R AA2343 R	21 41	(X1134)	36
AA1017 R	3	AA1615 R	5	AA2007 R	46	1	43	AB1223 R	i
AA1021 R AA1022 R	29 29	AA1620 R AA1621 R	4	AA2011 R	46	AA2345 R	25	(X1145)	36
AA1025 R	29	[	4	AA2024 R AA2033 R	4	AA2347 R	4	AB1224 R (X2296)	36
		AA1622 R	4	AA2044 R	30	AA2348 R	4	AB1225 R	
AA1027 R AA1028 R	29 29	AA1623 R AA1624 R	4 31	AA2047 R	4	AA2349 R	11	(X1331) AB1226 R (1163).	36 35
AA1032 R	29		32	AA2048 R	4	AA2361 R AA2362 R	19 19	AB1226 R (1163). AB1229 R	35
AA1034 R AA1035 R	29	AA1626 R	4	AA2059 R	31	AA2367 R	46	(X2229)	36
AAIUSS K	29	AA1652 R	5 6	AA2063 R	33 40	AA2370 R	17	AB1230 R	l
AA1043 R	24			AA2064 R	11	AA2371 R	47	(X2228)	36
AA1046 R	24 5	AA1684 R AA1695 R	44 7	1	47	AA2415 R	47	AB1231 R	20
AA1047 R AA1050 R	6	i i	15	AA2075 R AA2077 R	47 47	AA2423 R AA2424 R	40 40	(X2237) AB1232 R	36
AA1067 R	20	AA1702 R	27	AA2079 R	47	1		(X2231)	36
AA1073 R	20	AA1708 R AA1718 R	27 19	AA2080 R AA2086 R	47 47	AA2425 R AA2426 R	40 40	AB1545 R	11 47
AA1074 R	20					AA2454 R	9	AB1549 R	9
AA1075 R AA1078 R	20	AA1719 R AA1721 R	19	AA2092 R	9	AA2478 R	21		46
AA1078 R	21 23	AA1721 R AA1723 R	19 14	AA2095 R AA2096 R	9	AA2498 R	39	AB1607 R	13
		AA1724 R	14	AA2097 R	43	AA3000 R	29	AB1621 R	13
AA1084 R AA1087 R	30 21	AA1725 R	14	AA2103 R	43	AA3002 R	29	AB1829 R	46
AA1088 R	21	AA1726 R	14	AA2124 R	23	AA3004 R AA3032 R	41 46	AB1830 R AB1831 R	46 46
AA1103 R	43	AA1727 R	14	AA2209 R	46				
AA1104 R	43	AA1728 R AA1729 R	14 14	AA2210 R AA2213 R	4 6	1 15		AB1833 R AB1834 R	46 46
AA1105 R	43	AA1730 R	46	AA2214 R	6	AB		AB1837 R	46
AA1108 R	43		47	AA2222 R	0.4	A DOLL D	0-	l I	47
	43 29	AA1758 R	18	AA2222 R AA2223 R	24 19	AB214 R AB284 R	27 8	AB1838 R	46 47
		AA1769 R	11	AA2224 R	4	AB292 R	9	AB1840 R	46
AA1112 R	19		13	AA2225 R	4	AB326 R	9	1	47
AA1112 R AA1122 R		AA1770 R		A A 2226 D	4	AD22AD	99	j i	
AA1111 R AA1112 R AA1122 R AA1123 R AA1124 R	19 19 19	AA1770 R AA1771 R AA1776 R	27 27	AA2226 R	4	AB330 R	23 29	AB1842 R	46
AA1112 R AA1122 R AA1123 R AA1124 R AA1129 R	19 19 30	AA1771 R AA1776 R	27 27	AA2226 R AA2228 R	21	AB330 R	29	AB1842 R	46 47
AA1112 R AA1122 R AA1123 R AA1124 R AA1129 R AA1130 R	19 19 30 30	AA1771 R AA1776 R AA1777 R	27 27 6	AA2226 R AA2228 R AA2235 R	21 13	AB336 R	29 30	AB1842 R AB1843 R	47 38
AA1112 R AA1122 R AA1123 R	19 19 30	AA1771 R AA1776 R	27 27	AA2226 R AA2228 R	21	AB330 R	29		47

Part No.	Page No.	Part No.	Page No.	Part No.	Page No.	Part No.	Page No.	Part No.	Pa
AB1913 R AB1956 R AB1959 R	46 47 47	AD1539 R (51234) AD1540 R	34	B281 R	7 30	B991 R	53 58 59	B1271 R (2442) B1272 R (2443) B1233 R	35 35 27
B1960 R B1962 R	47 47	(51202)	34	B290 R B292 R	67 15	B994 R B995 R	48 48	B1234 R B1403 R	55 19
B1963 R	47	AD1541 R (7316)	33	B293 R B294 R	15 15	B1026 R	48	B1404 R	19
B1964 R B1965 R	48 48	AD1542 R (7347)	33	B296 R	15	B1028 R B1030 R	48 46	B1405 R	19
B1978 R B1979 R	48 48	AD1543 R (6822)	33	B298 R	15 23	B1033 R	48 46	B1441 R	1:
B2568 R	46	AD1606 R AD1771 R	28 63	B353 R	40 5		48	B1451 R	1
B2571 R	48 48	AD1772 R	63	B365 R B372 R	43 62	B1034 R (1216) B1035 R (1217)	35 35	B1479 R	1:
B2578 R B2594 R	41 41	AD1773 R AD1781 R	63 63		63	B1038 R (1194)	35	B1516 R	1
		AD1855 R AD1861 R	48 46	B389 R B390 R	27 7	B1039 R (1210) B1040 R (1883)	35 35	B1519 R	1
AC		AD1882 R	48	B391 R B392 R	8 27	B1041 R (1084B) B1042 R (1116)	35 35	B1520 R B1521 R	1
C119 R	25	(51664)	34	B423 R	13	B1043 R (1121)	35	B1522 R	1
C352 R C445 R	27 8	AE		B425 R	43 43	B1044 R (1117) B1045 R (1118)	35 35	B1526 R	1
C513 R C600 R	25 30			B430 R B432 R	9	B1046 R (M155X)	36 36	B1529 R B1530 R	5
C649 R	22	AE269 R (X3343) AE270 R (X1413)	37 37	B439 R	9	B1047 R (IXA256)	36	B1532 R	2 2
C667 R C847 R	7 25			B440 R	52 38		37	B1535 R	1 4
C885 R C918 R	25 22	AF		B450 R (S2424).	39 38	B1048 R(IKA761) B1049 R(M127X)	36 36	B1539 R	1
C1062 R		AF241 R (X2890)	39	B457 R (P710)	39 38	B1050 R (2405) B1051 R (1165)	35 35	B1540 R	1
C1079 R C1080 R	11 11	AF443 R	45	B465 R	39 30	B1052 R (M71X).	36	B1563 R	2
C1088 R	25	AH		B489 R	43	B1053 R(M32XA) B1054 R	36	B1564 R	2
AD				B490 R B491 R	43 43	(A178XA) B1057 R (1167)	35 35	B1576 R B1577 R	4
		AH653 R	30 30	B497 R B504 R	59 5	B1058 R (1168) B1059 R (1169)	35 35	B1580 R	4
D452 R	24 27	AH761 R (X3114) AH762 R (X2719)	37 37	B507 R	32	B1060 R (1170)	35 35	B1582 R	4
D680 R D709 R	11 11	AH763 R (A33X).	37	B508 R	33 33 33	B1061 R (1171) B1063 R (1418)	35 36	B1588 R B1589 R	4
D900 R D922 R	25 13	AH764 R (X2723) AH765 R (X2938)	37 37	B509 R B510 R	32 33	B1064 R (1083) B1065 R (1110)	35 35	B1599 R	4
D1255 R	13	AH766 R (16-X477 B)	36	B514 R	33	B1065 R (1110)	35	B1592 K	4
D1381 R D1400 R	27	AH767 R (X3168) AH768 R (X2766)	37 37	B515 R	33 33	B1066 R (1151) B1068 R (1786)	35 35	B1593 R	4
D1415 R	30 30	AH769 R (X2706)	37	B517 R B518 R	33 32	B1069 R (1232) B1070 R	35	B1608 R	4
D1454 R D1498 R	30 30	AH770 R (X3051) AH771 R (X3043) AH830 R	37 37 30	B519 R	33 32	(2264B)	35 37	B1642 R	4
D1510 R		AH830 K	30	B520 R	33 32	B1071 R (1759)	35	B1645 R	4
(51436)	İ	В		B320 K	33	B1072 R (1098) B1074 R (1092)	35 35	B1647 R	4
(51452)	i	B11 R	56	B521 R	33 33	B1075 R (1094)	35	B1655 R	4
(6214) D1525 R	33	B33 R	26	B523 R B524 R	33 33	(A243X)	35 37	B1662 R	4
(51439) D1526 R	34	B36 R B37 R B60 R	67 27 13	B525 R	33	B1077 R (1129)	35	B1663 R	3
_(51285)	34	B89 R	25	B544 R	57 24	B1077 R (1125)	35 35	B1664 R	3
.D1527 R (51432) .D1528 R	34	B111 R	27 43	B548 R	24 24 24	B1080 R (1152)	36 35	B1669 R B1680 R	1 4
(7606) D1529 R	34	B178 R	24	B550 R	24	B1081 R (1133)	36 35		7
(51315)	34	B241 R	8 8	B551 R	24 49	B1083 R (1146)	35	С	
(51286)	34	B244 R	8	B576 R B594 R	55 33	B1084 (M94X). B1086 R (1207)	36 35		
D1531 R (7334 A)	33	B246 R	8	B595 R	32 33	B1087 R (1197)	36 35	C74 R	1 6
D1532 R (51530)	34	B247 R	8 8	B634 R	21 24	B1090 R (1208)	36 35	C264 R	2 2
D1533 R (51580)	34	B251 R	8 8	B817 R	24	B1091 R (2236)	35	C334 R	6
D1534 R (51673)	34	B253 R	8	B855 R (S2151-E)	39	B1092 R (M126XB)	36	C391 R C404 R	6
D1535 R (51226)	34	B258 R	10 10	B886 R	24 32	B1093 R (1085)	37 35	C529 R C535 R	5 1
D1536 R	-	B268 R B271 R	43 7	B978 R	33 32	B1094 R (1641) B1106 R (2219)	35 35	1	1 2
(51226)	34	B273 R	7	B979 R	33 32	B1107 R			6
(51253)	34	B274 R	7 53		33	(IXA345)	36 37		
(51441)	34	B276 R	7 7	B980 R.:	32 33	B1108 R (1433B)	35		
			•	H		B1109 R (1434B)		N	1

Part No.	Page No.	Part No.	Page No.	Part No.	Page No.	Part No.	Page No.	Part No.	Page No.
C544 R C614 R C677 R	63 15 25	C1705 R	8 13 21	D393 R D403 R	8 15 8	D1082 R D1083 R	67 40	D2216 R	13 53 13
C719 R	3	C1732 R C1778 R	25 11		15	D1086 R	16 53	D2425 R	9
C732 R C744 R	5 16 22	C1823 R C1827 R	5 11	D411 R	22 55 57	D1108 R D1124 R D1133 R	44 45 59	D2427 R D2428 R	9
C806 R	49 50	C1027 R	45 47	D417 R D430 R	48 62	D1138 R	13	D2440 R D2447 R	10 22
C834 R	50 52	C1871 R	48 49	D432 R	63 62	D1145 R (1212)	33 45	D2526 R D2530 R (S2482).	21 38
C838 R C840 R	27 27	C1980 R	50 51 28	D436 R	63 62 63	D1164 R D1250 R	41 24 27	D2569 R D2583 R	39 44
C893 R	56 7	C1982 R C1985 R	28 28	D437 R	62	D1283 R	22	D2594 R	61 24
C977 R	27 54	C2000 R	6 67	D443 R D453 R	63 63 8	D1416 R D1524 R D1550 R	64 25 54	D2595 R D2596 R	24 24
C981 R	57 58	C2147 R C2148 R	22 22	D454 R	15 54	D1551 R	55 25	D2606 R D2608 R D2609 R	24 24 24
C983 R	56 62 7	C2182 R	23	D458 R	10	D1564 R	50	D2629 R	22
C998 R	22	C2199 R C2271 R	29 22 26	D459 R D463 R D465 R	49 3 9	D1673 R D1674 R D1701 R	27 27 25	D2637 R D2638 R D2660 R (51227).	67 28 34
C1030 R C1067 R	22 23	C2308 R C2309 R	25 25	D466 R	30 49	D1720 R	27 15	D2661 R (51459)	34
C1105 R C1109 R	56 27	C2321 R C2325 R	18 26	D467 R	50 27	D1766 R D1767 R	27 57	D2662 R (51267). D2663 R (51254). D2664 R (51255).	34 34
C1220 R	27 43	C2326 R C2327 R	26 26	D469 R	41 43	D1768 R D1769 R	28 28	D2664 R (51255). D2665 R (7775) D2666 R (7351)	34 34 33
C1224 R C1231 R	24 43 27	C2331 R	27 30	D473 R D474 R	13 49	D1771 R	62	D2667 R (7348)	33
C1242 R	27 63	C2378 R C2501 R (X2653)	11 38		50 51 52	D1797 R D1821 R D1856 R	28 23 13	D2669 R (51237). D2670 R (51301). D2671 R (7616).	34 34 34
C1286 R	63 22	C2502 R (S2369)	39 38	D475 R	50 51	D1866 R D1868 R	15 15	D2672 R (17394).	34
C1294 R C1295 R C1300 R	22 30	C2504 R (S2471)	39 38 39	D478 R	52 63	D1879 R D1881 R D1887 R	67 25 13	D2673 R (7524) D2674 R (51266). D2675 R (3722)	33 34 33
C1320 R	35 64	C2505 R (S2472)	38	D479 R	62 63	D1888 R	25 28	D2676 R (51271). D2677 R (51231).	34 34
C1324 R (3794) C1330 R	33 32	C2506 R (X2648)	38 39	D486 R	24 5 13	D1922 R D1923 R	6 6	D2678 R (51257).	34
C1331 R	33 32			D508 R	49 51	D1924 R D1925 R	6	D2679 R (51256). D2680 R (51230). D2681 R (51252).	34 34 34
C1333 R	32 33 32	-		D528 R D530 R	62 22	D1932 R	16 10	D2682 R (51283).	34
	33	D		D531 R D544 R	22 55	D1938 R	15 15	D2683 R (51233). D2684 R (7593) D2685 R (7595)	34 34 34
C1335 R	32 33	D82 R	11 61	D571 R	57 56	D1950 R	8 23	D2686 R (7717) D2687 R (7523)	34 33
C1336 R C1344 R	43 32 35	D126 R D136 R D137 R	13 23 52	D574 R	22 22	D1951 R	24 8	D2688 R (2635) D2689 R (51287).	33 34
C1350 R	36 35	D156 R	27	D582 R D583 R	25 25	D1952 R	8 8	D2690 R (51229). D2691 R (51209).	34 34 34
C1399 R	36 37 63	D157 R	8 14 16	D584 R	25 55	D1969 R	23 25	D2692 R (35207).	34
C1438 R	8	D186 R	24 27	D595 R	55 56	D1994 R D2001 R	43 8 9	D2693 R (51435). D2694 R (63399). D2695 R (63400).	34 34 34
C1472 R	20 5 26	D233 R	22	D597 R	57 55		13	D2696 R (7366) D2697 R (51236).	33 34
C1490 R	8	D319 R	15 13 67	D603 R	57 64 57	D2003 R	37 3 8	D2698 R (7535) D2699 R (63643).	33 34
C1513 R	55	D336 R	61 64	D625 R	3 20	D2081 R	10 13	D2700 R (16640). D2701 R (51272).	34 34
C1517 R	22 3 20	D342 R	4 7 15	D635 R D678 R	25 16	D2102 R D2119 R	13	D2702 R (53367). D2703 R (35252).	34
C1539 R	50		27 47	D793 R	9	D2120 R D2121 R	8 8 22	D2704 R (35251). D2705 R (29631).	34 34 34
C1570 R	45 40 12	D349 R	48 28	D827 R	25	D2122 R	11	D2706 R (18309). D2707 R (16756).	34 34
C1578 R	55	D355 R	15 13	D844 R	24 24 25	D2124 R D2141 R D2142 R	3 44 44	D2708 R (7617) D2709 R (7340) D2710 R (7572)	34 33
C1591 R C1592 R C1646 R	40 44 22	D363 R	67 6	D888 R D901 R	57 49	D2143 R D2144 R	44 44	D2711 R (51273).	34 34
C1647 R	54 55	D377 R	41 9	D916 R D938 R	52 22	D2145 R D2146 R	44 44	D2712 R (6140)	33 34
		D392 R	10 11	D942 R	49 41	D2147 R D2148 R	44 44	D2713 R (29335). D2714 R (29411). D2715 R (7571).	34 33
			38 39 47	D1034 R	40 25	D2149 R D2184 R	44 22	D2716 R (3398) D2717 R (7343)	33 33
	H		-x•	D1078 R	22	D2184 R	35	D2718 R (7349)	

Part No.	Page No.	Part No.	Page No.	Part No.	Page No.	Part No.	Page No.	Part No.	Page No.
02720 R (3055)	33	Н		JD7539 R	15	6214	33 33	51673	34 34
D2720 R (3055) D2721 R (30537). D2722 R (29555).	34 34		47	JD7551 R JD7552 R	17 17	6763 6822 7316	33 33	63399 63400	34 34
D2723 R (62) D2724 R (51244).	33 34	H448 R	55 11	JD7559 R	18 15 17	7334A	33	63643	34
)2725 R (515)	33	H577 R	37	JD7587 R	15	7340	33 33	C1335 R	35 35
D2726 R (7344) D2727 R (72)	33 33		36	JD7649 R	19	7344	33	D2213 R	35
D2765 R D2780 R	8 62	H643 R (1727A) H644 R (1814) H645 R (2495).	36 36	JD7655 R	7 15	7347 7348	33 33		
D2781 R D2782 R	62 62	H646 R(16-491C)	37 36	JD7656 R	7 15	7349	33		
D2783 R	62	H647 R (2061B)	36	JD7657 R	7 15	7350	33 33	Wico Magn	eto
D2808 R D2824 R	30 4	H648 R (15-186) H649 R (16-583)	36 36	JD7663 R	26	736 <b>6</b>	33 33	Parts	
D2882 R D2883 R		H648 R (15-186) H649 R (16-583) H650 R (IVA583) H651 R (M42XA)	37 37	JD7664 R	17 41	7524	33	Part	Pag
D2887 R	1	H652 R (2288)	` 37	JD7665 R JD7672 R	16 17	7535	33 33	No.	No
D2888 R (51655) . D2889 R (51656) .	34 34	H653 R (2122) H654 R (2121)	36 36	JD7673 R	16 41	7572 7593	34 34	15-186	36
D2911 R D2914 R		H654 R (2121) H655 R (2496) H656 R (2497)	37 37	JD7679 R	26	7595	34	16-480 16-491C	36 36
D2937 R (51666)	48	H657 R (2504)	37	JD7680 R JD7686 C	18 41	7606	34 34	16-X477B 16-583	36 36
2200. 12 (01001)		H658 R (2503) H659 R (2745)	37 37	JD7751	43 40	7617	34 34	16-738	36
T-1		H660 R (2505) H661 R (2641)	37 37	JD7759	3 23	7775	34	1031	35 35
E		H662 R (2537)	37		25	16640	34 34	1084B	35 35
E209 R (1379)	. 36	H663 R (2538)	37		26 28	16756 17394	34	1092	35
E214 R (16-738) E215 R (1383)	.   36	H664 R (1404) H665 R	36 37	JD7760	43 20	18309	34	1094	35
E216 R (1533) E221 R (1397)		H666 R	37		23 25	29335	34 34	1098	35 35
E224 R (1760)	. 36			JD7904 R	19	29555	34 34	1116	35
E1976 R E1994 R	10	JD		JD7914 R JD7920 R	17 17	30537	34	1117	35 35
E2025 R	. 50	שנ		JD8108 R	19	35207	34 34	1121	36 35
E2027 R	. 49 50	JD15 R JD16 R	25 21			35252 51202	34 34	1129 1131	35 35
E2057 R		JD17 R	25 25			51209	34	1146	35
E2062 R E2063 R	. 53	JD18 R JD1214 R	21	K		51226	34 34	1147 1151	35
E2063 R E2064 R	. 53	JD1217 R	21	K2119 R	49	51227 51229	34	1152	35
E2072 R	. 19	JD1225 R JD1229 R	21	K2471 R	50 3	51230	34 34	1153	36 35
E2142 R	43	JD1230 R JD1232 R	21 25	K2525 R	9 23	51233	34		36
E2149 R	11	JD1246 R	21	K2573 R	26 9	51234	34 34	1163	35 35
	47 48	JD1247 R JD1249 R	21 21	K3083 R	3 17	51237 51244	34 34	1167	35
E2150 R	10 11	JD7205 R JD7214 R	28	K3151 R	8	51252	34	1169	35
	47 48	JD7216 R			12 45	51253	34 34	1170	
E2157 R		JD7222 H JD7224 R	25		-	51255 51256	34 34	1193	
E2158 R E2207 R		JD7245 R	1	M		51257		1197	35
E2229 R	. 22	JD7245 R	5			51266		1197T	35
E2244 R	43	JD7253 R	28	M21 R	56 64	5126751271	34	1	36
E2272 R	43	JD7260 R JD7266 R	. 25		1	51272	1	1207	
_		JD7270 R	. 26 26	Splitdorf Ma	gneto	51273 51283	34	1208	35
F		JD7275 R	i i	Parts	5	51286	34	1216	
F215 R	. 41	JD7296 R JD7358 R	.  5		I _	51287	1	1217	. 35
F462 R	. 43	JD7361 R JD7367 R	19 18	Part No.	Page No.	51301 51315		1379 1383	. 36
F473 R	. 14	JD7379 R	. 18			51432	34	1397	. 30
F475 R F478 R	63	JD7381 R JD7392 R	. 20	6272	33	51435 51436	34 34	1404	. 35
F481 R	. 45	JD7405 R JD7411 R	. 18	515 1212	33	51439	34	1433B	30
		JD7412 R	20	2635	33	51441 51452	34	1434B	. 3
		JD7416 R JD7430 R	20 19	3055		51459 51530	. 34	1641	
		JD7487 R	15	3722	33	51580		1727 A	30
	1	JD7489 R JD7502 R	15 18	3794		51655	34	1730 R	. 3
		JD1502 K		0220					
		JD7502 K				51656 51664 51666	34	1759	. 35

# NUMERICAL INDEX FOR JOHN DEERE MODELS "A", "A N", "AW", 123 "AR" AND "AO" TRACTORS

Part No.	Page No.	Part No.	Page No.	Part No.	Page No.	Part No.	Page No.	Part No.	Pag No
760	36	M155X	36	18-O	38	91W (S2147)	38		39
786	35	X1097	36	10 0	39	31.0 (52171)	39	S1096	38
814	36	X1122	36	25-J	38	94W (S2154)	38	S1121	38
883	35	X1134	36		39	DT ((D2104)	39	51121	39
061B	36	X1145	36	25-V	38	95W (S2183A)	38	~	
121	36	X1220	36		39	97W (DLT7-Å)	38	S1393	38 39
122	36	X1230	36	41W (S251A)	38	321 R	38	S1506	38
219	35	X1331	36		39	A705 R	38		39
236	35	X1413	37	45W (S2502)	38		39	S2041	38
264B	35	X1570	36	l i	39	AA200 R	38		39
	37			46W (S1096)	38	AA580 R	38	S2146	38
		X2226	36	47-193	39	AA2498 R	39		39
288	37	X2228	36	57W (1-K)	38			S2147	38
105	35	X2229	36	(2 22)	39	AB1843 R	38	S2147	39
142	35	X2231	36	1	00		39		39
43	35	X2237	36	63W (S1393)	38	B1663 R	38	S2151C	38
95	37			55.7 (51000)	39	21003 IC	39	S2151E	39
	٠.	X2296	36	64W (P713)	38	B1664 R	38	S2151E	38
96	37	X2595	36	65W (25-J)	38	D1004 K	39	S2154	
97	37	X2719	37	03 W (23-3)	39	D392 R	38	C21024	39 38
03	37	X2723	37	67W (S211G)		D392 R		S2183A	
04	37	X2766	37	67 W (5211G)	38	DITT	39	S2192 (D392R)	38
05	37	A2100	31	COM (OF M)	39	DLT7-A	38		39
03	31	¥2770	20	68W (25-V)	38	DITT		Ganas	
37	37	X2770	36		39	DLT-13	38	S2369	38
		X2938	37				39		39
38	37	X3043	37	69W (X2457)	38	P52	38	S2424	38
41	37	X3051	37		39	_	39		39
45	37	X3114	37	70W (15-285)	38	P348	38	S2471	38
33X	37				39		39		39
		X3168	37	71W (15-57)	38	P710	38	S2472	38
178XA	35	X3342	36		39		39	S2482	38
79X	37	X3343	37	72W (P52)	38	P713	38	i i	39
243X	35	X3543	36		39		1		
	37			73W (P791)	38	P791	38	S2502	38
05 R	35			` '	39		39		39
1	37					P850	38	SI-10	38
320 R	35	Schebler		74W (P850)	38		39		39
i	- 1			, ,,,,,,	39	P947	38	SI-18 (15-29)	38
344 R	35	Carburetor P	arts	75W (P947)	38		39	(,)	39
	36				39	P948	38	WSX-2721	38
350 R	36			76W (P948)	38		39	X1178B	38
1	37	Part	Page	' '	39	P950	38		39
2003 R	37	No.	No.	77W (P950)	38		39	I	
65 R	37				39	ł		X2457	38
666 R	37			78W (P951)	38	P951	38		39
		1-K	38	(=,	39		39	X2458	38
A761	36		39		90	S93B	38	200	39
A583	37	4W (X1178B)	38	79W (S98)	38		39	X2461	38
A256	36	· ·	39		39	S98	38		39
	37	10W (SI-10)	38	80W (S98B)	38		39	X2462	38
A345	36	, ,	39	()	39	S98B	38		39
	37	15-29	38	81W (S245)	38		39	X2648	38
32XA	36	===::::::::::::::::::::::::::::::::::::	39	(~- ***)	39	S211G	38		39
		15-57	38	83W (S1506)	38		39	1	33
42XA	37		39	55.7 (S1506)	39	Ī	35	X2653	38
71X	36		33	85W (S2041)	38	S245	38	A2000	
94X	36	15-285	39	03 17 (32041)		3443		V2001	39
126XB	36	10-200		1	39	COFIA	39	X2691	38
120AD	36	17W (S02D)	38	0031/ (59146)	20	S251A	38	X2692	38
197V		17W (S93B)	38	90W (S2146)	38	9700	39	X2773	38
127X	36	ı	39	1	39	S763	38	X2774	38
1	1	1	- 11		1)	,	ii	X2890	39

DEC. 9050