



# JOHN DEERE Parts Catalog


# **320 AND 330 SERIES TRACTORS**




320 Standard Tractor



330 Standard Tractor



320 Utility Tractor



330 Utility Tractor

#### EXPLANATION OF SUBSTITUTION INFORMATION

Part substitution information given on any page is applicable only to parts listed and illustrated on that page.

#### AN EXPLANATION OF SERIAL NUMBER LISTING

One serial number range is used for all Series "320" and "330" Tractors. An individual serial number is assigned to each tractor.

Serial number information given on any page is applicable only to parts listed and illustrated on that page.

When the parentheses include only the dash the part is used on all machines except as noted in the description column.	(	en	)
When a serial number appears before the dashthe part was introduced beginning with that serial number and is still being used.	(0000)	00-	)
When a serial number appears after the dashthe part was used up to and including that serial number but was not used after that serial number.	(	-000	)00)
When serial numbers appear both before and after the dashthe part was used beginning with the first serial number, but was not used after the second serial number.	(0000	00-000	000)

#### PACKAGED PARTS

For added protection and ease of handling between the factory, branch houses, parts depots, and most dealers, some parts which appear in this catalog, such as gaskets, are packed in packages which contain more than one of the part. Dealers may order either the packages or the individual parts from the branch houses. However, when possible, the package or multiples of the package should be specified.

These parts should not be confused with the other packaged items which are packaged in certain quantities but cannot be ordered individually.

Both types of packaged parts are identified by a statement which appears in the Description Column.

When the statement reads: "Packed 5 in a pkg." or "Packed 10 in a pkg.", etc., dealers may order either the packages or the individual parts from the branch houses. The packages bear the same part number as the individual parts.

When the statement reads: "Pkg. of 2" or "Pkg. of 4", etc., the parts cannot be ordered individually. The number which appears in the Parts Number Column is a "package" number and not the part number of the individual part.

#### SECTIONAL INDEX

Section Section Section Section Section	5-General Information 10-Engine 15-Engine Accessories 20-Cooling System 25-Fuel System 30-Center Frame, Clutch, Propeller Shaft and Flywheel 35-Transmission, Differential, Powershaft, and Belt Pulley 40-Final Drive 45-Steering, Front End Support, and	Section 50-Front End Weights Section 55-Hydraulic Systems Section 60-Three-Point Hitch and Drawbar Assemblies Section 65-Front Axles and Front Wheels Section 70-Rear Wheels and Weights Section 75-Brakes Section 80-Hood and Grille Assemblies, Fenders and Fore Rests, Battery Box and Mounting, and Seat Section 85-Electrical Equipment Section 100-Gasket Sets and Decalcomania Kits Section 105-Numerical Index	ət
	45-Steering, Front End Support, and	Section 105-Numerical Index	
	Instrument Panel		

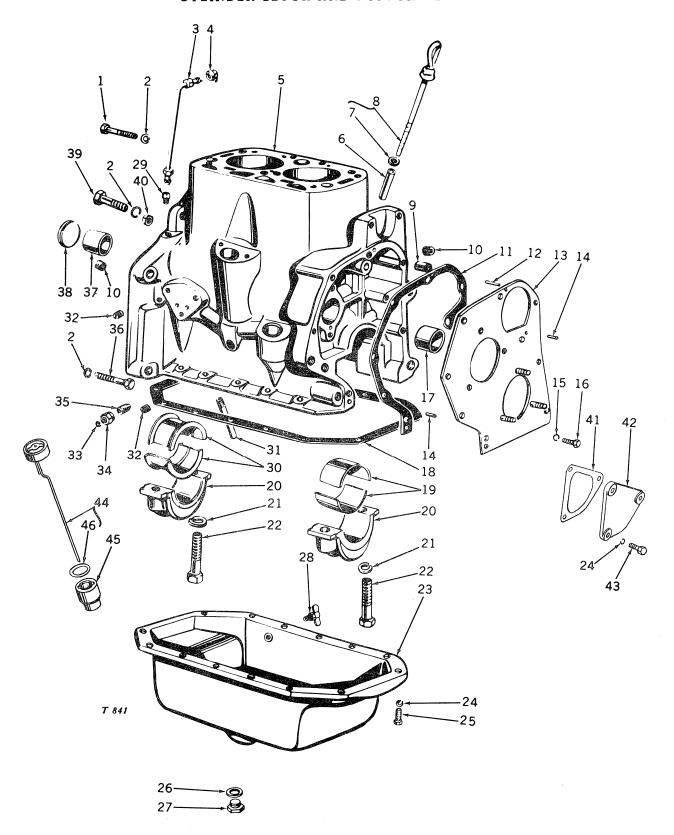
#### ALPHABETICAL INDEX

A Page Adjustable Front Axle	Page         Crank, Starting       20-3         Crankshaft       10-5         Current-Voltage Regulator       85-15         Cushion, Seat       80-9         Cylinder and Valve Housing       55-11, 13         Cylinder Assembly, Remote       55-23
В	Cylinder Block 10- 3
Battery Box       80-6, 7         Bearings, Connecting Rod       10-5         Bearings, Main       10-3         Belt, Fan       20-3         Belt, Generator       20-3         Belt Pulley       35-11         Block, Cylinder       10-3         Bracket, Implement       30-1         Bracket, Sway Brace (S)       35-2         Brake Assembly       75-3         Breakaway Coupling       55-20	D Decalcomania Kit
	Exhaust, Rear
Cable, Battery       80-6, 7         Cable, Spark Plug       85-9         Camshaft       10-7         Cap, Fuel Tank       25-5         Cap, Main Bearing       10-3         Cap, Radiator       20-1         Carburetor       25-3         Center Frame       30-1         Choke Control       15-7, 8         Clutch       30-2         Coil, Ignition       85-9         Connecting Rods       10-5         Controls and Linkage, Remote Control       55-21         Control Valve, Remote Assembly       55-19         Cover, Exhaust, Muffler       15-2         Crank, Leveling       60-3	F Fan Assembly

ALPHABETICAL IN	IDEX Continued
F Page	Page
Front Weights 50- 1	Planter Drive Attachment (S)
Front Wheel	Power Shaft Attachment
Fuel Filter       25-5         Fuel Tank       25-5	Propeller Shaft
Fuse	Pump, Lubricating Oil 10-9
	Pump, Touch-O-Matic 55- 5
G	Push Rods 10- 7
Gasket, Cylinder Head	
Gasket, Manifold       15- 2         Gasket Sets       100- 3	Our drant Touck O Matic
Gauge, Ammeter 85- 7	Quadrant, Touch-O-Matic 55-6, 7, 9
Gauge, Heat 85- 7	R
Gauge, Oil Pressure 10-9	Radiator 20- 1
Gear Cover, Front 10-3	Radiator Shutter
Gear, Final Drive	Regulator, Current-Voltage
Gear, Steering       45-3         Gears, Transmission       35-5	Remote Control Cylinder
Generator 85-11	Remote Control Valve Assembly
Governor 15- 6	Remote Controls and Linkage 55-21
Grille 80- 3	Ring Gear and Pinion
Guard, Power Shaft 35-12	Rings, Piston 10- 5
Н	Rocker Arm 10- 7   Rockshaft, Touch-O-Matic 55-14, 15, 17
Head, Cylinder 10- 7	1.00.00.00.0 -1.00.0 -1.00.0 -1.00.0
Hitch, Three-Point	s
Hood 80- 3	Seat Assembly 80-9
Hose, Air Cleaner	Shaft, Axle Pivot
Hose, Water	Shafts, Transmission
THO THOU WILL TO SEE SEE SEE SEE SEE SEE SEE SEE SEE	Shield, Power Shaft
I	Shift, Transmission
Ignition Coil 85- 9	Shutter, Radiator 20-2
Ignition Switch	Spark Plug
Implement Mounting Bracket	Starter Control
institution taner	Starting Crank
L	Steering Gear
Leveling Crank 60- 3	Steering Shaft
Light, Dash 85-2	Support, Front End
Light, Front	Switch, Combination 85-7
Light, Rear	T
Light Socket, Auxiliary 85-4, 5	Tank, Starting, All-Fuel
Light, Warning 85-6	Three-Point Hitch 60- 3
Line, Flexible Oil 55-20	Throttle Control
Line, Fuel	Touch-O-Matic Cylinder and Valve Housing
Line, Oil	(S and U) 55-11, 13 Touch-O-Matic Front Cover (S and U) 55-9, 11
Line, Touch-O-Matic Oil	Touch-O-Matic Cil Lines
	Touch-O-Matic Pump 55- 5
M	Touch-O-Matic Quadrant 55-6, 7, 9
Manifold, Exhaust	Touch-O-Matic Rockshaft (S) 55-14, 15, 17
Manifold, Water	Transmission Gears and Shafts
Muffler	Transmission Rear Cover (S) 35-7, 8, 9
Muffler, Horizontal 15-5	Transmission Top Cover
Muffler, Orchard	
Muffler, Special Exhaust Silencer 15-2	V Valvo Evhano
0	Valve, Exhaust
Oil Filter 10- 9	Valve, Intake 10- 7
Oil Line, Remote Control 55-4	Valve, Remote Control 55-19
Oil Line, Remote Cylinder 55-20	
Oil Line, Touch-O-Matic 55-3	W
Oil Pan 10- 3 Oil Pump 10- 9	Warning Lamp 85- 6   Web, Rear Wheel 70- 1
	Weight, Front End 50-1
P	Weight, Rear 70-1
Pan, Oil 10-3	Wheel, Front 65-6
Panel, Instrument	Wheel, Rear
Pedal, Clutch	Wheel, Steering
Pin, Piston 10- 5	Wiring Harness, Rear
Piston 10- 5	Wrench, Spark Plug
Piston Rings	Wrench, Wheel 70-1

DO 406 /40 60) THE . ... TT C A

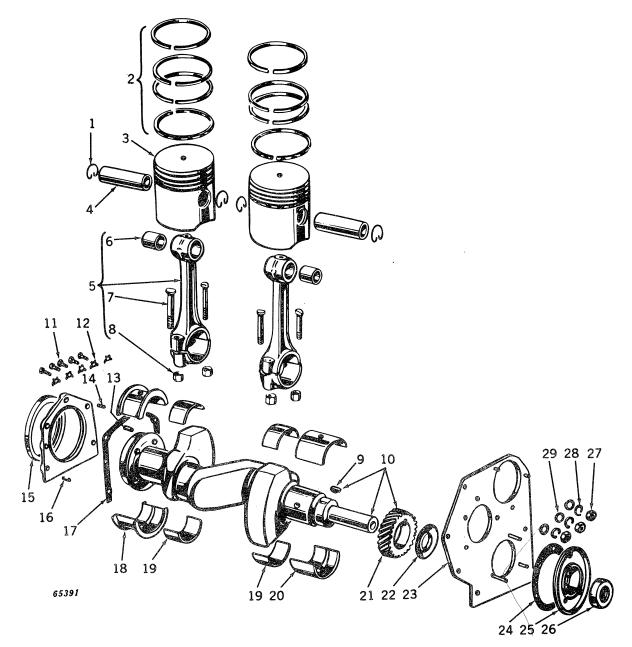
## CYLINDER BLOCK AND ASSOCIATED PARTS



## CYLINDER BLOCK AND ASSOCIATED PARTS -- Continued

Key	Part No.	Serial No.	Description
1	19H 1805 A	( - )	Screw, cap, 1/2" x 2-1/4" (2 used)
2	12H 301 A	} - }	Washer, lock, 1/2" (6 used)
3 <b>4</b>	AM 753 T AM 234 T	} - {	Line, with nuts and ferrules
5	AT 10904 T	} - {	Elbow, with nut and ferrule Block, cylinder (T10966T) with front and rear camshaft bushings,
3	A1 105041	( - )	main bearing caps and capscrews, camshaft, rear oil seal, governor,
			rear bushing, oil filler cap and dipstick, filler neck and pipe plugs
			(sub. for M64T and AM754T)
6	L 4263 T	( <b>-32</b> 9999)	Bushing, bayonet gauge
7	L 4256 T	( <b>-32</b> 9999)	Washer, felt
8	AM 232 T	( -329999)	Gauge, bayonet, with felt washer
9	L 4266 T	( - )	Bushing, governor shaft
10	15H 275 A	( - )	Plug, pipe, 1/4" (2 used)
11	M 111 T		Gasket Pin devel /lang)
12 13	L 4129 T AM 902 T	( - )	Pin, dowel (long)
14	L 4128 T	}	Cover (sub. for AM931T) Pin, dowel (short) (2 used) (packed 3 in a pkg.)
15	12H 304 A	(	Washer, lock, 3/8" (5 used)
16	19H 2284 A	(	Screw, cap, 3/8" x 7/8" (5 used)
17	M 761 T	( - 1	Bushing, camshaft, front (sub. for AM677T)
18	M 85 T	( - )	Gasket (packed 3 in a pkg.)
19	AM 718 T	( )	Bearing, insert, front main (standard) (2 halves)
	AM 719 T	( - )	Bearing, insert, front main (.003" undersize) (2 halves)
	AM 720 T	( - )	Bearing, insert, front main (.005" undersize) (2 halves)
	AM 3170 T AM 3171 T	( 472	Bearing, insert, front main (.030" undersize) (2 halves) Bearing, insert, front main (.033" undersize) (2 halves)
20	AM 756 T		Cap, main bearing (M26T) with shims and set gauge (2 used)
21	12H 294 A	( = 1	Washer, lock, 5/8" (4 used)
22	19H 1890 A		Screw, cap, 5/8" x 2-3/4" (4 used)
23	AM 1788 T	) - )	Pan, oil (gasoline engine)
	AM 2137 T	( -3 <b>2</b> 9999 <b>)</b>	Pan, oil (all-fuel engine) (sub. for AM1641T)
24	12H 303 A	( )	Washer, lock, 5/16" (17 used)
25	19H 1900 A	( ea )	Screw, cap, $5/16$ " x $3/4$ " (14 used)
26	T 13213 T	( - )	Washer, aluminum (sub. for M1038T) (packed 2 in a pkg.)
27 28	M 1746 T AM 292 T	( -329999)	Plug, drain Cock, drain (all-fuel engine)
29	AM 235 T	( 52,555)	Connector, with nut and ferrule
30	AM 724 T	) = /	Bearing, insert, rear main (standard) (2 halves)
	AM 725 T	) - j	Bearing, insert, rear main (.003" undersize) (2 halves)
	AM 726 T	(	Bearing, insert, rear main (.005" undersize) (2 halves)
	AM 3168 T	( ,	Bearing, insert, rear main (.030" undersize) (2 halves)
	AM 3169 T	( " )	Bearing, insert, rear main (.033" undersize) (2 halves)
31	M 98 T	( - )	Pipe, oil
32	15H 566 A		Plug, pipe, 1/8" (2 used) (sub. for L756T)
33 34	30H 6 A M 463 T		Plug, Welch, 9/16"
35	M 463 T L 4121 T	}	Nut, hex., (special) Screw, set, 1/2" x 1-1/8"
36	19H 1805 A	( . )	Screw, cap, 1/2" x 2-1/4" (2 used)
37	M 762 T	( - 1	Bushing, camshaft, rear (sub. for AM682T)
38	M 108 T	( 000	Plug, cup
39	19H 1820 A	( - )	Screw, cap, 1/2" x 3" (2 used)
40	14H 809 A	( - )	Nut, hex., 1/2" (2 used)
41	M 1068 T	( ~ )	Gasket
42	M 1067 T	( )	Cover (sub. for AM1088T)
43 44	19H 2127 A AT 10301 T	(330000-	Screw, cap, 5/16" x 7/8" (3 used) Cap, filler, with dipstick (sub. one AT11968T and one T12752T)
45	T 10476 T	(330000-	Neck, filler (sub. one AT11968T and one T12752T)
46	T 12867 T	( - )	Gasket
		•	

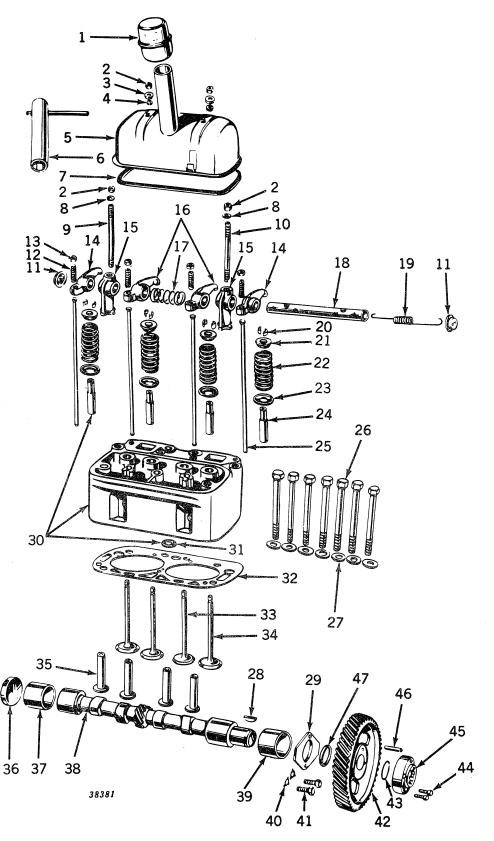
CRANKSHAFT, CONNECTING RODS, PISTONS, AND ASSOCIATED PARTS



#### CRANKSHAFT, CONNECTING RODS, PISTONS, AND ASSOCIATED PARTS -- Continued

```
Key
             Part No.
                                     Serial No.
                                                                             Description
          M
                    67 T
                                                          Ring, snap (4 used) (packed 2 in a pkg.)
  1
2
                                                         Rings, piston (set of 8) (4" standard) (includes all rings)
Rings, piston (set of 8) (.020" oversize) (includes all rings)
Rings, piston (set of 8) (.040" oversize) (includes all rings)
                 1625 T
          AM
                 1637 T
          AM
          AM
                 1638 T
                                                          Piston (4" standard) (2 used)
          M
                 1837 T
                                                         Piston (.020" oversize) (2 used)
Piston (.040" oversize) (2 used)
         M
                 1838 T
         M
                 1839 T
                                                          Pin, piston (sub. for AM813T) (packed 2 in a pkg.)
          M
                    35 T
                   225 T
          AM
                                           -320854)
                                                          Rod, connecting (M29T) with bolts, hex. nuts, pin bushings, and
                                                          lock nuts (2 used) (sub. for AM714T)
Rod, connecting (M1691T) with bolts, hex. nuts, pin bushings, and
                 1782 T
         ΑM
                                (320855-
                                                            lock nuts (2 used)
          M
                  711 T
                                                          Bushing (2 used)
  7
          M
                    41 T
                                           -320854)
                                                          Bolt (special) (4 used)
                 1846 T
                                 i320855-
          M
                                                          Bolt (special) (4 used)
  8
                 2576 T
                                                          Nut, hex., 7/16" (4 used) (packed 5 in a pkg.)
          M
                                                          Key, Woodruff, 3/16" x 3/4"
  9
          26H
                    77 A
                                                          Crankshaft (M450T) with gear, Woodruff key, and dowel pin
10
          AM
                  721 T
                                           -320854j
                                 (320855-
                 3012 T
         AM
                                                          Crankshaft (M3114T) with gear, Woodruff key, and dowel pin
                 1900 A
                                                          Screw, cap, 5/16" x 3/4" (5 used)
Lock (5 used) (packed 5 in a pkg.)
          19H
11
                 4187 T
12
          L
13
          M
                    17 T
                                                          Pin, dowel
14
          L
                 4126 T
                                                          Pin, dowel (2 used)
15
          AM
                  220 T
                                                          Seal, oil (sub. for AM727T)
                   18 T
16
         M
                                                          Plate (sub. for AM728T)
17
                    19 T
         M
                                                          Gasket
18
          AM
                  724 T
                                                          Bearing, insert, rear main (standard) (2 halves)
         AM
                  725 T
                                                         Bearing, insert, rear main (.003" undersize) (2 halves)
                                                         Bearing, insert, rear main (.005" undersize) (2 halves)
         AM
                  726 T
                3168 T
         AM
                                                         Bearing, insert, rear main (.030" undersize) (2 halves)
         ΑM
                3169 T
                                                         Bearing, insert, rear main (.033" undersize) (2 halves)
19
                  715 T
         AM
                                                         Bearing, insert, connecting rod (standard) (2 halves) (2 used)
Bearing, insert, connecting rod (.003" undersize) (2 halves) (2 used)
                                          -320854)
         AM
                  716 T
                                          -320854
         AM
                  717 T
                                          -320854)
                                                         Bearing, insert, connecting rod (.005" undersize) (2 halves) (2 used)
                1783 T
                                (320855-
                                                         Bearing, insert, connecting rod (standard) (2 halves) (2 used)
Bearing, insert, connecting rod (.003" undersize) (2 halves) (2 used)
         AM.
         AM
                1784 T
                                (320855-
                                                         Bearing, insert, connecting rod (.030" undersize) (2 halves) (2 used)
Bearing, insert, connecting rod (.033" undersize) (2 halves) (2 used)
Bearing, insert, connecting rod (.033" undersize) (2 halves) (2 used)
Bearing, insert, front main (standard) (2 halves)
         AM
                3166 T
                                 320855~
         MA
                3167 T
                                 (320855-
20
         AM
                  718 T
                  719 T
         AM
                                                         Bearing, insert, front main (.003" undersize) (2 halves)
         AM
                  720 T
                                                         Bearing, insert, front main (.005" undersize) (2 halves)
         AM
                                                         Bearing, insert, front main (.030" undersize) (2 halves)
Bearing, insert, front main (.033" undersize) (2 halves)
                3170 T
         AM
                3171 T
                   16 T
21
         M
                                                         Gear (sub. for AM722T)
                  768 T
22
         L
                                                         Thrower, oil
23
         AM
                  902 T
                                                         Cover (sub. for AM931T)
                 4152 T
24
         Ĩ.
                                                         Gasket
                 4155 T
25
         L
                                                         Plate
26
         AL
                 2653 T
                                                         Seal, oil
27
         14H
                  785 A
                                                         Nut, hex., 5/16" (3 used)
28
                  303 A
                                                         Washer, lock, 5/16" (3 used)
Washer, plain (3 used)
         12H
29
                 1198 T
```

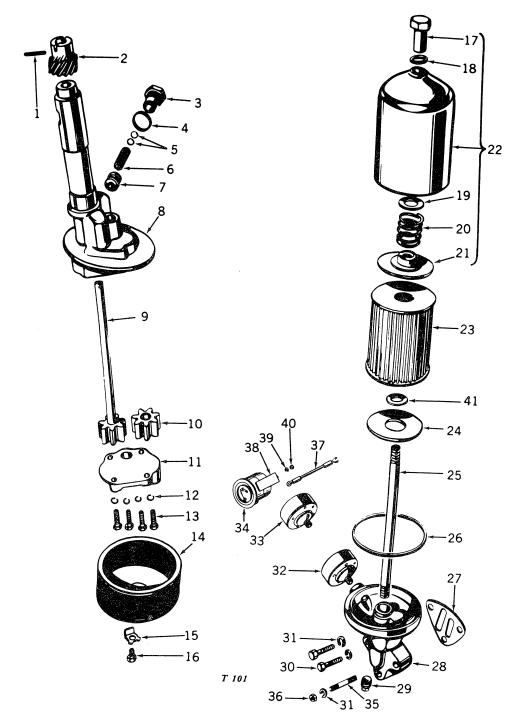
CYLINDER HEAD, VALVES, AND OPERATING PARTS



## CYLINDER HEAD, VALVES, AND OPERATING PARTS -- Continued

Key 1	Part No. AM 669 T	Serial No.	Description Can breather
2	AM 669 T 14H 807 A	( - )	Cap, breather
3	L 4183 T	\ {	Nut, hex., 7/16" (4 used) Retainer, seal (2 used)
4	M 282 T	·	Seal (2 used) (packed 2 in a pkg.)
5	AM 275 T	( -329999)	Cover (sub. for AM670T)
•	AT 10797 T	(330000-	Cover
6	AM 1000 T	- )	Wrench, spark plug
7	M 230 T	· -	Gasket (packed 5 in a pkg.)
8	24H 1219 A	( - )	Washer, plain, 7/16" x 1" x .075" (2 used)
9	M 284 T	- · · · · · · · · · · · · · · · · · · ·	Stud, rear
10	M 283 T	( - )	Stud, front
11	AM 274 T	( - )	Cap (2 used)
12	M 74 T	( - )	Screw, adjusting (special) (4 used)
13	1 <b>4H</b> 469 A	( · · · )	Nut, hex., jam, 7/16" (4 used)
14	AM 273 T	( 200	Arm, rocker, exhaust (2 used) (sub. for AM672T)
15	AM 271 T	( - )	Bracket (2 used) (sub. for AM683T)
16	AM 272 T	( - )	Arm, rocker, intake (2 used) (sub. for AM671T)
17	M 81 T	( - )	Spring
18	M 72 T	( - )	Shaft
19	M 76 T	( - )	Spring
20	B 367 R	( - )	Lock (8 used)
21	H 118 RT	( - )	Cap (4 used)
22	M 102 T	} - }	Spring (4 used)
<b>2</b> 3	M 105 T	( - )	Cup (4 used)
24 25	M 40 T M 30 T	· · ·	Guide, valve (4 used)
23	M 1528 T	-329999	Rod, push (gasoline engine) (4 used)
26	M 285 T	( =329999)	Rod, push (all-fuel engine) (4 used)
27	T 11170 T	\	Screw, cap (special) (7 used) (packed 5 in a pkg.) Washer, plain, special (7 used) (sub. for M3244T) (packed 7 in a pkg.)
28	26H 77 A	,	Key, Woodruff, 3/16" x 3/4"
<b>2</b> 9	M 13 T	} = {	Plate, thrust
30	AM 239 T	, , , , , , , , , , , , , , , , , , ,	Head, cylinder (M56T) with valve guides and expansion plug (gasoline
••		<b>,</b>	engine) (sub. for AM674T)
	AM 2115 T	( -329999)	Head, cylinder (M2340T) with valve guides and expansion plug (all-fuel engine)
	AT 10200 T	( - )	Head, cylinder (M56T) with valve guides and expansion plug
	222 20200 2	,	(high-altitude gasoline engine)
	AT 10202 T	( -329999)	Head, cylinder (M2340T) with valve guides and expansion plug
		(,	(high-altitude all-fuel engine)
31	M 460 T	( - )	Plug, expansion, 1-1/4"
32	AM 240 T	( ~ )	Gasket (packed 3 in a pkg.)
33	M 100 T	( )	Valve, intake (2 used) (sub. for AM675T)
34	M 101 T	( - j	Valve, exhaust (2 used) (sub. for AM676T)
35	M 3414 T	( - )	Follower, cam (4 used)
3 <b>6</b>	M 108 T	( - )	Plug
37	M 762 T	( - )	Bushing, camshaft, rear (sub. for AM682T)
38	AM 3631 T	( <b>~</b> )	Camshaft, with oil pump drive gear (sub. for M11T, M3908T, and AM681T)
39	M 761 T	( - )	Bushing, camshaft, front (sub. for AM677T)
40	M 112 T	( <b>-</b> )	Lock (sub. for AM680T) (2 used) (packed 3 in a pkg.)
41	19H 2284 A	( <b>-</b> )	Screw, cap, 3/8" x 7/8" (2 used)
42	M 49 T	( • )	Gear, camshaft (sub. for AM678T)
43	M 22 T	( <b>-</b> )	Ring, snap (packed 20 in a pkg.)
44	M 511 T	( - )	Screw, cap, 1/4" x 3/4" (special) (2 used)
<b>45</b>	M 1845 T	( - )	Coupling
<b>4</b> 6	M 510 T	( - )	Pin, dowel
47	M 12 T	( - )	Washer

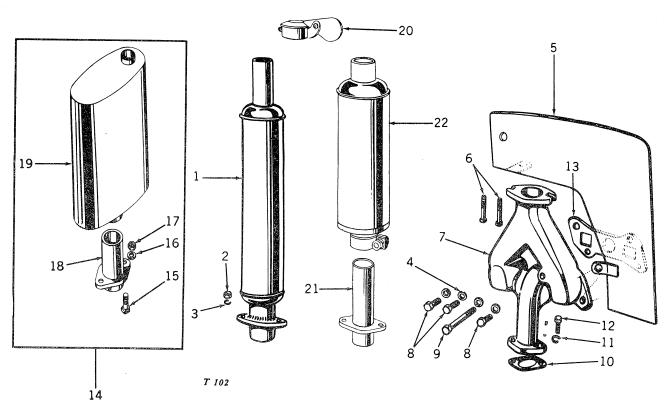
## LUBRICATING OIL PUMP AND FILTER



## LUBRICATING OIL PUMP AND FILTER -- Continued

Key	Part No.	Serial No.	Description
1	<b>25</b> H 52 A	( - )	Pin, groov-, 5/32" x 1"
2	M 75 T	( <b>-</b> 320895 <b>)</b>	Gear, drive (sub. for AM729T)
	T 186 T	(3 <b>208</b> 96 )	Gear, drive
3	L 4122 T	( - )	Plug, regulating
4	L 754 T	( - )	Gasket
5	L 4232 T	( )	Washer (approx. 2 used) (packed 3 in a pkg.)
6	L 752 T	( - )	Spring
7	L 4233 T	( - )	Piston
8	AM 730 T	( - )	Body (M38T) with idler gear shaft
9	AM 229 T	( = )	Shaft, drive (M71T) with pumping gear (sub. for AM731T)
10	M 73 T	( - )	Gear, idler (sub. for AM732T)
11	M 39 T	(	Cover (sub. for AM733T)
12	<b>12H</b> 302 A	( 📾 )	Washer, lock, 1/4" (4 used)
13	19H 1914 A	( - )	Screw, cap, 1/4" x 1" (4 used)
14	AM 230 T	( - )	Strainer (sub. for AM734T)
15	M 80 T	( - )	Lock
16	19H 2020 A	( - )	Screw, cap, 5/16" x 1/2"
17	M 94 T	( - )	Nut
18	M 93 T	( - )	Gasket
19	M 91 T	( - )	Washer (packed 2 in a pkg.)
20	M 90 T	( - )	Spring
21	M 293 T	( = )	Plate, upper sealing (sub. for AM735T)
22	AM 236 T		Case, oil filter, complete (sub. for AM738T)
23	AH 1111 RT	( - )	Element, filter (packed 4 in a pkg.)
24	M 88 T	( = 1	Plate, lower sealing
25	M 95 T	( - )	Stud
26	M 96 T	( ~ )	Gasket (packed 3 in a pkg.)
27	M 97 T	( - )	Gasket
28	M 59 T	( = )	Base (sub. for AM736T)
29	15H 604 A	( - )	Plug, drain, sq. hd., 1/4"
30	19H 1800 A	( -329999)	Screw, cap, 3/8" x 1-1/2" (3 used)
	19H 1800 A	(330000-	Screw, cap, 3/8" x 1-1/2" (2 used)
31	12H 304 A		Washer, lock, 3/8" (3 used)
32	AM 284 T	( -329999)	Gauge, oil pressure (sub. for AM737T)
33	AP 17671 H	(330000-	Sending unit, oil pressure
34	AT 10415 T	(330000- )	Gauge, oil pressure
35	T 11235 T	(330000 )	Stud
36	14H 812 A	(330000-	Nut, hex., 3/8"
37	0000000000	(330000-	Wire, lead, 4-1/2" (make from R32007R wire, R32016R spade, and
		,	R32018R eyelet from wire repair kit) (sub. for AT10437T)
38	AT 10616 T	(330000)	Strap, mounting
39	12H 295 A	(330000- )	Washer, lock, No. 10 (2 used)
40	14H 631 A	(330000-	Nut, hex., No. 10 (2 used)
$\frac{1}{41}$	M 1304 T	(330000-	Washer, plain, special (packed 2 in a pkg.)
	AM 228 T	( -320895)	Oil pump, complete (sub. for AM739T)
	AM 3014 T	(320896-	Oil pump, complete
			1 1 V 2 T T T T

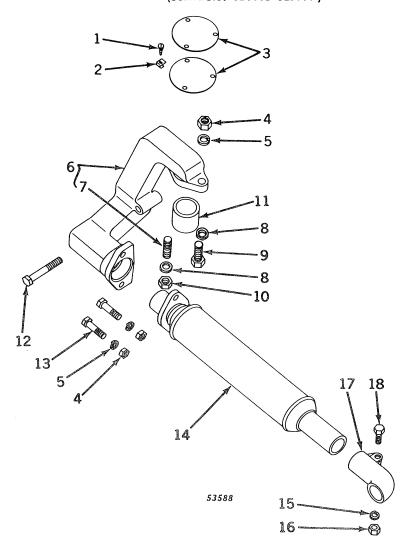
# MUFFLER AND MANIFOLD



Key	Part No.	Serial No.	Description
1	AM 364 T	( -329999)	Muffler, with mounting flange (sub. for AM625T)
	14H 813 A	( - )	Nut, hex., 7/16" (2 used)
3	12H 293 A	) = 1	Washer, lock, 7/16" (2 used)
4	L 853 T	\ _ \	Washer, plain (4 used)
2 3 4 5	AM 315 T	₹ <b>-32</b> 9999	Baffle, heat
•	AT 10917 T	(330000- )	Baffle, heat
6	19H 1740 A	( - )	Screw, cap, 7/16" x 1-3/4" (2 used)
7	M 408 T	( =329999)	Manifold (gasoline) (sub. for AM626T)
•	T 10967 T	(`330000 <del></del>	Manifold (gasoline)
	M 1526 T	( -329999)	Manifold (all-fuel) (sub. for AM1627T)
8	19H 1821 A	( -	Screw, cap, 7/16" x 1-1/4" (3 used)
9	19H 2058 A	( - )	Screw, cap, 7/16" x 3-3/4"
10	M 410 T	( - )	Gasket
11	12H 304 A	( -	Washer, lock, 3/8" (2 used)
12	19H 1731 A	( - )	Screw, cap, 3/8" x 1" (2 used)
13	M 1861 T	( - )	Gasket, manifold (sub. for M409T) (packed 3 in a pkg.)
14	AM 2218 T	( ~329999)	MUFFLER, ATTACHMENT, SPECIAL EXHAUST SILENCER
15	19H 1740 A	( - )	Screw, cap, 7/16" x 1-3/4" (2 used)
16	12H 293 A	( - )	Washer, lock, 7/16" (2 used)
17	14H 813 A	( - )	Nut, hex., 7/16" (2 used)
18	AM 2220 T	( -3 <b>2</b> 9999 <b>)</b>	Pipe, exhaust, assembly
	AT 10523 T	(330000 <b>~</b> )	Pipe, exhaust, assembly
19	AM 2219 T	`( -3 <b>2</b> 9999 <b>)</b>	Muffler
	AM 3246 T	(330000- )	Muffler, special exhaust silencer
20	AT 10610 T	( -329999)	Cover, exhaust, muffler
	AT 14300 T	(330000- )	Cover, exhaust muffler
21	AT 10523 T	(330000-	Pipe, exhaust
22	AT 10646 T	(330000- )	Muffler, with clamp
		,	

Capital letters indicate an attachment. Attachments must be listed on separate order from replacement order.

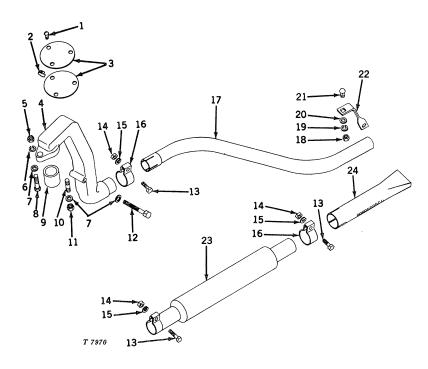
# ORCHARD MUFFLER ATTACHMENT (Serial No. 320001-329999)



Key	Pa	art No.	Ser	rial No.	Description
1	M	1093 T	(	-329999)	Screw, sheet metal, No. 10 x 5/8" (3 used)
2	M	1094 T	į	-3 <b>2</b> 9999j	Nut, speed (3 used)
3	M	1519 T	į	-3 <b>2</b> 9999)	Cover (2 used)
4	14H	813 A	(	-329999	Nut, hex., 7/16" (3 used)
5	12H	293 A	i	-3 <b>2</b> 9999)	Washer, lock, 7/16" (3 used)
6	AM	2835 T	(	-3 <b>2</b> 9999 <b>)</b>	Pipe, exhaust (M3030T) with stud
7	M	1202 T	į	-3 <b>2</b> 9999)	Stud
8	L	853 T	ý	-3 <b>2</b> 9999j	Washer, plain (special) (2 used)
9	19H	1899 A	(	-329999)	Screw, cap, 7/16" x 2"
10	L	852 T	į	-329999)	Nut, hex. (special) (packed 5 in a pkg.)
11	M	1201 T	Ì	-3 <b>2</b> 9999)	Sleeve
12	19H	1189 A	(	-329999)	Screw, cap, $7/16'' \times 3-1/4''$
13	19H	1740 A	į	-329999)	Screw, cap, $7/16$ " x 1-3/4" (2 used)
14	AM	364 T	į	-329999§	Muffler (sub. for AM625T)
15	12H	303 A	į	-3 <b>2</b> 9999j	Washer, lock, 5/16"
16	14H	785 A	į	-3 <b>2</b> 9999)	Nut, hex., 5/16"
17	M	1196 T	į	-329999 <b>)</b>	Deflector (sub. for AM1214T)
18	19H	1789 A	i	-329999\h	Screw, cap, 5/16" x 1-3/8"
• •	AM	2833 T	Ì	-3 <b>2</b> 9999)	MUFFLER ATTACHMENT, ORCHARD, LESS MUFFLER

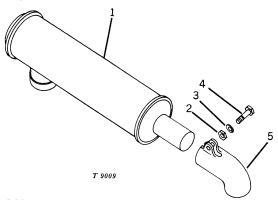
Capital letters indicate an attachment. Attachments must be listed on separate order from replacement order.

## REAR EXHAUST ASSEMBLY



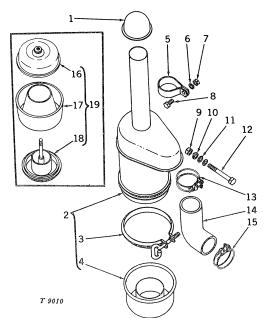
Key	Part No.	Serial No.	Description
1	M 1093 T	( -329999)	Screw, sheet metal, No. 10 x 5/8" (3 used)
	M 1094 T	( - )	Nut, speed (3 used)
2 3	M 1519 T	( <b>-32</b> 9999)	Cover (2 used)
	M 1519 T	(330000-	Cover (1 used)
4	AM 2922 T	( <b>-</b> 329999)	Pipe, exhaust (M3115T) with stud
	AT 11039 T	(330000 <b>- )</b>	Pipe, exhaut (T11007T) with stud
5	14H 813 A	( = )	Nut, hex., 7/16"
6	12H 293 A	( - )	Washer, lock, 7/16"
6 7	L 853 T	( - )	Washer, plain, special (3 used)
8	19H 1899 A	( - <b>)</b>	Screw, cap, 7/16" x 2"
8 9	M 1201 T	<b>∂ -32</b> 9999 <b>∫</b>	Sleeve
	T 11210 T	(330000- )	Sleeve
10	M 1202 T	( ~ )	Stud
11	L 852 T	( - )	Nut, special
12	19H 1189 A	(	Screw, cap, 7/16" x 3-1/4"
13	19H 1849 A	( •	Screw, cap, $5/16$ " x 1-1/4" (3 used)
14	14H 785 A	( - )	Nut, hex., 5/16" (3 used)
15	12H 303 A	( ~ )	Washer, lock, 5/16" (3 used)
16	M 3119 T	( - )	Clamp (2 used)
17	M 3116 T	( - )	Tube, exhaust
18	14H 812 A	( - )	Nut, hex., 3/8"
19	12H 304 A	( - )	Washer, lock, 3/8"
20	24H 1303 A	( ~ )	Washer, plain, 13/32" x 11/16" x .060"
21	3H 1519 A	<b>.</b> - )	Bolt, carriage, 3/8" x 1"
22	M 3118 T	( - S	Bracket
<b>2</b> 3	AT 203 T	( - j	Muffler
24	M 3117 T	· ( • )	Pipe, tail

# HORIZONTAL MUFFLER ATTACHMENT (Serial No. 330000-up)



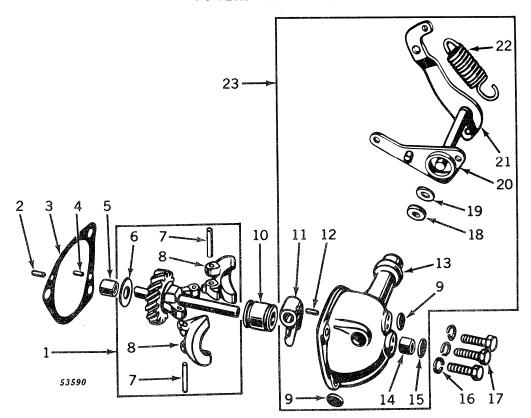
Key	Part No.	Serial No.	Description
1	AT 10899 T	(330000-	Muffler
2	<b>14H</b> 785 A	(330000-	Nut, hex., 5/16"
3	12H 303 A	(330000 <sub>-</sub> )	Washer, lock, 5/16"
4	19H 1789 A	(330000 <b>-</b> )	Screw, cap, 5/16" x 1-3/8"
5	M 3403 T	(330000-	Deflector, exhaust
• •	AT 10898 T	(330000-	MUFFLER ATTACHMENT, HORIZONTAL

#### AIR CLEANER



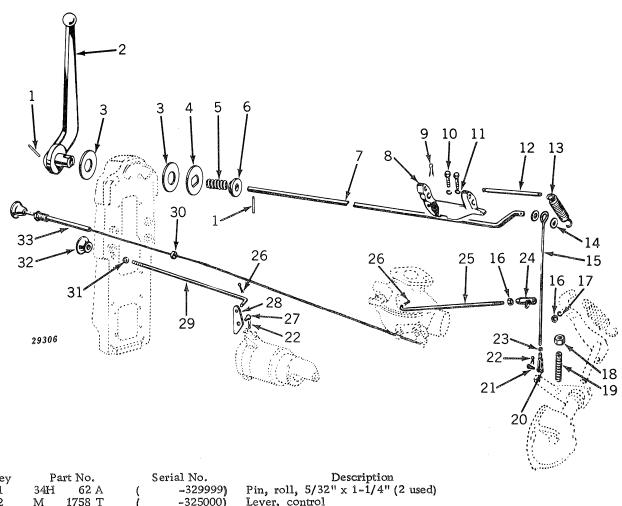
Key	Part No.	Serial No.	Description
1	AM 371 T	( 59	) Cap (sub. for AM467T)
2	AT 10831 T	. · ·	Air cleaner, complete (sub. for AM3527T)
3	AB 1629 R	( -	) Clamp
4	AM 468 T	( 50	Cup (sub. for AM465T)
4 5	M 3058 T	(	) Clamp
6	<b>12H</b> 303 A	( 60	Washer, lock, 5/16"
7	14H 785 A	<u>(</u> =	Nut, hex., 5/16"
8	19H 1900 A	(	) Screw, cap, 5/16" x 3/4"
9	14H 812 A	( ==	Nut, hex., 3/8"
10	12H 304 A	(	Washer, lock, 3/8"
11	24H 1303 A	( 800	) Washer, plain, 13/32" x 11/16" x .060" (2 used)
12	19H 2023 A	(	) Screw, cap, 3/8" x 3-1/4"
13	AR 21840 R	( =	Clamp, upper (sub. for M2392T)
14	M 412 T	( -	) Hose
15	AR 21840 R	( ===	Clamp, lower (sub. for M2393T)
16	AT 16840 T	(	Cover assembly (sub. for AM3773T)
17	AM 3772 T	(	) Body assembly
18	AT 16841 T	(	Sleeve assembly (sub. for AM3774T)
19	AT 16837 T	(	) PRE-CLEANER ATTACHMENT (sub. for AM3672T)
Capit	al letters indicate ar	attachment.	Attachments must be listed on separate order from replacement order.
West Visited in the Control			

## GOVERNOR ASSEMBLY



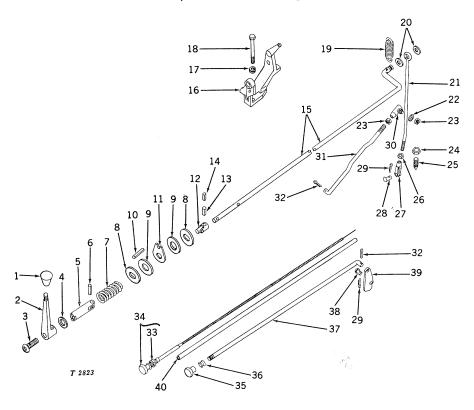
Key	Part No.	Serial No.	Description
1	AM 297 T	( = )	Shaft (M273T) with weight carrier, thrust washer, gear, and weights (sub. for AM745T)
2	L 4129 T	( - )	Pin, dowel, long
3	M 276 T	( - )	Gasket (packed 2 in a pkg.)
	L 4128 T	( - )	Pin, dowel, short (packed 3 in a pkg.)
<b>4</b> 5	L 4266 T	( - )	Bushing
6	L 4177 T	( - )	Washer, thrust (packed 3 in a pkg.)
7	L 4188 T	( - )	Pin (2 used) (packed 2 in a pkg.)
8	M 275 T	( - )	Weight (2 used) (sub. for AM743T) (packed 2 in a pkg.)
8 9	30H 7A	( - )	Plug, expansion, 5/8" (2 used)
10	AL 2691 T	( - )	Bearing, thrust, with bushings
11	L 4158 T	( - )	Fork
12	25H 50 A	( ~ )	Pin, groov-, 5/32" x 3/4"
13	AM 1792 T	· ( - )	Case, governor (M1709T) with bushings and front expansion plug
14	L 4265 T	( - )	Bushing
15	30H 9A	( - )	Plug, expansion, 3/4"
16	12H 304 A	( - )	Washer, lock, 3/8" (3 used)
17	19H 1732 A	( - )	Screw, cap, 3/8" x 1-1/4" (3 used)
18	L 4176 T	( 55	Seal
19	L 4183 T	( - )	Retainer
20	AM 295 T	( - )	Lever
21	AM 3 <b>451 T</b>	( - )	Lever and shaft assembly
22	L 4197 T	( - )	Spring (packed 3 in a pkg.)
23	AM 3577 T	( - )	Case, governor (M1709T) with lever assembly

# THROTTLE, CHOKE AND STARTER CONTROLS (Serial No. 320001-329999)



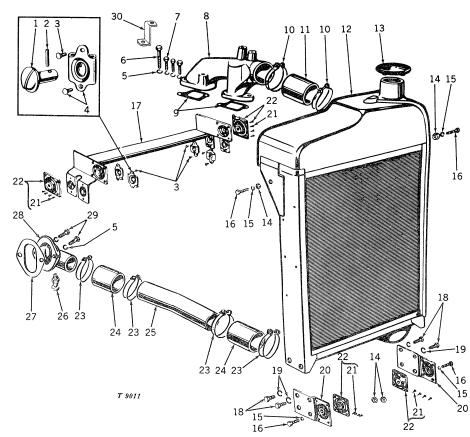
Key	Pa	art No.	Serial No.	Description
1	34H	62 A	( =329999)	Pin, roll, $5/32$ " x $1-1/4$ " (2 used)
2	M	1758 T	( -325000)	Lever, control
	M	4324 T	(3 <b>25</b> 001–329999)	Lever, control
3	M	1860 T	( -3 <b>2</b> 9999)	Disk, friction (2 used) (packed 4 in a pkg.)
4	M	1859 T	( -329999)	Washer, thrust
5	M	1858 T	( -329999)	Spring
6	M	1857 T	( -3 <b>2</b> 9999 <b>)</b>	Washer, retaining
7	M	1855 T	( <b>-32</b> 9999)	Rod, control
8	$\mathbf{T}$	10906 T	( -3 <b>2</b> 9999)	Bracket (sub. for M1061T and AM492T)
9	11H	236 A	( -329999)	Pin, cotter, 1/8" x 1"
10	19H	2127 A	( -329999)	Screw, cap, 5/16" x 7/8" (2 used)
11	12H	303 A	( -329999)	Washer, lock, 5/16" (2 used)
12	M	280 T	( -329999)	Anchor
13	L	4197 T	( –329999)	Spring (packed 3 in a pkg.)
14	24H	1325 A	( -329999)	Washer, "plain, 15/32" x 59/64" x .060" (2 used)
15	M	278 T	( -329999)	Rod, governor, connecting
16	14H	860 A	( -329999)	Nut, hex., 1/4" (2 used)
17	12H	302 A	( -329999)	Washer, lock, 1/4"
18	14H	611 A	( -3 <b>2</b> 9999)	Nut, hex., jam, 5/16"
19	22H	684 A	( =329999)	Screw, set, 5/16" x 1-3/4"
20	L	987 T	( <b>-</b> 329999§	Yoke
21	L	985 T	( -329999 <b>)</b>	Pin (packed 2 in a pkg.)
22	11H	231 A	( =329999)	Pin, cotter, 1/16" x 1" (2 used)
23	14H	631 A	( -329999 <b>)</b>	Nut, hex., No. 10
24	AL	2096 T	( <b>-</b> 329999 <b>)</b>	Joint, ball
25	M	277 T	( <b>-32</b> 9999)	Rod, carburetor connecting
26	11H	<b>2</b> 33 A	( -3 <b>2</b> 9999)	Pin, cotter, 3/32" x 1/2" (2 used)
27	18	80254	( <b>-32</b> 9999 <b>)</b>	Pin furnished by John Deere Waterloo Tractor Works
28	M	18 <b>6</b> 3 T	( <b>-32</b> 9999)	Lever
29	M	1864 T	( <b>-32</b> 9999)	Rod, starter
30	14H	774 A	( -329999 <b>)</b>	Nut, hex., jam, 3/8"
31	M	302 T	} <b>-32</b> 9999∳	Grommet, rubber
3 <b>2</b>	M	2544 T	( <b>-</b> 3 <b>2</b> 9999)	Knob
33	AM	1799 T	( <b>-32</b> 9999)	Control, choke

# THROTTLE, CHOKE, AND STARTER CONTROLS (Serial No. 330000-up)



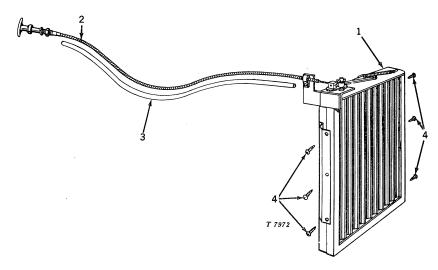
Key	Part No.	Serial No.	Description
1	T 10342 T	(330000-	Knob
2	T 12607 T	(330000-	Lever, speed control (sub. for T10904T)
3	M 3057 T	(330000-	Screw, cap, socket head, special
4	T 11148 T	(330000-	) Washer, thrust
5	T 10905 T	(330000-	) Shaft, universal
6	34H 104 A	(330000-	Pin, roll, 1/4" x 1-3/8"
7	T 12606 T	(330000∞	Spring (sub. for T10903T) (packed 2 in a pkg.)
8	M 1859 T	(330000-	) Washer, thrust (2 used)
9	M 1860 T	(330000∞	Disk, friction (2 used) (packed 4 in a pkg.)
10	T 11534 T	(330000=	Pin, groov-, special (sub. for 34H105A)
11	T 10297 T	(330000-	Plate, friction
12	AT 10757 T	(330000-	) Joint, universal
13	34H 58 A	(330000∞	Pin, roll, 5/32" x 7/8"
14	34H 28 A	(330000-	Pin, roll, 3/32" x 7/8"
15	T 11193 T	(330000-	) Rod, control
16	T 10906 T	(330000-	Bracket
17	12H 303 A	(330000-	Washer, lock, 5/16" (2 used)
18	19H 2127 A	(330000-	Screw, cap, 5/16" x 7/8" (2 used)
19	L 4197 T	(330000-	Spring (packed 3 in a pkg.)
20	24H 1325 A	(330000-	Washer, plain, 15/32" x 59/64" x .060" (2 used)
21	M 278 T	(330000-	Rod, governor connecting
22	12H 302 A	(330000-	) Washer, lock, 1/4"
23	14H 860 A	(330000-	Nut, hex., 1/4" (2 used)
24	14H 611 A	(330000-	Nut, hex., jam, 5/16" Screw, set, 5/16" x 1-3/4"
25	22H 684 A	(330000-	Nut, hex., No. 10
26	14H 631 A L 987 T	(330000 <del>-</del> (330000-	Yoke
27 28	L 987 T L 985 T	(330000-	) Pin (packed 2 in a pkg.)
29	11H 231 A	(330000=	Pin, cotter, 1/16" x 1" (2 used)
30	AL 2096 T	(330000-	Joint, ball
31	M 277 T	(330000-	Rod, carburetor connecting
32	11H 233 A	(330000-	Pin, cotter, 3/32" x 1/2" (2 used)
33	14H 774 A	(330000-	Nut, hex., jam, 3/8"
34	AM 1799 T	(330000~	) Control, choke, with nut
35	M 2544 T	(330000-	) Knob
36	T 10610 T	(330000-	) Grommet
37	T 10437 T	(330000-	) Rod, starter
38	1880254	(330000-	) Pin (order from JDWTW)
39	M 1863 T	(330000-	) Lever
40	T 10859 T	(330000-	) Loom, choke cable

## RADIATOR AND ASSOCIATED PARTS



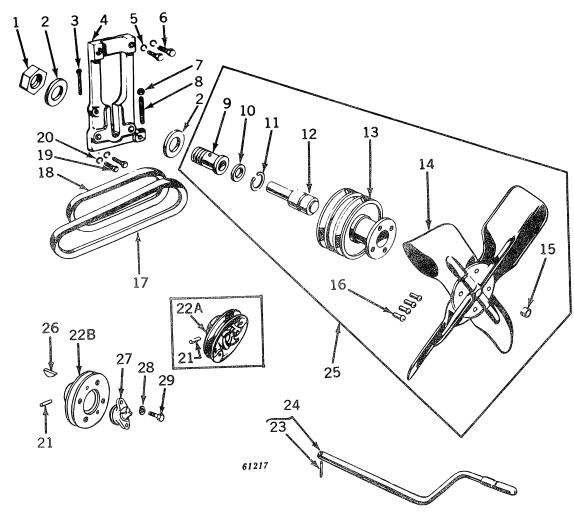
Key	Part No.	Serial No.	Description
1	M 315 T	( - )	Stud, fastener, short (for rigid receptacle) (9 used) (packed 2 in a pkg.)
	M 322 T	( - )	Stud, fastener, long (for floating receptacle) (2 used) (packed 2 in a pkg
2	M 316 T	( ,	Pin, cross (11 used) (packed 2 in a pkg.)
3	16H 87 A	(	Rivet, ctsk. hd., 1/8" x 1/4" (24 used)
4	AM 635 T	( - )	Receptacle, rigid, with rivets (10 used)
	AM 636 T	( - )	Receptacle, floating, with rivets (2 used)
5	12H 304 A	( = )	Washer, lock, 3/8" (6 used)
6	19H 1944 A	( - )	Screw, cap, 3/8" x 2-3/4"
7	19H 1731 A	( - 1	Screw, cap, 3/8" x 1" (3 used) (gasoline engine)
	19H 1731 A	( -329999)	Screw, cap, 3/8" x 1" (2 used) (all-fuel engine)
	19H 1139 A	( -329999)	Screw, cap, 3/8" x 1-1/8" (1 used) (all-fuel engine)
8	AM 638 T	· - 5	Manifold, outlet (M1520T)
9	M 262 T	( <u> </u>	Gasket (2 used) (packed 2 in a pkg.)
10	AR 21840 R	( = )	Clamp (2 used) (sub. for AL20103T)
11	M 263 T	( - )	Hose
12	AM 1771 T	( -3 <b>2</b> 9999)	Radiator
	AT 10832 T	(330000- )	Radiator
13	AL 2275 T	( - )	Cap, radiator
14	14H 786 A	( - )	Nut, hex., 1/4" (4 used)
15	12H 302 A	( - )	Washer, lock, 1/4" (4 used)
16	19H 1791 A	( - )	Screw, cap, 1/4" (4 used)
17	AM 2852 T	( -329999)	Support, upper radiator, with radiator mounting cushions and sheet
		•	metal receptacles
	AT 10693 T	(330000-	Support, upper radiator, with radiator mounting cushions and sheet
		, ,	metal receptacles
18	19H 1900 A	( - )	Screw, cap, 5/16" x 3/4" (4 used)
19	<b>12H</b> 303 A	( - j	Washer, lock, 5/16" (4 used)
20	AM 298 T	( ~ )	Bracket, with cushion (2 used)
21	16H 173 A	( )	Rivet, flat head, 5/32" x 3/8" (16 used)
22	AM 640 T	( - j	Cushion, with rivet (4 used)
<b>2</b> 3	AR 21840 R	( - )	Clamp (4 used) (sub. for AL20104T)
24	L 4576 T	( - j	Hose (2 used)
<b>2</b> 5	M 265 T	( - )	Tube
26	AM 2780 T	( - )	Cock, drain
27	M 264 T	( - )	Gasket
28	M 2946 T	( - )	Elbow
29	19H 1732 A	( - )	Screw, cap, 3/8" x 1-1/4" (2 used)
30	M 1527 T	( <b>-329999</b> )	Bracket, front starting tank (all-fuel engine)

# RADIATOR SHUTTER ATTACHMENT



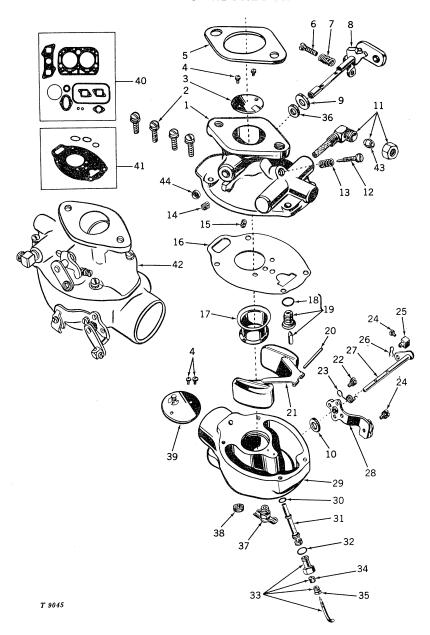
Kev	Part l	No.	Serial No.	Description
1 '	AM 20	57 T	( - )	Radiator shutter assembly
2	AM 20	58 T	( - )	Control, radiator shutter
3	M 22	79 T	( <b>-</b> )	Loom, shutter control
4	M 10	93 T	· • )	Screw, shutter assembly to radiator assembly, No. 10 x 5/8"
			•	self-tapping sheet metal screw (6 used)

# FAN ASSEMBLY



Key	Part No.	Serial No.	Description
1	14H 488 A	( - )	Nut, hex., jam, fan to fan bracket
2	M 2397 T	( - )	Washer, fan to fan bracket (2 used)
3	11H 237 A	(	Pin, cotter, fan shaft, 1/8" x 2"
4	M 1803 T	( - )	Bracket, fan
5	12H 304 A	( - )	Washer, lock, 3/8" (2 used)
6	19H 1731 A	( - )	Screw, cap, 3/8" x 1" (2 used)
7 8 9	14H 611 A	( - )	Nut, hex., jam, 5/16"
8	<b>22H</b> 684 A	( )	Screw, set, 5/16" x 1-3/4"
		( - )	Sleeve, bracket
10		( - )	Washer, rubber
11		( - )	Ring, snap
12		( - )	Shaft, bearing assembly
<b>1</b> 3		( - )	Hub and pulley assembly
14		( - )	Blade assembly, fan
15		( - )	Cap, front
16		( - )	Rivet (4 used)
17	M 1900 T	( - )	Belt, fan
18	M 1862 T	( - )	Belt, generator
19	19H 1740 A	( - )	Screw, cap, 7/16" x 1-3/4" (2 used)
20	12H 293 A	( - )	Washer, lock, 7/16" (2 used)
21	34H 120 A	( - )	Pin, roll, 5/16" x 2"
22A	M 1766 T	( -322509)	Pulley, fan drive
<b>2</b> 2B	M 4341 T	(322510- )	Pulley, fan drive
<b>2</b> 3	M 1437 T	( -322509)	Pin, starting crank
24	AT 237 T	( -322509)	Crank, with pin
	AM 3844 T	(322510-	Crank, with pin
25	AM 1810 T	( - )	Fan assembly, complete
26	26H 20 A	(322510- )	Key, Woodruff, 3/16" x 1"
27	M 4150 T	(322510- )	Jaw, starting crank
28	12H 11 A	(32 <b>2510-</b> )	Washer, lock, 3/8" (2 used)
29	19H 1732 A	(322510-	Screw, cap, $3/8" \times 1-1/4"$ (2 used)

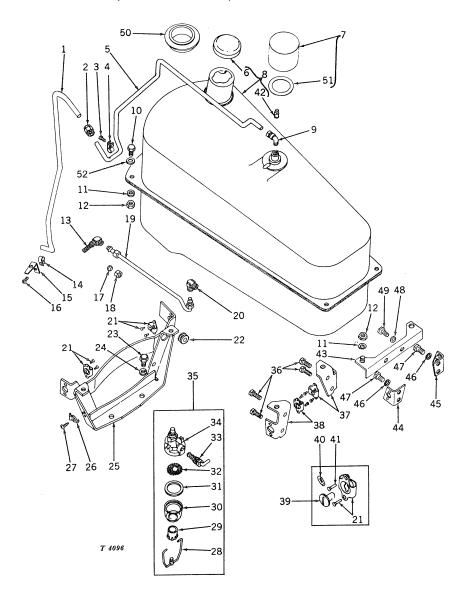
## CARBURETOR



#### CARBURETOR -- Continued

Key 1	Part No. 227-1060	Serial No.	Description Body, carburetor assembly (gasoline)
	227-1257	( -329999)	Body, carburetor assembly (all-fuel)
2	15-A 85	( - )	Screw, with lock washer, No. 12 x 3/4", fill. hd. (4 used)
3	14-213	( - )	Fly, throttle
4	15-483 **	( - )	Screw, with lock washer, No. 6 x 1/4" (4 used)
5	M 410 T	( - )	Gasket, carburetor to manifold
6	21H 977 A	( - )	Screw, throttle adjusting, No. 8 x 3/4", fill. hd.
7	R 10104 R‡	( - )	Spring, throttle adjusting stop screw (sub. for 24-262)
8	13-831 **	( - )	Shaft, throttle
9	55-261 †*	( - )	Retainer, throttle shaft seal (packed 2 in a pkg.)
10	44-38 †*	( - )	Packing, choke shaft (packed 5 in a pkg.)
11	67-523	( ~ )	Elbow and strainer assembly, fuel, with ferrule and brass nut
12 13	43-33 **	( ~	Needle, idle adjusting
13 14	24-340 †* 49-285 <b>†</b> *		Spring, idle adjusting needle
15		( )	Jet, idle
13	49-218 † 49-145 *	-329999	Jet, economizer (gasoline)
16	16-A41	( =369999)	Jet, economizer (all-fuel) Gasket, carburetor body to bowl (packed 5 in a pkg.)
17	46-A11	} {	Venturi
18	10000000	·	Gasket, float valve seat (order No. 16-654 gasket set)
19	AT 17437 T**	(	Float valve, seat and gasket assembly (sub. for 233-543)
<b>2</b> 0	R 10211 R†*	\	Shaft, float (sub. for 32-16)
21	30-739	} - {	Float and lever assembly (sub. for 30-631)
22	21H 996 A	( - )	Screw, mach., No. 8 x 3/8" (sub. for 15-A93 and AR10303R)
	12H 290 A	( = )	Washer, lock, No. 8
<b>2</b> 3	24-A3 <b>†*</b>	( - )	Spring, choke return
24	21H 971 A	( - )	Screw, with lock washer, No. 8 x 5/16", fill. hd. (2 used)
25	28-49	( 657	Swivel, choker
26	R 10185 R	( 044	Cotter, choker swivel, hair pin (sub. for 82-16)
27	AT 17926 T	( - )	Shaft, choker (includes one 21H971A, one 28-49, and one 82-16) (sub for 26-666)
28 <b>29</b>	29-538 10 <b>-2</b> 991	} = }	Bracket, choker (includes one 21H996A and one 12H290A)
30		)	Bowl, carburetor Gasket, main nozzle (order No. 16-654 gasket set)
31	47-288	} _ {	Nozzle, main (gasoline)
	47-380	( -339999)	Nozzle, main (all-fuel)
3 <b>2</b>		( - )	Gasket, load needle seat (order No. 16-654 gasket set)
33	43-613	( - )	Needle, main adjusting, seat, packing, and packing retainer
		,	assembly (gasoline)
	<b>4</b> 3 <b>-658</b>	( -329999)	Needle, main adjusting, seat, packing, and packing retainer
			assembly (all-fuel)
34	44-51 †	( - )	Packing, load adjusting needle
35	55-285	( "	Retainer, load adjusting needle packing
36	44-27 **	( - )	Packing, throttle shaft
37	AR 10075 R	( - )	Cock, drain (sub. for 87-3)
38 39	95-78 27 540	(	Strainer, gasoline drain
40	27-540 AM 808 T		Fly, choker
41	AM 808 T 16-654 **	( - )	Gasket set for engine tune-up
42	AM 366 T		Gasket set for carburetor Carburetor, complete (gasoline engine) (sub. for AM771T)
75.64	AM 1613 T	( -329999)	Carburetor, complete (gasoffine engine) (sub. for AM1711)  Carburetor, complete (all-fuel engine) (sub. for AM1639T)
43	L 587 T	200000	Ferrule, fuel line (2 used)
44	R 10134 R	) 1	Plug cup, throttle shaft hole (gasoline only) (sub. for 55-358)
• •	286-765	( - <b>)</b>	Repair kit for gasoline carburetor, includes all part Nos. followed by a dagger (†)
• •	286-969	( -3 <b>2</b> 9999)	Repair kit for all-fuel carburetor, includes all part Nos. followed
			by an asterisk (*)

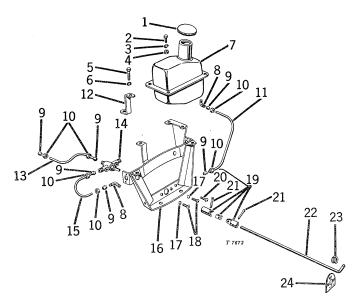
## FUEL TANK, FUEL FILTER, AND ASSOCIATED PARTS



#### FUEL TANK, FUEL FILTER, AND ASSOCIATED PARTS -- Continued

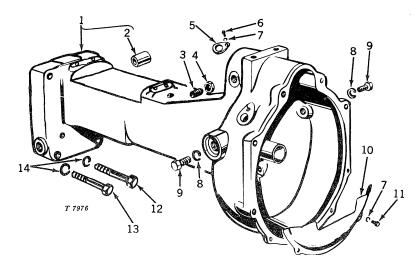
```
Key
           Part No.
                                Serial No.
                                                                    Description
               4400 T
        M
                             (325108-
                                                   Tube, vent drain
               3995 T
                             (325108-
 2
        ΑM
                                                   Union
                             (325108-
 3
        M
               2308 T
                                                   Screw, sheet metal, No. 8 x 1/2"
               4404 T
                             (325108–
        M
                                                   Clamp, tube
               4399 T
 5
                             i325108-
        M
                                                   Tube, vent
 6
        AF
              2914 R
                             (325108-
                                                   Cap, filler (sub. for AM3992T)
                                                   Cap (sub. for AM2307T)
 7
              3892 T
                                     -325107)
        AM
 8
        AT
             10222 T
                                     -329999)
                                                   Tank, fuel, with filler cap and pipe plug (sub. for AM2359T and
                                                     AM3993T)
                            (330000-
        AT 10710 T
                                                   Tank, fuel, with filler cap and pipe plug
 9
        AM
               234 T
                             (325108-
                                                   Elbow, assembly
                                                   Screw, cap, 5/16" x 5/8" (4 used)
10
        19H
              1813 A
                                      -329999)
                                                   Screw, cap, 5/16" x 5/8" (3 used)
Washer, lock, 5/16" (4 used)
        19H 1813 A
                             (330000∞
11
        12H
                303 A
                                                   Nut, hex., 5/16" (4 used)
Strainer and elbow assembly
12
        14H
                785 A
            67-523
13
                             (325108-
        AM 3994 T
14
                                                   Clamp, tube, with speed nut
15
        M
               4402 T
                             (325108-
                                                   Bracket, tube support
             27182 R
                             (325108-
                                                   Screw, sheet metal, No. 8 x 1/2" (sub. for T291T)
16
        R
17
                587 T
                                                   Ferrule (2 used)
                588 T
18
                                                   Nut (2 used) (packed 5 in a pkg.)
        L
19
        AM
               1817 T
                                                   Line, fuel, with sleeves
              2730 T
20
        AL
                                                   Elbow
                635 T
21
        AM
                                                   Receptacle, rigid, with rivets (10 used)
                                                   Receptacle, floating, with rivets (2 used)
        AM
                636 T
22
               1916 T
        M
                                                   Grommet, rubber
                                                  Screw, cap, 3/8" x 1" (2 used)
Washer, lock, 3/8" (2 used)
Bracket, front (sub. for AM1812T)
        19H
23
              1731 A
24
        12H
                304 A
                                     -329999i
              3437 T
25
        ΑM
        AT 10691 T
                            (330000-
                                                   Bracket, front
26
        R
              10188 R
                                                   Clip (sub. for 29-81)
                                                   Screw, sheet metal, No. 8 x 1/2"
27
        M
               2308 T
28
              2606 T
        ΑM
                                                   Clamp, with stud
29
               2773 T
                                                   Nut, thumb
30
        M
               3340 T
                                                   Bow1
                886 T
31
        L
                                                   Gasket (packed 10 in a pkg.)
                885 T
32
                                                   Screen
              2607 T
33
        AM
                                                   Valve, shut-off
34
        AM
               2608 T
                                                   Body
              3100 T
35
        ΑM
                                                   Fuel filter assembly
                                                   Screw, special (4 used)
36
        M
                377 T
                                     -329999)
                                                   Bracket, right rear, with stud receptacle
                                     -329999j
37
        AM
               1815 T
                                     -329999j
38
               1814 T
        AM
                                                   Bracket, left rear, with stud receptacle
                315 T
                                                   Stud, fastener, short, rigid receptacle (9 used) (packed 2 in a pkg.)
39
        M
                                                  Stud, fastener, long, floating receptacle (2 used) (packed 2 in a pkg.)
Pin, cross (12 used) (packed 2 in a pkg.)
Rivet, 1/8" x 1/4" (24 used)
                322 T
        M
40
        M
                316 T
41
                 87 A
        16H
                253 A
                                                   Plug, pipe, 1/8"
Bracket, rear, fuel tank (sub. for T10308T)
Bracket, left rear, with stud receptacle
42
        15H
                                      -324107)
        AT
             10738 T
                             (330000-
43
44
        AT 10761 T
                             1330000-
                             (330000-
                                                   Bracket, right rear, with stud receptacle
45
        AT 10762 T
                                                   Washer, lock, 5/16" (4 used)
46
        12H
               303 A
                             (330000-
                                                  Screw, cap, 5/16" x 3/4" (4 used)
Washer, lock, 3/8" (2 used)
Screw, cap, 3/8" x 3/4" (2 used)
Collar, fuel tank
        19H
              1900 A
                             (330000-
47
48
        12H
                304 A
                             (330000-
        19H
              1936 A
                             (330000-
49
50
             11034 T
                             (330000-
        Т
             16055 T
51
                                     -325107
                                                   Gasket
        24H 1122 A
                             (330878-
                                                   Washer, 3/8" \times 7/8" \times .075" (2 used)
```

## ALL-FUEL ATTACHMENT (Serial No. -329999)



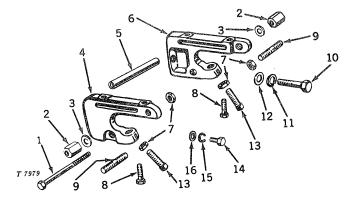
Key	Part No.	Serial No.	Description
1	AL 2275 T	( –329999)	Cap, filler
2	19H 1813 A	( -329999)	Screw, cap, 5/16" x 5/8" (4 used)
3	12H 303 A	( -329999)	Washer, lock, 5/16" (4 used)
	14H 785 A	( -329999)	Nut. hex., 5/16" (4 used)
Ξ.	19H 1139 A	( -329999)	Screw, cap, 3/8" x 1-1/8"
4 5 6	12H 304 A	329999	Washer, lock, 3/8"
	AM 1619 T	-329999)	Starting tank assembly (sub. for AM1628T)
8	AL 2730 T	-329999)	Elbow assembly (2 used)
7 8 9	L 587 T	-329999	Ferrule, three-way valve (6 used)
10	L 588 T	-329999)	Nut, three-way valve (6 used) (packed 5 in a pkg.)
11	AM 2143 T	-329999)	Line, fuel, with ferrules
12	M 1527 T	-329999)	Bracket, front
13	AM 2144 T	-329999)	Line, fuel, with ferrules
		( -329999)	Valve, three-way, with three ferrules, three nuts, and yoke assembly
14	AM 1621 T	( \$329999	(includes one AM1642T) (sub. for AM1629T)
15	AM 2142 T	( -329999)	Line, fuel, with ferrules
16	AM 3438 T	-329999)	Support, fuel tank front, with sheet metal lock receptacles
17	12H 302 A	( -329999)	Washer, lock, 1/4" (2 used)
		( -329999)	Screw, mach., 1/4" x 3/8" (2 used)
18		-329999	Yoke assembly
19		( =329999)	Screw, mach., No. 6 x 1/2"
20	21H 1066 A	( -329999)	Pin, cotter, 1/8" x 3/4" (2 used)
21	11H 211 A	( -329999)	
22	M 1535 T		Rod, control
<b>2</b> 3	M 1536 T	( -329999)	Grommet  Paralarmenia on instrument panel
24	M 1541 T	( -3 <b>2</b> 9999)	Decalcomania on instrument panel

## CENTER FRAME ASSEMBLY



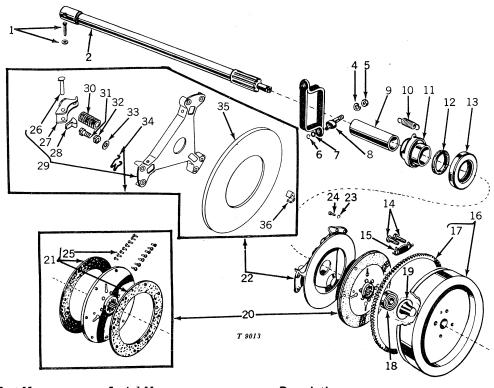
Key 1	Part No. AT 10863 T	Serial No.	Description ) Frame, center (T11006T) with clutch throw-out bearing carrier sleeve and clutch control shaft bushing (sub. for AM3121T)
2	M 3581 T	( -	) Bushing
3	L 4168 T	( w	) Screw, set, special
4	14H 821 A	( ==	Nut, hex. jam, 5/8"
5	L 689 T	( 200	Cover
6	21H 1144 A	( 652	) Screw, mach., 1/4" x 1/2"
7	12H 302 A	( 657	Washer, lock, 1/4" (3 used)
8	12H 236 A	( 853	Washer, lock, 3/4" (2 used)
9	19H 1768 A	( 550	) Screw, cap, 3/4" x 2" (2 used)
10	M 28 T	( 650	Cover
11	19H 1227 A	( 229	Screw, cap, 1/4" x 1/2" (2 used)
12	19H 2133 A	( ==	Screw, cap, 5/8" x 4-1/2"
13	19H 2124 A	( e	Screw, cap, 5/8" x 4-1/4" (2 used)
14	12H 294 A	( •	Washer, lock, 5/8" (2 used)

#### IMPLEMENT ATTACHING BRACKETS



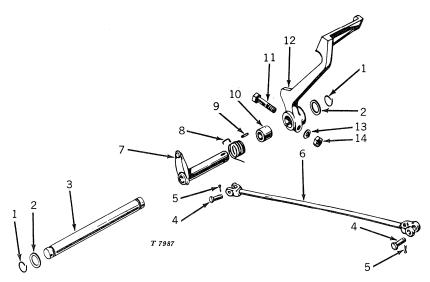
Key		rt No.		Serial No.		Description 4/21	
1		4226 A	(	855	)	Bolt, mach., 1/2" x 6-1/2"	
2	AA	4963 R	(	en	)	Nut (2 used)	
3	M	1554 T	(	-	)	Washer (2 used)	
4	M	1397 T	į	400	j	Bracket, implement mounting, right (sub. for AM1390T	7)
5	M	1399 T	į	-	)	Spacer (S)	
6	M	1398 T	(	69	)	Bracket, implement mounting, left (sub. for AM1391T)	
7	14H	821 A	į	400	j	Nut, hex. jam, 5/8" (4 used)	
8	19H	1899 A	(	100	)	Screw, cap, 7/16" x 2" (4 used)	
9	M	1400 T	į (	ent	Ď	Stud (2 used)	
10	19H	2133 A	(	also .	)	Screw, cap, 5/8" x 4-1/2"	
11	12H	294 A	(		)	Washer, lock, 5/8"	
12	24H	1375 A	i	, su	j	Washer, plain, $11/16$ " x $1-1/8$ " x .060" (2 used) (S)	
13	22H	255 A	į	•	ĺ	Screw, set, 5/8" x 2-1/2" (2 used)	-
14	19H	1822 A	ì		j	Screw, cap, 7/16" x 1"	
15	12H	293 A	ì		í	Washer, lock, 7/16"	
16	24H	1325 A	Ì		j	Washer, plain, 15/32" x 59/64" x .060" (U)	

# CLUTCH, PROPELLER SHAFT AND FLYWHEEL



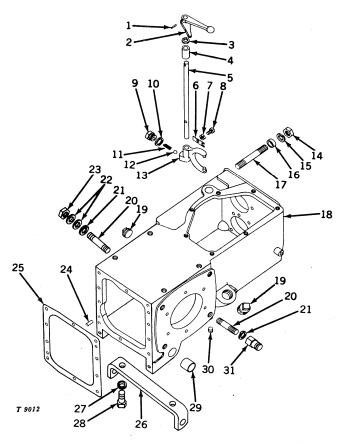
Key	Part No.	Serial No.	Description
1	AM 1513 T	( - )	Pin and washer
2	AM 2675 T	( - )	Pin and washer
3	M 1842 T	( - )	Yoke, throw-out
4	12H 301 A	( - <b>)</b>	Washer, lock, 1/2"
5	14H 809 A	( - )	Nut, hex., 1/2"
6	M 331 T	` - <b>`</b>	Ring, snap (packed 2 in a pkg.)
7	L 853 T	( - )	Washer
8	AM 320 T	( - )	Cam
9	M 217 T	( - )	Sleeve (sub. for AM644T)
10	M 226 T	( - )	Spring
11	M 57 T	( - )	Carrier (sub. for AM645T)
12	M 225 T	( - )	Washer, felt
13	AL 2116 T	( - )	Bearing, throw-out
14	19H 1262 A	( - )	Screw, cap, 1/2" x 1-3/8" (4 used)
15	M 23 T	( <b>- )</b>	Lock (2 used) (packed 2 in a pkg.) (sub. for AM646T)
16	AM 1592 T	( - )	Flywheel (M1510T) with ring gear (sub. for AM1594T)
17	M 21 T	( <b>- )</b> .	Gear, ring (sub. for AM648T)
18	JD 8511 T	( - )	Bearing, ball clutch pilot
19	M 1511 T	( - )	Retainer, grease
20	AM 3183 T	( -3 <b>212</b> 08)	Disk, drive, with facings
	AM 2575 T	(321209-	Disk, drive, with facings
21	AM 3184 T	( - )	Facings, with rivets (1 set used)
22	AM 227 T	( -321208)	Plate, pressure (sub. for AM650T)
	AM 2576 T	(321209-	Plate, pressure
<b>2</b> 3	1 <b>2H</b> 303 A	( - )	Washer, lock, 5/16" (6 used)
24	L 372 T	( - <b>)</b>	Screw, cap, (special) (6 used)
25	L 4043 T	( - )	Rivet (16 used) (packed 20 in a pkg.)
26	T 11700 T	( - )	Pin, pivot (3 used) (packed 3 in a pkg.)
27	T 11701 T	( - )	Lever, clutch (3 used) (packed 3 in a pkg.)
28	T 11702 T	( <b>-</b> 3 <b>21208)</b>	Spring, cushion (3 used) (packed 3 in a pkg.)
<b>2</b> 9	AT 11353 T	( -321208)	Bracket and lever service kit
	AT 11354 T	(321209- )	Bracket and lever service kit
30	T 11694 <b>T</b>	( - )	Spring, pressure (3 used) (packed 3 in a pkg.)
31	T 11695 T	( - )	Screw, adjusting cap (3 used)
<b>32</b>	14H 882 A	( - )	Nut, jam (3 used)
33	T 11697 T	( - )	Washer, adjusting screw (3 used)
<b>34</b>	T 11696 T	( - )	Spring, pressure plate return (3 used) (packed 3 in a pkg.)
3 <b>5</b>	T 11698 T	( - )	Plate, pressure
3 <b>6</b>	T 1 <b>16</b> 99 T	( - )	Clip, clutch installation tool (3 used) (use to install replacement
			parts under key 22) (packed 3 in a pkg.)

## CLUTCH PEDAL ASSEMBLY



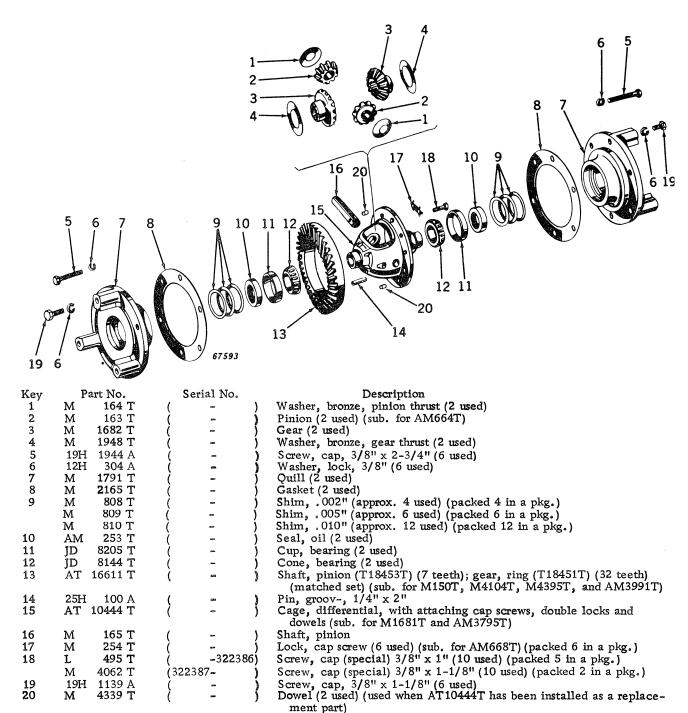
Key	Pa	art No.		Serial No.	Description
1	L	357 T	(	<b>63</b>	) Ring, snap (2 used)
2	L	308 T	Ò	cor	) Washer (2 used)
3	M	19 <b>4</b> 5 T	Ò	<b>6</b> 0	) Shaft, clutch pedal
4	L	364 T	Ò	geo	) Pin (2 used)
5	11H	206 A	Ò	æ	) Pin, cotter, 3/32" x 3/4" (2 used)
6	AM	321 T	Ò	<b></b>	) Rod
7	AM	322 T	Ò	<b>23</b>	) Shaft, clutch control (sub. for AM686T)
8	M	335 T	(	MD.	) Spring, return
9	M	788 T	į	æ	) Key, special
10	M	219 T	į	₩2*	Bushing
11	19H	1801 A	į (	E235	) Screw, cap, 3/8" x 2"
12	M	1764 T	Ċ	650	) Pedal, clutch
13	12H	304 A	(	<b>#</b>	) Washer, lock, 3/8"
14	14H	812 A	(	<b>⇔</b>	Nut, hex., 3/8"

## TRANSMISSION HOUSING AND ASSOCIATED PARTS

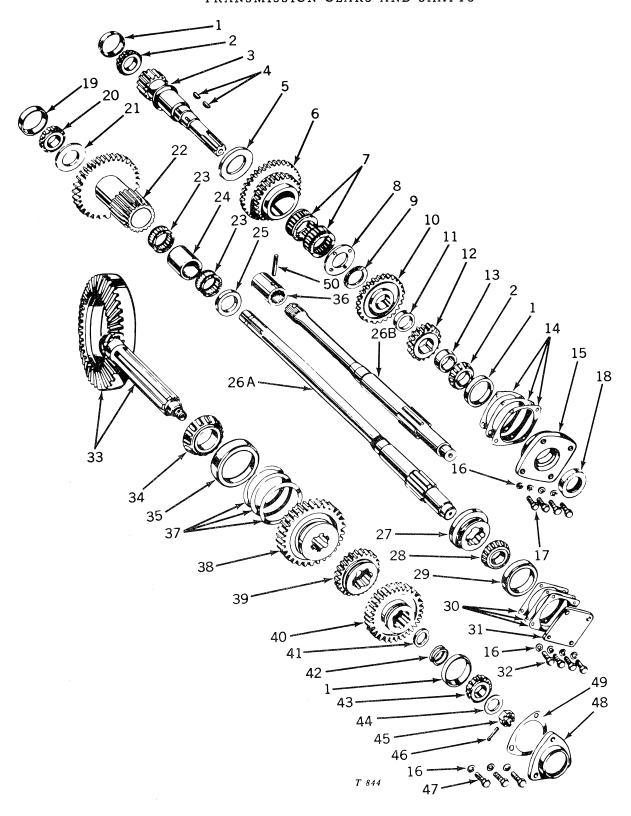


Key	Part No.	Serial No.	Description
1	25H 50 A	( - )	Pin, groov-, 5/32" x 3/4"
2	M 3318 T	( - J	Lever, shifter
3	M 121 T	( - j	Washer, felt
4	M 115 T	( - )	Bushing
5	M 119 T	ì - ì	Shaft
2 3 4 5 6	M 123 T	( - )	Lock
7	14H 611 A	i - j	Nut, hex., jam, 5/16"
₹ 8	M 3413 T	( - )	Screw, set, 5/16" x 7/8" (special)
9	M 124 T	( - )	Holder, poppet
10	L 754 T	( - )	Gasket, copper
11	L 468 T	( - )	Spring
12	<b>4</b> 05 R	( - )	Ball (sub. for L467T)
13	M 3874 T	( - )	Fork
14	14H 760 A	( - )	Nut, hex., 5/8" (2 used)
15	12H 294 A	( - )	Washer, lock, 5/8" (2 used)
16	M 14 T	( - )	Dowel, hollow (2 used)
17	M 3209 T	( - )	Stud (2 used)
18	M 4005 T	( - )	Case, transmission (sub. for M3841T)
19	15H 585 A	( <b>- )</b>	Plug, pipe, 3/4" (2 used)
20	M 3210 T	( <del>-</del> )	Stud (8 used)
21	12H 294 A	( - )	Washer, lock, 5/8" (8 used)
22	24H 1368 A	( - )	Washer, plain (2 on each transmission left rear stud) (4 used) (U)
23	14H 760 A	( - )	Nut, hex., 5/8" (6 used)
24	L 4126 T	( - <b>)</b>	Pin, dowel (2 used)
25	T 12840 T	( - )	Gasket (sub. for M174T) (packed 3 in a pkg.)
26	M 2978 T	( - S	Bracket, sway brace (S)
27	12H 294 A	( )	Washer, lock, 5/8" (2 used) (S)
<b>2</b> 8	19H 1756 A	( - )	Screw, cap, 5/8" x 1-1/2" (2 used) (S)
29	M 2018 T	( - )	Bushing (2 used) (sub. for M2038T)
30	15H 275 A	· ( - )	Plug, pipe, 1/4"
31	M 2153 T	( · - )	Shaft, brake lock (2 used)

#### DIFFERENTIAL ASSEMBLY



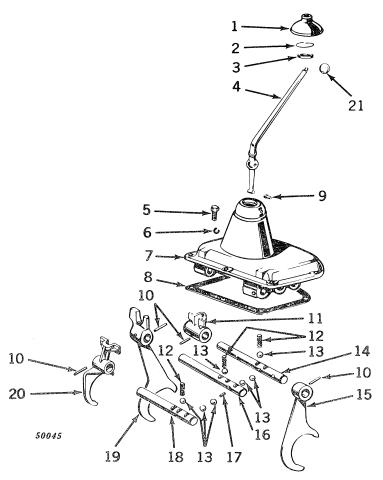
## TRANSMISSION GEARS AND SHAFTS



#### TRANSMISSION GEARS AND SHAFTS -- Continued

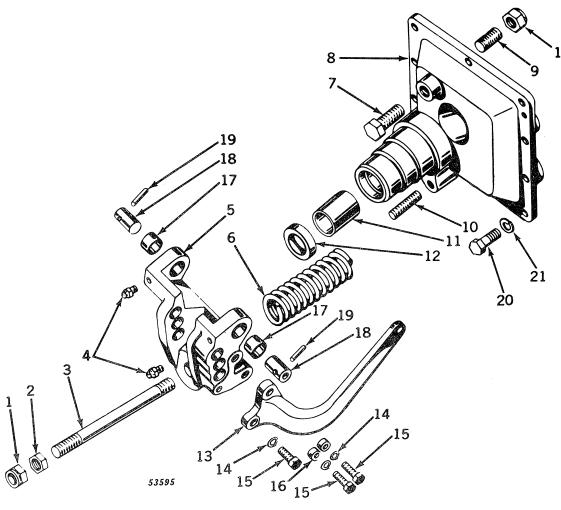
```
Part No.
                                 Serial No.
Key
                                                                     Description
               7432 R
                                                    Cup, bearing (3 used)
               8117 T
 2
        ĴD
                                                    Cone, bearing (2 used)
                                                    Shaft, input (sub. for AM652T)
Key, Woodruff, 1/4" x 7/8" (2 used)
 3
        M
                139 T
                 82 A
        26H
                                                    Washer, rear (sub. for M140T and T10247T)
             11999 T
 5
        Т
 6
7
                141 T
                                                    Gear, first speed cluster (27 and 36 teeth) (sub. for AM653T)
        M
               7938 T
        JD
                                                    Bearing (2 used)
 8
        M
                571 T
                                                    Washer, front
                555 T
 9
                                                    Washer, spring
        M
10
        M
                143 T
                                                    Gear, fourth speed (27 teeth) (sub. for AM654T)
11
        M
                144 T
                162 T
                                                    Gear, third speed (M145T) (17 teeth) (sub. for AM655T)
12
        M
13
        M
                146 T
                                                    Spacer
                147 T
                                                    Shim, .002" (use quantity required) (packed 6 in a pkg.)
14
        M
                                                    Shim, .005" (use quantity required) (packed 6 in a pkg.) Shim, .010" (use quantity required) (packed 6 in a pkg.)
        M
                148 T
                149 T
        M
15
                 47 T
                                                    Quill (sub. for AM656T)
                                                    Washer, lock, 3/8" (11 used)
Screw, cap, 3/8" x 1-1/8" (4 used)
        12H
                304 A
16
17
        19H
               1139 A
                                                    Seal, oil
18
        AL
               2122 T
               7262 R
                                                    Cup, bearing (S and U)
19
        JD
        ĴD
               8230 T
                                                    Cup, bearing (S when equipped with dual touch-o-matic)
20
               7207 R
                                                    Cone, bearing (S and U)
        JD
        ĴD
               8194 T
                                                    Cone, bearing (S when equipped with dual touch-o-matic)
21
        Т
              11400 T
                                                    Washer, spacer (sub. for M135T)
                                                    Gear, cluster (20 and 42 teeth) (sub. for AM657T)
22
                131 T
               7939 T
                                                    Bearing (2 used)
23
        JD
                                                    Spacer (sub. for AM658T)
                132 T
24
        M
25
        M
                133 T
                                                    Washer, front
                                                    Shaft, power (S) (sub. for AM659T)
26A
                130 T
        M
26B
               2663 T
                                                    Shaft, power (U) (S when equipped with dual touch-o-matic)
        M
                134 T
                                                    Coupling (sub. for AM660T)
27
        M
28
        JD
               8124 T
                                                    Cone, bearing
                                                    Cup, bearing
               7443 T
29
        JD
                                                    Shim, .002" (use quantity required) (packed 10 in a pkg.)
30
        M
                136 T
                                                    Shim, .005" (use quantity required) (packed 10 in a pkg.) Shim, .010" (use quantity required) (packed 5 in a pkg.)
        M
                137 T
                138 T
        M
31
                234 T
                                                    Cover
                                                    Screw, cap, 3/8" x 1" (4 used)
Shaft, output pinion (T18453T) (7 teeth); gear, ring (T18451T) (32
        19H 1731 A
32
33
        AT 16611 T
                                                      teeth) (matched set) (sub. for M150T, M166T, M4104T, M4395T,
                                                       AM1720T, and AM3991T)
                                                   Cone, bearing
Cup, bearing
               8123 T
34
        ID
35
        ĬD
               7442 T
                                                    Coupling, power shaft (U)
36
        M
               2746 T
                                                    Shim, .002" (use quantity required) (packed 6 in a pkg.) Shim, .005" (use quantity required) (packed 6 in a pkg.)
                116 T
117 T
37
        M
        M
                                                    Shim, .010" (use quantity required) (packed 9 in a pkg.)
                118 T
        M
                                                    Gear, second and reverse speed sliding (37 teeth) (sub. for AM661T) Gear, first and fourth speed sliding (24 teeth) (sub. for AM662T)
                151 T
38
        M
39
        M
                152 T
                                                    Gear, third speed sliding (34 teeth) (sub. for AM663T)
40
                153 T
        M
41
                154 T
                                                    Washer, spacer
        M
                                                    Shim, .002" (use quantity required) (packed 6 in a pkg.) Shim, .005" (use quantity required) (packed 9 in a pkg.)
42
                155 T
        M
        M
                156 T
                                                    Shim, .010" (use quantity required) (packed 15 in a pkg.)
                157 T
        M
43
               8110 R
        JD
                                                    Cone, bearing
44
        L
                273 T
                                                    Washer
        14H
45
                534 A
                                                    Nut, hex., slotted, 3/4"
                                                    Pin, cotter, 1/8" x 2"
46
        11H
                237 A
                                                    Screw, cap, 3/8" x 3/4" (3 used)
47
        19H
               1936 A
48
                160 T
        M
                                                    Cover
49
        M
                159 T
                                                    Gasket
                                                    Pin, roll, 1/4" x 1-3/4" (U)
50
        34H
                200 A
```

## TRANSMISSION TOP COVER AND SHIFTING PARTS



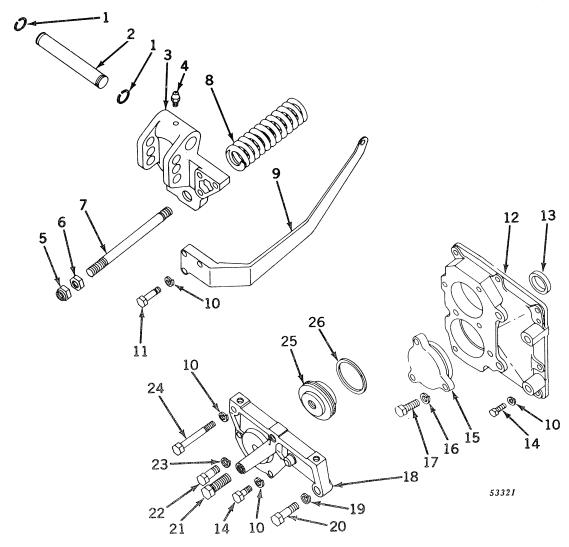
Key 1 2 3 4 5 6 7 8 9 10 11 12	Part No. L 4022 T L 4035 T L 4027 T T 12550 T 19H 1731 A 12H 304 A M 1788 T M 186 T M 1970 T 25H 903 A M 178 T L 468 T	Serial No.	Description Boot (sub. for AL4022T) Ring, snap Bearing Lever, shift (sub. for M2751T) Screw, cap, 3/8" x 1" (7 used) Washer, lock, 3/8" (7 used) Cover Gasket (packed 5 in a pkg.) Pin, lock Pin, groov-, 7/32" x 1-1/8" (4 used) Shifter, third speed (sub. for AM698T) Spring (3 used)
13	405 R M 176 T		Ball (7 used) (sub. for L467T) Shaft, third speed shift
14 15	M 176 T M 3965 T		Fork, third speed shift (sub. for M177T and AM699T)
16	M 179 T	}	Shaft, first and fourth speed shift
17	M 180 T	} - 1	Pin, inter-lock
18	M 182 T	( - )	Shaft, second speed and reverse shift
19	M 3966 T	( - )	Fork, first and fourth speed shift (sub. for M181T and AM700T)
20	M 183 T	( - )	Fork, second speed and reverse shift (sub. for AM701T)
21	M 526 T	( *** )	Knob

# TRANSMISSION REAR COVER AND ANCHOR YOKE ASSEMBLY STANDARD



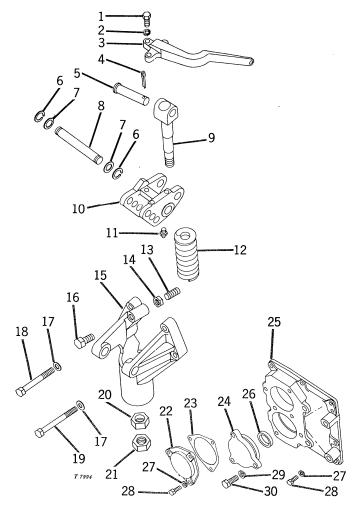
Key	ps	ırt No.		Serial No.	Description
		2023 T	,		
1	M		,		) Nut, stop (2 used)
2	M	2203 T	(		) Nut
3	M	2200 T	(	**	) Stud
4 5	JD	7797	(	en	) Fitting, grease (2 used)
5	AM	1987 T	ĺ	60	Yoke, anchor assembly, with bushings and grease fittings
6	M	2212 T	ì	-	) Spring
7	M	2211 T	Ò	Con.	Screw, cap, special (packed 2 in a pkg.)
8	AM	2053 T	į	and the same of th	Cover, rear assembly (M2210T)
9	22H	<b>70</b> 3 A	į	, m	) Screw, set, $5/8'' \times 1-1/2''$
10	M	2017 T	į	<b>m</b>	) Stud
11	M	170 T	(	മ	Bushing (sub. for AM605T)
12	AM	<b>253 T</b>	ĺ	-	Seal, oil
13	M	18 <b>2</b> 9 T	ì	440	) Arm, control
14	12H	303 A	ì	<b>/25</b>	) Washer, lock, 5/16" (3 used)
15	19H	1247 A	i	_	) Screw, cap, 5/16 <sup>n</sup> x 1-1/8 <sup>n</sup> (3 used)
16	M	2152 T	ì	•	) Dowel, hollow (2 used)
17	M	2214 T	` }		Bushing (2 used)
18		2143 T	}	<del>-</del>	
	M		Ç		) Pin, pivot (2 used)
19	34H	188 A	(	ent	) Pin, roll, 5/16" x 1-3/4" (2 used)
20	19H	1731 A	ĺ		) Screw, cap, 3/8" x 1" (10 used)
21	12H	304 A	j	<b>655</b>	Washer, lock, 3/8" (10 used)

# TRANSMISSION REAR COVER AND ANCHOR YOKE ASSEMBLY STANDARD TRACTOR WHEN EQUIPPED WITH DUAL TOUCH-O-MATIC



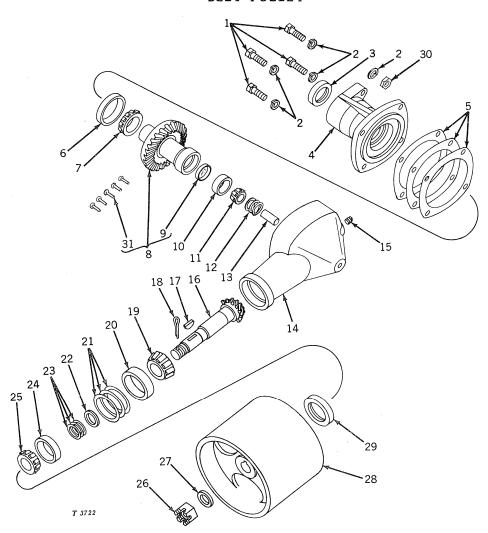
Key	Part No.	Serial No.	Description
1	M 2679 T	( - )	Ring, snap (2 used) (packed 10 in a pkg.)
2	M 2711 T	(	Pin
3	M 3562 T	~	Yoke, anchor
3 4	ID 7759	ean (	Fitting, grease
5	M 2023 T	(	Nut, stop
6	M 2203 T	em em	Nut
7	M 2200 T	en en	Stud
8	M 2212 T	( "	Spring
8 9	M 3579 T	( =	Arm control
10	12H 304 A	( 00	Washer, lock, 3/8" (14 used)
11	19H 1800 A	( =	Screw, cap, $3/8" \times 1-1/2"$ (3 used)
12	T 11424 T		Cover, rear (sub. for M2856T)
13	AT 15561 T	( 6	Seal, oil (sub. for AF1934R)
14	19H 1731 A	(	Screw, cap, 3/8" x 1" (7 used)
15	M 2347 T	0 0	Cover, power shaft
16	12H 293 A	era )	Washer, lock, 7/16" (3 used)
17	19H 1821 A	(	Screw, cap, 7/16" x 1-1/4" (3 used)
18	M 3577 T	( ==	Support
19	12H 317 A	( e	Washer, lock, 9/16"
20	19H 1243 A	(	Screw, cap, 9/16" x 1-3/4"
21	M 2211 T	69	) Screw, cap (special) (packed 2 in a pkg.)
22	19H 1815 A	( 100	Screw, cap, 1/2" x 1-1/4"
23	12H 301 A	(	Washer, lock, 1/2"
24	19H 2023 A	( ==	Screw, cap, 3/8" x 3-1/4" (2 used)
25	M = 3508 T	( 49	) Pilot, support
26	M 2374 T	( ====	) Ring, sealing

# TRANSMISSION REAR COVER AND ANCHOR YOKE ASSEMBLY UTILITY



Key	Part No.	Serial No.	Description
1	19H 1247 A	( - )	Screw, cap, $5/16^{\circ} \times 1-1/8^{\circ}$ (3 used)
2	12H 303 A	( - )	Washer, lock, 5/16" (3 used)
3	M 2419 T	( - )	Arm, control
4	11H 218 A	( - )	Pin, cotter, 3/16" x 1-1/2"
2 3 4 5 6 7	M 2024 T	( - )	Pin
6	L 357 T	( - )	Ring, snap (2 used)
7	24H 1424 A	( ~ )	Washer, plain, $29/32$ " x $1-1/2$ " x $.060$ " (2 used)
8	M 2418 T	( - )	Pin
	M 1762 T	( - )	Link, tension
10	M 2417 T	( - )	Yoke, anchor
11	JD 7797	( - )	Fitting, grease
12	M 2215 T	( ~ )	Spring
13	22H 703 A	( - )	Screw, set, 5/8" x 1-1/2"
14	14H 821 A	( )	Nut, hex., jam, 5/8"
15	M 2416 T	( - )	Housing, spring
16	19H 1756 A	( - )	Screw, cap, 5/8" x 1-1/2"
17	24H 1341 A	( ~ )	Washer, plain, 17/32" x 15/16" x .060" (4 used)
18	19H 1266 A	( - )	Screw, cap, 1/2" x 5-7/8" (2 used)
19	19H 1265 A	` - `	Screw, cap, 9/16" x 5-7/8" (2 used)
20	M 1991 T	( - )	Nut, hex., special
21	14H 806 A	( - i	Nut, hex., jam, 1"
22	M 2345 T	( - S	Cover
<b>2</b> 3	M 2346 T	( - )	Gasket -
24	M 2347 T	· ( - )	Cover
25	T 11424 T	· - 1	Cover, transmission, rear (sub. for M2856T)
26	AT 15561 T	· -	Seal, oil (sub. for AF1934R)
27	12H 304 A	` <b>∞</b>	Washer, lock, 3/8" (12 used)
28	19H 1731 A	i - 1	Screw, cap, 3/8" x 1" (12 used)
29	12H 293 A	)	Washer, lock, 7/16" (3 used)
30	19H 1821 A	· · ·	Screw, cap, 7/16" x 1-1/4" (3 used)
J <b>J</b>		,	

### BELT PULLEY

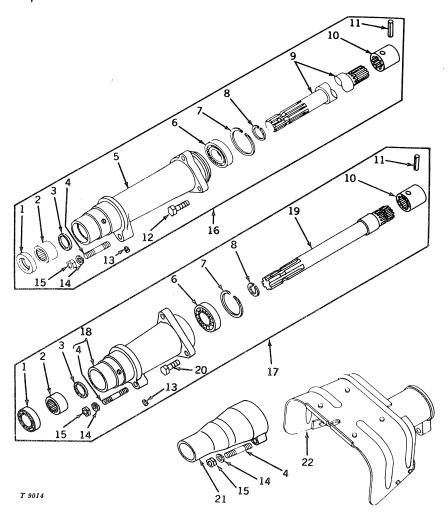


#### BELT PULLEY -- Continued

```
Key
             Part No.
                                     Serial No.
                                                                             Description
                                                          Screw, cap, 1/2" x 1-1/2" (4 used)
Washer, lock, 1/2" (5 used)
          19H 1721 A
          12H
                  301 A
         AT
              12542 T
                                                          Seal, oil (sub. for AM1977T)
 4
5
                 1784 T
                                                          Quilĺ
         M
                 2050 T
                                                          Shim, gear case quill (.002") (approx. 2 used) (packed 2 in a pkg.)
         M
                                                          Shim, gear case quill (.005") (approx. 1 used) (packed 2 in a pkg.) Shim, gear case quill (.010") (approx. 6 used) (packed 2 in a pkg.)
                2051 T
         M
                2052 T
         M
                                                          Cup, bearing
Cone, bearing
                 8220 T
 6
         JD
                 8179 T
         JD
                1978 T
                                                          Gear, drive, assembly (M1694T) (M1695T)
         AM
 9
                 2206 T
         M
                                                          Plug, cup
10
         JD
                 7438 R
                                                          Cup, bearing
                                                          Cone, bearing
                 8135 R
11
         ĴD
                                                          Shim, bearing shaft (.002") (approx. 2 used) (packed 2 in a pkg.) Shim, bearing shaft (.005") (approx. 2 used) (packed 2 in a pkg.) Shim, bearing shaft (.010") (approx. 3 used) (packed 2 in a pkg.)
12
         M
                 2053 T
                 2054 T
         M
                 2055 T
         M
                 1996 T
13
         M
                 1979 T
14
         AM
                                                          Case (M1785T) with shaft
                                                          Plug, sq. hd., 3/8"
Shaft
15
                  255 A
         15H
16
         M
                 1696 T
17
          26H
                   23 A
                                                          Key, Woodruff, 5/16" x 1"
                                                          Pin, cotter, 3/16" x 2"
18
                  222 A
         11H
19
         JD
                 8180 T
                                                          Cone, bearing
20
         JD
                 8221 T
                                                          Cup, bearing
                                                          Shim, inner bearing (.002") (approx. 2 used) (packed 3 in a pkg.) Shim, inner bearing (.005") (approx. 2 used) (packed 3 in a pkg.)
21
                 2059 T
         M
         M
                 2060 T
                                                          Shim, inner bearing (.010") (approx. 3 used) (packed 3 in a pkg.)
                 2061 T
         M
22
         M
                 2123 T
                                                          Spacer
                 2056 T
2057 T
                                                          Shim, outer bearing (.002") (approx. 2 used) (packed 10 in a pkg.) Shim, outer bearing (.005") (approx. 3 used) (packed 10 in a pkg.)
23
         M
         M
                 2058 T
                                                          Shim, outer bearing (.010") (approx. 5 used) (packed 10 in a pkg.)
         M
24
         JD
                 7449 D
                                                          Cup, bearing
25
         ĴD
                 8134 D
                                                          Cone, bearing
26
         14H
                 540 A
                                                          Nut, hex., 1"
                                                          Washer, plain, 1-1/32" x 1-3/4" x .105"
Pulley, belt, 9-1/16" dia.
PULLEY, BELT, 5-19/32" DIA.
         24H
                1452 A
28
                 1786 T
         M
         M
                 2521 T
29
                1717 T
                                                          Seal, oil
         AM
                                                          Nut, hex., 1/2"
Rivet, 1/4" x 1" (5 used)
30
          14H
                  809 A
31
          16H
                  698 A
                 1947 T
                                                          BELT PULLEY ATTACHMENT
         AM
```

Capital letters indicate an attachment. Attachments must be ordered on separate order form from replacement parts.

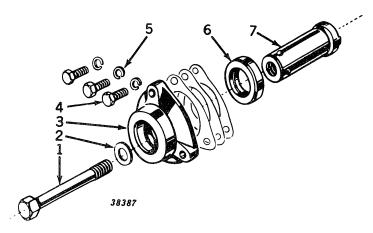
### POWER SHAFT ATTACHMENT



Key	Part No.		Serial No.		Description
1	AM 253 T	(	429	)	Seal, oil
2	JD 8819 T	7	400	í	Bearing, needle
3	AM 2553 T	ì	449	í	Seal, oil
4	M 2017 T	ì	nair	í	Stud
<b>4</b> 5	AM 2554 T	ì	429.	ĺ	Housing (M2744T) with stud (U)
6	JD 7198 T	ì	.co	í	Bearing, ball
7	M 2354 T	ì	1009	í	Ring, snap
8	M 2353 T	7	ena.	í	Ring, snap
7 8 9	M 2745 T	ì	120	í	Shaft (U)
10	M 2746 T	ì	<b>a</b>	í	Coupling
11	34H 200 A	ì	gire	à	Pin, roll, 1/4" x 1-3/4"
12	19H 1978 A	ì	ela ela	Š	Screw, cap, 7/16" x 1-1/2" (3 used) (U)
13	15H 566 A	ì	cos	ĥ	Plug, screw, 1/8" (sub. for L756T)
14	12H 301 A	ì	æ	Ĭ	Washer, lock, 1/2"
15	14H 809 A	ì	ല	Ď	Nut, hex., 1/2"
16	AM 2552 T	ì	co co	Ã	Power take-off assembly (U)
17	AM 2749 T	į	cai	Ď	Power take-off assembly (S when equipped with dual touch-o-matic)
18	AM 2750 T	į	123	Ĭ	Housing (M2915T) with stud (S) when equipped with dual touch-o-
		•		•	matic
19	M 2916 T	(		B	Shaft (S)
20	19H 1821 A	ì	6		Screw, cap, 7/16" x 1-1/4" (3 used) (S) when equipped with dual
					touch-o-matic
21	M 1800 T	(	era	)	Guard
22	AT 10664 T	(	æ	)	Shield, power shaft (sub. for AM1959T and M2065T)
8 0	AM 2547 T	(	e	)	POWER TAKE-OFF ATTACHMENT WITH GUARD AND SHIELD (U)
<b>a</b> 6	AM 2748 T	(	ക	)	POWER TAKE-OFF ATTACHMENT WITH GUARD AND SHIELD (S WHEN EQUIPPED WITH DUAL TOUCH-O-MATIC)

Capital letters indicate an attachment. Attachments must be listed on separate order from replacement order.

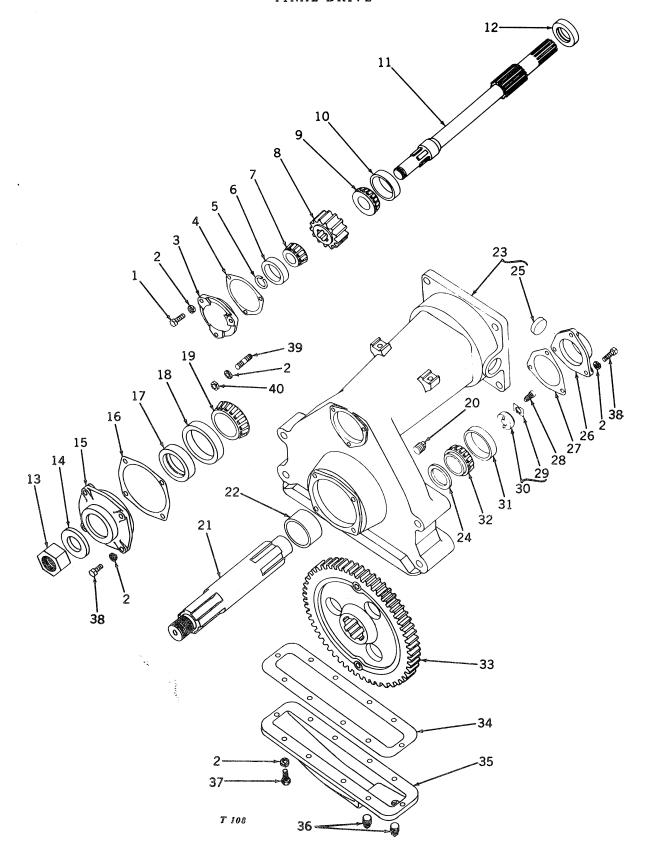
## PLANTER DRIVE (ATTACHMENT) STANDARD



Key	Part No.	Serial No.	Description
1	M 444 T	( - )	Screw, cap, (special)
2	24H 1368 A	( - )	Washer, plain, 21/32" x 1-5/16" x .090"
3	M 290 T	( <b>-</b> )	Quill (sub. for AM633T)
4	19H 1732 A	( · )	Screw, cap, $3/8" \times 1-1/4"$ (3 used)
5	12H 304 A	( - )	Washer, lock, 3/8" (3 used)
6	AA 2296 R	( - );··	Seal, oil
7	м 779 Т	( - ).	Shaft (sub. for AM634T)
• •	AM 574 T	( - )	PLANTER DRIVE ATTACHMENT

Capital letters indicate an attachment. Attachments must be listed on separate order from repair parts.

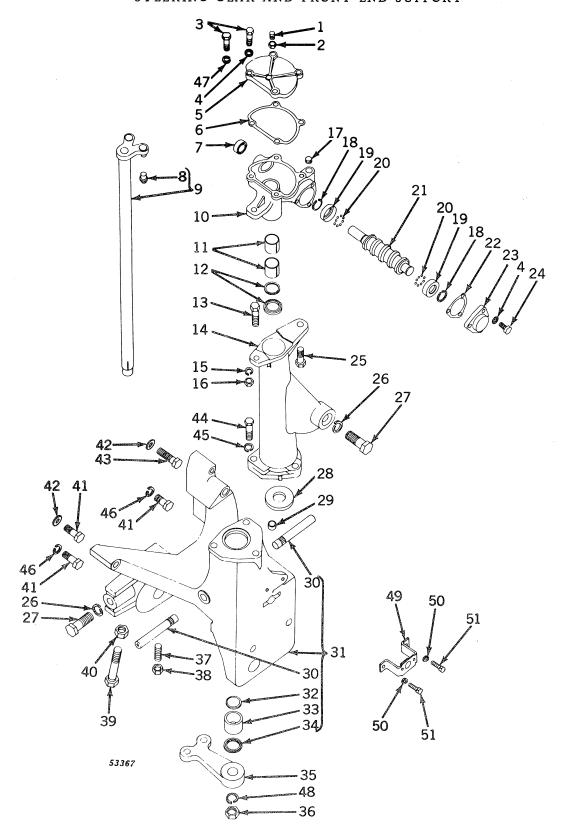
### FINAL DRIVE



### FINAL DRIVE -- Continued

Key	Part No.	Serial No.	Description
1	19H 1731 A	( -325175)	Screw, cap, 3/8" x 1" (3 used)
_	19H 1731 A	(325176-	Screw, cap, 3/8" x 1" (2 used)
2	12H 304 A	· - i	Washer, lock, 3/8" (20 used)
3	M 1792 T	· - 5	Quill
4	M 2176 T	` - ` ` `	Shim, .002" (use quantity required) (packed 4 in a pkg.)
-	M 2177 T	) - 1	Shim, .005" (use quantity required) (packed 4 in a pkg.)
	M 2178 T	) - í	Shim, .010" (use quantity required) (packed 2 in a pkg.)
5	M 205 T	\ _ \	Ring, snap
6	JD 7259 R	<b>}</b> - (	Cup, bearing, outer
7	JD 8121 T	<b>}</b> - (	Cone, bearing, outer
8	M 204 T	,	Gear, pinion (sub. for AM773T)
9	1D 7207 R	·	Cone, bearing, inner
10	JD 7409 H	} _ {	Cup, bearing, inner
11	M 1712 T	<b>)</b> (	Shaft, final drive
12	AT 12542 T		Seal, oil (sub. for AM1977T)
13	14H 890 A	}	Nut, hex., 1-1/4"
14	24H 1175 A	( )	Washer, plain, 1-9/32" x 2-3/8" x .250"
15			Quill (sub. for AM775T)
16	M 55 T M 214 T	_	Gasket
17	AM 268 T	}	Seal, oil (sub. for AM2773T)
		} ~ {	
18		} - {	Cup, bearing, outer Cone, bearing, outer
19	<b>y</b> -	,	Plug, pipe, 1/2" (2 used)
20	15H 584 A AM 1643 T	}	Shaft, axle, with washer and hex. nut (S)
21		} - {	
22		\ \	Shaft, axle (U)
<b>2</b> 2		} - {	Spacer Housing, final drive (M2495T) with pipe plug and cupped plugs
<b>2</b> 3		} - {	Washer
24		\ \	
25		,	Plug, cupped (2 used)
26	M 54 T	( ===	Cover (sub. for AM779T) Shim, .003" (use quantity required) (packed 2 in a pkg.)
27	L 4381 T	} - {	Shim, .005" (use quantity required) (packed 2 in a pkg.)
	L 4382 T	} - {	Shim, .010" (use quantity required) (packed 2 in a pkg.)
20	L 4383 T	( - )	Commission (use quantity required) (packed a mr a page)
28	19H 1756 A	} - }	Screw, cap, 5/8" x 1-1/2" Plate
29	M 1481 T	} ~ {	
30	AM 1528 T	\ - {	Lock and plate
31	JD 7262 R	(	Cup, bearing, inner
32	JD 7372 T	( - )	Cone, bearing, inner
33	AM 266 T	( = }	Gear, final drive (sub. for M53T, M211T, and AM780T)
34	M 2226 T	} - {	Gasket  Ban (NG2404TT) with mine plug
35	AM 2244 T	( - )	Pan (M2401T) with pipe plug
36	15H 255 A	, ,	Plug, pipe, 3/8" (2 used)
37	19H 1139 A	(	Screw, cap, 3/8" x 1-1/8" (10 used)
38	19H 1731 A	(325176- )	Screw, cap, 3/8" x 1" (7 used)
39	R 32042 R	(325176- )	Stud (sub. for M4405T)
40	14H 812 A	(325176-	Nut, hex., 3/8"

### STEERING GEAR AND FRONT END SUPPORT

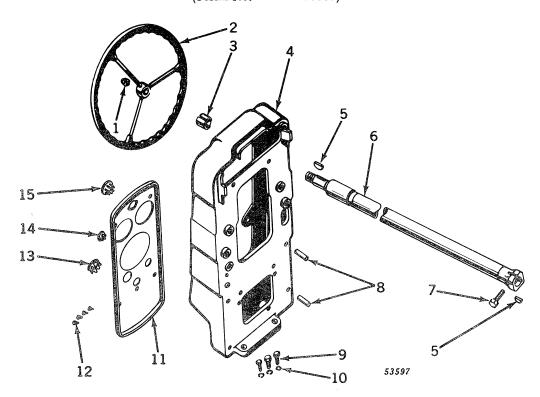


#### STEERING GEAR AND FRONT END SUPPORT -- Continued

```
Key
            Part No.
                                Serial No.
                                                                   Description
                937 T
 1
        M
                                                   Screw, adjusting
                469 A
                                                   Nut, hex., jam, 7/16"
Screw, cap (special) (4 used)
  2
         14H
 3
                735 T
        M
        M
                728 T
                                                   Washer, copper (5 used)
 5
               2838 T
        M
                                                   Cover, top
 6
               2839 T
                                                   Gasket
               2684 T
        AM
                                                   Seal, oil
 8
               1514 T
                                                   Stud, lever shaft (pkg. of 2) (1 pkg. used)
        ΑM
 9
               2683 T
        AM
                                                   Lever shaft assembly
10
              2724 T
                                                  Housing, with bushings and oil seals
Bushing, Trunnion (2 used)
        AM
11
        P
              44271 H
                906 T
12
        AM
                                                   Seal, oil, with cork washer
                                                   Screw, cap, 3/8" x 1-1/2"
13
         19H
               1800 A
                                     -329999أ
14
                849 T
        M
                                                   Support, steering gear (sub. for AM946T)
                             (330000-
        Т
             10914 T
                                                   Support, steering gear
15
         12H
                304 A
                                                   Washer, lock, 3/8"
16
         14H
                812 A
                                                   Nut, hex., 3/8"
17
         15H
                604 A
                                                   Plug, pipe, 1/4"
18
                933 T
        M
                                                   Ring, snap (2 used)
19
        M
                932 T
                                                   Cup, ball bearing (2 used) (packed 2 in a pkg.)
              26552 R
20
        R
                                                   Ball bearing (22 used) (sub. for M719T)
21
        M
               2741 T
                                                   Worm, steering
22
        M
                720 T
                                                  Shim, .002" (use quantity required) (packed 5 in a pkg.)
                                                  Shim, .003" (use quantity required) (packed 5 in a pkg.) Shim, .010" (use quantity required) (packed 3 in a pkg.)
                721 T
        M
               722 T
        M
23
        AM
               3669 T
                                                  Cover, front, with washers and cap screws (sub. for M934T)
24
        M
                723 T
                                     -3209371
                                                  Screw, cap (special) (3 used)
        19H
              2127 A
                                                  Screw, cap, 5/16" x 7/8" (3 used)
Bolt (special) 1/2"
                             (320938-
25
        JD
                 19 R
                                                  Washer, lock, 3/4" (3 used)
Screw, cap, 3/4" x 2" (3 used)
Washer, thrust (sub. for M842T)
26
        12H
                236 A
27
        19H
              1768 A
28
        M
               4377 T
29
                827 T
        M
                                                  Dowel, hollow
               2669 T
30
        M
                                                  Support, radiator (2 used)
              3846 T*
                                                  Support, front end (M4152T) with radiator supports, oil seal, bushing,
31
        AM
                                                     cap screw, and hex. nut (sub. for M2665T and AM2447T)
32
        M
               2667 T
                                                  Seal, upper
              2670 T
33
        M
                                                  Bushing
34
        R
             35642 R
                                                  Seal, oil, lower (sub. for AM2555T)
35
        T
             11329 T
                                                  Arm, steering (sub. for M2742T)
              2837 T
36
        M
                                                  Nut, steering arm
37
        22H
               713 A
                                                  Screw, set, 1/2" x 2"
38
        14H
                826 A
                                                  Nut, hex., jam, 1/2"
39
        M
              2671 T
                                                  Screw, cap (special)
40
        14H
               760 A
                                                  Nut, hex., 5/8"
                434 T
41
        M
                                                  Screw, cap (special) 9/16" x 3-1/2" (3 used)
                                                  Washer, plain (special) (2 used) (packed 4 in a pkg.)
Screw, cap (special) 9/16" x 5-1/2" (packed 5 in a pkg.)
42
        M
              3244 T
43
               285 T
        M
44
        19H
              1899 A
                                                  Screw, cap, 7/16" x 2" (3 used)
45
        12H
               293 A
                                                  Washer, lock, 7/16" (3 used)
Washer, lock, 9/16" (2 used)
46
        12H
                317 A
                                     -322294)
                            (322295-
        M
              3244 T
                                                  Washer, plain (special) (2 used) (packed 4 in a pkg.)
47
        12H
                                                  Washer, lock, 5/16" (2 used)
               303 A
48
        12H
               245 A
                                                  Washer, lock, 7/8"
49
               964 T
        AM
                                                  Bracket
50
        12H
               302 A
                                                  Washer, lock, 1/4" (2 used)
51
        19H 1948 A
                                                  Screw, cap, 1/4" x 3/4" (2 used)
```

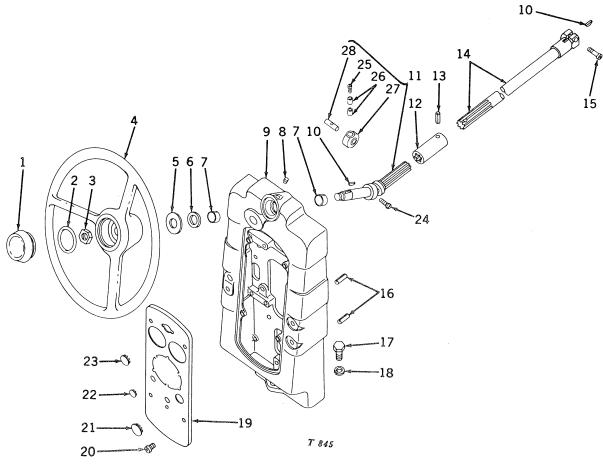
\*Also order one M4341T Fan Pulley, one M4150T Starting Crank Jaw, one AM3844T Starting Crank, one 26H20A Woodruff Key and two 19H1732A Cap Screws when AM3846T Front End Support is ordered as a replacement part on tractors prior to serial No. 322510, if customer desires to use crank for starting tractor.

INSTRUMENT PANEL AND STEERING SHAFT (Serial No. -325000)



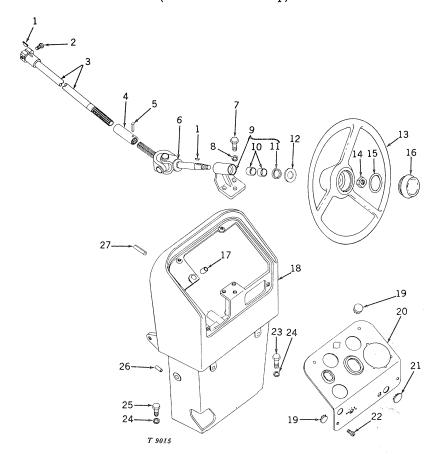
Key	Part No.	Serial No.	Description
1	AL 2315 T	( -325000)	Nut, hex. (special)
2	AM 2600 T	( -325000)	Wheel, steering (sub. for AL2180T)
3	M 2757 T	( ~325000)	Bushing
4	AM 2707 T	( -325000)	Housing, instrument panel (M2855T) with rollpins (also order one M2756T and one M2757T)
5	26H 77 A	( ~325000)	Key, Woodruff, 3/16" x 3/4" (2 used)
6	AM 2589 T	( -3 <b>25</b> 000)	Tube, steering assembly
7	M 594 T	( -3 <b>25</b> 000)	Screw, cap, 1/4" x 1-1/8", socket head (special) (packed 5 in a pkg.)
8	34H 101 A	( ~325000)	Pin, roll, 1/4" x 1" (2 used)
9	19H 1732 A	( -325000)	Screw, cap, 3/8" x 1-1/4" (3 used)
10	12H 304 A	( =325000 <b>)</b>	Washer, lock, 3/8" (3 used)
11	M 1923 T	( -325000 <b>)</b>	Panel, instrument (S)
	M 2654 T	( -325000)	Panel, instrument (U)
12	21H 1144 A	( -325000)	Screw, mach., 1/4" x 1/2" (4 used)
13	M 2291 T	( -325000)	Plug, button, cigarette lighter
14	M 2655 T	( -325000)	Plug, button, mower switch
15	M 2047 T	( -325000)	Plug, button, dash lamp

# INSTRUMENT PANEL AND STEERING SHAFT (Serial No. 325001-329999)



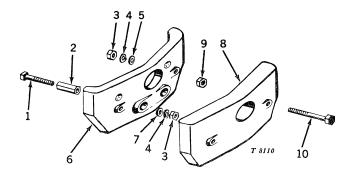
Key 1 2 3 4 5 6 7	Part No. F 3630 R B 3690 R 14H 866 A AM 3914 T M 4322 T AM 3935 T M 4376 T 22H 558 A	Serial No. (325001-329999) (325001-329999) (325001-329999) (325001-329999) (325001-329999) (325001-329999) (325001-329999)	Description Emblem, manual steering Ring, "O" Nut, hex., jam, 5/8" Wheel, steering Washer, bronze Seal, oil Bushing (2 used) Screw, set, 1/4" x 1/4"
9	AM 3934 T	(325001-329999)	Housing (M4319T) instrument panel with bushings, oil seal, and
10 11 12 13 14 15 16 17 18 19 20 21 22 23 24	26H 77 A AM 3915 T M 4323 T 34H 78 A AM 3936 T M 594 T 34H 101 A 19H 1732 A 12H 304 A M 1923 T M 2654 T 21H 1144 A M 2291 T M 2655 T M 2655 T M 2047 T T 11423 T	(325001-329999) (325001-329999) (325001-329999) (325001-329999) (325001-329999) (325001-329999) (325001-329999) (325001-329999) (325001-329999) (325001-329999) (325001-329999) (325001-329999) (325001-329999) (325001-329999) (325001-329999) (325001-329999)	roll pins  Key, Woodruff, 3/16" x 3/4" (2 used)  Joint, universal  Coupling  Pin, roll, 3/16" x 1-1/8"  Shaft  Screw, cap (special) 1/4" x 1-1/8" (packed 5 in a pkg.)  Pin, roll, 1/4" x 1" (2 used)  Screw, cap, 3/8" x 1-1/4" (3 used)  Washer, lock, 3/8" (3 used)  Panel, instrument (S)  Panel, instrument (U)  Screw, mach., 1/4" x 1/2" (4 used)  Plug, button, cigarette lighter  Plug, button, dash lamp  Screw, socket head cap
25 26 27 28	T 11423 T AT 11379 T T 11716 T T 11717 T	(325001-329999) (325001-329999) (325001-329999) (325001-329999)	Screw, cap, special Bushing, sleeve Block, center Pin, cross

# INSTRUMENT PANEL AND STEERING SHAFT (Serial No. 330000-up)



Key	Part No.	Serial No.	Description
1	26H 77 A	(330000-	Key, Woodruff, $3/16$ " x $3/4$ " (2 used)
	M 594 T	(330000-	Screw, cap, socket head, special (packed 5 in a pkg.)
2 3	AT 10768 T	(330000- )	Shaft, steering
4	M 4323 T	(330000- )	Coupling
5	34H 78 A	(330000-	Pin, roll, 3/16" x 1-1/8"
6	AT 10791 T	(330000)	Joint, universal
7	19H 1139 A	(330000-	Screw, cap, 3/8" (3 used)
8	12H 304 A	(330000-	Washer, lock, 3/8" x 1-1/8" (3 used)
9	AT 10760 T	(330000- j	Support, steering shaft
10	M 4376 T	(330000- )	Bushing (2 used)
11	AM 3935 T	(330000- )	Seal, oil
12	M 4322 T	(330000 )	Washer, plain, special
13	AM 3914 T	(330000-	Wheel, steering
14	14H 866 A	(330000-	Nut, hex., jam, 5/8"
15	B 3690 R	(330000- )	Ring, "O"
16	F 3630 R	(330000- )	Emblem, manual steering
17	T 10910 T	(330000- )	Bushing
18	AT 10763 T	(330000-	Housing (T10863T) instrument panel with bushing and roll pins
19	M 2047 T	(330000- )	Plug, button, dash lamp and key switch holes (2 used)
20	T 10951 T	(330000- )	Panel, instrument
21	M 2291 T	(330000- )	Plug, button, cigarette lighter hole
22	21H 1144 A	(330000	Screw, mach., 1/4" x 1/2" (4 used)
23	19H 1800 A	(330000-	Screw, cap, 3/8" x 1-1/2"
24	12H 304 A	(330000-	Washer, lock, 3/8" (4 used)
25	19H 1732 A	(330000-	Screw, cap, 3/8" x 1-1/4" (3 used)
26	34H 101 A	(330000-	Pin, roll, 1/4" x 2" (2 used)
27	T 11534 T	(330000- )	Pin, groov-, special

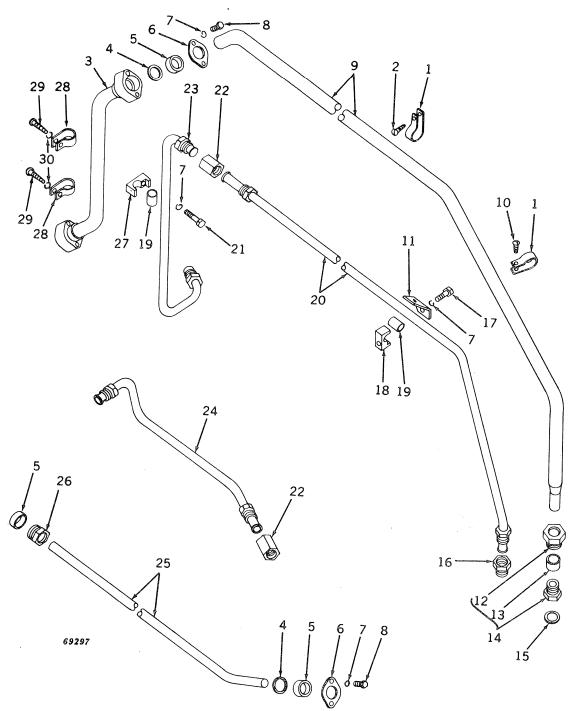
### FRONT WEIGHT ATTACHMENT



Key	Part	No.	Seri	al No.		Description
1	M 25	582 T	(	CORP.	)	Bolt (special) 5/8" x 5-1/2" (2 used)
2	M 21	160 T	Ì	192	j	Pilot (2 used)
3	14H 7	760 A	(	69	)	Nut, hex., 5/8" (4 used)
4	12H 2	294 A	(	50	)	Washer, lock, 5/8" (4 used)
5	24H 13	368 A	(	co-		Washer, plain, 21/32" x 1-5/16" x .090" (2 used)
6	AM 23	332 T	(	600	Ì	WEIGHT, INNER (145 LBS.) (CONSISTS OF ONE M2546T FRONT WEIGHT AND ONE AT15577T ATTACHING HARDWARE)
7	24H 11	106 A	(	està	•	Washer, plain, 11/16" x 1-3/4" x .134" (2 used)
8	AM 23	333 T	Ċ	~	j	WEIGHT, OUTER (150 LBS.) (CONSISTS OF ONE M2547T FRONT WEIGHT AND ONE AT16776T ATTACHING HARDWARE)
9		321 A	(	-	)	Nut, hex., 5/8" (2 used)
10	M 25	548 T	(		)	Bolt (special) 5/8" x 7-3/4" (2 used)

Capital letters indicate an attachment. Attachments must be listed on separate order from replacement parts order.

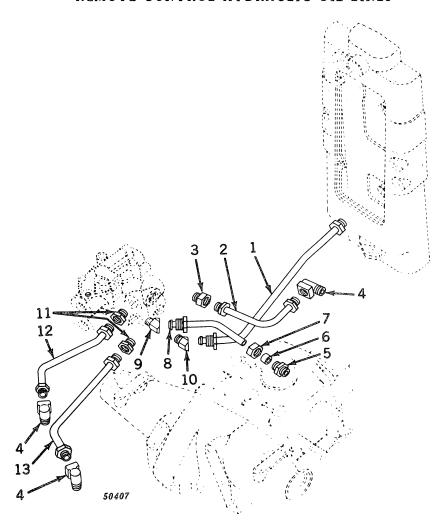
### TOUCH-O-MATIC OIL LINES



### TOUCH-O-MATIC OIL LINES -- Continued

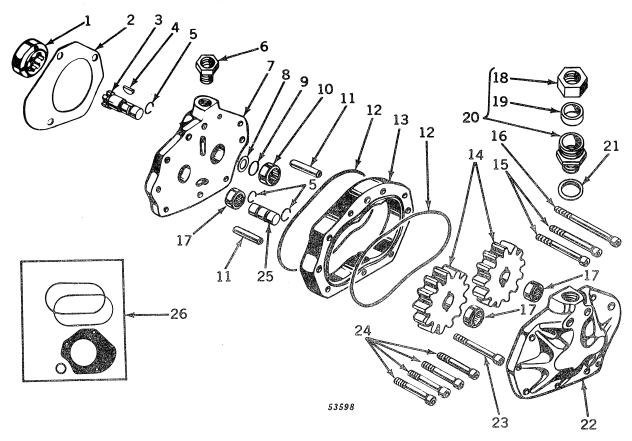
Key	Part No.	Serial No.	Description
1	AM 2985 T	( - 1	Clamp, tube with speed nut (2 used)
2	M 567 T	} _ {	Screw, sheet metal, No. 10 x 1-1/4"
3	AM 2998 T	-329999)	Line, pump inlet in panel
J	AT 10765 T	(330000-	Line, pump inlet in panel
4	M 3247 T	,	Ring, seal (2 used)
5	M 3246 T	} _ {	Seal (3 used)
4 5 6	M 3250 T	} _ {	Flange (2 used)
7	12H 302 A	) - i	Washer, lock, 1/4" (8 used)
8	19H 1948 A	·	Screw, cap, 1/4" x 3/4" (4 used)
ğ	M 3760 T	/ <b>-32</b> 9999 <b>\</b>	Line, pump inlet, front
-	T 11004 T	(330000-330301)	Line, pump inlet, front
	T 10916 T	(330302- )	Line, pump inlet, front
10	M 2474 T	· - )	Screw, sheet metal, No. 10 x 7/8" (sub. for M364T) (packed 4 in a pkg.)
11	M 3251 T	ì - í	Bracket
12	M 1041 T	( -330301)	Nut (sub. for M1158T)
	M 3190 T	(330302- )	Nut `
13	M 1040 T	( -330301)	Sleeve
	M 3189 T	(330302- )	Sleeve
14	AM 1087 T	( -330301)	Nut, with sleeve and connector
	AM 2945 T	(330302 )	Connector, with nut and sleeve
15	T 13213 T	( -330301)	Washer, aluminum (sub. for M1038T) (packed 2 in a pkg.)
	M 3192 T	(330302- )	Gasket
16	M 1370 T	( - )	Connector
17	<b>19H 20</b> 36 A	( - )	Screw, cap, 1/4" x 7/8"
18	M 2394 T	( - )	Clamp
19	M 2395 T	( - )	Sleeve (4 used)
20	AM 1448 T	( -329999)	Line, pump outlet, front
	AT 10379 T	(330000- )	Line, pump outlet, front
21	19H 1898 A	( -329999)	Screw, cap, 1/4" x 1-1/2" (3 used)
	19H 1791 A	(330000-	Screw, cap, 1/4" x 1-1/4" (3 used)
22	M 1350 T	()	Connector (2 used)
<b>2</b> 3	AM 2999 T	(329999)	Line, pump outlet in panel
	AT 10766 T	(330000-	Line, pump outlet in panel
24	AM 2990 T	(	Line, pump outlet, rear
	AM 3413 T	( ~ )	Line, pump outlet, rear (S) when equipped with dual touch-o-matic
25	M 3259 T	( - )	Line, pump inlet, rear
<b>6</b> . <i>a</i>	M 3726 T	( - )	Line, pump inlet, rear (S) when equipped with dual touch-o-matic
26	M 3249 T	( - )	Nut
27	M 2394 T	(329999)	Clamp (3 used)
80	T 10532 T	(330000-	Clamp (3 used)
28	AM 2985 T	(330000	Clamp, tube, with speed nut (2 used)
20	T 10531 T	(330000) (329999)	Clamp, tube (2 used)
<b>2</b> 9	M 567 T		Screw, sheet metal, No. 10 x 1-1/4" (2 used)
20	21H 1019 A	(330000-	Screw, mach., No. 10 x 1/2" (2 used)
30	12H 246 A	(330000-	Washer, lock, No. 10 (2 used)

### REMOTE CONTROL HYDRAULIC OIL LINES



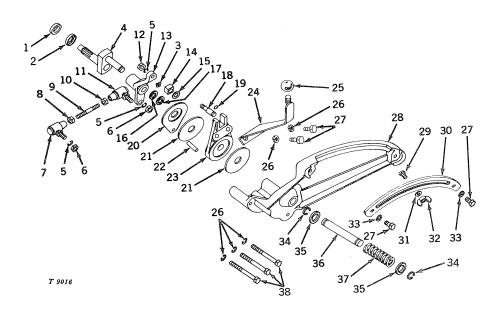
Key	P	art No.		Serial No.		Description
1	AM	3116 T	(	-	)	Line, instrument panel to control valve
2	AM	2424 T	Ì	-	)	Line, control valve to cylinder and valve housing
3	M	1370 T	į		j	Connector, control valve
4 5	M	1342 T	į		j	Elbow (3 used)
5	M	2638 T	į	MP.	j	Body, connector
6	M	1167 T	į	**	j	Seal
7	M	1166 T	Ì	•	ĺ	Nut
8	AM	2425 T	Ì	·	j	Line, bypass, control valve to front cover
9	M	2642 T	į	es.	ý	Elbow, control valve
10	M	13 <b>45</b> T	Ì		ý	Elbow
11	L	1670 C	į		ý	Adaptor, control valve (2 used)
12	MA	3118 T	į	∞.	j	Line, coupling, left
13	AM	3117 T	Ċ	ųp.	j	Line, coupling, right

## TOUCH-O-MATIC PUMP



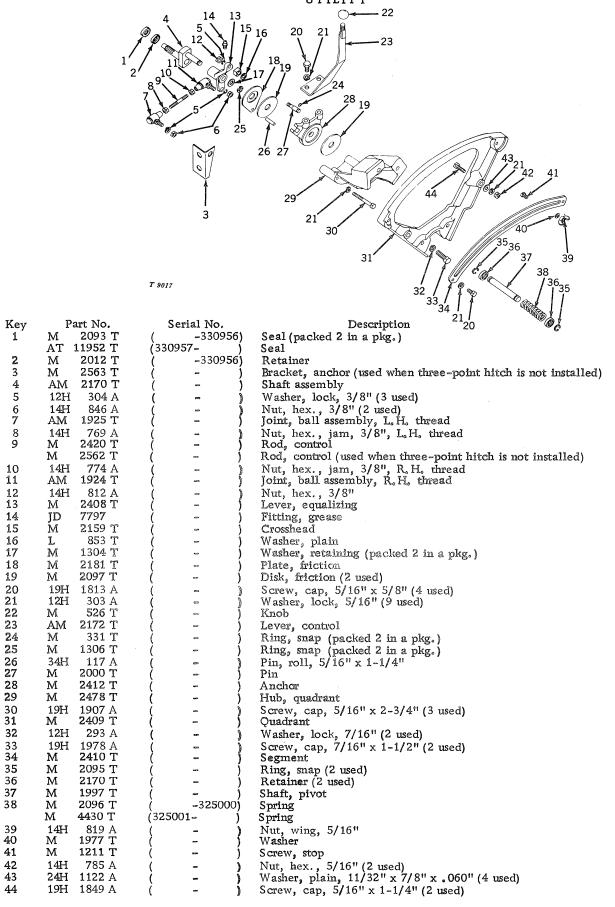
Key	F	art No.	Serial No.	Description
1 ′	M	1845 T	( - )	Coupling
2	M	1039 T	· - )	Gasket (packed 2 in a pkg.)
3	M	1868 T	( S	Shaft, drive
4	M	1869 T	) - j	Key, Woodruff (special)
4. 5	M	1871 T	( - )	Ring, snap (3 used)
6	M	1370 T	) = )	Connector
7	M	1769 T	· · ·	Base
8	M	1865 T	· · ·	Washer (packed 5 in a pkg.)
9	M	1866 T	( )	Ring, "Ö"
10	JD	8804 T	( - )	Bearing, needle
11	M	1027 T	( - )	Pin, dowel (2 used)
12	$\mathbf{T}$	16572 T	( - )	Ring, sealing (2 used) (sub. for M1030T) (packed 2 in a pkg.)
13	M	1029 T	( - j	Center (sub. for AM1100T)
14	M	1870 T	( )	Gear (2 used)
15	M	507 T	( 455-	Screw, cap (special) 5/16" x 2-1/2" (2 used)
16	M	508 T	( )	Screw, cap (special) 5/16" x 3-1/4"
17	JD	8803 T	( - )	Bearing, needle (3 used)
18	M	1041 T	( -330301)	Nut (sub. for M1158T)
	M	3190 T	(330302- )	Nut
19	M	1040 T	( -330301)	Sleeve
	M	3189 T	(330302- )	Sleeve
20	AM	1087 T	( -330301)	Connector, with nut and sleeve
	MA	2945 T	(330302- )	Connector, with nut and sleeve
21	T	13213 T	( -330301)	Washer, aluminum (sub. for M1038T) (packed 2 in a pkg.)
	M	3 <b>192</b> T	(330302-	Gasket
22	M	1770 T	( -330301)	Cover
	M	3191 T	(330302- )	Cover
<b>2</b> 3	M	1036 T	( 📟 )	Screw, cap (special) 5/16" x 2-1/4"
24	M	1035 T	( - )	Screw, cap (special) 5/16" x 1-3/4" (4 used)
25	M	1867 T	( - )	Shaft, idler
26	AM		( - )	Gasket set for series 320 and 330 pump
	AM		(330301)	Pump, complete
• •	AM	29 <b>47</b> T	(330302- )	Pump, complete

# TOUCH-O-MATIC QUADRANT ASSEMBLY STANDARD

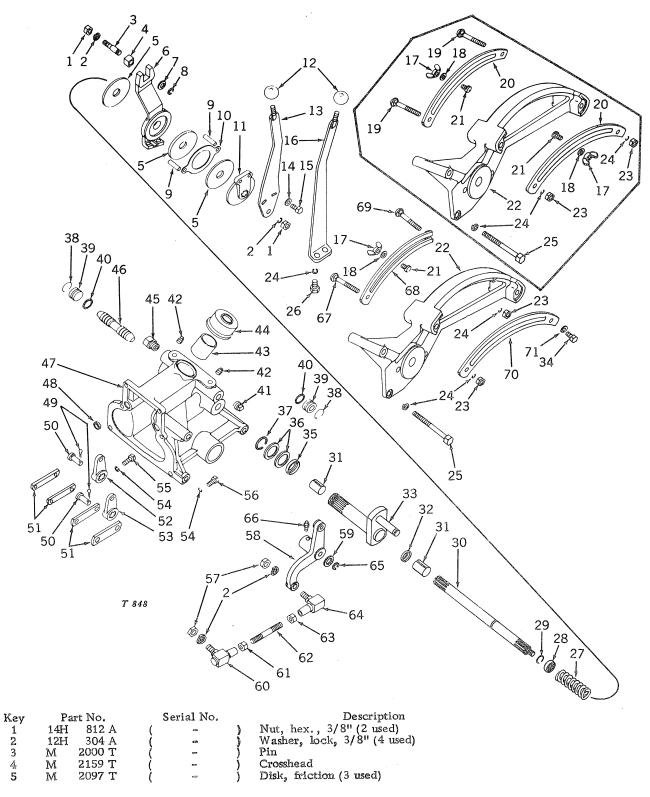


Key	Part No.	Serial No.	Description
1	M 2093 T	( -3309 <b>56</b> )	Seal (packed 2 in a pkg.)
	AT 11952 T	(330957 <b>-</b> )	Seal '
2	M 2012 T	( -3309 <b>56</b> )	Retainer
3	ID 7797	( - )	Fitting, grease
4	AM 2031 T	(·	Shaft assembly
5	12H 304 A	( = )	Washer, lock, 3/8" (3 used)
6	14H 846 A	( - )	Nut, hex., 3/8" (2 used)
7	AM 1925 T	( - )	Joint, ball assembly, L. H. thread
8	14H 769 A	( - )	Nut, hex., jam, 3/8", L.H. thread
9	M 2141 T	( ~ )	Rod
10	14H 774 A	( - )	Nut, hex., jam, 3/8", R.H. thread
11	AM 1924 T	( - )	joint, ball assembly, R. H. thread
12	14H 812 A	( - )	Nut, hex., 3/8"
13	M 1828 T	( - )	Lever, equalizing
14	M 2159 T	( )	Crosshead
15	L 853 T	( - )	Washer, plain
16	M 1304 T	( - )	Washer, retaining (packed 2 in a pkg.)
17	M 1306 T	( - )	Ring, snap (packed 2 in a pkg.)
18	M 2000 T	( - )	Pin
19	M 331 T	( - )	Ring, snap (packed 2 in a pkg.)
20	M 2181 T	( - )	Plate, friction
21	M 2097 T	( - )	Disk, friction (2 used)
22	34H 117 A	( - )	Pin, roll, 5/16" x 1-1/4"
23	M 1921 T	( ~ )	Anchor
24	AM 2033 T	( - )	Lever, control
25	M 526 T	( - )	Knob
26	12H 303 A	( - )	Washer, lock, 5/16" (5 used)
27	19H 1813 A	( - )	Screw, cap, 5/16" x 5/8" (4 used)
28	M 1822 T	( )	Quadrant
29	M 1211 T	( = )	Screw, stop
30	M 2101 <b>T</b>	(	Segment
31	M 1977 T	( )	Washer
32	14H 819 A	( )	Nut, wing, 5/16"
33	24H 1289 A	( "	Washer, plain, 21/64" x 5/8" x .048" (2 used)
34	M 2095 T	( - )	Ring, snap (2 used)
35	M 2170 T	( - )	Retainer (2 used)
36	M 1997 T	( , , , , , , , , , , , , , , , , , , ,	Shaft, pivot
37	M 2096 T	( -325000)	Spring
	M 4430 T	(325001- )	Spring
38	19H 1907 A	( - )	Screw, cap, $5/16$ " x $2-3/4$ " (3 used)

## TOUCH-O-MATIC QUADRANT ASSEMBLY UTILITY



TOUCH-O-MATIC FRONT COVER AND QUADRANT STANDARD TRACTOR WHEN EQUIPPED WITH DUAL TOUCH-O-MATIC

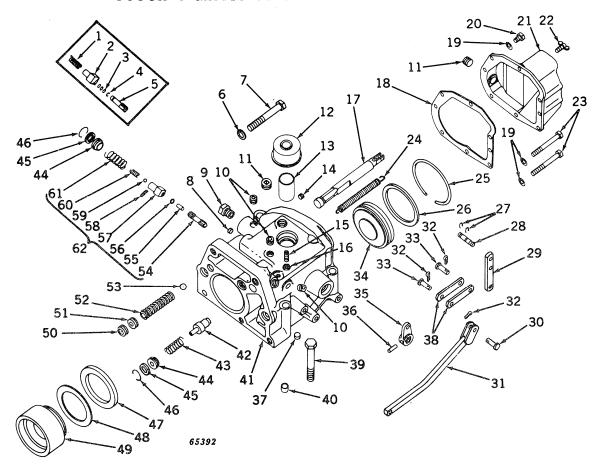


# TOUCH-O-MATIC FRONT COVER AND QUADRANT -- Continued STANDARD TRACTOR WHEN EQUIPPED WITH DUAL TOUCH-O-MATIC

Key	Part No.	Serial No.	Description
6	M 3563 T	( - )	Lever
7	L 853 T	( - )	Washer
8	M 331 T	( - )	Ring, snap (packed 2 in a pkg.)
9	34H 117 A	( - )	Pin, roll, 5/16" x 1-1/4" (2 used)
10	M 1910 T	( - )	Plate, friction
11	M 1809 T	( - )	Hub
12	M 526 T	( - )	Knob (2 used)
13	AM 3429 T	( - )	Lever, left control
14	24H 1287 A	( , )	Washer, plain, 9/32" x 5/8" x .060" (2 used)
15 16	19H 1919 A AM 3 <b>428</b> T	}	Screw, cap, 1/4" x 5/8" (2 used)
17	14H 819 A	( - )	Nut, wing, 5/16" (2 used)
18	M 1977 T	} - {	Washer, plain (special) (2 used)
19	3H 1506 A	· - i	Bolt, cge., 5/16" x 3" (2 used)
20	M 2101 T	· - 5	Segment (2 used)
21	M 1211 T	( - )	Screw, stop (2 used)
22	AM 3729 T	( - )	Quadrant (M3990T) with left segment, cap screw, and cge. bolt
			(sub. for M3574T)
23	14H 785 A	( - )	Nut, hex., 5/16" (2 used)
24	12H 303 A	( - )	Washer, lock, 5/16" (5 used)
25	19H 2044 A		Screw, cap, 5/16" x 4" (3 used)
26 <b>27</b>	19H 1813 A M 2096 T	-325000	Screw, cap, 5/16" x 5/8" (2 used)
64 /	M 4430 T	(325001-	Spring Spring
28	M 2170 T	( - )	Retainer
29	M 2095 T	· - 1	Ring, snap
30	M 3737 T	( == )	Shaft, left control
31	M 3736 T	( · · · )	Bushing (2 used)
32	AM 3426 T	( - )	Seal, oil
33	AM 3427 T	( - )	Shaft, hollow lever assembly
34	19H 1900 A*	( - )	Screw, cap, 5/16" x 3/4"
35	R 35645 R	( = )	Seal, oil (sub. for AM2555T)
36	M 847 T	( - )	Washer, plain (special) (2 used)
37 38	M 205 T M 3265 T	}	Ring, snap Ping snap /2 weed/ (nasked 2 in a pkg.)
39	M 3265 T M 3266 T		Ring, snap (2 used) (packed 2 in a pkg.) Sub. one T12619T and one T13119T
40	M 543 T	(	Sub. one T13119T and one T12619T
41	15H 276 A		Plug, pipe, 3/8"
42	15H 253 A		Plug, pipe, 1/8" (2 used)
43	AM 1576 T	·	Tube, filler
44	AM 1586 T	( · · )	Cap, breather
45	M 1370 T	( 65	Connector
46	M 2919 T	( - )	Valve, shuttle
47	M 4053 T	( )	Sub. one T18482T, one T18481T, one T11392T, one T11397T, one
40	M 2450 T	/	T11399T, one M1098T, and one AM1074T
48 49	M 3150 T 11H 233 A		Seal (2 used) (packed 5 in a pkg.) Pin, cotter, 3/32" x 1/2" (4 used)
50	L 307 T	(1)	Pin (4 used)
51	M 1980 T	\\	Link (4 used)
52	M 3507 T	)	Crank, control, left
53	M 3506 T	( - )	Crank, control, right
54	12H 302 A	( - )	Washer, lock, 1/4" (7 used)
55	19H 1791 A	( - )	Screw, cap, 1/4" x 1-1/4" (2 used)
56	<b>19H 20</b> 36 A	( - )	Screw, cap, 1/4" x 7/8" (5 used)
57	14H 846 A	( - )	Nut, hex., 3/8" (2 used)
58	M 3564 T	( - )	Lever, equalizing
59	M 1304 T	<b>,</b> , ,	Washer, retaining (packed 2 in a pkg.)
60	AM 1925 T	( "	Joint, ball assembly, left-hand thread
61 <b>62</b>	14H 769 A M 3 <b>7</b> 30 T	-	Nut, hex., jam, 3/8", left-hand thread Rod, control
63	14H 774 A	( - )	Nut, hex., jam, 3/8", right-hand thread
<b>64</b>	AM 1924 T	\ _ \ \	Joint, ball assembly, right-hand thread
65	M 1306 T	<b>'</b>	Ring, snap (packed 2 in a pkg.)
66	JD 7797	( ~ )	Fitting, grease
67	3H 1506 A*	( - )	Bolt, cge., 5/16" x 3"
68	AM 3728 T*	( - <b>)</b>	Segment, left
69	3H 1515 A*	· - )	Bolt, cge., 5/16" x 2"
70	M 2101 T*	· - )	Segment, right
71	12H 303 A*	( - )	Washer, lock, 5/16"

<sup>\*</sup>Replacement parts for AM3729T Quadrant Assembly when AM3729T has been installed on tractor as a service part.

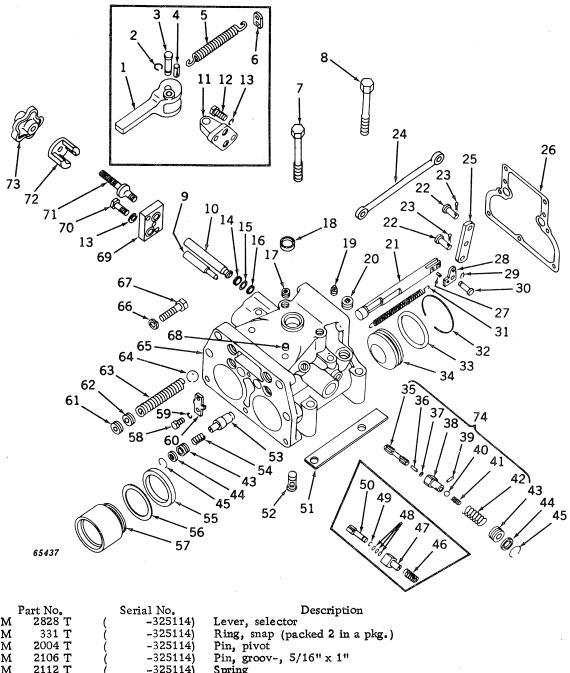
### TOUCH-O-MATIC CYLINDER AND VALVE HOUSING



## TOUCH-O-MATIC CYLINDER AND VALVE HOUSING -- Continued

		•	ziivzii iiivz viizvi iioodiiva == Continucu
Key	Part No.	Serial No.	Description
1 2	F 3322 R	( -325000)	Spring (sub. for H834R)
3	M 2623 T M 515 T	( -325000) ( -325000)	Valve, check Shim, .002", check valve push rod (as required) (sub. for AM762T)
•	141 010 1	( -323000)	(packed 5 in a pkg.)
	R 28785 R	( -325000)	Shim, .005", check valve push rod (as required) (sub. for AM763T) (packed 5 in a pkg.)
	R 28786 R	-325000)	Shim, .010", check valve push rod (as required) (sub. for AM764T) (packed 5 in a pkg.)
4	M 519 T	( -325000)	Ring, snap (packed 3 in a pkg.)
5	M 1964 T	-3 <b>25</b> 000)	Rod, push
6	12H 301 A	( - )	Washer, lock, 1/2"
7	19H 1781 A	( - <b>)</b>	Screw, cap, 1/2" x 3-1/2"
8	M 1102 T	( - )	Plug, cupped
9	M 1370 T	( - )	Connector
10	15H 275 A	( - )	Plug, pipe, ctsk., 1/4" (3 used)
11 12	15H 624 A AM 1586 T	} = {	Plug, pipe, ctsk., 1/2" (2 used)
13	AM 1576 T	} _ {	Cap, breather Tube, filler
14	15H 276 A	, ,	Plug, pipe, ctsk., 3/8"
15	22H 567 A	- 1	Screw, set, 1/4" x 1-1/4" (headless cup point)
16	<b>14H 7</b> 86 A	( - j	Nut, hex., 1/4"
17	AM 1920 T	( - )	Valve, control
18	M 2264 T	( - )	Gasket
19	12H 303 A	( - )	Washer, lock, 5/16" (8 used)
20 <b>21</b>	19H 2127 A AM 2437 T	} - {	Screw, cap, 5/16" x 7/8" (6 used)
22	AM 292 T	} - {	Cover, front (M2618T), with pipe plugs Cock, drain
23	19H 1904 A	) _ ·	Screw, cap, 5/16" x 3" (2 used)
24	M 2260 T	} - {	Spring
25	M 3042 T	( - )	Ring, snap
26	M 2261 T	( - )	Seal
27	M 2396 T	( ~ )	Ring, snap (2 used) (packed 10 in a pkg.)
28	M 1965 T	( - )	Pin managem managem 1 24774
29 30	M 2154 T	( -325313)	Sub. one T13860T, one T13861T, and one 34H7A Sub. one L307T and one 11H233A
30	L 307 T	(325314-	Pin
31	AM 2035 T	) - j	Link, control assembly
32	11H 233 A	(325314-	Pin, cotter, 3/32" x 1/2" (3 used)
33	L 307 T	( - )	Pin (2 used)
3 <b>4</b>	M 3329 T	( - )	Head, cylinder
3 <b>5</b> 36	M 1815 T 34H 47 A	( - )	Crank, control
37	M 523 T		Pin, roll
38	M 1980 T	} ~	Plug, cupped Link, connecting (2 used)
39	M 804 T	( )	Screw, cap (special) 1/2" x 4-1/4" (4 used)
<b>4</b> 0	M 1873 T	( - )	Dowel (2 used) (S)
41	AM 3160 T	( - )	Housing, cylinder and valve (M3330T) with cupped plugs
42	M 522 T	( - )	Valve, by-pass
<b>4</b> 3 44	F 3322 R M 3266 T	( - )	Spring (sub. for H834R)
45	M 543 T	}	Sub. one T12619T and one T13119T Sub. one T13119T and one T12619T
46	M 3265 T	}	Ring, snap (2 used) (packed 2 in a pkg.)
47	F 834 R	( - j	Ring, piston
48	F 919 R	( - )	Washer
49	M 1780 T	( - )	Piston
50 51	M 1832 T M 521 T	(	Screw, lock
51 52	M 521 T M 1552 T	} - }	Screw, adjusting
<b>5</b> 3	M 886 T	} _ {	Spring, relief Ball, relief valve
54	M 4431 T	(325001 )	Rod, check valve push
<b>5</b> 5	AT 10470 T	(3 <b>25</b> 001 <b>–</b> 3 <b>25</b> 313)	Ball, check, push rod service package, with check valve (sub. for
			AM4001T)
E.C	AT 10565 T	(325314- )	Ball, check, push rod service package
56 57	M 4429 T	(325001- )	Shim (approx. 3 used) (packed 3 in a pkg.)
57	AT 10470 T	(325001 )	Ball, check, push rod service package, with check valve (sub. for
58	34H 7 A	(325001-	M4422T) Pin, roll, 5/64" x 5/8"
59	M 2081 T	(325001-	Ball
60	M 4428 T	(325001- )	Spring
61	T 10604 T	(325001- )	Spring (sub. for M1321T)
62	AT 10471 T	( - )	Two-stage check valve assembly

## TOUCH-O-MATIC CYLINDER AND VALVE HOUSING STANDARD TRACTOR WHEN EQUIPPED WITH DUAL TOUCH-O-MATIC

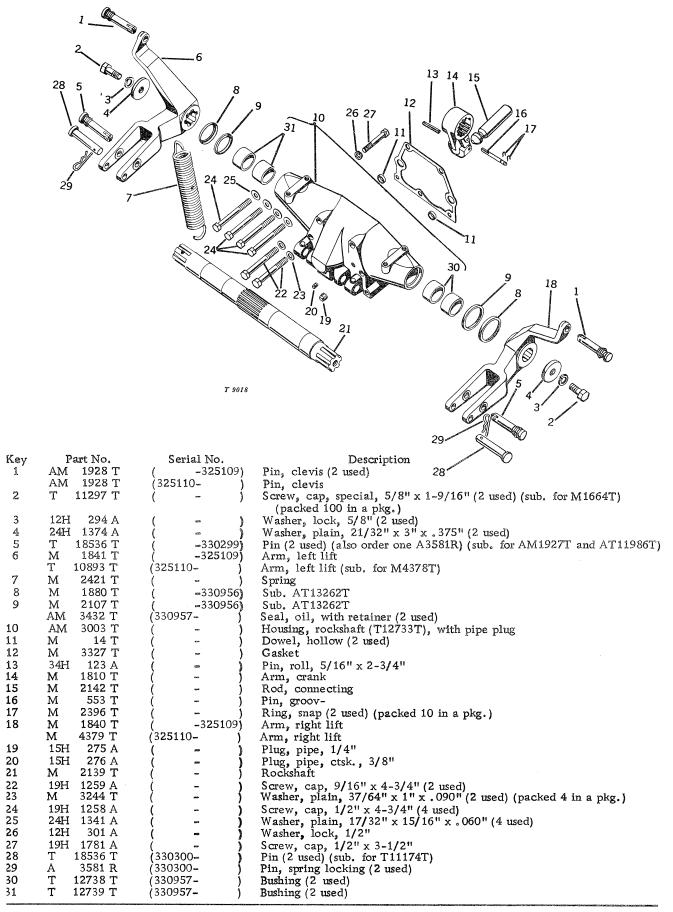


Key	I	Part No.	Serial No.	Description
1	M	2828 T	( -325114)	Lever, selector
2	M	331 <b>T</b>	( -3 <b>25114</b> )	Ring, snap (packed 2 in a pkg.)
3	M	2004 T	( -3 <b>25114</b> )	Pin, pivot
4	M	2106 T	( -325114)	Pin, groov-, 5/16" x 1"
5	M	2112 T	( -3 <b>25114</b> )	Spring
6	M	33 <b>74 T</b>	( -3 <b>25114</b> )	Clip, attaching

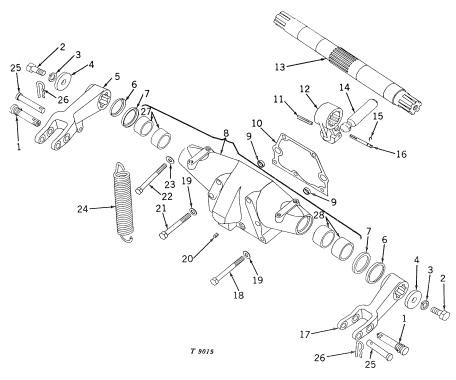
# TOUCH-O-MATIC CYLINDER AND VALVE HOUSING -- Continued STANDARD TRACTOR WHEN EQUIPPED WITH DUAL TOUCH-O-MATIC

Key	Part No.	Serial No.	Description
7 ′	M 2122 T	( - )	Screw, cap, rear, special, 1/2" x 3-3/4" (2 used)
8	M 3232 T	( - )	Screw, cap, front, special, 1/2" x 4-1/2" (2 used)
9	M 1927 T	( - )	Valve, crossover, bottom
10	M 1992 T	( - )	Valve, crossover, top
11 12	M 2555 T 19H 2284 A	( -325114) ( -325114)	Bracket Scrove can 3/8" x 7/8" (2 mad)
13	12H 304 A	( -325114)	Screw, cap, 3/8" x 7/8" (2 used) Washer, lock, 3/8" (2 used)
14	M 3110 T	- 525111	Washer, retaining (2 used)
15	M 4099 T	· -	Washer, back-up (2 used) (packed 4 in a pkg.)
16	M 3150 T	( - )	Seal, oil (2 used) (packed 5 in a pkg.)
17	15H 275 A	( - )	Plug, pipe, ctsk. hd., 1/4" (8 used)
18	A 3910 R	( ~ )	Plug (sub. for L1196T)
19	15H 253 A		Plug, pipe, sq. hd., 1/8" (3 used)
20 21	15H 624 A AM 1920 T	) - )	Plug, pipe, ctsk. hd., 1/2" (2 used)
22	AM 1920 T L 307 T	} - {	Valve control, with rollpin (2 used) Pin (4 used)
23	11H 233 A	( = 1	Pin, cotter (4 used)
24	AM 1078 T	· - 1	Rod, valve (2 used)
25	M 1984 T	( - )	Equalizer (2 used)
26	M 1117 T	( - )	Gasket, front cover (packed 2 in a pkg.)
27	34H 35 A	( - )	Pin, roll, 1/8" x 3/8" (2 used)
28	M 1898 T	( - )	Clip (2 used)
29 30	M 2396 T M 2104 T	)	Ring, snap (2 used) (packed 10 in a pkg.)
31	M 2104 T M 2105 T	}	Pin (2 used) Spring (2 used)
32	M 3267 T	}	Ring, snap (2 used)
33	M 540 T	\ _ \ \	Seal (2 used)
34	M 3268 T	( )	Head, cylinder (2 used)
35	M 4431 T	(325001 )	Rod, check valve push (2 used)
3 <b>6</b>	AT 10470 T	(325001-325313)	Ball, check, push rod service package, with check valve (2 used)
	ATT 40ECETT	/2DE244 1	(sub. for AM4001T)
37	AT 10565 T M 4429 T	(325314- ) (325001- )	Ball, check, push rod service package
38	AT 10470 T	(325001-	Shim (approx. 6 used) (packed 3 in a pkg.) Ball, check, push rod service package, with check valve (2 used)
30	111 301/01	(323002	(sub. for M4422T)
39	34H 7A	(325001-)	Pin, roll, 5/64" x 5/8" (2 used)
40	M 2081 T	(325001- )	Balí (2 used)
41	M 4428 T	(325001- )	Spring (2 used)
42	T 10604 T	(325001-	Spring (2 used) (sub. for M1321T)
43	M 3266 T	( 2 )	Sub. one T12619T and one T13119T
44.	M 543 T		Sub. one T13119T and one T12619T
45 46	M 3265 T F 3322 R	( -325000)	Ring, snap (4 used) (packed 2 in a pkg.) Spring (2 used) (sub. for H834R)
47	M 2623 T	( -325000)	Valve, check (2 used)
48	M 515 T	( =325000)	Shim, .002" (as required) (sub. for AM762T) (packed 5 in a pkg.)
	R 28785 R	( ~325000)	Shim, .005" (as required) (sub. for AM763T) (packed 5 in a pkg.)
	R 28786 R	( -325000)	Shim, .010" (as required) (sub. for AM764T) (packed 5 in a pkg.)
49	M 519 T	( -325000)	Ring, snap (2 used) (packed 3 in a pkg.)
50	M 1964 T	( -325000)	Rod, check valve push (2 used)
51	M 3228 T	( - )	Spacer (2 used)
52 53	M 3996 T M <b>522</b> T	( 20	Sub. one M1098T and one T18481T
54	F 3322 R		Valve, by-pass (2 used) Spring (2 used) (sub. for H834R)
55	A 3459 RT	\ _ \	Ring, piston (2 used)
56	A 3460 RT	· -	Washer (2 used)
57	M 2041 T	( w )	Piston (2 used)
58	19H 2020 A	( - )	Screw, cap, 5/16" x 1/2"
59 60	12H 303 A	( - )	Washer, lock, 5/16"
60	M 2103 T	}	Anchor, spring
61 62	M 1832 T M 521 T	} - }	Screw, lock (2 used) Screw, adjusting (2 used)
63	M 1552 T	} _ {	Spring (2 used)
64	M 886 T	-	Ball (2 used)
65	AM 3004 T	( - )	Housing, cylinder (M3378T) and valve, with cupped plugs
66	12H 293 A	( <b>-</b> )	Washer, lock, 7/16" (2 used)
67	19H 1740 A	( <b>-</b> )	Screw, cap, 7/16" x 1-3/4" (2 used)
68 69	M 1102 T	( ~ )	Plug, cup (CP138 Kickhaefer) (2 used)
69 70	M 4407 T 19H 1139 A	(325115- ) (325115- )	Plate, valve
70 71	M 4408 T	(325115-	Screw, cap, 3/8" x 1-1/8" (2 used) Screw, special
72	M 4409 T	(325115-	Cover
73	M 4410 T	(325115- )	Handwheel
74	AT 10471 T	( - j	Two-stage check valve assembly (2 used)
-			

## TOUCH-O-MATIC ROCKSHAFT ASSEMBLY STANDARD

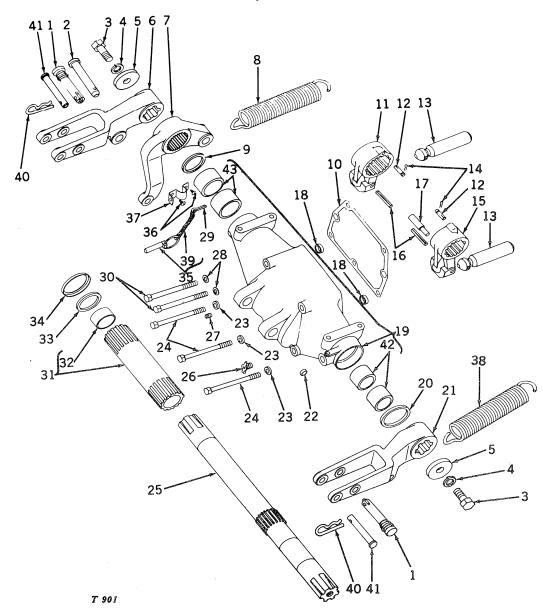


# TOUCH-O-MATIC ROCKSHAFT ASSEMBLY UTILITY



Key 1 2	Part No. T 18536 T T 11297 T	Serial No. ( -330299)	Description Pin (2 used) (also order one A3581R) (sub. for AM1927T and AT11986T) Screw, cap (special) 5/8" x 1-9/16" (2 used) (sub. for M1664T)
3 4 5 6 7	12H 294 A 24H 1374 A M 2415 T M 1880 T M 2107 T	( - ) ( - ) ( -330956)	(packed 100 in a pkg.) Washer, lock, 5/8" (2 used) Washer, plain, 21/32" x 3" x .375" (2 used) Arm, lift, left Sub. AT13262T
, 8 9	M 2107 T AM 3432 T M 3280 T AT 11951 T M 14 T	( -330956) (330957- ) ( -330956) (330957- )	Sub. AT13262T Seal, oil, with retainer (2 used) Sub. one AT11951T and two AM3432T Housing, rockshaft assembly (T12737T) Dowel, hollow (2 used)
10 11 12 13	M 3327 T 34H 123 A M 1810 T M 2139 T		Gasket Pin, roll, 5/16" x 2-3/4" Arm, crank Rockshaft
14 15 16 17	M 2142 T M 2396 T M 553 T M 2414 T	( 200 )	Rod, connecting Ring, snap (2 used) (packed 10 in a pkg.) Pin, groov- (special) Arm, lift, right
18	19H 1258 A 19H 1258 A	( - )	Screw, cap, bottom holes, 1/2" x 4-3/4" (2 used when anchor yoke is installed)  Screw, cap, bottom and center holes, 1/2" x 4-3/4" (4 used when anchor yoke is omitted)
19 20 21	24H 1341 A 15H 275 A 19H 1266 A	( ~ )	Washer, plain, bottom and center holes, 17/32" x 15/16" x .060" (4 used) Plug, pipe, 1/4" Screw, cap, center holes, 1/2" x 5-7/8" (2 used when anchor yoke
22	19H 1265 A	( - )	is installed) Screw, cap, top holes, $9/16$ " x 5-7/8" (2 used when anchor yoke is installed)
<b>2</b> 3	M 3244 T	( - )	Screw, cap, top holes, 9/16" x 4-3/4" (2 used when anchor yoke is omitted) Washer, plain (special) top holes, 37/64" x 1" x .090" (2 used) (packed 4 in a pkg.)
24 25 26 27 28	M 2593 T T 18536 T A 3581 R T 12738 T T 12739 T	( - ) (330300- ) (330300- ) (330957- )	Spring Pin (2 used) (sub. for T11174T) Pin, spring locking (2 used) Bushing (2 used) Bushing (2 used)

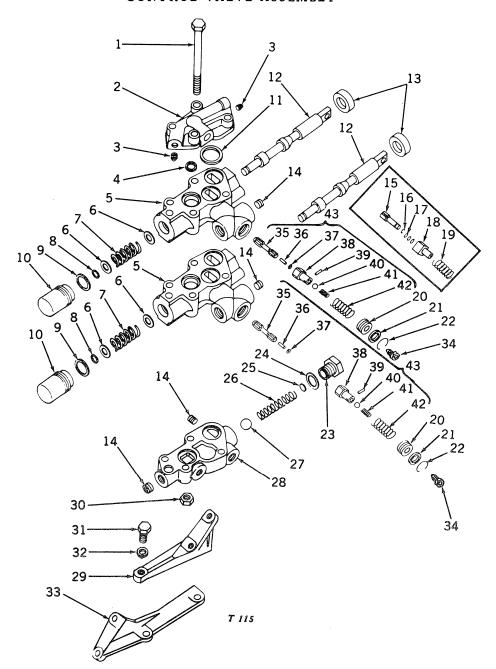
## TOUCH-O-MATIC ROCKSHAFT ASSEMBLY STANDARD TRACTOR WHEN EQUIPPED WITH DUAL TOUCH-O-MATIC



# TOUCH-O-MATIC ROCKSHAFT ASSEMBLY -- Continued STANDARD TRACTOR WHEN EQUIPPED WITH DUAL TOUCH-O-MATIC

Key	Part No.	Serial No.	Description
1	T 18536 T	( -330299)	Pin (2 used) (also order one A3581R) (sub. for AM1927T and AT11986T)
2	M 2071 T	( - j	Pin (also order one A3581R) (sub. for M2113T)
3	T 11297 T	( - J	Screw, cap, special, 5/8" x 1-9/16" (2 used) (sub. for M1664T) (packed 100 in a pkg.)
4	1211 204 4	,	
4	12H 294A 24H 1374A	( • )	Washer, lock, 5/8" (2 used)
5		<b>}</b>	Washer, plain, 21/32" x 3" x .375" (2 used)
6	M 3567 T	( - )	Arm, lift, left, outer
7	M 3565 T	( - )	Arm, lift, left, inner
8	M 2421 T	( - )	Spring
9	AM 3433 T	( - )	Seal, oil
10	M 3271 T	( - )	Gasket
11	M 2138 T	( - )	Arm, crank, left
12	M 2109 T	( - )	Pin, groov-, 5/16" x 1-1/4" (2 used)
13	M 554 T	( - )	Rod, connecting (2 used) (sub. for AM761T)
14	M 2396 T	( - )	Ring, snap (2 used) (packed 10 in a pkg.)
15	M 2137 T	( - )	Arm, crank, right
16	34H 167 A	( - )	Pin, roll, 1/4" x 2-1/8" (2 used)
17	M 1975 T	( - )	Spacer
18	M 827 T	( - )	Dowel, hollow (2 used)
19	AT 11948 T	( - )	Housing, rockshaft (T12734T) (sub. for M3576T)
20	AM 3432 T	( - )	Seal, oil
21	M 2566 T	( - )	Arm, lift, right
22	M 1873 T	( - )	Dowel (2 used)
<b>2</b> 3	M 2834 T	( - )	Washer, plain (special) 33/64" x 7/8" x .090" (3 used)
24	M 3272 T	( = )	Screw, cap (special) 1/2" x 5-3/4" (3 used)
25	M 2005 T	( - )	Rockshaft
26	AM 292 T	( - )	Cock, drain
27	15H 604 A	( - )	Plug, pipe, 1/4"
28	M 3244 T	<i>(</i> - <i>(</i>	Washer, plain (special) 37/64" x 1" x .090" (2 used) (packed 4 in a pkg.)
29	M 2092 T	( - )	Pin, cotter (special)
30	M 285 T	<i>i</i> - <i>i</i>	Screw, cap (special) 9/16" x 5-1/2" (2 used) (packed 5 in a pkg.)
31	AM 1922 T	` - ` `	Rockshaft, hollow, with bushing
32	M 3292 T	· - 1	Bushing
33	M 2107 T	( ~	Sub. AT13262T
34	M 1880 T	( = 1	Sub. AT13262T
35	A 3581 R	( - 1	Pin, Quik Lock and chain (sub. for AM1926T)
36	M 2119 T	) - 1	Screw, special (2 used)
37	M 2011 T	) - 1	Clip
38	M 2593 T	-321375)	Spring (also order one M2479T Pin, one M3997T Anchor and one
		,	11H206A Cotter Pin)
	M 2593 T	(321376-)	Spring
39	AM 1910 T	(22222	Sub. AM1909T
40	A 3581 R	(330300-	Pin, spring locking (2 used)
41	T 18536 T	(330300-	Pin (2 used) (sub. for T11174T)
42	T 12738 T	(330857- )	Bushing (2 used)
<b>4</b> 3	T 12740 T	(330957- )	Bushing (2 used)

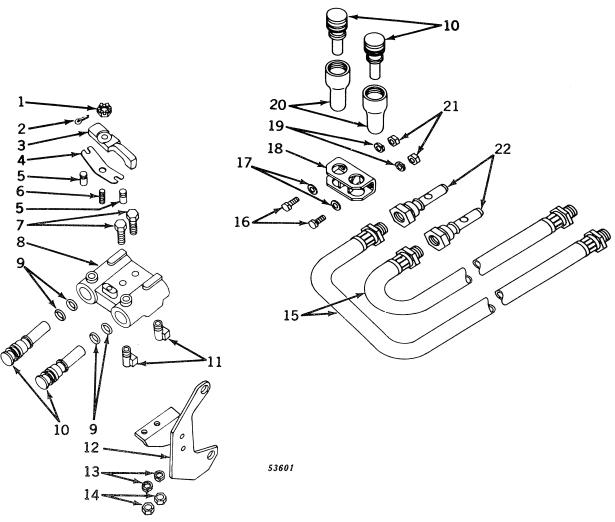
### CONTROL VALVE ASSEMBLY



### CONTROL VALVE ASSEMBLY -- Continued

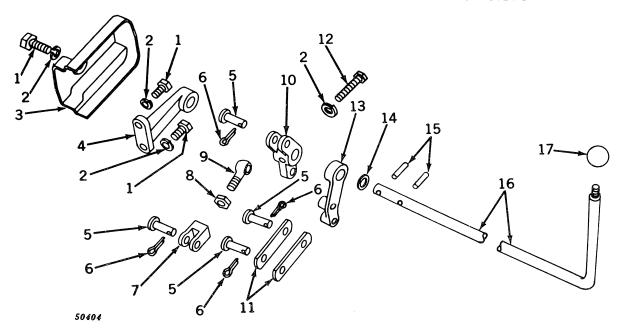
Key	Part No.	Serial No.	Description
1	8H 2711 A	( - )	Screw, cap, 3/8" x 6-3/4" (4 used)
2	M 4039 T	( - )	Cover (sub. for M2613T)
3	15H 253 A	} - }	Plug, pipe, 1/8" (2 used)
4	M 3150 T	} - }	Seal, oil (3 used) (packed 5 in a pkg.)
5 6	M 3331 T M 1304 T	( -322382)	Housing, control valve (2 used)
0		(322383- )	Washer (4 used) (packed 2 in a pkg.)
7	M 4090 T M 2620 T	(322303-	Washer (4 used) Spring (2 used) (packed 2 in a pkg.)
8	M 2833 T	-322382)	Ring, retaining (2 used)
0	M 4089 T	(322383-	Ring, snap (2 used)
9	M 1307 T	( - )	Washer, copper (2 used)
10	M 2621 T	} - {	Cap (2 used)
11	M 2624 T	\ - \\	Seal (8 used) (packed 8 in a pkg.)
12	M 2619 T	( -322382)	Sub. one M4088T, one M4089T, and two M4090T
	M 4088 T	(3 <b>22</b> 383- )	Piston (2 used)
13	AM 586 T	( - )	Seal, oil (2 used)
14	15H 624 A	( <b>~</b> )	Plug, pipe, 1/2" (4 used)
15	M 1964 T	( <b>-</b> 325225)	Rod, check valve push (2 used) (sub. for M2622T)
16	M 519 T	( -325225)	Ring, snap (2 used) (packed 3 in a pkg.)
17	M 515 T	( -325225)	Shim, .002" (as required) (sub. for AM762T) (packed 5 in a pkg.)
	R 28785 R	( -325225)	Shim, .005" (as required) (sub. for AM763T) (packed 5 in a pkg.)
	R 28786 R	( -325225)	Shim, .010" (as required) (sub. for AM764T) (packed 5 in a pkg.)
18	M 2623 T	( -325225)	Valve, check (2 used)
19	F 3322 R	( -325225)	Spring (2 used) (sub. for H834R)
20	T 10608 T	( -321307)	Sub. one T18526T and one T13119T (also order one AA6314R with each T18526T used) (sub. for M3266T)
	T 10608 T	(321308 <b>-</b> )	Sub. one T18526T and one T13119T (sub. for M3909T)
21	M 543 T	( - )	Sub. one T13119T and one T18526T
22	M 3265 T	( - )	Ring, snap (2 used) (packed 2 in a pkg.)
23	T 19279 T	( ~ )	Plug (sub. for M2626T)
24	T 13213 T	( - )	Washer, aluminum (sub. for M1038T) (packed 2 in a pkg.)
25	M 1317 T		Shim, .027" (sub. for AM1333T) (packed 5 in a pkg.)
26	M 1477 T M 2625 T		Shim, .010" (sub. for AM1524T) (packed 5 in a pkg.) Sub. one T19279T and T19280T
27	M 886 T	\ {	Ball
28	M 3049 T	) · · · · · · · · · · · · · · · · · · ·	Base, control valve
29	M 2614 T	) - 1	Bracket, control valve (S)
30	14H 812 A	, ,	Nut, hex., 3/8" (2 used)
31	19H 1139 A	( - )	Screw, cap, 3/8" x 1-1/8" (2 used)
32	12H 304 A		Washer, lock, 3/8" (2 used)
33	M 2658 T	<i>(</i> - 1)	Bracket, control valve (U)
34	AA 6314 R	(321308- )	Valve, relief (2 used)
35	M 4431 T	(325226- )	Rod, check valve push (2 used)
36	AT 10470 T	(325226- )	Ball, check, push rod service package, with check valve (sub. for AM4001T) (2 used)
	AT 10565 T	(325226- )	Ball, check, push rod service package (2 used)
37	M 4429 T	(325226- )	Shim (approx. 12 used) (packed 3 in a pkg.)
38	M 4422 T	(325226-)	Sub. one AT10470T, one T13119T, and one T18526T
39	34H 7 A	(325226- )	Pin, roll, 5/64" x 5/8" (2 used)
40	M 2081 T	(325226- )	Ball (2 used)
41	M 4428 T	(325226- )	Spring (2 used)
42	T 10604 T	(325226- )	Spring (2 used) (sub. for M1321T)
<b>4</b> 3	AT 10471 T	(325226- )	Ball, check, push rod service package, with check valve (2 used)

### BREAKAWAY COUPLING AND COUPLING BRACKET



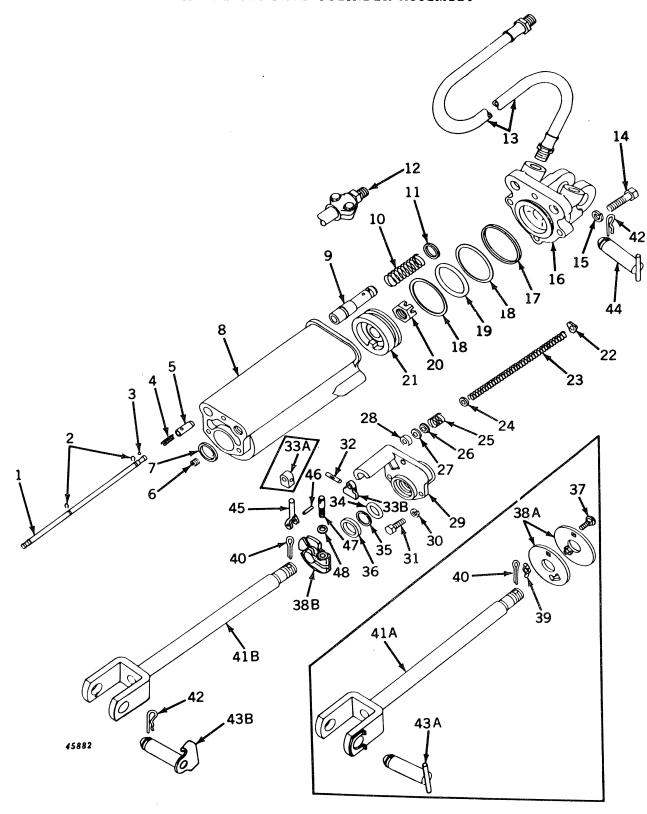
Key       Part No.       Serial No.       Description         1       14H       511 A       -       ) Nut, hex., slotted, 5/16"         2       11H       231 A       -       ) Pin, cotter, 1/16" x 1/2"         3       A       3611 R       -       ) Cam         4       A       3610 R       -       ) Spring         5       A       3609 R       -       ) Pawl (2 used)         6       A       3612 R       -       ) Stud         7       19H       1800 A       -       ) Screw, cap, 3/8" x 1-1/2" (2 used)         8       M       1323 T       -       ) Body (sub. for AM1334T)         9       M       3190 T       -       ) Seal, ring, "O" (4 used)         10       M       1324 T       -       ) Plug (2 used) (sub. for AM1335T)         11       M       1342 T       -       ) Elbow (2 used)         12       AM       2814 T       -       ) Bracket, coupling         13       12H       304 A       -       ) Washer, lock, 3/8" (2 used)         14       14H       812 A       -       ) Nut, hex., 3/8" (2 used)         15       AA       4542 R       -       )			•	
2 11H 231 A ( - ) Pin, cotter, 1/16"x 1/2" 3 A 3611 R ( - ) Cam 4 A 3610 R ( - ) Spring 5 A 3609 R ( - ) Pawl (2 used) 6 A 3612 R ( - ) Stud 7 19H 1800 A ( - ) Screw, cap, 3/8" x 1-1/2" (2 used) 8 M 1323 T ( - ) Body (sub. for AM1334T) 9 M 3190 T ( - ) Seal, ring, "O" (4 used) 10 M 1324 T ( - ) Plug (2 used) (sub. for AM1335T) 11 M 1342 T ( - ) Elbow (2 used) 12 AM 2814 T ( - ) Bracket, coupling 13 12H 304 A ( - ) Washer, lock, 3/8" (2 used) 14 14H 812 A ( - ) Nut, hex., 3/8" (2 used) 15 AA 4542 R ( - ) Line, flexible, oil (2 used) 16 19H 1936 A ( - ) Screw, cap, 3/8" x 3/4" (2 used)	Key	Part No.	Serial No.	Description
2 11H 231 A ( - ) Pin, cotter, 1/16" x 1/2" 3 A 3611 R ( - ) Cam 4 A 3610 R ( - ) Spring 5 A 3609 R ( - ) Pawl (2 used) 6 A 3612 R ( - ) Stud 7 19H 1800 A ( - ) Screw, cap, 3/8" x 1-1/2" (2 used) 8 M 1323 T ( - ) Body (sub. for AM1334T) 9 M 3190 T ( - ) Seal, ring, "O" (4 used) 10 M 1324 T ( - ) Plug (2 used) (sub. for AM1335T) 11 M 1342 T ( - ) Elbow (2 used) 12 AM 2814 T ( - ) Bracket, coupling 13 12H 304 A ( - ) Washer, lock, 3/8" (2 used) 14 14H 812 A ( - ) Nut, hex., 3/8" (2 used) 15 AA 4542 R ( - ) Line, flexible, oil (2 used) 16 19H 1936 A ( - ) Screw, cap, 3/8" x 3/4" (2 used)	1	14H 511 A	( - )	Nut, hex., slotted, 5/16"
7 19H 1800 A ( - ) Screw, cap, 3/8" x 1-1/2" (2 used) 8 M 1323 T ( - ) Body (sub. for AM1334T) 9 M 3190 T ( - ) Seal, ring, "O" (4 used) 10 M 1324 T ( - ) Plug (2 used) (sub. for AM1335T) 11 M 1342 T ( - ) Elbow (2 used) 12 AM 2814 T ( - ) Bracket, coupling 13 12H 304 A ( - ) Washer, lock, 3/8" (2 used) 14 14H 812 A ( - ) Nut, hex., 3/8" (2 used) 15 AA 4542 R ( - ) Line, flexible, oil (2 used) 16 19H 1936 A ( - ) Screw, cap, 3/8" x 3/4" (2 used)	2	11H 231 A	( - )	
7 19H 1800 A ( - ) Screw, cap, 3/8" x 1-1/2" (2 used) 8 M 1323 T ( - ) Body (sub. for AM1334T) 9 M 3190 T ( - ) Seal, ring, "O" (4 used) 10 M 1324 T ( - ) Plug (2 used) (sub. for AM1335T) 11 M 1342 T ( - ) Elbow (2 used) 12 AM 2814 T ( - ) Bracket, coupling 13 12H 304 A ( - ) Washer, lock, 3/8" (2 used) 14 14H 812 A ( - ) Nut, hex., 3/8" (2 used) 15 AA 4542 R ( - ) Line, flexible, oil (2 used) 16 19H 1936 A ( - ) Screw, cap, 3/8" x 3/4" (2 used)	3	A 3611 R	( - )	
7 19H 1800 A ( - ) Screw, cap, 3/8" x 1-1/2" (2 used) 8 M 1323 T ( - ) Body (sub. for AM1334T) 9 M 3190 T ( - ) Seal, ring, "O" (4 used) 10 M 1324 T ( - ) Plug (2 used) (sub. for AM1335T) 11 M 1342 T ( - ) Elbow (2 used) 12 AM 2814 T ( - ) Bracket, coupling 13 12H 304 A ( - ) Washer, lock, 3/8" (2 used) 14 14H 812 A ( - ) Nut, hex., 3/8" (2 used) 15 AA 4542 R ( - ) Line, flexible, oil (2 used) 16 19H 1936 A ( - ) Screw, cap, 3/8" x 3/4" (2 used)	4	A 3610 R	· - 1	Spring
7 19H 1800 A ( - ) Screw, cap, 3/8" x 1-1/2" (2 used) 8 M 1323 T ( - ) Body (sub. for AM1334T) 9 M 3190 T ( - ) Seal, ring, "O" (4 used) 10 M 1324 T ( - ) Plug (2 used) (sub. for AM1335T) 11 M 1342 T ( - ) Elbow (2 used) 12 AM 2814 T ( - ) Bracket, coupling 13 12H 304 A ( - ) Washer, lock, 3/8" (2 used) 14 14H 812 A ( - ) Nut, hex., 3/8" (2 used) 15 AA 4542 R ( - ) Line, flexible, oil (2 used) 16 19H 1936 A ( - ) Screw, cap, 3/8" x 3/4" (2 used)	5	A 3609 R	\ - \int \	
7 19H 1800 A ( - ) Screw, cap, 3/8" x 1-1/2" (2 used) 8 M 1323 T ( - ) Body (sub. for AM1334T) 9 M 3190 T ( - ) Seal, ring, "O" (4 used) 10 M 1324 T ( - ) Plug (2 used) (sub. for AM1335T) 11 M 1342 T ( - ) Elbow (2 used) 12 AM 2814 T ( - ) Bracket, coupling 13 12H 304 A ( - ) Washer, lock, 3/8" (2 used) 14 14H 812 A ( - ) Nut, hex., 3/8" (2 used) 15 AA 4542 R ( - ) Line, flexible, oil (2 used) 16 19H 1936 A ( - ) Screw, cap, 3/8" x 3/4" (2 used)	6	A 3612 R	· - 1	
10 M 1324 T ( - ) Plug (2 used) (sub. for AM1335T)  11 M 1342 T ( - ) Elbow (2 used)  12 AM 2814 T ( - ) Bracket, coupling  13 12H 304 A ( - ) Washer, lock, 3/8" (2 used)  14 14H 812 A ( - ) Nut, hex., 3/8" (2 used)  15 AA 4542 R ( - ) Line, flexible, oil (2 used)  16 19H 1936 A ( - ) Screw, cap, 3/8" x 3/4" (2 used)	7	19H 1800 A	( - )	Screw, cap, 3/8" x 1-1/2" (2 used)
10 M 1324 T ( - ) Plug (2 used) (sub. for AM1335T)  11 M 1342 T ( - ) Elbow (2 used)  12 AM 2814 T ( - ) Bracket, coupling  13 12H 304 A ( - ) Washer, lock, 3/8" (2 used)  14 14H 812 A ( - ) Nut, hex., 3/8" (2 used)  15 AA 4542 R ( - ) Line, flexible, oil (2 used)  16 19H 1936 A ( - ) Screw, cap, 3/8" x 3/4" (2 used)	8	M 1323 T	( = )	
10 M 1324 T ( - ) Plug (2 used) (sub. for AM1335T)  11 M 1342 T ( - ) Elbow (2 used)  12 AM 2814 T ( - ) Bracket, coupling  13 12H 304 A ( - ) Washer, lock, 3/8" (2 used)  14 14H 812 A ( - ) Nut, hex., 3/8" (2 used)  15 AA 4542 R ( - ) Line, flexible, oil (2 used)  16 19H 1936 A ( - ) Screw, cap, 3/8" x 3/4" (2 used)	9	M 3190 T	( - )	Seal, ring, "O" (4 used)
11 M 1342 T ( - ) Elbow (2 used) 12 AM 2814 T ( - ) Bracket, coupling 13 12H 304 A ( - ) Washer, lock, 3/8" (2 used) 14 14H 812 A ( - ) Nut, hex., 3/8" (2 used) 15 AA 4542 R ( - ) Line, flexible, oil (2 used) 16 19H 1936 A ( - ) Screw, cap, 3/8" x 3/4" (2 used)	10	M 1324 T	( - )	
13 12H 304 A ( - ) Washer, lock, 3/8" (2 used) 14 14H 812 A ( - ) Nut, hex., 3/8" (2 used) 15 AA 4542 R ( - ) Line, flexible, oil (2 used) 16 19H 1936 A ( - ) Screw, cap, 3/8" x 3/4" (2 used)	11	M 1342 T	( - )	
13 12H 304 A ( - ) Washer, lock, 3/8" (2 used) 14 14H 812 A ( - ) Nut, hex., 3/8" (2 used) 15 AA 4542 R ( - ) Line, flexible, oil (2 used) 16 19H 1936 A ( - ) Screw, cap, 3/8" x 3/4" (2 used)	12	AM 2814 T	( - )	Bracket, coupling
14 14H 812 A ( - ) Nut, hex., 3/8" (2 used) 15 AA 4542 R ( - ) Line, flexible, oil (2 used) 16 19H 1936 A ( - ) Screw, cap, 3/8" x 3/4" (2 used)	13	12H 304 A	( - )	
16 19H 1936 A ( - ) Screw, cap, 3/8" x 3/4" (2 used)	14	14H 812 A	( - )	
16 19H 1936 A ( - ) Screw, cap, 3/8" x 3/4" (2 used) 17 24H 1303 A ( - ) Washer plain 13/32" x 11/16" x .060" (2 used)	15	AA 4542 R	( - )	Line, flexible, oil (2 used)
17 24H 1303 A ( Washer plain 13/32" x 11/16" x .060" (2 used)	16	19H 1936 A	( - )	Screw, cap, $3/8'' \times 3/4'' (2 \text{ used})$
If and too it ( = ) Wanter plant to be about	17	24H 1303 A	( = j	Washer, plain, 13/32" x 11/16" x .060" (2 used)
18 AA 3754 R ( - ) Bracket, plug, with spring	18	AA 3 <b>754</b> R	( - )	Bracket, plug, with spring
19 12H 304 A ( - ) Washer, lock, 3/8" (2 used)	19	12H 304 A	( - )	Washer, lock, 3/8" (2 used)
20 A 3614 R ( - ) Cap (2 used)	20	A 3614 R	( - )	Cap (2 used)
21 14H 812 A ( - ) Nut, hex., 3/8" (2 used)	21	14H 812 A	i - 1	
22 A 3613 R ( - ) Coupling (2 used)			( - S	Coupling (2 used)

## CONTROLS AND LINKAGE FOR CONTROL VALVE ASSEMBLY



Key	Pa	ırt No.		Serial No.		Description
1	19H	2127 A	(	-	)	Screw, cap, 5/16" x 7/8" (3 used)
2	12H	303 A	(	65	)	Washer, lock, 5/16" (5 used)
3	M	2636 T	(	NOT	j	Guard
4 5	M	2615 T	(		)	Bracket, control shaft, left
5	L	4668 T	į		ĺ	Pin (4 used)
6	11H	206 A	Ì	ent .	Ì	Pin, cotter, 3/32" x 3/4" (4 used)
7	M	1716 T	į (	co+	)	End, yoke
8 9	14H	774 A	ĺ		)	Nut, hex., jam
9	M	<b>2634 T</b>	(	-	Ď	Bolt, eye
10	M	2616 T	(	-	)	Crank
11	M	<b>26</b> 35 <b>T</b>	(	<b>KIP</b>	)	Link (2 used)
12	19H	2043 A	ĺ	40	)	Screw, cap, 5/16" x 3-1/2" (2 used)
13	M	2617 T	Ì		ĺ	Bracket, control, shaft, right
14	24H	1375 A	į	<b>en</b>	)	Washer, plain, 11/16" x 1-1/8" x .060"
15	25H	903 A	į	œ	)	Pin, groov-, 7/32" x 1-1/8" (2 used)
16	M	2637 T	į		)	Shaft, control
17	M	526 T	į	•	)	Knob

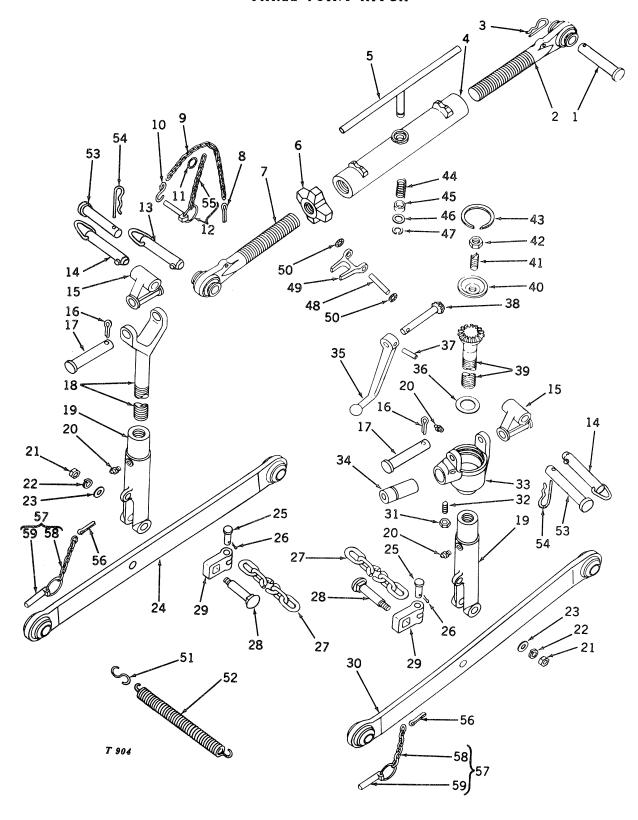
### REMOTE CONTROL CYLINDER ASSEMBLY



### REMOTE CONTROL CYLINDER ASSEMBLY -- Continued

Key	Part No.	Serial No.	Description
1	A 4736 R	(3-1/2 RC100 ÷ )	Rod, stop
2	A 4739 R	(3-1/2 RC100 - )	Ring, snap (2 used)
3	A 4742 R	(3-1/2 RC100 - )	Ball, bleed valve
4	A 4741 R	(3-1/2 RC100 - )	Spring, bleed valve
5	AA 5731 R	(3-1/2 RC100 - )	Valve, bleed (sub. for A4740R)
6	A 3125 R	(3-1/2 RC100 - )	Plug, pipe, hex. ctsk., 1/2"
7	F 1441 R	(3-1/2 RC100 - )	Gasket, piston rod guide
8 9	F 1425 R AA 5731 R	(3-1/2 RC100 - ) (3-1/2 RC100 - )	Cylinder, remote, housing
10	A 4744 R	(3-1/2 RC100 - )	Valve, stop (sub. for A4743R)
11	A 4723 R	(3-1/2 RC100 - )	Spring, stop valve Gasket (2 used)
12	AA 4864 R	(3-1/2 RC100 - )	Coupling for flexible oil line
13	AA 4542 R	(3-1/2 RC100 - )	Line, flexible oil, 88" (2 used)
14	19H 474 A	(3-1/2 RC100 - )	Screw, cap, 1/2" x 1-7/8" (4 used)
15	12H 301 A	(3-1/2 RC100 - )	Washer, lock, 1/2" (4 used)
16	F 1426 R	(3-1/2 RC100 - )	Cap, remote cylinder
17	F 1427 R	(3-1/2 RC100 - )	Gasket
18	F 1431 R	(3-1/2 RC100 - )	Washer, piston packing (2 used)
<b>1</b> 9	F 1430 R	(3-1/2 RC100 - )	Packing, ring, "O"
20	F 2439 R	(3-1/2 RC29376- )	Nut, special lock
21	F 1428 R	(3-1/2 RC100 - )	Piston
22	A 4738 R	(3-1/2 RC100 - )	Washer, stop rod
23 24	A 4737 R 24H 1301 A	(3-1/2 RC100 - )	Spring, stop rod
25	A 4748 R	(3-1/2 RC100 - ) (3-1/2 RC100 - )	Washer, stop rod
26	A 4747 R	(3-1/2 RC100 - )	Spring, stop rod packing Adaptor, stop rod packing, male
27	A 4745 R	(3-1/2 RC100 - )	V-packing, stop rod (3 used)
28	A 4746 R	(3-1/2 RC100 - )	Adaptor, stop rod packing, female
29	F 1440 R	(3-1/2 RC100 - )	Guide, piston rod
30	12H 304 A	(3-1/2 RC100 - )	Washer, lock, 3/8" (3 used)
31	19H 1731 A	(3-1/2 RC100 - )	Screw, cap, 3/8" x 1" (3 used)
32	25H 760 A	(3-1/2 RC100 - )	Pin, groov-, stop rod arm
33A	A 4749 R	(3-1/2 RC100 -29375)	Arm, stop rod (sub. A5304R)
33B	A 5304 R	(3-1/2 RC29376- )	Arm, stop rod
34	A 3606 R	(3-1/2 RC100 - )	Packing, ring, "O", piston rod
3 <b>5</b>	F 1432 R	(3-1/2 RC100 - )	Washer, piston rod packing
3 <b>6</b>	AP 19547 H	(3-1/2 RC100 - )	Seal, oil, piston rod wiper
3 <b>7</b> 38A	3H 1524 A F 1435 R	(3-1/2 RC100 -29375) (3-1/2 RC100 -29375)	Bolt, cge., 5/16" x 1"  Stop pictor and (2 used) (sub R27423R with A5302R 34H58A
JOM	I 1433 I	(3-1/2 MC100 =233/3)	Stop, piston rod (2 used) (sub. R27423R, with A5302R, 34H58A, A5301R, and R1870R)
38B	R 27423 R	(3-1/2 RC29376 )	Stop, piston rod
39	AA 4735 R	(3-1/2 RC100 -29375)	Nut, wing
40	11H 237 A	(3-1/2 RC100 - )	Pin, cotter, 1/8" x 2"
41A	AF 1588 R	(3-1/2 RC100 -29375)	Rod, piston, with yoke and clip (sub. one AA6307R and one AF2433R)
41B	AF 2433 R	(3-1/2 RC29376- )	Rod, piston, with yoke
42	A 3581 R	(3-1/2 RC100 - )	Pin, spring locking (2 used)
43A	AA 5605 R	(3-1/2 RC100 - )	Pin, attaching (sub. one AA6307R)
43B	AA 6307 R	(3-1/2 RC29376- )	Pin, attaching, with clip
44	AA 5605 R	(3-1/2 RC100 - )	Pin, attaching (sub. one AA6309R)
45	AA 6309 R	(3-1/2 RC29376- )	Pin, attaching
45 46	A 5302 R	(3-1/2 RC29376- )	Lever, stop
46 47	34H 58 A A 5301 R	(3-1/2 RC29376- )	Pin, roll in stop lever
47 48	A 5301 R A 147 R	(3-1/2 RC29376- ) (3-1/2 RC29376- )	Screw, stop Washer on stop screw
-20	17 TAL IV	(3-1/2 1(22)3/0- )	Washer, on stop screw

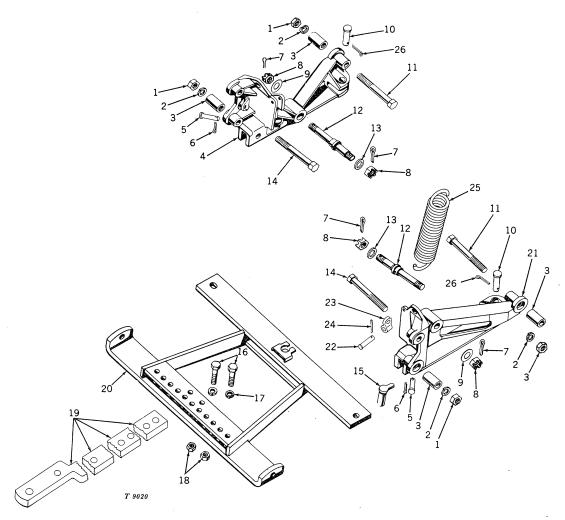
#### THREE-POINT HITCH



#### THREE-POINT HITCH -- Continued

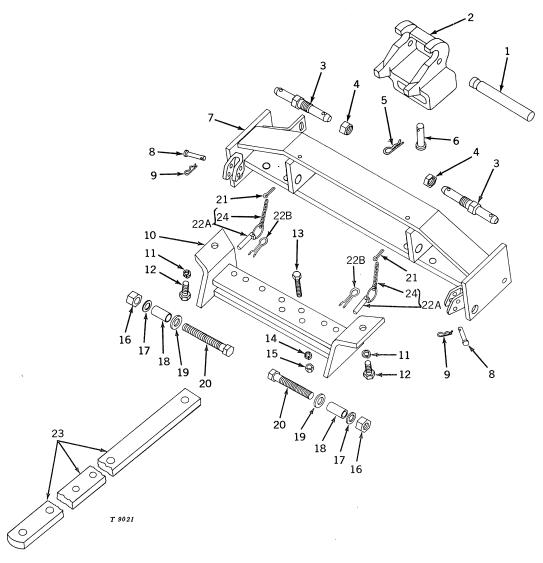
```
Key
           Part No.
                             Serial No.
                                                                Description
              2071 T
        M
                                               Pin, front (U and S when equipped with dual touch-o-matic)
 1
        M
              2150 T
                                               Pin, front (S)
 2
        AM
              1905 T
                                               Link, upper, front, left-hand thread
Link, upper, front, left-hand thread (S when equipped with dual
              3420 T
        ΑM
                                                  touch-o-matic)
 3
              3581 R
        Α
                                               Pin, spring, cotter
 4
        M
              2469 T
                                                Turnbuckle (U)
              1737 T
        M
                                               Turnbuckle (S)
              3729 T
       M
                                               Turnbuckle (S when equipped with dual touch-o-matic)
              2297 T
 5
        AM
                                               Handle
              2515 T
       M
 6
                                               Nut
 7
              1906 T
        AM
                                               Link, upper, rear, right-hand thread
 8
              2092 T
        M
                                   _
                                               Pin, cotter (special)
        AM
              1908 T
                                               Chain
10
        M
              2517 T
                                               Hook
                                   -330931)
11
        M
              2090 T
                                               Ring
12
        AM
              1909 T
                                   -330931)
                                               Pin, Quik-Lock, and chain
13
              2682 R
                                                Pin, rear (sub. for M1703T and AT11985T) (also order one B11182B)
        Т
             18536 T
                                   -330299
14
                                               Pin (2 used) (also order one A3581R) (sub. for AM1927T and AT11986T)
              1701 T
                                               Connector, sway (2 used)
Pin, cotter, 5/32" x 1" (2 used)
Pin (2 used)
15
       M
16
        11H
               239 A
              2072 T
17
        M
18
        AM
              1896 T
                                               Link, left lift
19
        M
              2653 T
                                               Fork, lift link (2 used)
             7797
20
        ID
                                               Fitting, grease (3 used)
                                               Nut, hex., 7/16" (2 used)
Washer, lock, 7/16" (2 used)
21
        14H
               813 A
22
        12H
               293 A
                                               Washer, plain, 15/32" x 59/64" x .060" (2 used)
23
             1325 A
        24H
24
       AM
             1891 T
                                               Link, draft, left (S)
             2627 T
       AM
                                   -
                                               Link, draft, left (S when equipped with dual touch-o-matic)
       AM
             2176 T
                                               Link, draft, left (U)
              2479 T
25
       M
                                               Pin (2 used)
                                               Pin, cotter, 3/32" x 3/4" (2 used)
26
        11H
               206 A
27
        AM
              1901 T
                                               Chain, sway (2 used) (S)
       AM
             3516 T
                                               Chain, sway (2 used) (S when equipped with dual touch-o-matic)
       AM
             2408 T
                                               Chain, sway (2 used) (U)
28
              2084 T
       M
                                               Bolt, sway chain (2 used)
29
       M
              1702 T
                                               Anchor, rear (2 used)
30
       AM
             1894 T
                                               Link, draft, right (S)
             2632 T
       AM
                                   ...
                                               Link, draft, right (S when equipped with dual touch-o-matic)
       AM
             2177 T
                                               Link, draft, right (U)
               882 A
                                               Nut, hex. jam, 5/16"
31
        14H
32
        22H
               794 A
                                               Screw, set, 5/16" x 7/8"
33
             2437 T
       M
                                               Housing
34
       M
             1995 T
                                               Bushing (
       M
             2440 T
                                               Bushing (U)
35
             2438 T
       M
                                               Crank, leveling
36
       M
             2078 T
                                               Washer, thrust
Pin, roll, 7/32" x 1-1/4"
37
        34H
                90 A
38
       M
              1699 T
                                               Pinion (S)
       M
             2439 T
                                               Pinion (U)
                                               Gear, with shaft
Plate, thrust
39
       M
             1744 T
             1900 T
40
       AM
41
       22H
              803 A
                                               Screw, set, 1/2" \times 1-1/2"
42
        14H
               856 A
                                               Nut, hex., jam, 1/2"
43
       M
             2083 T
                                               Ring, snap
             2085 T
44
       M
                                               Spring (packed 2 in a pkg.)
45
              1930 T
       M
                                               Bushing
46
       24H
            1227 A
                                               Washer, plain, 17/32" x 13/16" x .060"
47
             2086 T
                                               Ring, snap (packed 3 in a pkg.)
48
       34H
              164 A
                                               Pin, roll, 5/16" x 2-1/8"
                                               Lock, crank (S)
Lock, crank (U)
49
       M
              2735 T
             2492 T
       M
             2494 T
50
       M
                                               Washer, spring (2 used)
51
             2733 T
       M
                                               Hook
52
       M
             2734 T
                                               Spring
53
       Т
            18536 T
                           (330300-
                                               Pin (2 used) (sub. for T11174T)
54
       Α
             3581 R
                          (330300-
                                               Pin, spring locking (2 used)
55
       AM
             1910 T
                                   -330931)
                                               Sub. one AM1909'
56
       M
             2092 T
                                  -330931)
                                               Pin, cotter (special) (2 used)
57
                                  -330931)
       AM
             1909 T
                                               Pin, Quik-Lock, and chain (2 used)
58
       AM
             1910 T
                                               Sub. one AM1909T
                                  -330931
59
             5883 A
       DΑ
                                               Pin, Quik-Lock assembly (2 used) (sub. for AM1752T)
```

### DRAWBAR ASSEMBLY STANDARD



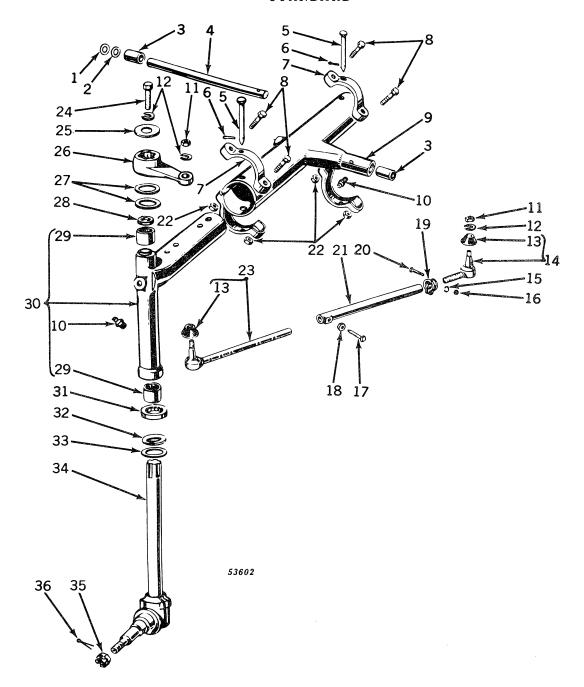
Key 1	Part No. 14H 760 A	Serial No.	Description Nut, hex., 5/8" (6 used)
2 3	12H 294 A	( - )	Washer, lock, 5/8" (6 used)
3	M 1568 T	( - )	Dowel, hollow (4 used)
4 5	M 2523 T	( - )	Mount, left load link
5	M 2479 T	( ~ )	Pin (2 used)
6	11H 206 A	( - )	Pin, cotter, 3/32" x 3/4" (2 used)
7	11H 237 A	( - )	Pin, cotter, 1/8" x 2" (4 used)
8 9	14H 534 A	( - )	Nut, hex., 3/4" (4 used)
	24H 1396 A	( - )	Washer, plain, 25/32" x 1-1/2" x .105" (2 used)
10	AM 2046 T	( -330419)	Sub. one 11H218A and one T11439T
	T 11439 T	(330420-	Pin (4 used)
11	8H 4073 A	( - <b>)</b>	Bolt, mach., 5/8" x 6-1/2" (2 used)
12	M 2149 T	( - )	Trunnion (2 used)
13	M 1993 T	( - )	Washer, plain, special (2 used)
14	19H 1872 A	( <b>- )</b>	Screw, cap, $5/8'' \times 6''$ (4 used)
15	AA 5365 R	( - )	Pin, pivot
16	19H 1820 A	( - )	Screw, cap, 1/2" x 3" (2 used)
17	12H 301 A	( - )	Washer, lock, 1/2" (2 used)
18	14H 809 A	( - )	Nut, hex., 1/2" (2 used)
19	T 10820 T	( - )	Drawbar (sub. for M2148T)
20	AM 2045 T	( - )	Drawbar assembly
21	M 3738 T	( - )	Mount, right load link (sub. for M2524T)
22	M 2479 T	( - )	Pin (when equipped with dual touch-o-matic)
<b>2</b> 3	M 3997 T	( - )	Anchor, spring (when equipped with dual touch-o-matic)
24	11H 206 A	( - )	Pin, cotter, 3/32" x 3/4" (when equipped with dual touch-o-matic)
25	M 2593 T	( - )	Spring (when equipped with dual touch-o-matic)
26	11H 218 A	(330420-	Pin, cotter, 3/16" x 1-1/2" (4 used)

### DRAWBAR ASSEMBLY UTILITY



Key	Part No.	Serial No.	Description
1	M 2732 T	( - )	Bar
2 3	M 2595 T	( - Ś	Support, front
3	M 2430 T	. ( = 1	Trunnion (2 used)
<b>4</b> 5	M 2434 T	) - j	Nut, hex., special (2 used)
5	A 3581 R	) · · · ·	Pin, spring locking
6	M 2485 T	) - j	Pin, pivot
7	AM 2405 T	) - j	Load link mount assembly
8	M 2479 T	) j	Pin (2 used)
8	j 16931 N	( - ( )	Pin, spring locking (2 used)
10	AM 2406 T	( - )	Support, rear
11	12H 294 A	( = )	Washer, lock, 5/8" (2 used)
12	19H 1756 A	( - <b>)</b>	Screw, cap, 5/8" x 1-1/2" (2 used)
13	19H 1874 A	· - i	Screw, cap, 1/2" x 2-3/4" (2 used)
14	12H 301 A	( es )	Washer, lock, 1/2" (2 used)
15	14H 809 A	( - )	Nut, hex., 1/2" (2 used)
16	14H 760 A	( - j	Nut, hex., 5/8" (4 used)
17	24H 1368 A	( • <b>j</b>	Washer, plain, 21/32" x 1-5/16" x .090" (4 used)
18	M 1568 T	( - Š	Dowel, hollow, rear holes (2 used)
19	M 1554 T	( <u> </u>	Washer, plain, special, rear holes (2 used)
20	19H 2076 A	( - )	Screw, cap, 5/8" x 5" (4 used)
21	M 2092 T	( -33∕)545∫	Pin, cotter (2 used)
22A	AM 1909 T	( -330545)	Pin, Quik-Lock, and chain (2 used)
22B	M 3600 T	(330 <b>54</b> 6→ )	Pin (2 used)
<b>2</b> 3	M 2594 T	( <b>-</b> 1	Drawbar
24	AM 1910 T	( -330545)	Sub. one AM1909T

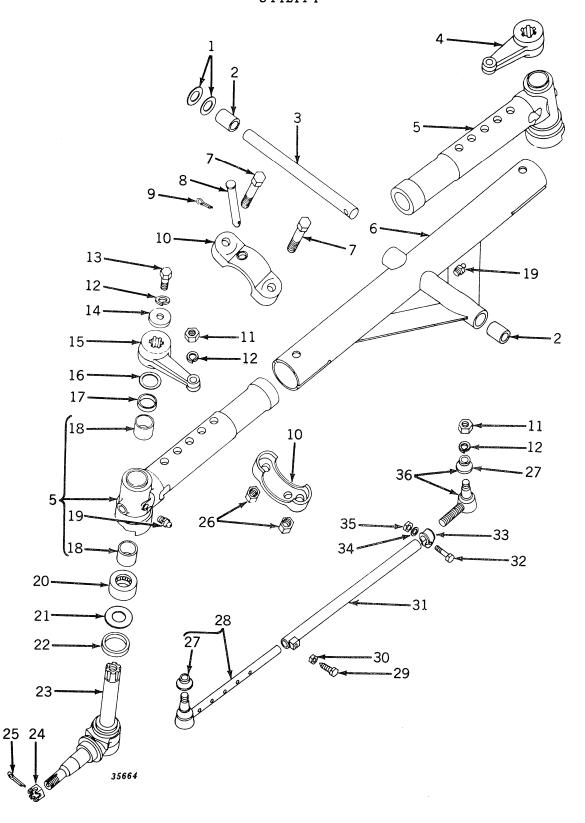
### ADJUSTABLE FRONT AXLE STANDARD



# ADJUSTABLE FRONT AXLE -- Continued STANDARD

Key	Part No.	Serial No.	Description
1	M 4143 T	( -	) Washer, plain, 1-13/32" x 2" x .030" special (approx. 1 used)
2	M 4144 T	<b>`</b>	) Washer, plain, 1-13/32" x 2" x .090" special (approx. 2 used)
3	M 1111 T	<i>`</i> -	) Bushing (2 used)
4	M 2666 T	( -	) Shaft, pivot
5	M 1387 T	<i>}</i>	) Pin, clamp (2 used)
6	11H 236 A	} <b>-</b>	) Pin, cotter, 1/8" x 1" (2 used)
ž	M 1460 T	<b>`</b>	Clamp (4 used) (sub. for AM1474T)
8	19H 1456 A	( -	) Screw, cap, 5/8" x 3-1/4" (4 used)
9	AM 2639 T	( -	Axle, cross tube assembly, with bushings and grease fitting
10	JD 7759	( -	) Fitting, grease (3 used)
11	14H 865 A	( -	) Nut, hex., 1/2" (4 used)
12	<b>12H</b> 301 A	( =	) Washer, lock, 1/2" (6 used)
<b>1</b> 3	M 648 T	( -	) Cover, dust (4 used)
14	AM 496 T	( 🖚	) End, with dust cover (2 used) (sub. for AM498T)
15	12H 303 A	(	Washer, lock, 5/16" (2 used)
16	14H 650 A	( -	) Nut, hex., 5/16" (2 used)
17	M 2561 T	(	) Screw, set (special) (2 used)
18	14H 882 A	( <b>-</b>	) Nut, hex. jam, 5/16" (2 used)
19	L 409 T	( <b>-</b>	) Clamp (2 used) (packed 2 in a pkg.)
20	L 410 T	( -	) Bolt (special) (2 used)
21	AM 2795 T	( -	) Tube, tie rod (2 used)
22	14H 808 A	,	) Nut, hex., 5/8" (4 used)
<b>2</b> 3	AM 3951 T	( <b>-</b>	End, adjustable (2 used) (sub. for AM2001T)
24	19H 1815 A	( -	) Screw, cap, 1/2" x 1-1/4" (2 used)
25	M 557 T	(	) Washer (2 used)
26	M 2811 T	(	) Arm, steering, right
	M 2812 T	Ì ***	) Arm, steering, left
27	M 1249 T	(	) Shim, .010" (approx. 2 per spindle) (packed 5 in a pkg.)
	M 1250 T	( <del>-</del>	) Shim, .027" (approx. 2 per spindle) (packed 2 in a pkg.)
28	M 1518 T	( ""	) Seal, upper (2 used)
29	JD 8820 T	( -	) Bearing, needle (4 used)
30	AM 3952 T	( -	) Pipe, adjustable, with needle bearings and grease fitting (2 used)
		•	(sub. for AM2570T)
3 <b>1</b>	JD 8407 H	( -	) Bearing, thrust (2 used)
3 <b>2</b>	M 2283 T	( -	) Retainer (2 used)
33	M 2282 T	( -	) Seal, lower (2 used)
34	AM 2571 T	( -	Spindle (M2749T) and knuckel (M2216T) assembly (2 used)
35	14H 534 A	( -	Nut, hex., 3/4" (2 used)
36	11H 240 A	, ( ~	Pin, cotter, $5/32$ " x 1-1/2" (2 used) (knuckle with keyway)
	11H 218 A	tea )	Pin, cotter, 3/16" x 1-1/2" (2 used) (knuckle without keyway)

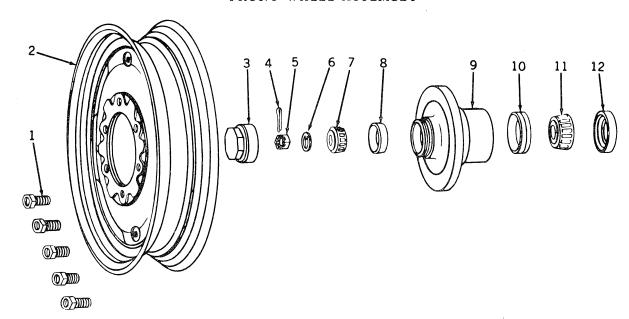
### ADJUSTABLE FRONT AXLE UTILITY



### ADJUSTABLE FRONT AXLE -- Continued UTILITY

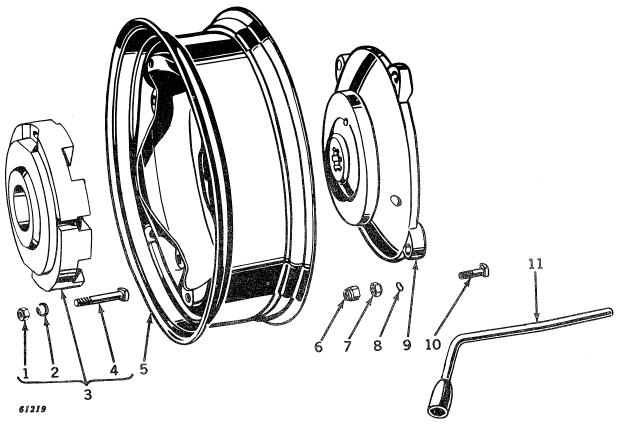
Key	Pa	irt No.		Serial No.	Description
1	M	4143 T	(	-	) Washer, plain, 1-13/32" x 2" x .030" special (approx. 1 used)
	M	4144 T	(	-	Washer, plain, 1-13/32" x 2" x .090" special (approx. 2 used)
2	M	1111 T	(	-	) Bushing (2 used)
3	M	2666 T	į (	-	) Shaft, pivot
4	M	2812 T	Ì	-	) Arm, steering, left
5	AM	2676 T	Ċ	-	) End, adjustable (M2829T) with needle bearings and grease fitting (2 used)
6	AM	2643 T	(	-	Axle, cross tube assembly, with bushings and grease fitting
7	19H		ì	-	) Screw, cap, 5/8" x 3-1/4" (4 used)
8	M	1387 T	ì	•	) Pin, clamp (2 used)
9	11H	<b>2</b> 36 A	ì	_	) Pin, cotter, 1/8" x 1" (2 used)
10	M	1460 T	ì	ses	Clamp (4 used) (sub. for AM1474T)
11	14H	865 A	ì		Nut, hex., 1/2" (4 used)
12	12H	301 A	ì	est:	) Washer, lock, 1/2" (6 used)
13	19H	1815 A	i	439.	) Screw, cap, 1/2" x 1-1/4" (2 used)
14	M	557 T	į		Washer (2 used)
15	M	2811 T	(	559	) Arm, steering, right
16	M	1249 T	į (	<b>629</b>	Shim, .010" (approx. 2 used per spindle) (packed 5 in a pkg.)
	M	1250 T	Ċ	GA.	) Shim, .027" (approx. 2 used per spindle) (packed 2 in a pkg.)
17	M	1518 T	(	6	) Seal, upper (2 used)
18	JD	8820 T	(	GCF CCF	Bearing, needle (4 used)
19	JD	<b>775</b> 9	(	-	) Fitting, grease (3 used)
20	JD	8407 H	(	Carp.	Bearing, thrust (2 used)
21	M	2283 T	(	NED.	) Retainer (2 used)
22	M	2282 T	(	co	) Seal, lower (2 used)
<b>2</b> 3	AM	2163 T	(	625.	) Spindle (M2405T) with knuckle (M2216T) assembly (2 used)
24	14H	534 A	(	40	) Nut, hex., 3/4" (2 used)
25	11H	<b>24</b> 0 A	(	153	Pin, cotter, 5/32" x 1-1/2" (2 used) (knuckle with keyway)
	11H	218 A	(	gas	Pin, cotter, 3/16" x 1-1/2" (2 used) (knuckle without keyway)
26	14H	808 A	(	000	) Nut, hex., 5/8" (4 used)
27	M	648 T	(	₩.	) Cover, dust (4 used)
28	AM	2168 T	(	•	) End, adjustable, with dust cover (2 used)
29	M	2561 T	(	429	) Screw, set (special) (2 used)
30	14H	882 A	(	635	Nut, hex. jam, 5/16" (2 used)
31	AM	2167 T	(	cuts	Tube, tie rod (2 used)
32	<u>r</u>	410 T	(	49-	) Bolt (special) (2 used)
33	L	409 T	(	ento	) Clamp (2 used) (packed 3 in a pkg.)
34	12H	303 A	(	<b>23</b> 3	) Washer, lock, 5/16" (2 used)
35	14H	650 A	(	40	Nut, hex., 5/16" (2 used)
36	AM	496 T	(	Φ.	) End, with dust cover (2 used) (sub. for AM498T)

### FRONT WHEEL ASSEMBLY



	(O) <b>3</b> 11110	71531	
Key	Part No.	Serial No.	Description
1	JD 19 R	( - )	Bolt (special) (12 used)
2	ID 3000 T	( - )	Wheel, front, 15" rim (2 used)
3	M 825 T	( = )	Cap, hub (2 used) (sub. for AM978T)
4	11H 240 A	` - Š	Pin. cotter, 5/32" x 1-1/2" (2 used) (knuckle with keyway)
	11H 218 A	( - )	Pin, cotter, 3/16" x 1-1/2" (2 used) (knuckle without keyway)
5	14H 534 A	( )	Nut, hex., 3/4" (2 used)
6	M 824 T	( - j	Washer (2 used) (knuckle with keyway)
	T 10510 T	( - )	Washer (2 used) (knuckle without keyway) (packed 10 in a pkg.)
7	1D 8135 R	) - j	Cone, bearing, outer (2 used)
8	JD 7438 R	( )	Cup, bearing, outer (2 used)
9	AM 953 T	( - )	Hub (M979T) with bearing cups (2 used) (sub. for AM977T)
10	JD 7449 D	i - 5	Cup, bearing, inner (2 used)
11	JD 8134 D	( - )	Cone, bearing, inner (2 used)
12	ΔM 3094 T	<i>'</i> _	Seal (2 used)

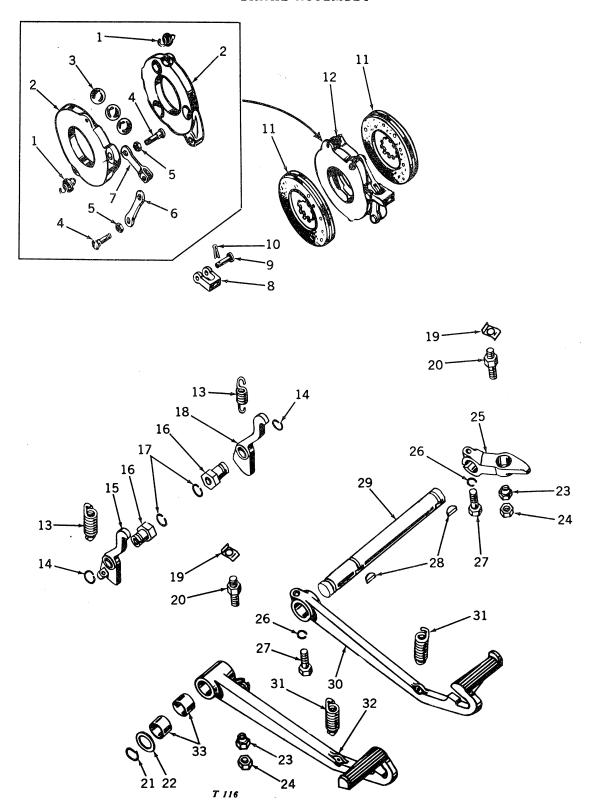
### REAR WHEEL AND WHEEL WEIGHTS



Key 1 2 3	Part No. 14H 794 A 12H 236 A AT 15588 T	(	Serial No.		Description Nut, hex., 3/4" (2 used) Washer, lock, 3/4" (2 used) REAR WHEEL WEIGHT (150 LBS.) (CONSISTS OF TWO M2729T REAR WEIGHT AND ONE AT15596T ATTACHING HARDWARE) (SUB. FOR AM2525T)
4 5	8H 3505 A AM 3478 T	{	es.	)	Bolt, mach., 3/4" x 5" (2 used) Rim and flange, 10-24 (W-8 Rim)
6 7	M 2195 T M 375 T	{	es-	)	Spacer (4 used) Nut (special) (4 used) (packed 10 in a pkg.)
8	M 2254 T	(	co	į	Ring, snap (4 used) (packed 4 in a pkg.)
9 10	M 1549 T M 3800 T	(	613-	)	Web, wheel Bolt (special) $9/16$ " x $3-1/4$ " (4 used) (sub. for M2253T) (packed 4 in a
11	M 2278 T	. (	ens.	)	pkg.) Wrench, rim

Capital letters indicate an attachment. Attachments must be listed on separate order from replacement parts.

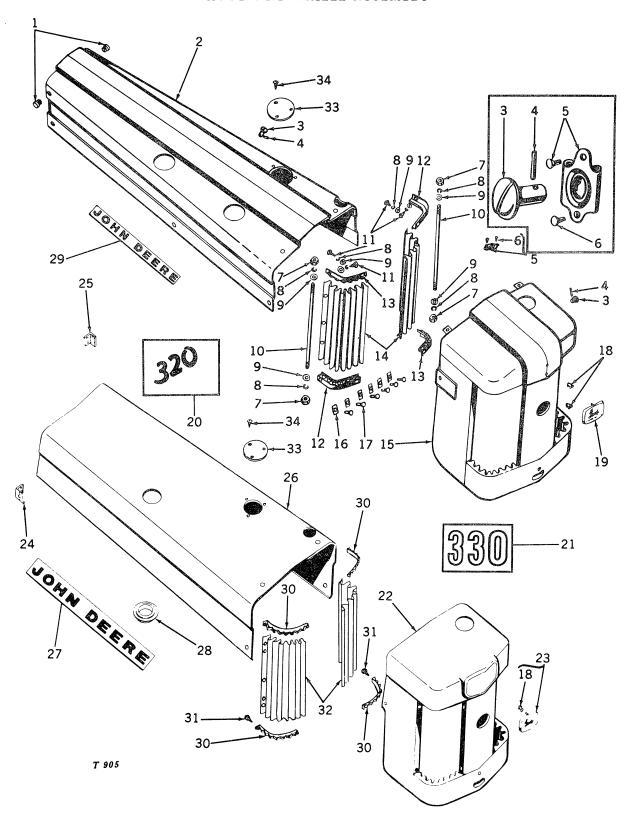
### BRAKE ASSEMBLY



### BRAKE ASSEMBLY -- Continued

Key	Pa	art No.	Serial No.		Description
1	M	831 T	( -	)	Spring (2 used) (packed 2 in a pkg.)
2	M	333 <b>2 T</b>	i -	í	Disk, actuating (2 used)
<b>2</b> 3	M	830 T	<i>ì</i> -	í	Ball (3 used) (packed 3 in a pkg.)
4	M	834 T	<i>-</i>	í	Screw (2 used)
4 5 6 7	14H	882 A	<i>`</i> =	í	Nut, hex. jam, 5/16" (2 used)
6	M	833 T	<i>`</i> -	1	Link, plain
7	M	832 T	<i>`</i> -	í	Link, yoke type
8	M	1716 T	<b>}</b>	í	Yoke (2 used)
9	L	4668 T	<b>-</b>	í	Pin, yoke (2 used)
10	11H	206 A	) =	í	Pin, cotter, 3/32" x 3/4" (2 used)
11	AM	1967 T	<i>ì</i> -	1	Disk, driven, with facings (4 used)
12	AM	3098 T	· -	í	Brake assembly, less driven disks (2 used)
13	M	2221 T	<b>}</b>	í	Spring (2 used)
14	L	357 T	<i>-</i>	í	Ring, snap (2 used)
15	M	1811 T	<b>}</b>	í	Lock, brake, right
16	M	2153 T	<b>)</b>	í	Shaft, brake lock (2 used)
17	12H	294 A	<i>\</i>		Washer, lock, 5/8" (2 used)
18	M	1814 T	<b>}</b>	í	Lock, brake, left
19	M	2179 T	<b>}</b>		Lock (2 used) (packed 2 in a pkg.)
20	M	1963 T	<b>}</b>	í	Rod (2 used)
21		205 T	<b>`</b>		Ring, snap
22		1474 A	( =	í	Washer, plain, 1-5/32" x 1-1/2" x .060"
23	M	949 T	<b>}</b>		Nut, hex., special (2 used)
24	14H	774 A	ì -		Nut, hex., jam, 3/8" (4 used)
25	M	1713 T	}	í	Lever, left brake
26	12H	293 A	( ==		Washer, lock, 7/16" (2 used)
27	19H	1899 A			Screw, cap, 7/16" x 2" (2 used)
28	26H	27 A	) <u> </u>	í	Key, Woodruff, 5/16" x 1-1/8" (2 used)
29	M	2140 T	} _	ſ	Shaft, brake
30	M	1714 T	<b>}</b>		Pedal, left
31	M	2222 T	<i>-</i>		Spring (2 used)
32	AM	1996 T	<i>-</i>		Pedal, right (M1715T), with bushings
33	M	2018 T	(		Bushing (2 used) (sub. for M2038T)

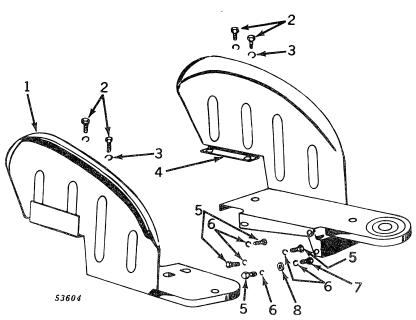
#### HOOD AND GRILLE ASSEMBLY



### HOOD AND GRILLE ASSEMBLY -- Continued

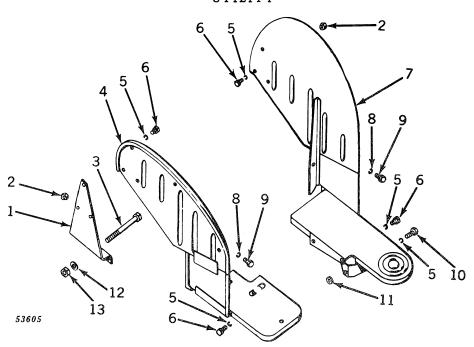
Key	Part No.	Serial No.	Description
1	M 1605 T	( - )	Bumper, hood (2 used)
2	AM 2971 T	( -329999)	Hood assembly, with fastener studs (gasoline engine) (sub. for AM3089T)
	AM 3230 T	( -3 <b>2</b> 9999)	Hood assembly, with fastener studs (all-fuel engine) (sub. for AM3235T)
3	M 315 T	( - )	Stud, fastener, short, for rigid-type receptacle (9 used)
	M 322 T	( 55	Stud, fastener, long, for floating-type receptacle (2 used) (packed 2 in
		•	a pkg.)
4	M 316 T	( = )	Pin, cross (11 used) (packed 2 in a pkg.)
5	AM 635 T	( - )	Receptacle, rigid, with rivets (9 used)
	AM 636 T	( - )	Receptacle, floating, with rivets (2 used)
6	16H 87 A	( · )	Rivet, ctsk. hd., 1/8" x 1/4" (22 used)
7	14H 786 A	( -330827)	Nut, hex., 1/4" (4 used)
8	<b>12H</b> 302 A	( -330827)	Washer, lock, 1/4" (12 used)
9	24H 1287 A	( ~330827)	Washer, plain, $9/32" \times 5/8" \times .060"$ (12 used)
10	M 1729 T	( -330827)	Rod, grille (2 used)
11	21H 1207 A	( -330827)	Screw, mach., 1/4" x 7/16" (8 used)
12	M 2002 T	( -330827)	Frame, upper left and lower right (2 used)
13	M 2003 T	( -330827)	Frame, upper right and lower left (2 used)
14	M 4326 T	( 🚥 )	Screen, grille (2 used) (sub. for M1906T)
15	AM 3947 T	( -329999)	Grille assembly, with screws, fastener studs, and screens (sub. for
			AM3048T)
16	M 378 T	( -330827)	Nut, speed (12 used) (packed 6 in a pkg.)
17	16H 246 A	( -330827)	Rivet, 3/16" x 3/8" (12 used)
18	A 4679 R	( - )	Clip (2 used)
19	AM 3434 T	( -329999)	"John Deere" medallion
20	M 3859 T	( -329999)	Decalcomania (Series "320") (packed 2 in a pkg.)
21	T 11030 T	(330000- )	Decalcomania (Series "330") (packed 2 in a pkg.)
22	AT 11507 T	(330000-	Grille, with screens and fasteners (sub. for AT10696T)
<b>2</b> 3	AR 21111 R	(330000)	"John Deere" medallion, with clips (for tractors painted green)
0.4	AR 21565 R	(330000)	"John Deere" medallion, with clips (for tractors painted yellow)
24	AT 10762 T	(330000-	Bracket, right rear, with stud receptacle
25	AT 10761 T	(330000-	Bracket, left rear, with stud receptacle
26	AT 10690 T	(330000-	Hood assembly, with fastener studs (gasoline engine)
27	T 11020 T	(330000-	Decalcomania, "John Deere" (2 used) (packed 2 in a pkg.)
28	T 11034 T	(330000-	Collar, fuel tank
29	JD 5153 R	(320999)	Decalcomania, "John Deere" (sub. for M3858T)
30	T 11856 T	(330828)	Clip (4 used)
31	T 11857 T	(330828- )	Screw, sheet metal (4 used) (packed 4 in a pkg.)
32	T 11855 T	(330828- )	Screen, grille (2 used)
33	M 1519 T	( • )	Cover, muffler hole (when equipped with rear exhaust)
34	M 1093 T	( - )	Screw, sheet metal (3 used) (when equipped with rear exhaust)

### FENDERS AND FOOTRESTS STANDARD



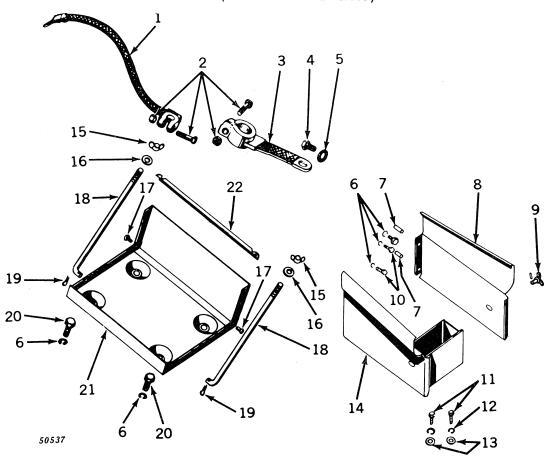
Kev	Part No.	Serial No.	Description
1	AM 1971 T	( ***	) Fender assembly, right
2	19H 1936 A	( ==	) Screw, cap, 3/8" x 3/4" (4 used)
3	12H 304 A	( =	Washer, lock, 3/8" (4 used)
4	AM 3272 T	(	) Fender assembly, left
5	19H 1900 A	(	) Screw, cap, 5/16" x 3/4" (5 used)
6	12H 303 A	( es	Washer, lock, 5/16" (5 used)
7	19H 1905 A	( -	) Screw, cap, 5/16" x 1"
8	M 3571 T	( -	) Spacer

# FENDERS AND FOOTRESTS UTILITY



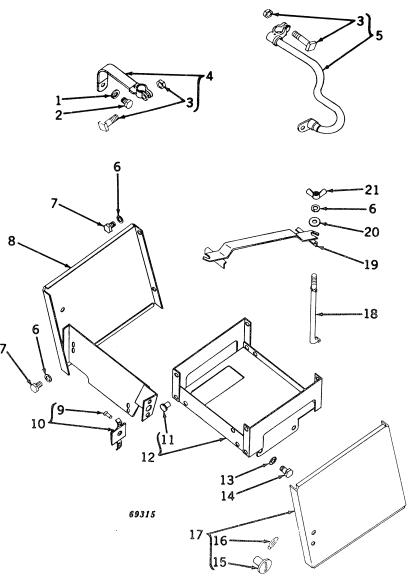
Key	Part No.	Serial No.	Description
1	M 2909 T	(	) Bracket, fender (2 used)
2	14H 785 A	( -	) Nut, hex., 5/16" (6 used)
3	19H 2124 A	(	) Screw, cap, 5/8" x 4-1/4" (4 used)
4	AM 2206 T	( -	) Fender assembly, right
5	12H 303 A	( -	) Washer, lock, 5/16" (11 used)
6	19H 1900 A	( ~	) Screw, cap, $5/16$ " x $3/4$ " (10 used)
7	AM 3276 T	(	) Fender assembly, left, with cap screw and spacer
8	12H 304 A	`( ==	) Washer, lock, 3/8" (4 used)
9	19H 1936 A	( -	) Screw, cap, 3/8" x 3/4" (4 used)
10	19H 1905 A	( ===	) Screw, cap, 5/16" x 1"
11	M 3571 T	(	) Spacer
12	24H 1368 A	, no	Washer, plain, 21/32" x 1-5/16" x .090" (4 used)
13	14H 760 A	( =	) Nut, hex., 5/8" (4 used)

# BATTERY BOX AND MOUNTING (Serial No. 320001-329999)

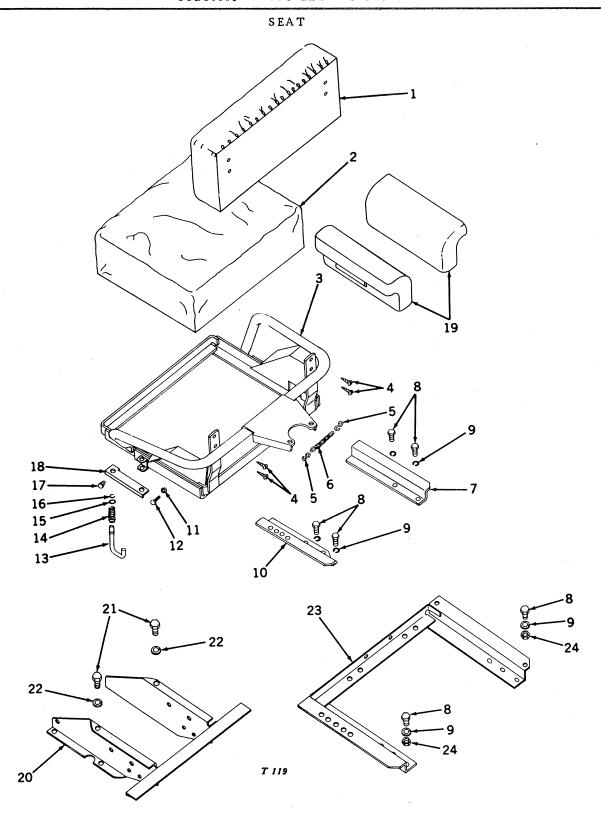


Key	Part No.	Serial No.	Description
1	AM 349 T	( -329999)	Cable, battery, with bolt and nut
2	AM 505 T	( <b>-32</b> 9999)	Bolt, with nut, special (2 used)
<b>2</b> 3	AL 2823 T	( <b>-32</b> 9999)	Strap, battery ground
4	19H 2021 A	( -329999)	Screw, cap, 3/8" x 5/8"
<b>4</b> 5	12H 304 A	( -329999)	Washer, lock, 3/8"
6	12H 302 A	( -329999)	Washer, lock, 1/4" (7 used)
6 7 8 9	34H 101 A	( -329999)	
Ŕ	AM 1809 T	( -329999)	Pin, roll, 1/4" x 1" (2 used)
٥	M 1896 T	• •	Cover
		( -329999)	Stud
10	19H 1227 A	( <b>-</b> 329999)	Screw, cap, 1/4" x 1/2" (3 used)
11	19H 1813 A	( -329999)	Screw, cap, 5/16" x 5/8" (2 used)
12	<b>12</b> H 303 A	( -329999)	Washer, lock, 5/16" (2 used)
13	L 1198 T	( -3 <b>2</b> 9999)	Washer, plain, special (2 used)
14	AM 1800 T		Tool box and battery shield assembly
15	14H 844 A	( -329999)	Nut, wing, 1/4" (2 used)
16	24H 1287 A	( -329999)	Washer, plain, $9/32'' \times 5/8'' \times .060''$ (2 used)
<b>17</b>	16H 646 A	( -329999)	Rivet, 1/4" x 1/2" (2 used)
18	M 1890 T		
		( -329999)	Bolt, battery hold-down (2 used)
19	11H 233 A	( <b>-</b> 3 <b>2</b> 9999 <b>)</b>	Pin, cotter, 3/32" x 1/2" (2 used)
20	19H 1948 A	( -329999)	Screw, cap, $1/4$ " x $3/4$ " (4 used)
21	AM 1793 T	( <b>-32</b> 9999)	Tray, battery
22	М 1879 Т	( <b>-32</b> 9999)	Angle, battery hold-down
		,	

# BATTERY BOX AND MOUNTING (Serial No. 330000-up)



~,	wa			
Key	Part No.	Serial No.		Description
1	12H 304 A	(330000	)	Washer, lock, 3/8"
2	19H 2021 A	(330000-	ì	Screw, cap, $3/8'' \times 5/8''$
3	AM 505 T	(330000-	í	Bolt, with nut (2 used)
<b>4</b> 5	AL 2823 T	(330000-	í	Strap, battery ground, with bolt and nut
5	AT 10309 T	(330000-	í	Cable, battery, with bolt and nut
6	12H 302 A	(330000-	ý	Washer, lock, 1/4" (6 used)
7	19H 1227 A	(330000-	)	Screw, cap, 1/4" x 1/2" (4 used)
8 9	AT 11065 T	(330000-	í	Cover, battery, right
	16H 87 A	(330000-	)	Rivet, 1/8" x 1/4" (2 used)
10	AM 636 T	(330000-	j	Receptacle, stud
11	16H 646 A	(330000-	)	Rivet, $1/4'' \times 1/2''$ (2 used)
12	AT 11064 T	(330000-	j	Tray, battery (sub. for AT10873T)
13	<b>12H</b> 303 A	(330000-	)	Washer, lock, 5/16" (4 used)
14	19H 1900 A	(330000-	)	Screw, cap, $5/16'' \times 3/4''$ (4 used)
15	T 10942 T	(330000-	ĵ	Stud
16	M 316 T	(330000-	í	Pin, cross, fastener stud (packed 2 in a pkg.)
17	AT 10786 T	(330000-	ĺ	Cover, battery left, with fastener stud
18	T 11277 T	(330000-	í	Bolt, battery hold-down (2 used)
19	AT 11066 T	(330000-	Í	Strap, battery hold-down
20	24H 1287 A	(330000-	í	Washer, plain, 9/32" x 5/8" x .060" (2 used)
21	1 <b>4</b> H 844 A	(330000-	í	Nut, wing, 1/4" (2 used)

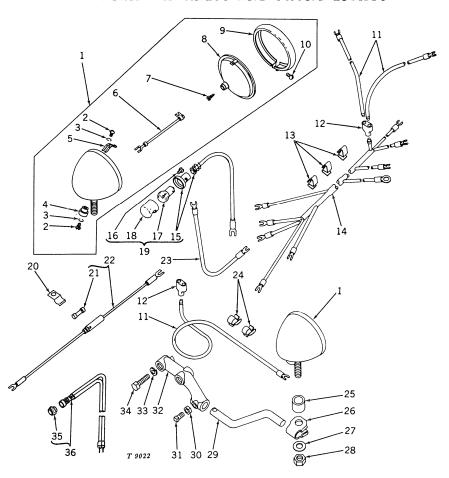


#### SEAT -- Continued

Key	Part No.	Serial No.		Description
1	AM 339 T	( -	)	Back, seat, black
	AM 3462 T	( <b>-</b>	)	Back, seat, yellow
2	AM 1839 T	( -	)	Cushion, black
	AM 3463 T	( <b>-</b>	ĺ	Cushion, yellow
3	AM 2211 T	( <b>-</b>	)	Frame (U)
	AM 1956 T	<u> </u>	ĺ	Frame (S)
4	M 2474 T	`(	)	Screw, No. 10 x 1" (4 used) (packed 4 in a pkg.)
4 5	M 2517 T	<i>`</i> -	)	Hook (2 used) (U when equipped with touch-o-matic)
6	AM 2286 T	( ∞∞	)	Chain (U when equipped with touch-o-matic)
7	M 2167 T	( <u>-</u>	)	Bracket, right
8 9	19H 1936 A	i -	j	Screw, cap, 3/8" x 3/4" (4 used)
9	12H 304 A	( <b>=</b>	Ì	Washer, lock, 3/8" (4 used)
10	M 2457 T	( -	)	Bracket, left (U when equipped with touch-o-matic)
	M 2168 T	( -	j	Bracket, left (S)
11	M 453 T	( <u> </u>	)	Nut, lock
12	19H 2036 A	(* ••	)	Screw, cap, 1/4" x 7/8"
13	M 1501 T	( **	)	Pin, lock
14	M 358 T	( -	)	Spring
15	M 359 T	( ***	)	Washer
16	M 360 T	(	)	Ring, snap (packed 2 in a pkg.)
17	M 4146 T	(325001-	)	Pin
18	M 4147 T	(325001-	)	Lever
19	AA 6022 R	( -	)	SEAT SIDE ARM CUSHION ATTACHMENT
20	AM 19 <b>54</b> T	( -	)	Support, seat (U when not equipped with touch-o-matic)
21	19H 1792 A	( -	)	Screw, cap, 1/2" x 1" (4 used)
22	12H 301 A	( ===	)	Washer, lock, 1/2" (4 used)
<b>2</b> 3	AT 10432 T	(	)	Bracket, seat (U when equipped with touch-o-matic)
24	14H 812 A	( -	)	Nut, hex., 3/8" (4 used)

Capital letters indicate an attachment. Attachments must be listed on separate order from replacement parts order.

#### FRONT WIRING HARNESS AND FRONT LIGHTS

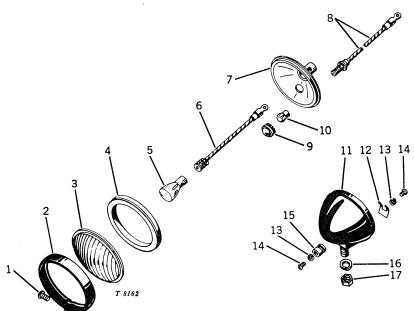


Key	Part No.	Serial No.	Description
1	AT 10571 T	( - )	Lamp, front (2 used) (sub. for AM3527T)
2	21H 972 A	( - · )	Screw, mach., No. 8 x 5/16" (2 used)
3	12H 290 A	` - <b>`</b>	Washer, lock, No. 8 (2 used)
4	AA 3495 R	( ~ 5	Post, terminal
5	A 2899 R	( <b>-</b> )	Spring
6	AT 11122 T	( - S	Lead, wire (sub. for 5945114)
7	M 3499 T	( - )	Screw, sheet metal, No. 8 x 1/4"
8	AT 11121 T	( -3 <b>25</b> 361)	Sealed beam unit (2 used) (sub. for 5945110)
	AF 3893 R	(325462 <b>–</b> )	Sealed beam unit (2 used)
9	AT 11120 T	( -3 <b>254</b> 61)	Molding (sub. for 5941577)
	AF 3891 R	(3 <b>25462-</b> )	Molding (2 used)
10	A 2729 R	( - )	Screw, special
11		( <b>-</b> )	Wire, lead, 24-1/8" (2 used) (make from R32007R wire, R32026R
		•	bullet, and R32016R spade from wire repair kit) (sub. for AL2971T)
12	AM 531 T	( - )	Connector
13	M 632 T	( - )	Clip (3 used)
14	AM 1865 T	( <b>-32</b> 9999)	Harness, wiring
	AT 10769 T	(330000-	Harness, wiring
15	AB 4725 R	( - )	Wire assembly, dash lamp
16	M 2207 T	( - )	Screw, metal, No. 6 x 5/16" (2 used)
17	AB 2582 R	( - )	Bulb
18	B 3267 R	( - )	Cover
19	AM 1879 T	( - )	Dash lamp assembly
20	M 459 T	( <b>-</b> 3 <b>2</b> 9999)	Clip, fuse
21	AL 2919 T	( - )	Fuse, 20 ampere
22	AM 393 T	( -329999)	Lead, wire, with fuse holder
<b>2</b> 3		( -329999)	Wire, lead, 14" (make from R32008R wire and two R32017R spades
			from wire repair kit) (sub. for AM355T)
		(330000-	Wire, lead, 18" (make from R32008R wire and two R32017R spades
		•	from wire repair kit) (sub. for AT10874T)
24	M 644 T	( - )	Clip (2 used)
25	28H 1719 A	( )	Spacer (2 used) (sub. for M640T)
26	M 1482 T	( - <u>)</u> .	Clamp (2 used)
27	24H 1111 A	( <b>- )</b>	Washer, plain, 17/32" x 1-1/16" x .090" (2 used)
28	<b>14H</b> 809 A	( - )	Nut, hex., 1/2" (2 used)

### FRONT WIRING HARNESS AND FRONT LIGHTS -- Continued

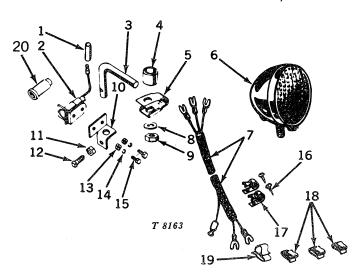
Key	Part No.	Serial No.	Description
<b>2</b> 9	T 11022 T	( - )	Arm, front (2 used) (sub. for M647T)
30	14H 611 A	( - )	Nut, hex., jam, 5/16" (2 used)
31	22H 724 A	( <b>- )</b>	Screw, set, 5/16" x 1" (2 used)
3 <b>2</b>	M 646 T	( <b>-32</b> 9999)	Bracket, front (2 used)
	T 10860 T	(330000-	Bracket, front left
	T 10861 T	(330000- )	Bracket, front right
33	12H 303 A	( <b>-</b> )	Washer, lock, 5/16" (4 used)
34	19H 1849 A	( -329999 <b>)</b>	Screw, cap, 5/16" x 1-1/4" (4 used)
	19H 1905 A	(330000- )	Screw, cap, 5/16" x 1" (4 used)
35	AM 3208 T	(330000 <b>–</b> )	Cap, fuse
3 <b>6</b>	AM 3120 T	(330000 <b>-</b> )	Holder, fuse, with cap and lead wires

### REAR LIGHT ASSEMBLY



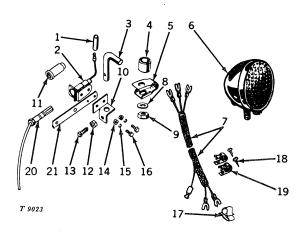
Key	Part No.	Serial No.	Description
1	A 2729 R	( - )	Screw
2	AA 3241 R	( - )	Molding
3	A 2731 R	( )	Lens
4 5	AA 3239 R	( - )	Gasket
	AB 2820 R	( <u> </u>	Bulb
6	AA 4666 R	( -325461)	Lead, large bulb
	AT 10570 T	(325462-	Lead, large bulb
7	AA · 4924 R	( -325461)	Reflector
	AA 6734 R	(325462 <b>-</b> )	Reflector
8	AA 4926 R	( -325461)	Lead, warning bulb
8 9	AA 4925 R	( <b>-</b> 325461)	Jewel, red
10	AB 4059 R	( =325461)	Bulb, 6-8 volt, 1 C.P., single contact
	AF 3089 R	(325462 <b>-</b> )	Bulb, 6-8 volt, 15 C.P., single contact
11		( - j	Body (sub. AR28227R)
12	A 2899 R	( - )	Spring, terminal (2 used)
13	12H 290 A	( - )	Washer, lock (4 used)
14	21H 972 A	( <b>-</b> )	Screw, mach., No. 8 x 5/16" (4 used)
15	AA 3495 R	( <b>- )</b>	Post, terminal (2 used) (sub. for AB3739R)
16	24H 1111 A	( <b>-</b> )	Washer, plain, 17/32" x 1-1/16" x .090"
17	14H 809 A	( <b>-</b> )	Nut, hex., 1/2"

### REAR LIGHT AND WIRING HARNESS Standard and Utility



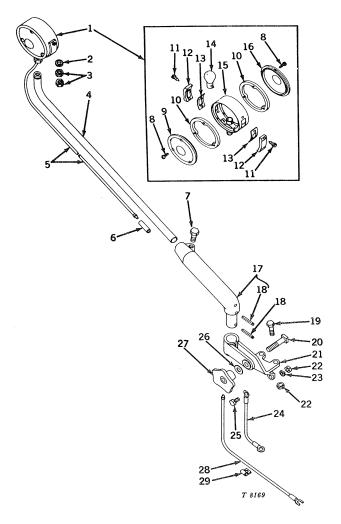
Key	Part No.	Serial No.	Description
1	AR 28227 R	( - )	Lamp assembly, rear (sub. for AM1980T and AT10569T)
2	28H 1719 A	( - )	Spacer (sub. for M640T)
3	M 1482 T	( - )	Clamp
4	24H 1111 A	( - )	Washer, plain, 17/32" x 1-1/16" x .090"
4 5 6 7	14H 809 A	( - <b>j</b>	Nut, hex., 1/2"
6	M 1221 T	( -330706)	Screw, sheet metal, No. 10 x 1/2" (2 used)
7	AM 2985 T	( -330706)	Clamp, tube, with speed nut (2 used)
	T 12016 T	(330707-	Clip, speed (2 used)
8	AM 2050 T	( -3 <b>2</b> 9999)	Harness, wiring, rear
	AT 10799 T	(330000- )	Harness, wiring, rear
9	14H 778 A	( - )	Nut, hex., No. 10 (2 used)
10	12H 246 A	( – j	Washer, lock, No. 10 (2 used)
11	21H 1019 A	( - )	Screw, mach., No. 10 x 1/2" (2 used)
12	AL 2976 T	(	Connector, two wire
13	AM 2049 T	( - )	Socket, auxiliary light
14	M 2201 T	( - )	Arm, rear light
15	M 2186 T	( - )	Bracket
16	12H 303 A	( )	Washer, lock, 5/16"
17	14H 611 A	( - )	Nut, hex., jam, 5/16"
18	19H 2020 A	( - )	Screw, cap, 5/16" x 1/2"
19	22H 724 A	` - <b>`</b>	Screw, set, 5/16" x 1"
20	M 2399 T	( - )	Sleeve, connector, rubber

# REAR LIGHT AND REAR WIRING HARNESS STANDARD WHEN EQUIPPED WITH DUAL TOUCH-O-MATIC



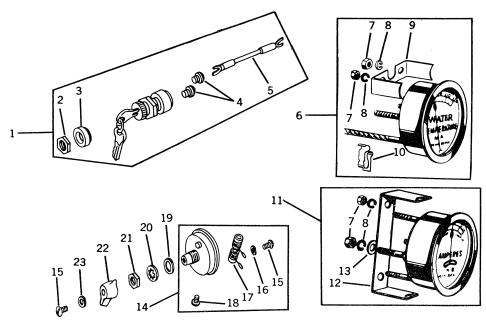
Key	Part No.	Serial No.	Description
1	AL 2976 T	( )	Connector, two wire
2	AM 2049 T	( - )	Socket, auxiliary light
3	M 3973 T	( - )	Arm, rear light (sub. for M3875T)
4 5 6	M 640 T	( - )	Spacer
5	M 1482 T	( - )	Clamp
6	AR 28227 R	( ~ )	Lamp, rear (sub. for AM1980T and AT10569T)
. 7	AM 1981 T	( -329999)	Harness, wiring assembly, rear
	AT 10484 T	(330000-	Harness, wiring assembly, rear
8	<b>24H</b> 1111 A	( - )	Washer, plain, 17/32" x 1-1/16" x .090"
9	14H 809 A	( - )	Nut, hex., 1/2"
10	M 2068 T	( - )	Bracket, auxiliary light socket
11	M 2399 T	( - )	Sleeve, connector
12	14H 611 A	( - )	Nut, hex., jam, 5/16"
13	22H 724 A	( = )	Screw, set, 5/16" x 1"
14	14H 778 A	( - )	Nut, hex., No. 10 (2 used)
15	12H 246 A	( )	Washer, lock, No. 10 (2 used)
16	21H 1019 A	( = )	Screw, mach., No. 10 x 1/2" (2 used)
17	M 644 T	( - )	Clip, wiring (4 used)
18	M 1221 T	( -330706)	Screw, set metal, No. 10 x 1/2" (2 used)
19	AM 2985 T	(330 <b>7</b> 06)	Clamp, tube, with speed nut (2 used)
	T 12016 T	(330707-	Clip, speed (2 used)
20	AA 5691 R	( - )	Plug, outlet, with 25 feet of cable
21	M 3876 T	( - )	Bracket

### WARNING LAMP ATTACHMENT



Key	Part No.	Serial No.	Description
1	AM 2813 T	( ==	) Warning lamp assembly
2	<b>24H</b> 1625 A	(	) Washer, plain, 17/32" x 1" x .120"
3	14H 849 A	(	Nut, hex., jam, 7/16" (2 used)
4	AM 2810 T	(	) Mast assembly
5	AM 3144 T	( -	) Lead, light, 94"
6	AL 2976 T	( -	Connector
7	19H 1732 A	( 00	Screw, cap, 3/8" x 1-1/4"
8	21H 964 A	( =	Screw, mach., No. 6 x 1/2" (6 used)
9	A 5276 R	( =	Lens, red
10	A 5277 R	(	Gasket (pkg. of 2) (1 pkg. used)
11	M 2207 T	(	Screw, metal, special (4 used)
12	A 5278 R	)	Lens, outlook (2 used)
13	A 5279 R	· ·	Gasket (pkg. of 2) (1 pkg. used)
14	AA 6165 R	) 	) Bulb
15		) <sub>~</sub>	Sub. AM2813T
16	A 5275 R	69	Lens, amber
17	AM 2815 T	)	Socket assembly, with rollpin
18	34H 82 A	( 60	Pin, roll, 3/16" x 1-5/8" (2 used)
19	19H 1096 A		) Screw, cap, 5/16" x 1-1/2" (2 used)
20	8H 555 A	(	Bolt, sq. hd., 1/2" x 2-1/4"
21	M 2987 T	(	Clamp, pivot
22	14H 785 A	) ma	Nut, hex., 5/16" (3 used)
23	12H 303 A	( pps	Washer, lock, 5/16"
24		( =	Wire, lead, 10" (make from R32007R wire and two R32022R eyelets
		(	from wire repair kit) (sub. for AM2812T)
25	19H 2127 A	( ==	Screw, cap, 5/16" x 7/8"
26	24H 1111 A	( san	Washer, plain, 17/32" x 1-1/16" x .090"
27	D 1748 R	( -	) Wheel, hand tightener
28	2	( ==>	Wire, lead, 10" (make from R32007R wire, R32026R bullet, and
		`	R32016R spade from wire repair kit) (sub. for AM2811T)
29	M 644 T	( ==	Clip, wiring (5 used)
CHICAMPINA SHOP	and contract accomplished the first contract of the contract o		

### SWITCHES AND ELECTRICAL GAUGES

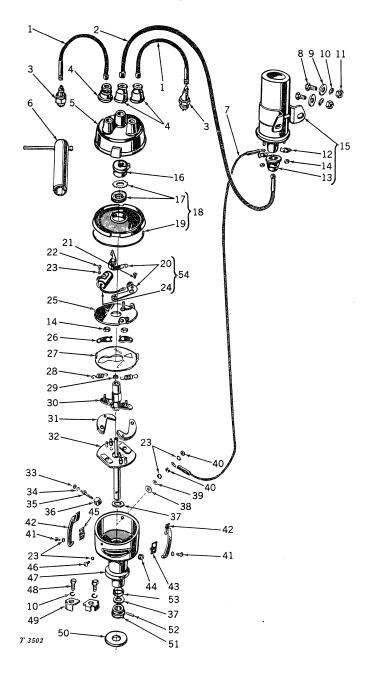


$\boldsymbol{T}$	O	n	2	1

Key	Part No.	Serial No.	Description
1	AT 10621 T	(330000 <b> )</b>	KEY SWITCH ATTACHMENT
2	T 11332 T	(330000 <b>- )</b>	Nut, face
3	T 11331 T	(330000 <b> )</b>	Nut, special
4	T 11333 T	(330000 <b></b> )	Screw, mach., special (2 used) (packed 2 in a pkg.)
5		(330000 <b>- )</b>	Wire, lead, 4-1/2" (make from R32008R wire and two R32017R spades from wire repair kit) (sub. for AT10622T)
6	AM 2444 T	( -329999)	Indicator, heat
	AM 3092 T	(330000 <b> )</b>	Indicator, heat
7	14H 631 A	( )	Nut, hex., No. 10 (6 used)
8 9	12H 246 A	( = j	Washer, lock, No. 10 (6 used)
9	T 366 T	( - )	Bracket
10	M 633 T	( = j	Clip (3 used)
11	AF 2749 R	( <b>~</b> )	Ammeter (sub. for AM1864T)
12	AM 2158 T	( - )	Clamp
13	M 731 T	( - j	Washer, plain (2 used)
14	AM 1866 T	( - )	Switch, less lever
15	21H 973 A	( - )	Screw, mach., No. 8 x 3/8" (3 used)
16	12H 290 A	( - )	Washer, lock (6 used)
17	1 <b>92</b> 93 <b>1</b> 3	( - )	Coil, dimmer (Delco-Remy)
	AM 2757 T	( - )	Coil, dimmer (Cole-Hersee)
18	<b>21</b> H 971 A	( - )	Screw, mach. (4 used)
19	1902924	( - )	Washer, plain
20	12H 292 A	( - )	Washer, lock, 1/2", internal tooth
21	A 4655 R	( - )	Nut, hex., 1/2" (sub. for 1902692)
22	1902694	( - )	Lever
23	12H 315 A	( <b>-</b> )	Washer, lock, No. 8 (sub. for M2064T and A766R)

Capital letters indicate an attachment. Attachments must be listed on separate order from replacement parts order.

#### DISTRIBUTOR Delco-Remy No. 1111709

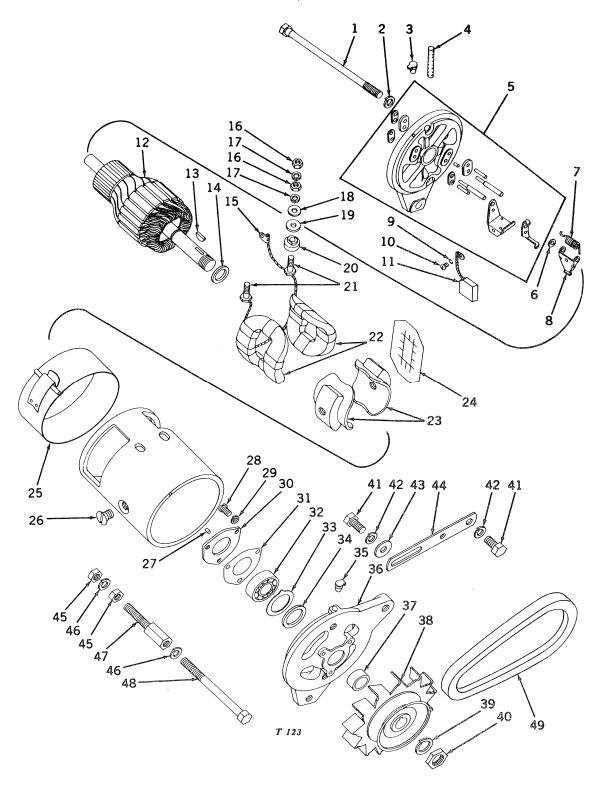


### DISTRIBUTOR -- Continued Delco-Remy No. 1111709

Key	Part No.	Serial No.	Description
1	AM 3055 T	( -	) Cable, spark plug (2 used)
2	AM 374 T	<b>`</b> -	) Cable, coil
3	AM 514 T	` -	Plug, spark, Champion, type H-10 (2 used) (gasoline)
	AM 1535 T	( <b>-</b>	Plug, spark, A.C., type 45L (2 used) (gasoline)
	AT 17208 T	` -	) Plug, spark, Prestolite, type 14L7B(2 used)(gasoline)(sub. for AM1536T)
	AM 1640 T	( <del>-</del>	) Plug, spark, Champion, type UJ-12A(2 used)(all-fuel)
4	A 3539 R	( -	Nipple, rubber (3 used)
5	1909008	( -	) Cap, with carbon button
6	AM 1000 T	( -	) Wrench, spark plug
7		( ===	Wire, lead, 14" (make from R32008R wire and two R32017R spades
	4077 4000 4	,	from wire repair kit) (sub. for AM375T and AM355T)
8	19H 1900 A	( ==	Screw, cap, 5/16" x 3/4" (2 used)
9 10	L 1183 T 12H 303 A	) <u>-</u>	) Washer (2 used) ) Washer, lock, 5/16" (4 used)
10 11	12H 303 A 14H 785 A	( -	Nut, hex., 5/16" (2 used)
12	1909206	}	) Lock (2 used)
13	A 4159 R	( ==	Nipple (sub. for M416T)
14	14H 631 A	} <b>-</b>	Nut, hex., No. 10, plated (4 used)
15	AM 373 T	(	Coil, ignition (sub. for AM791T)
16	820445	<b>(</b> -	Rotor (sub. for 1905590)
17	<b>1914</b> 309	( <del>-</del>	) Seal, with retainer
18	1900119	( -	) Cover, with seal and gasket
19	<b>188</b> 996 <b>6</b>	( -	) Gasket
20	AT 14467 T	(	) Point set, regular (sub. for 1911119) (packed 10 in a pkg.)
	AT 14469 T	( -	Point set, heavy-duty (sub. for 1882965) (packed 10 in a pkg.)
21	816784	( -	) Screw, mach., adjusting
22	21H 968 A	(	Screw, mach., plated, No. 8 x 3/16"
23	12H 290 A	( sost	Washer, lock, No. 8 (6 used) (sub. for 121841)
24	AT 14468 T	( -	) Condenser (sub. for 1869704) (packed 10 in a pkg.)
25	1847643	( -	) Plate, breaker
26	1877510**	( -	) Washer, lock (2 used)
27	1885557	( #	Plate (sub. for 1886136)
28 29	190173 <b>7</b> 816803	( =	) Spring (2 used)
30	1909004	( -	) Wick, felt ) Cam
31	1880902	( =	) Weight (2 used)
3 <b>2</b>	1909667	( =	) Plate
33	817363	(	) Nut, hex., (inside)
34	810794	(	) Washer (inside)
3 <b>5</b>	1847646	<i>`</i>	) Stud
3 <b>6</b>	1878405	( 40	Bushing, insulating (inside)
3 <b>7</b>	811912	( -	) Washer, spacer (2 used)
38	1882247	( -	) Washer, insulating (outside)
39	024754	( -	) Washer (outside) (sub. for 813731) (packed 2 in a pkg.)
40	14H 605 A	( -	Nut, hex. (outside) (No. 8 plated) (2 used)
41	21H 996 A	(	Screw, mach., plated, No. 8 x 3/8" (2 used)
42	1889967	(	) Spring (2 used)
43 44	1889999 R 11085 R	( •	) Support ) Plug, pipe, 1/8" (sub. for L756T and 125947)
45	1847289	( **	
45 46	21H 972 A	· -	) Support ) Screw, mach., plated, No. 8 x 5/16" (2 used)
47	1909269	( <del></del>	Housing, distributor (furnished John Deere Dubuque Tractor Works)
48	19H 1905 A	( <del>-</del>	Screw, cap, 5/16" x 1" (2 used)
49	M 415 T	) <u>-</u>	Clip, mounting (2 used)
50	F 2632 R	} _	Gasket (sub. for M414T)
51	1909273	}	Coupling
52	829421	ì -	) Pin
<b>5</b> 3	810074	· -	) Shim (.005") (as needed)
	810078	( -	) Shim (.010") (as needed)
54	AT 14465 T	( -	) Point set with condenser, regular (packed 10 in a pkg.)
	AT 14466 T	( <b>-</b>	Point set with condenser, heavy-duty (packed 10 in a pkg.)
• •	AM 372 T	( -	Distributor, complete (sub. for AM792T)

<sup>\*\*</sup>Provided to John Deere Branch Houses by John Deere Harvester Works of East Moline, Illinois.

GENERATOR Delco-Remy No. 1101859

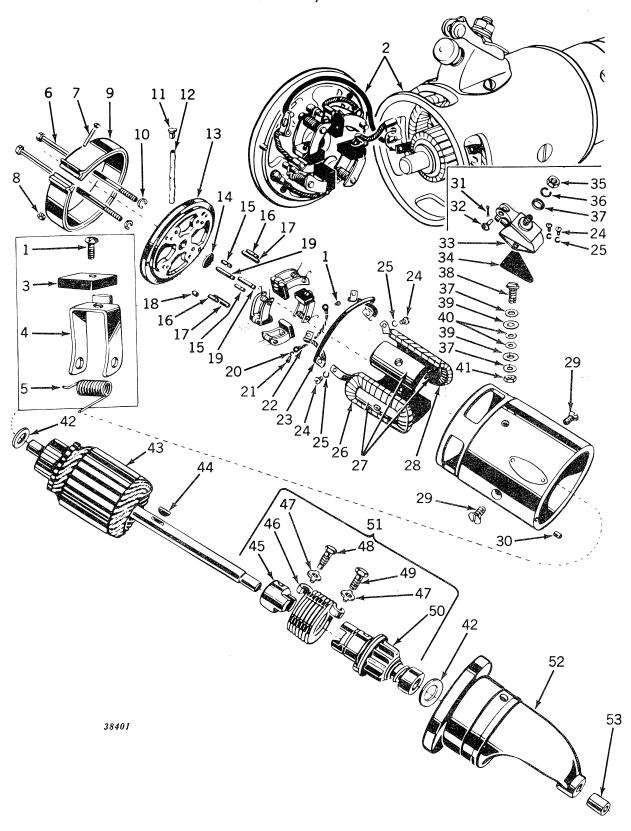


### GENERATOR -- Continued Delco-Remy No. 1101859

Key	Part No.	Serial No.	Description
1	1905673	( - )	Bolt, thru (2 used)
2	12H 303 A	( - )	Washer, lock, 5/16" (2 used)
3	E 2302 RT	ì - i	Cup, oil
4	T 12868 T	` - `	Wick (sub. for 804080)
5	1925748	` - `	Commutator end frame and brush holder assembly
6	1857412	) - í	Washer, brush arm spacer (2 used)
7	1878184	` -	Spring, main brush (2 used)
8	T 11649 T	` - `	Arm, brush (2 used) (sub. for 1878183)
9	12H 314 A	( - )	Washer, lock, No. 6 (2 used) (sub. for 1904377 and R11106R)
10	T 11647 T	· -	Screw, mach., brush lead, No. 6 x 1/4" (2 used) (sub. for 132688)
	AT 14388 T	`	Brush assembly (2 used) (sub. for 1906950) (packed 2 in a pkg.)
11 12	1917296	( - )	
13	26H 72 A	( -	Armature assembly Key, Woodruff, 1/8" x 5/8"
		( - )	
14	R 11088 R 200182*	, - ,	Washer, spacer (sub. for 809945)
15 16		( - )	Terminal
16	14H 608 A	( -	Nut, hex., terminal stud (4 used)
17	12H 316 A	( -	Washer, lock, No. 12 (4 used) (sub. for A3011R)
18	A 3031 R	( - )	Washer, terminal stud (2 used)
19	R 11098 R	( )	Washer, insulating (2 used) (sub. for 1858753)
20	T 11650 T	( - )	Insulator, terminal stud (2 used) (sub. for 1885090)
21	1858751	( - )	Stud, terminal (2 used)
22	1925098	( - )	Coil, field, assembly
23	1916747	( - )	Shoe, pole (2 used)
24	1916748	( - )	Insulator, field coil (2 used) (packed 2 in a pkg.)
25	1861502	( - )	Band, cover assembly
26	T 18353 T	( ** )	Screw, pole shoe (2 used) (sub. for 1843646 and R11097R)
27	R 11087 R	( )	Dowel (sub. for 809593)
28	21H 1127 A	( - )	Screw, mach., No. 10 x 7/16" (3 used) (sub. for 1904370 and R11105R)
29	12H 246 A	( - )	Washer, lock, No. 10 (3 used) (sub. for A3009R)
30	R 11109 R	( - )	Plate, inner bearing (sub. for 1911263)
3 <b>1</b>	R 11110 R	( - )	Gasket (sub. for 1912008)
3 <b>2</b>	JD 7180 R	( - )	Bearing assembly, inner
33	R 11094 R	( - )	Retainer, felt washer (sub. for 819104)
34	R 11089 R	( - )	Washer, felt (sub. for 809061)
3 <b>5</b>	AT 12050 T	( -	Cup, oil (sub. for 1880641)
3 <b>6</b>	T 12869 T	( - )	Frame, drive end, with oiler (sub. for 1925097)
37	T 11648 T	( - )	Collar, drive end (sub. for 1858603)
38	1911978	( - )	Pulley and fan assembly
39	T 10745 T	( - )	Washer, lock, armature shaft
40	806915*	( - )	Nut, hex., armature shaft
41	19H 1813 A	( )	Screw, cap, 5/16" x 5/8" (2 used)
42	12H 303 A	( = )	Washer, lock, 5/16" (2 used)
43	L 1183 T	( - )	Washer, plain
44	M 245 T	( - )	Link, adjusting
45	14H 812 A	( -	Nut, hex., 3/8" (2 used)
46 47	12H 304 A	( -	Washer, lock, 3/8" (2 used)
47	M 386 T	( - )	Stud, pivot
48	19H 1697 A	( -	
<b>4</b> 9	M 1862 T	, - ;	Belt, generator
• •	AM 1803 T	( - )	Generator, complete

<sup>\*</sup>Parts provided to John Deere Branch Houses by John Deere Waterloo Tractor Works of Waterloo, Iowa.

STARTING MOTOR Delco-Remy No. 1107127

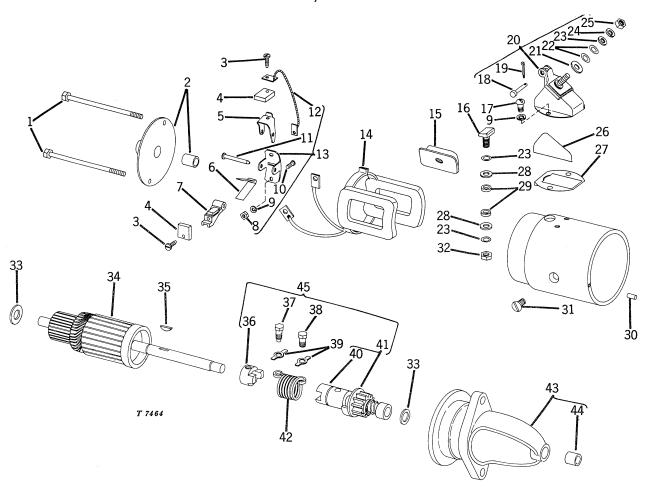


### STARTING MOTOR -- Continued Delco-Remy No. 1107127

Key	Part No.	Serial No.		Description
1	21H 964 A	( -	)	Screw, mach., No. 6 x 1/2" (4 used)
2	AT 16881 T	( -	)	Starting motor (sub. for AM1802T)
3	811553 *	(	)	Brush (4 used)
4	R 11090 R	( -	)	Holder, brush (4 used) (sub. for 810226)
5	R 11091 R	( -	)	Spring, brush (4 used) (sub. for 813521)
6	809053	( -	)	Bolt, through (2 used)
7	21H 986 A	(	)	Screw, mach., No. 10 x 1-1/4"
8	14H 631 A	( =	)	Nut, hex., No. 10
9	AR 11066 R	( -	)	Band, cover (sub. for 1886923)
10	12H 302 A	(	)	Washer, lock, 1/4" (2 used)
11	H 23193 H	( -	)	Wick, oiler (sub. for 802691)
12	114998 *	( 555	)	Oiler
13	1881625	( -	)	Frame, commutator end, with pins and oiler
14	1865182 *	( 45	)	Plug, expansion
15	AR 11062 R	( -	)	Pin and insulator, stop (2 used) (sub. for 812015)
16	R 11093 R	( -	)	Pin, stop (2 used) (sub. for 817314)
17	R 11092 R	( •	)	Pin, hinge (2 used) (sub. for 817313)
18	R 11086 R	( ~	)	Pin, dowel (sub. for 809062)
19	AR 11063 R	( -	)	Pin and insulator, hinge (2 used) (sub. for 812016)
20	12H 290 A	( 500	)	Washer, lock, No. 8 (2 used)
21	21H 969 A	( ===	)	Screw, mach., No. 8 x 1/4" (2 used)
22	AR 11064 R	( ••	)	Lead, brush ground (2 used) (sub. for 813554)
23	AR 11065 R	(	)	Lead, brush jumper (sub. for 819362)
24	21H 1189 A	( «	)	Screw, mach., rd. hd., No. 10 x 1/4" (4 used)
25	12H 246 A	(	)	Washer, lock, No. 10 (4 used) (sub. for A/o/R)
26	1923195	( =	)	Coil, field, R.H. (distributor side of tractor)
27	810601 *	( ***	)	Shoe, pole (4 used)
28	1923194	(	)	Coil, field, L. H. (carburetor side of tractor)
29	R 11104 R	( -	)	Screw, pole shoe (4 used) (sub. for 1881869)
30	R 11087 R	( -	)	Pin, dowel, drive body to main body (sub. for 809593)
31	11H 231 A	( 🖚	)	Pin, cotter, 1/16" x 1"
32	1880254 *	(	)	Pin, switch
33	1882323	(	)	Switch, complete, with hardware
34	816911 *	( ==	)	Insulation, switch side (2 used)
35	14H 732 A	( ==	)	Nut, hex. jam, 3/8"
36	12H 304 A	( ***	)	Washer, lock, switch terminal, 3/8"
37	24H 1303 A	( ==	)	Washer, 13/32" x 11/16" x .060" (3 used)
38	821524	( -	)	Stud
39	R 11099 R	(	)	Washer, insulating (large) (2 used) (sub. for 1861076)
40	R 11107 R	( ***	)	Washer, insulating (small) (2 used) (sub. for 1904669)
41	14H 732 A	(	)	Nut, hex., jam, 3/8"
42	R 11096 R	( ==	)	Washer (2 used) (sub. for 833602)
43	1872505	( -	)	Armature
44	26H 10 A	( ==	)	Key, Woodruff, 5/32" x 5/8"
45	1848530	( ~~	)	Head, drive
46	1860639	( -	)	Spring, drive
47	A 2783 R	( -	)	Washer, lock (2 used) (sub. for 805057)
48	1850811 *	( -	)	Screw, head spring
49	1850810 *	( -	)	Screw, shaft spring
50	1855629	( -	)	Gear and shaft, with service sleeve
51	1868804	( -	)	Drive assembly
52	1924229	( ==	)	Housing, drive, with bushing
53	810620 *	( -	)	Bushing, drive housing

<sup>\*</sup>Parts provided to John Deere Branch Houses by John Deere Waterloo Tractor Works of Waterloo, Iowa.

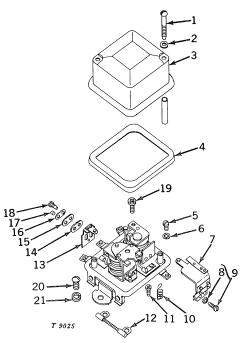
### AT16881T REPLACEMENT STARTING MOTOR Delco-Remy No. 1107200



Key	Part No.	Serial No.	Description
1	T 741 T	( - )	Bolt, thru (2 used)
2	AT 517 T	( - )	End, commutator, with bearing
3	T 742 T	( 50	Screw, special (4 used)
4	T 18712 T	( - )	Brush (4 used)
4 5 6	T 738 T	( - )	Holder, brush, ground (2 used)
6	T 740 T	( - )	Spring, brush (2 used)
7	T 18099 T	( - )	Holder, brush, insulated (2 used)
8	14H 778 A	( - )	Nut, hex., No. 10 (4 used)
9	12H 246 A	( - )	Washer, lock, No. 10 (6 used)
10	21H 1020 A	( - )	Screw, mach., No. $10 \times 1/2^{n}$ (4 used)
11	T 736 T	( - )	Pin, brush holder (2 used)
12	AT 514 T	( - )	Lead assembly (2 used)
13	AT 516 T	( - )	Brush support package, includes ground lead, brush holder pin, support,
		· ·	screws, lock washers, and hex. nuts (2 used)
14	T 18713 T	( - )	Coil, field
15	810601 *	( = )	Pole, piece (4 used)
16	821524	( )	Screw, terminal
17	21H 1189 A	( - )	Screw, mach., No. $10 \times 1/4$ " (2 used)
18	1880254 *	( )	Pin, switch
19	11H 231 A	) <u> </u>	Pin, cotter, 1/16" x 1"
20	1882323	( = 1	Switch, starter
21	T 18711 T	, - 1	Washer, large
22	T 18710 T	( = )	Washer, special snap-on (2 used)
23	24H 1303 A	( = 1	Washer, plain, 13/32" x 11/16" x . 060" (3 used)
24	12H 304 A	( - 1	Washer, lock, 3/8"
25	14H 732 A	( = 1	Nut, hex., 3/8" (2 used)
26	816911 *	( 1	Insulation, side (2 used)
27	T 18714 T	(	Gasket, switch to starter
28	R 11099 R	( - 1	Washer, insulating, large (2 used)
29	R 11107 R	/ _ 1	Washer, insulating, small (2 used)
30	R 11087 R		Pin, dowel
31	R 11104 R	) - 1	Screw, pole shoe (4 used)
~ <u>.</u>		*	

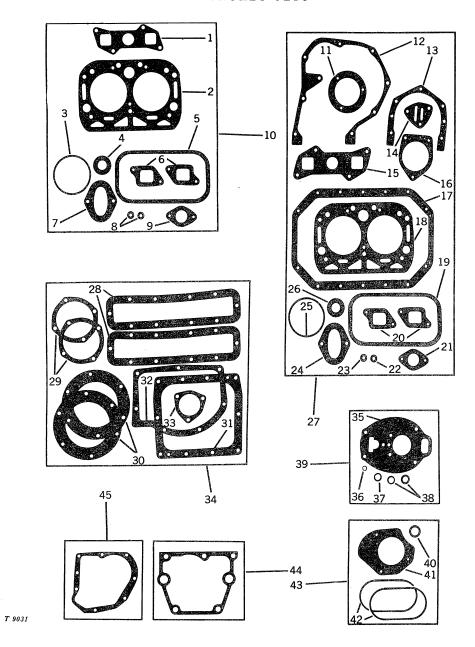
#### AT16881T REPLACEMENT STARTING MOTOR -- Continued Delco-Remy No. 1107200 Key Part No. Serial No. Description 32 10793 T Nut, hex., 3/8" 33 11096 R R Washer, thrust (2 used) 34 1872505 Armature Key, Woodruff, 5/32" x 5/8" Head, drive 35 26H 10 A 1848530 36 Screw, spring, head Screw, spring, shaft 37 1850811 1850810 38 2783 R 39 Washer, lock, special (2 used) 40 1849782 Sleeve, service 41 1855629 Gear and shaft, with service sleeve 42 1860639 Spring, drive 1924229 Housing, drive Bushing, drive housing 43 44 810620 45 1868804 Drive assembly AT 16881 T Starting motor assembly \*Parts provided to John Deere Branch Houses by John Deere Waterloo Tractor Works of Waterloo, Iowa.

#### CURRENT-VOLTAGE REGULATOR Delco-Remy No. 1119575



			$\checkmark$
Key	Part No.	Serial No.	Description
1	R 11170 R	(	Screw (2 used) (sub. for 1927982)
2 3	R 11156 R	( - )	Washer, insulating (2 used) (sub. for 1922996)
3	R 11168 R	( - )	Cover (sub. for 1927980)
4	R 11169 R	( - )	Gasket (sub. for 1927981)
<b>4</b> 5	21H 971 A	( - )	Screw, mach., No. 8 x 5/16" (4 used)
6	12H 290 A	( )	Washer, lock, internal No. 8 (sub. for 1868137) (4 used)
7	AH 14145 H	( • )	Armature assembly, relay (sub. for 1878780)
8 9	12H 314 A	( = )	Washer, lock, No. 6 (2 used) (sub. for 1904377 and R11106R)
9	AT 11339 T	( - )	Screw, with lock washer (2 used) (sub. for 454431 and 1924764)
10	R 11112 R	( - )	Spring (sub. for 1912176)
11	H 24106 H	( - )	Screw, adjusting (sub. for 1922408 and T11662T)
12	AH 18478 H	( - )	Resistance assembly (sub. for 1910183)
13	AR 11103 R	( - )	Support assembly, contact (sub. for 1878517)
14	R 11102 R	( - )	Insulator (2 used) (sub. for 1878507)
15	R 11114 R	(	Insulator (sub. for 1922599)
16	R 11101 R	( - )	Washer, double lock (sub. for 1878505)
17	R 11167 R	( - )	Bushing, insulator (2 used) (sub. for 1878506)
18	R 11103 R	( - )	Screw (2 used) (sub. for 1878516)
19	R 11111 R	( - )	Screw, armature adjusting (sub. for 1912159)
20	21H 1142 A	( - )	Screw, mach., $1/4'' \times 1/2''$ (2 used)
21	12H 302 A	( - )	Washer, lock, 1/4" (2 used)
• •	AM 2702 T	( - )	Current-voltage regulator, complete
*Prov	ided by John Deere 1	Harvester Works of	f E. Moline, Illinois.

### GASKET SETS



### GASKET SETS -- Continued

Key	Part No.	Serial No.	Description
1	M 1861 T	( -	) Gasket, manifold
2	AM 240 T	( -	) Gasket, cylinder head (packed 3 in a pkg.)
3	M 96 T	( -	Gasket, oil filter case (packed 3 in a pkg.)
4	F 2632 R	( -	Gasket, distributor to cylinder block (sub. for M414T)
5	M 230 T	( -	Gasket, rocker arm cover (packed 5 in a pkg.)
6	M 262 T	( <del>-</del>	Gasket, water outlet manifold (2 used) (packed 2 in a pkg.)
7	M 264 T	( <del>-</del>	Gasket, lower water elbow
8	M 282 T	( -	Seal, rocker arm cover stud (2 used) (packed 2 in a pkg.)
9	M 410 T	( m	) Gasket, carburetor to manifold
10	AM 808 T	( <del>-</del>	Gasket set for engine tune-up
11	L 4152 T	<u> </u>	Gasket, crankshaft front oil seal plate
12	M 111 T	( =	Gasket, gear cover
13	M 19 T	( <b>-</b>	Gasket, crankshaft rear oil seal plate
14	M 97 T	( =	Gasket, oil filter to cylinder block
15	M 1861 T	, <u> </u>	Gasket, manifold to cylinder head (packed 3 in a pkg.)
16	M 276 T	<u>(</u>	Gasket, governor case to gear cover (packed 2 in a pkg.)
17	M 85 T	( <del>-</del>	Gasket, oil pan (packed 3 in a pkg.)
18	AM 240 T	( -	Gasket cylinder head (packed 3 in a pkg.)
19	M 230 T	<u>(</u>	Gasket, rocker arm cover (packed 5 in a pkg.)
20	M 262 T	) es	Gasket, water outlet manifold (2 used) (packed 2 in a pkg.)
21	M 410 T	( 660	Gasket, carburetor to manifold
22	M 282 T	( 📟	Seal, rocker arm cover stud (2 used) (packed 2 in a pkg.)
23	T 13213 T	( 65	Gasket, oil drain plug (sub. for M1038T) (packed 2 in a pkg.)
24	M 264 T	( <del>-</del>	Gasket, lower water elbow
25	M 96 T	( 1000	Gasket, oil filter case (packed 3 in a pkg.)
26	F 2632 R	( ==	Gasket, distributor to cylinder block (sub. for M414T)
27	AM 2153 T	( -	Gasket set for engine overhaul
28	M 2226 T	( ==	Gasket, final drive oil pan to final drive housing (2 used)
29	M 214 T	( 655	Gasket, axle shaft bearing quill to final drive housing (2 used)
30	M 2165 T	, sas	Gasket, ring gear hub bearing quill (2 used)
31	T 12840 T	<u>`</u>	Gasket, transmission case rear cover (sub. for M174T) (packed 3 in a
		·	pkg.)
32	M 186 T	(	) Gasket, transmission case top cover (packed 5 in a pkg.)
33	M 159 T	. · ·	) Gasket, output shaft cover
34	AM 2604 T	(	Gasket set for transmission and final drive (sub. for AM2129T)
35	16A <b>-</b> 41	( -	Gasket, throttle body to bowl (packed 5 in a pkg.)
36	16-4	( 52	) Gasket, float valve seat
37	16-456	( ==	) Gasket, main nozzle
38	16-47	( 455	Gasket, main adjustment needle seat (2 used)
39	16-654	( 629	Gasket set for carburetor
40	T 13213 T	( 608	) Gasket, touch-o-matic outlet line coupling connector to front cover (sub. for M1038T) (packed 2 in a pkg.)
41	M 1039 T	( 23	Gasket, touch-o-matic pump to gear cover (packed 2 in a pkg.)
42	T 16572 T	( total	Ring, touch-o-matic pump sealing (sub. for M1030 T) (2 used) (packed
-	•	•	2 in a pkg.)
43	AM 1149 T	( ==	Gasket set for touch-o-matic pump
44	M 3327 T	853	Gasket, touch-o-matic rockshaft to cylinder and valve housing
45	M 2264 T	( ==	Gasket, touch-o-matic cylinder and valve housing to front cover

DECALCOMANIA KIT



Key	Part No.	Serial No.	Description
1	JD 5153 R	( = )	Decal, "John Deere" (2 used) (sub. for M3858T)
1 2	T 11020 T	( - )	Decal, "John Deere" (2 used) (packed 2 in a pkg.)
3	A 5177 R	( - )	Decal, Power Shaft Safety
4	M 2989 T	( - )	Decal, Dual Touch-O-Matic
5	A 5176 R	(	Decal, Speed Safety
6	M 3388 T	( - )	Decal, Touch-O-Matic
7	T 14668 T	( - )	Decal, Instruction, Air Cleaner
8	M 2988 T	( = j	Decal, Breather Cap (2 used)
9	JD 260 R	( = )	Decal, "Leaping Deer"
10	M 3802 T	( - )	Decal, Tire Inflation
11	T 11030 T	( - )	Decal, Series "330" (2 used) (packed 2 in a pkg.)
12	M 3988 T	( - )	Decal, Shift Pattern
13	M 3859 T	( - )	Decal, Series "320" (2 used) (packed 2 in a pkg.)
	AM 3551 T	(	Decalcomania kit for 320 and 330 series tractors

				4			
Part No.	Page Key	Part No.	Page Key	Part No.	Page Key	Part No.	Page Key
			_	1882323	<b>85–1</b> 3 33	A 2899 R	
10-2991	<b>25-</b> 3 <b>29</b>	810601	85-13 27				
13-831	<b>25-</b> 3 8	810601	<b>85-14</b> 15	1882323	85-14 20	A 2899 R	85- 3 12
14-213	<b>25-</b> 3 3	810620	<b>85–1</b> 3 53	1882965	85 <del></del> 9 20	A 3009 R	
15-A 85	25-3 2	810620	85-15 44	1885090	85-11 20	A 3011 R	85-11 17
15 <b>-</b> 483	25-34	810794	85-9 34	1885557	85- 9 27	A 3031 R	85-11 18
		811553	<b>85–1</b> 3 3	1886136	85-9 27	A 3125 R	
16-4				1886923	85 <b>-</b> 13 9	A 3459 R	
16-A41	<b>25-</b> 3 16	811912	<b>85-</b> 9 37				
16A <i>-</i> 41	100-3 35	812015	85-13 15	1889966	85 9 19	A 3460 R	
16 <b>-</b> 47	100 <del>-</del> 3 38	812016	85-13 19	1889967	<b>85</b> 9 42	A 3539 R	
16 <del>-4</del> 56	100-3 37	813521	<b>85~1</b> 3 <b>5</b>	1889999	<b>85~</b> 9 <b>4</b> 3	A 3581 R	<b>55-14</b> 5
16-654	25- 3 18	813554	85~13 22	1900119	85-9 18	A 3581 R	55-14 29
	25- 3 30	813731	<b>85-</b> 9 39	1901737	85 <b>-</b> 9 <b>2</b> 8	A 3581 R	55-15 1
16-654		816784	85 <b>-</b> 9 21	1902692	85- 7 21	A 3581 R	
16 <b>-</b> 654	25-3 32			1902694	85-7 22		
16 <b>-</b> 65 <del>4</del>	25-3 41	816803	85 9 29			A 3581 R	55-17 1
16 <b>-</b> 654	100-3 39	816911	<b>85-1</b> 3 34	1902924	85-7 19	A 3581 R	55 <b>–</b> 17 2
24-A3	25-3 23	816911	85 <del>-</del> 14 26	1904370	<b>85–11</b> 28	A 3581 R	<b>55-17</b> 35
24-262	25-3 7	817313	<b>85–1</b> 3 17	1904377	85 <b>–</b> 11 9	A 3581 R	55-17 40
24-340	25- 3 13	817314	85-13 16	1904377	<b>85-</b> 15 8	A 3581 R	55-23 42
	25- 3 27	817363	<b>85-</b> 9 33	1904669	85-13 40	A 3581 R	60-3 3
26-666		i .		1905590	<b>85</b> 9 16	A 3581 R	60-3 14
27 <b>-</b> 540	25- 3 39	819104					
28 <del>-4</del> 9	25- 3 25	819362	85-13 23	1905673	85-11 1	A 3581 R	60- 3 54
28 <del>-4</del> 9	25-3 27	820445	85 <b>-</b> 9 16	1906950	85~11 11	A 3581 R	60- 5 5
29-81	25- 5 26	821524	<b>85–1</b> 3 38	1909004	<b>85 9 30</b>	A 3606 R	55-23 34
29-538	25- 3 28	821524	85-14 16	1909008	85 <b>-</b> 9 5	A 3609 R	55-20 5
30-631	25- 3 21	829421	85- 9 52	1909206	85-9 12	A 3610 R	55-20 4
		833602	85 <del>-1</del> 3 42	1909269	85 9 47	A 3611 R	55-20 3
30-739			85 <del>-1</del> 1 26	1909273	85 <sub>-</sub> 9 51	A 3612 R	55 <del>-</del> 20 6
32-16	25-3 20	1843646			85 <sub></sub> 9 32		
43-33	25-3 12	1847289	85-9 45	1909667		A 3613 R	55-20 22
43-613	25-3 33	1 <b>847</b> 643	85 <b>→</b> 9 25	1910183	85-15 12	A 3614 R	55-20 20
43-658	<b>25-</b> 3 33	1847646	85 <b>⊸</b> 9 35	1911119	85-9 20	A 3910 R	55-13 18
44-27	25-3 36	1848530	85-13 45	1911263	<b>85-1</b> 1 30	A 4159 R	85 9 13
44-38	25- 3 10	1848530	85-15 36	1911978	85-11 38	A 4655 R	85-7 21
	25- 3 34	1849782	85-15 40	1912008	85-11 31	A 4679 R	80 3 18
44-51		1		1912159	85-15 19	A 4723 R	55-23 11
46-A11	25- 3 17	1850810					
47-288	25-3 31	1850810	85~15 38	1912176		A 4736 R	55-23 1
<b>47</b> ∽380	<b>25-</b> 3 31	1850811	<b>85</b> ∞13 48	1914309	85-9 17	A 4737 R	55-23 23
49-145	25-3 15	1850811	85-15 37	1916747	<b>85</b> 11 23	A 4738 R	55-23 22
49-218	25 <del>-</del> 3 15	1855629	85-13 50	1916748	85-11 24	A 4739 R	55-23 2
49-285	25-3 14	1855629	85-15 41	1917296	85-11 12	A 4740 R	55-23 5
	25∞ 3 1- <del>2</del> 25∞ 3 9	1857412	85-11 6	1922408	85-15 11	A 4741 R	55-23 4
55-261				1922599	85-15 15	A 4742 R	55-23 3
55-285	25- 3 35	1858603					
55-358	<b>25</b> - 3 44	1858751	85-11 21	1922996	85-15 2	A 4743 R	55-23 9
67-523	25-3 11	1858753	<b>85-11</b> 19	1923194	85-13 28	A 4744 R	55-23 10
67-523	25- 5 13	1860639	<b>85-1</b> 3 <b>4</b> 6	1923195	<b>85</b> ⊶13 26	A 4745 R	<b>55-2</b> 3 <b>2</b> 7
82-16	25-3 26	1860639	85-15 42	1924229	85-13 52	A 4746 R	55-23 28
82-16	25- 3 27	1861076	<b>85-1</b> 3 39	1924229	85~15 43	A 4747 R	55-23 26
87-3	25- 3 37	1861502	85-11 25	1924764	<b>85-1</b> 5 9	A 4748 R	55-23 25
		1865182		1925097	85-11 36	A 4749 R	
95-78	25- 3 38		85-13 14				
227-1060	<b>25</b> 3 <b>1</b>	1868137	85-15 6	1925098		A 5176 R	
227-1257	25-3 1	1868804	<b>85</b> ⇒13 51	1925748	85-11 5	A 5177 R	
233-543	25-3 19	1868804	85-15 43	1927980	<b>85-1</b> 5 3	A 5275 R	
286-765	25-3	1869704	85-9 24	1927981	85-15 4	A 5276 R	
286-969	25- 3	1872505	<b>85-1</b> 3 <b>4</b> 3	1927982	85-15 1	A 5277 R	85-6 10
200 202	0 00	1872505	85-15 34	1929313	85-7 17	A 5278 R	
024754	85 9 39	1877510	85-9 26	5941577	85-29	A 5279 R	
		1878183	85-11 8	5945110	85-2 8		
114998	85-13 12			5945114	85= 2 6		
125947	85-9 44	1878184	85-11 7	3243114	ധ∞ മ 0	A 5301 R	55-23 47
132688	85-11 10	1878405	85-9 36		0 M 0 1 -	A 5302 R	
200182	85-11 15	1878505	85-15 16		35- 2 12	A 5302 R	55-23 45
454431	85-15 9	1878506	85-15 17	405 R	3 <b>5</b> ≖ 6 13	A 5304 R	
802691	85-13 11	1878507	85-15 14			A 5304 R	55 <b>-2</b> 3 33B
804080	85-11 4	1878516	85-15 18				
		1878517	85=15 13	A		ĺ	
805057	85-13 47			**		Α.	٨
806915	85-11 40	1878780		A 147 D	55 22 40	Α.	L.
809053	85-13 6	1880254	15-7 27		55-23 48		10 1 -
809061	85-11 34	1880254	15 <del>-</del> 8 38		<b>85 7 2</b> 3	AA 2296 R	
809062	85-13 18	1880254	<b>85–1</b> 3 32		85-13 25	AA 3239 R	
809593	85-11 27	1880254	85-14 18	A 2729 R	85-2 10	AA 3241 R	<b>85-</b> 3 <b>2</b>
809593	85-13 30	1880641	85-11 35	A 2729 R	<b>85-</b> 3 1	AA 3495 R	85-24
809945	85=13 30 85=11 14	1880902	85~ 9 31	A 2731 R		AA 3495 R	85- 3 15
-		1881625	85 <b>-</b> 13 13		85-13 47	AA 3754 R	55-20 18
810074	85 <del>-</del> 9 53				85 <b>-</b> 15 39	AA 4542 R	
810078	85 <b>-</b> 9 53	1881869	85-13 29	A 2/03 K	00-10 09		
810226	<b>85–1</b> 3 <b>4</b>	1882247	85 <del></del> 9 38			AA 4542 R	55-23 13
						1	
						1	
		L					

Part No. Page Key	Part No. Page Key	
Tare 140.	Part No. Page Key	Part No. Page Key
AL 2976 T 85- 4 12 AL 2976 T 85- 5 1 AL 2976 T 85- 6 6 AL 4022 T 35- 6 1 AL 20103 T 20- 1 10 AL 20104 T 20- 1 23  AM  AM  AM  AM  220 T 10- 5 15 AM 225 T 10- 5 5 AM 227 T 30- 2 22 AM 228 T 10- 9 . AM 229 T 10- 9 9 AM 230 T 10- 9 14 AM 232 T 10- 3 8 AM 234 T 10- 3 4 AM 234 T 10- 3 29 AM 236 T 10- 9 22	AM 605 T 35- 7 11  AM 625 T 15- 2 1  AM 625 T 15- 3 14  AM 626 T 15- 2 7  AM 633 T 40- 1 3  AM 634 T 40- 1 7  AM 635 T 20- 1 4  AM 635 T 25- 5 21  AM 636 T 20- 1 4  AM 636 T 20- 1 4  AM 636 T 20- 1 4  AM 636 T 20- 1 2  AM 636 T 80- 3 5  AM 636 T 80- 3 5  AM 636 T 20- 1 8  AM 636 T 30- 2 11  AM 644 T 30- 2 9  AM 645 T 30- 2 11  AM 646 T 30- 2 15  AM 648 T 30- 2 22  AM 650 T 35- 5 6	AM 728 T 10- 5 16 AM 729 T 10- 9 2 AM 730 T 10- 9 8 AM 731 T 10- 9 9 AM 732 T 10- 9 10 AM 733 T 10- 9 11 AM 734 T 10- 9 14 AM 735 T 10- 9 21 AM 736 T 10- 9 22 AM 736 T 10- 9 32 AM 737 T 10- 9 32 AM 738 T 10- 9 22 AM 739 T 10- 9 2. AM 743 T 15- 6 8 AM 745 T 15- 6 1 AM 753 T 10- 3 3 AM 754 T 10- 3 5 AM 756 T 10- 3 20 AM 762 T 55-11 13 AM 762 T 55-11 13 AM 762 T 55-19 17 AM 763 T 55-11 3
AM 240 T 10-7 32	AM 654 T 35-5 10	AM 763 T 55-13 48 AM 763 T 55-19 17
AM 240 T 100- 3 18	AM 656 T 35-5 15 AM 657 T 35-5 22	AM 764 T 55-11 3 AM 764 T 55-13 48
AM 253 T 35-7 12 AM 253 T 35-12 1 AM 266 T 40-3 33 AM 268 T 40-3 17 AM 271 T 10-7 15 AM 272 T 10-7 16 AM 273 T 10-7 14	AM 658 T 35- 5 24 AM 659 T 35- 5 26A AM 660 T 35- 5 27 AM 661 T 35- 5 38 AM 662 T 35- 5 40 AM 663 T 35- 3 2	AM 764 T 55-19 17 AM 771 T 25-3 42 AM 773 T 40-3 8 AM 775 T 40-3 15 AM 779 T 40-3 33 AM 780 T 40-3 33 AM 791 T 85-9 15 AM 792 T 85-9
AM 275 T 10-7 5	AM 669 T 10-7 1	AM 792 T 85- 9 AM 808 T 25- 3 40 AM 808 T 100- 3 10
AM 292 T 10- 3 28  AM 292 T 55-11 22  AM 292 T 55-17 26  AM 295 T 15- 6 20  AM 297 T 15- 6 1  AM 298 T 20- 1 20  AM 315 T 15- 2 5  AM 320 T 30- 2 8  AM 321 T 30- 3 6  AM 322 T 30- 3 7  AM 339 T 80- 9 1	AM 671 T 10- 7 16 AM 672 T 10- 7 14 AM 674 T 10- 7 30 AM 675 T 10- 7 33 AM 676 T 10- 7 34 AM 677 T 10- 3 17 AM 677 T 10- 7 39 AM 680 T 10- 7 40 AM 681 T 10- 7 38 AM 682 T 10- 3 37	AM 813 T 10= 5 4  AM 902 T 10= 3 13  AM 902 T 10= 5 23  AM 906 T 45= 3 12  AM 931 T 10= 3 13  AM 931 T 10= 5 23  AM 931 T 10= 5 23  AM 931 T 6= 3 14  AM 953 T 65= 6 9  AM 964 T 45= 3 49  AM 977 T 65= 6 9  AM 978 T 65= 6 3
AM 349 T 80- 6 1 AM 355 T 85- 2 23	AM 683 T 10∞ 7 15	AM 1000 T 10-7 6 AM 1000 T 85-9 6
AM 355 T 85- 9 7 AM 364 T 15- 2 1 AM 364 T 15- 3 14 AM 366 T 25- 3 42 AM 371 T 15- 5 1 AM 372 T 85- 9 .	AM 698 T 35-6 11 AM 699 T 35-6 15 AM 700 T 35-6 19 AM 701 T 35-6 20 AM 714 T 10-5 5	AM 1074 T 55- 9 47 AM 1078 T 55-13 24 AM 1087 T 55- 3 14 AM 1087 T 55- 5 20 AM 1088 T 10- 3 42 AM 1100 T 55- 5 13 AM 1149 T 55- 5 26
AM 374 T 85⇒ 9 2	AM 716 T 10- 5 19 AM 717 T 10- 5 19	AM 1149 T 100- 3 43 AM 1214 T 15- 3 17
AM 393 T 85= 2 22 AM 465 T 15= 5 4 AM 467 T 15= 5 1 AM 468 T 15= 5 4 AM 492 T 15= 7 8 AM 496 T 65= 3 14 AM 496 T 65= 3 36 AM 498 T 65= 3 14 AM 498 T 65= 3 14 AM 505 T 80= 6 2 AM 505 T 80= 7 3 AM 514 T 85= 9 3 AM 531 T 85= 2 12 AM 574 T 40= 1 AM 586 T 55=19 13	AM 718 T 10- 3 19 AM 718 T 10- 5 20 AM 719 T 10- 3 19 AM 719 T 10- 5 20 AM 720 T 10- 5 20 AM 720 T 10- 5 20 AM 721 T 10- 5 10 AM 722 T 10- 5 21 AM 724 T 10- 5 18 AM 725 T 10- 3 30 AM 725 T 10- 5 18 AM 726 T 10- 5 18 AM 726 T 10- 5 18 AM 727 T 10- 5 18 AM 727 T 10- 5 18	AM 1333 T 55-19 25 AM 1334 T 55-20 8 AM 1335 T 55-20 10 AM 1390 T 30- 1 4 AM 1391 T 30- 1 6 AM 1448 T 55- 3 20 AM 1474 T 65- 5 7 AM 1474 T 65- 5 10 AM 1513 T 30- 2 1 AM 1514 T 45- 3 8 AM 1524 T 55-19 25 AM 1528 T 40- 3 30 AM 1535 T 85- 9 3 AM 1536 T 85- 9 3 AM 1576 T 55- 9 43
	AL 2976 T 85- 5 1 AL 2976 T 85- 6 6 AL 4022 T 35- 6 1 AL 20103 T 20- 1 10 AL 20104 T 20- 1 23  AM  AM  AM  AM  AM  AM  AM  AM  AM  A	AL 2976 T 85-5 1 AL 2976 T 85-6 1 AL 2976 T 85-6 1 AL 2976 T 85-6 1 AL 20103 T 20-1 10 AL 20103 T 20-1 10 AL 20104 T 20-1 23  AM  AM  AM  AM  AM  AM  AM  AM  AM  A

		Tracto	J15 J20	and 550 Ser	163		103-3
Part No.	Page Key	Part No.	Page Key	Part No.	Page Key	Part No.	Page Key
AM 1576 T	<b>55–1</b> 1 13	AM 1925 T	55 7 7	AM 2552 T	35-12 16	AM 3166 T	10-5 19
AM 1586 T	55-9 44	AM 1925 T	55- 9 60	AM 2553 T	35-12 3	AM 3167 T	<b>10-</b> 5 <b>19</b>
AM 1586 T	55-11 12	AM 1926 T	55-17 35	AM 2554 T	35-12 5	AM 3168 T	10-3 30
AM 1592 T	30-2 16	AM 1927 T	55-14 5	AM 2555 T	<b>45-</b> 3 34	AM 3168 T	10-5 18
AM 1594 T	3 <b>0-</b> 2 16	AM 1927 T	55-15 1	AM 2555 T	<b>55-</b> 9 35	AM 3169 T	10-3 30
AM 1613 T	25- 3 43	AM 1927 T	55-17 1	AM 2570 T	65- 3 30	AM 3169 T	10- 5 18
AM 1619 T	25- 6 7	AM 1927 T	60- 3 14	AM 2571 T	65-3 34	AM 3170 T	10- 3 19
AM 1621 T	25- 6 14	AM 1928 T	55-14 1	AM 2575 T	30- 2 20	AM 3170 T AM 3171 T	10 <b>-</b> 5 20 10 <b>-</b> 3 19
AM 1625 T AM 1627 T	10-5 2 15-2 7	AM 1947 T AM 1954 T	35 <b>-</b> 11 80 <b>-</b> 9 20	AM 2576 T AM 2589 T	30 <b>-</b> 2 22 45- 4 6	AM 3171 T	10- 5 20
AM 1628 T	25- 6 7	AM 1954 T	80 <b>~</b> 9 20 80 <b>~</b> 9 3	AM 2600 T	45= 4 2	AM 3183 T	30- 2 20
AM 1629 T	25- 6 14	AM 1959 T	35-12 22	AM 2604 T		AM 3184 T	30- 2 21
AM 1637 T	10-52	AM 1967 T	75-3 11	AM 2606 T	25~ 5 28	AM 3208 T	<b>85</b> 3 35
AM 1638 T	10-5 2	AM 1971 T	80-4 1	AM 2607 T	<b>25- 5 33</b>	AM 3230 T	80-3 2
AM 1639 T	<b>25⇒</b> 3 <b>4</b> 3	AM 1977 T	3 <b>5-11</b> 3	AM 2608 T	25~ 5 34	AM 3235 T	80-32
AM 1640 T	85-93	AM 1977 T	40-3 12	AM 2627 T	60-3 24	AM 3246 T	15- 2 19
AM 1641 T	10-3 23	AM 1978 T	35-11 8	AM 2632 T	60 <b>-</b> 3 30	AM 3272 T	80-44
AM 1642 T	25- 6 14	AM 1979 T	35-11 14	AM 2639 T	65-39	AM 3276 T	80-57
AM 1642 T	25 6 19 40 3 21	AM 1980 T	85-4 1	AM 2643 T	65- 5 6	AM 3413 T AM 3420 T	55- 3 24 60- 3 2
AM 1643 T AM 1717 T	35 <sub>-11</sub> 29	AM 1980 T	85 <b>→</b> 5 6	AM 2675 T AM 2676 T	30 2 2 65 5 5	AM 3420 T	60~ 3 2 55∞ 9 32
AM 1720 T	35- 5 33	AM 1981 T AM 1987 T	<b>85</b>	AM 2683 T	45 <sub></sub> 3 9	AM 3427 T	55= 9 32 55= 9 33
AM 1752 T	60- 3 59	AM 1996 T	75 <sub>-</sub> 3 32	AM 2684 T	45≈ 3 7	AM 3428 T	55 <sub></sub> 9 16
AM 1771 T	20- 1 12		65- 3 23	AM 2702 T	85-15	AM 3429 T	55 <b>-</b> 9 <b>1</b> 3
AM 1782 T	10-5 5		55-6 4	AM 2707 T	45∞ 4 4	AM 3432 T	<b>55-14</b> 9
AM 1783 T	10- 5 19	AM 2033 T	55∞ 6 24	AM 2724 T	<b>45-</b> 3 10	AM 3432 T	55 <sub>∞</sub> 15 7
AM 1784 T	10∞ 5 19	AM 2035 T	55-11 31	AM 2748 T	35-12	AM 3432 T	55-15 8
AM 1788 T	10 <u>→</u> 3 23		60- 4 20	AM 2749 T	35-12 17	AM 3432 T	55-17 20
AM 1792 T	15= 6 13 80= 6 21		60- 4 10	AM 2750 T	35-12 18	AM 3433 T	55-17 9 80- 3 19
AM 1793 T AM 1799 T	80 6 21 15 7 33		85 4 13	AM 2757 T AM 2773 T	85 7 17 40 3 17	AM 3434 T AM 3437 T	25 <sub>∞</sub> 5 25
AM 1799 T	15= 8 34		85- 5 2 85- 4 8	AM 2780 T	20- 1 26	AM 3438 T	25 6 16
AM 1800 T	80- 6 14	AM 2053 T	35 7 8	AM 2795 T	65-3 21	AM 3451 T	15-6 21
AM 1802 T	85-13 2		20-2 1	AM 2810 T	85∞ 6 <b>4</b>	AM 3462 T	80-9 1
AM 1803 T	85-11		20- 2 2	AM 2811 T	85-6 28	AM 3463 T	80~ 9 2
AM 1808 T	55- 5	AM 2115 T	10~ 7 30	AM 2812 T	85- 6 24	AM 3478 T	70-1 5
AM 1809 T	80~ 6 8	AM 2129 T 1		AM 2813 T	85∞ 6 1	AM 3516 T	60-3 27
AM 1810 T	20- 3 25	AM 2137 T	10-3 23	AM 2813 T	85-6 15	AM 3527 T	15-52
AM 1812 T AM 1814 T	25- 5 25 25- 5 38		25- 6 15	AM 2814 T	55-20 12	AM 3527 T	85-2 1
AM 1815 T	25= 5 37	1	25-6 11	AM 2815 T AM 2833 T	85 6 17 15 3	AM 3551 T AM 3577 T	15= 6 23
AM 1817 T	25- 5 19	AM 2144 T AM 2153 T 1	25= 6 13 .00= 3 27	AM 2835 T	15-3 15-3 6	AM 3631 T	10- 7 38
AM 1839 T	80-92		85- 7 12	AM 2852 T	20- 1 17	AM 3669 T	45 <sub>∞</sub> 3 23
AM 1864 T	85-7 11	1	65= 5 23	AM 2922 T	15-44	AM 3672 T	15- 5 19
AM 1865 T	85-2 14		65- 5 31	AM 2945 T	55 3 14	AM 3728 T	55⇒ 9 68
AM 1866 T	85- 7 14		65- 5 28	AM 2945 T	55- 5 20	AM 3729 T	55- 9 22
AM 1879 T	85- 2 19		55-74	AM 2947 T	55- 5	AM 3772 T	15- 5 17
AM 1891 T AM 1894 T	60= 3 24 60= 3 30		55- 7 23	AM 2971 T	80-32	AM 3773 T	15- 5 16
AM 1896 T	60= 3 30 60= 3 18		60-3 24	AM 2985 T AM 2985 T	55 3 1 55 3 28	AM 3774 T AM 3795 T	15≈ 5 18 35≈ 3 15
AM 1900 T	60-3 40		60 3 30 80 5 4	AM 2985 T	35 <sub>∞</sub> 3 ∠6 85 <sub>∞</sub> 4 7	AM 3844 T	20~ 3 24
AM 1901 T	60- 3 27	1	80= 9 3	AM 2985 T	85- 5 19	AM 3844 T	45- 3 31
AM 1905 T	60-32		15- 2 14	AM 2990 T	55- 3 24	AM 3846 T	<b>45</b> → 3 31
AM 1906 T	60⊶ 3 7		15- 2 19	AM 2998 <b>T</b>	55 3 3	AM 3892 T	25~ 5 7
AM 1908 T	60-39		15-2 18	AM 2999 T	55~ 3 23	AM 3914 T	45-54
AM 1909 T	55-17 39		40∽ 3 23	AM 3003 T	55-14 10	AM 3914 T	45-6 13
AM 1909 T	60- 3 12		<b>40</b> ∞ 3 35	AM 3004 T	55-13 65	AM 3915 T	45- 5 11
AM 1909 T AM 1909 T	60= 3 55 60= 3 57		80~ 9 6	AM 3012 T	10- 5 10	AM 3934 T	45-5 9
AM 1909 T	60- 3 58		60~ 3 5	AM 3014 T	10-9	AM 3935 T AM 3935 T	45-5 6
AM 1909 T	60= 5 22A		25 5 7 50 1 6	AM 3048 T AM 3055 T	80- 3 15 85- 9 1	AM 3936 T	45- 6 11 45- 5 14
AM 1909 T	60- 5 24		50 1 6 50 1 8	AM 3089 T	80 <del></del> 3 2	AM 3947 T	80- 3 15
AM 1910 T	55-17 39		25- 5 8	AM 3092 T	85-7 6	AM 3951 T	65- 3 23
AM 1910 T	60∞ 3 55		60 <sub>∞</sub> 5 7	AM 3094 T	65- 6 12	AM 3952 T	65-3 30
AM 1910 T	60- 3 58		60- 5 10	AM 3098 T	<b>75-</b> 3 12	AM 3991 T	3 <b>5-</b> 3 <b>1</b> 3
AM 1910 T	60- 5 24		60- 3 27	AM 3100 T	<b>25-</b> 5 35	AM 3991 T	35- 5 33
AM 1920 T	55 <b>11</b> 17		55-4 2	AM 3116 T	55-4 1	AM 3992 T	25-5 6
AM 1920 T AM 1922 T	55 <b>-</b> 13 21 55 <b>-</b> 17 31		55-4 8	AM 3117 T	55- 4 13	AM 3993 T	25~ 5 8
AM 1922 T	55 <b>-</b> 1/ 51 55 <b>-</b> 6 11		55-11 21	AM 3118 T	55 <b>-</b> 4 12	AM 3994 T	25- 5 14
AM 1924 T	55- 7 11		85 <b>-</b> 7 6	AM 3120 T AM 3121 T	85 3 36 30 1 1	AM 3995 T AM 4001 T	25 5 2 5511 55
AM 1924 T	55- 9 64	•	45- 3 31 70- 1 3	AM 3144 T	85-6 5	AM 4001 T	55-13 36
AM 1925 T	55 <b>-</b> 6 7	AM 2547 T		AM 3160 T		AM 4001 T	
		1.11.2 20-27 1					

105-4	Tractors 320	and 330 Series	
Part No. Page Key	Part No. Page Key	Part No. Page Key	Part No. Page Key
AP 17671 H 10- 9 33 AP 19547 H 55-23 36	AT 10693 T 20- 1 17 AT 10696 T 80- 3 22 AT 10710 T 25- 5 8 AT 10738 T 25- 5 43 AT 10757 T 15- 8 12	AT 16611 T 35- 5 33 AT 16776 T 50- 1 8 AT 16837 T 15- 5 19 AT 16840 T 15- 5 16 AT 16841 T 15- 5 18	J J 16931 N 60- 5 9
AR	AT 10760 T 45- 6 9 AT 10761 T 25- 5 44 AT 10761 T 80- 3 25	AT 16881 T 85-13 2 AT 16881 T 85-15 AT 17208 T 85-9 3	JD JD 19 R 45- 3 25
AR 10075 R 25- 3 37 AR 11062 R 85-13 15 AR 11063 R 85-13 19 AR 11064 R 85-13 22 AR 11065 R 85-13 23	AT 10762 T 25- 5 45 AT 10762 T 80- 3 24 AT 10763 T 45- 6 18 AT 10765 T 55- 3 3 AT 10766 T 55- 3 23	AT 17438 T 25-3 19 AT 17926 T 25-3 27 B	JD 19 R 65- 6 1 JD 260 R 100- 4 9 JD 3000 T 65- 6 2 JD 5153 R 80- 3 29 JD 5153 R 100- 4 1
AR 11066 R 85-13 9 AR 11103 R 85-15 13 AR 21111 R 80- 3 23 AR 21565 R 80- 3 23 AR 21840 R 15- 5 13	AT 10768 T 45-6 3 AT 10769 T 85-2 14 AT 10786 T 80-7 17 AT 10791 T 45-6 6 AT 10797 T 10-7 5	B 367 R 10-7 20 B 3267 R 85-2 18 B 3690 R 45-5 2 B 3690 R 45-6 15	JD 7180 R 85-11 32 JD 7198 T 35-12 6 JD 7207 R 35- 5 20 JD 7207 R 40- 3 9 JD 7259 R 40- 3 6
AR 21840 R 15- 5 15 AR 21840 R 20- 1 10 AR 21840 R 20- 1 23 AR 28227 R 85- 3 11	AT 10799 T 85- 4 8 AT 10831 T 15- 5 2 AT 10832 T 20- 1 12 AT 10863 T 30- 1 1	B 11182 B 60~ 3 13	JD 7262 R 35- 5 19 JD 7262 R 40- 3 31 JD 7369 T 40- 3 19 JD 7372 T 40- 3 32
AR 28227 R 85- 5 6	AT 10873 T 80- 7 12 AT 10874 T 85- 2 23 AT 10898 T 15- 5 AT 10899 T 15- 5 1	D 1748 R 85- 6 27	JD 7406 T 40- 3 18 JD 7409 H 40- 3 10 JD 7432 R 35- 5 1 JD 7438 R 35-11 10
AT	AT 10904 T 10- 3 5 AT 10917 T 15- 2 5	DA -	JD 7438 R 65- 6 8 JD 7442 T 35- 5 35
AT 203 T 15- 4 23 AT 237 T 20- 3 24 AT 514 T 85-14 12 AT 516 T 85-14 13	AT 11039 T 15- 4 4 AT 11064 T 80- 7 12 AT 11065 T 80- 7 8 AT 11066 T 80- 7 19	DA 5883 A 60- 3 59 E	JD 7443 T 35- 5 29 JD 7449 D 35-11 24 JD 7449 D 65- 6 10 JD 7759 35- 8 4
AT 517 T 85-14 2 AT 10200 T 10- 7 30 AT 10202 T 10- 7 30	AT 11120 T 85- 2 9 AT 11121 T 85- 2 8 AT 11122 T 85- 2 6	E 2302 RT 85-11 3	JD 7759 65- 3 10 JD 7759 65- 5 19 JD 7797 35- 7 4
AT 10222 T 25-5 8 AT 10301 T 10-3 44 AT 10309 T 80-7 5	AT 11339 T 85-15 9 AT 11353 T 30- 2 29	F	JD 7797 35-9 11 JD 7797 55-6 3
AT 10309 T 80- 7 5 AT 10379 T 55- 3 20 AT 10415 T 10- 9 34 AT 10432 T 80- 9 23 AT 10437 T 10- 9 37 AT 10444 T 35- 3 15 AT 10470 T 55-11 57 AT 10470 T 55-11 57 AT 10470 T 55-13 36 AT 10470 T 55-13 38 AT 10470 T 55-13 74 AT 10471 T 55-13 74 AT 10471 T 55-13 74 AT 10471 T 55-13 74 AT 10523 T 15- 2 18 AT 10565 T 55-13 36 AT 10565 T 55-13 36 AT 10569 T 85- 4 1 AT 10569 T 85- 5 6 AT 10570 T 85- 3 6 AT 10571 T 85- 2 1 AT 10616 T 10- 9 38 AT 10616 T 10- 9 38 AT 10621 T 85- 7 1	AT 11353 T 30-2 29 AT 11379 T 45-5 26 AT 11507 T 80-3 22 AT 11948 T 55-17 19 AT 11951 T 55-15 8 AT 11952 T 55-6 1 AT 11968 T 10-3 44 AT 11968 T 10-3 44 AT 11968 T 10-3 45 AT 11986 T 55-14 5 AT 11986 T 55-15 1 AT 11986 T 55-15 1 AT 11986 T 55-17 1 AT 11986 T 55-17 1 AT 11986 T 55-17 1 AT 11986 T 55-15 1 AT 11986 T 55-17 1 AT 11986 T 55-15 1 AT 11986 T 55-17 1 AT 11986 T 55-17 35 AT 12542 T 35-11 3 AT 12542 T 35-11 3 AT 12542 T 55-14 9 AT 13262 T 55-14 9 AT 13262 T 55-15 6 AT 13262 T 55-15 7 AT 13262 T 55-17 33 AT 13262 T 55-17 34 AT 14300 T 15-2 20 AT 14388 T 85-11 11 AT 14465 T 85-9 54 AT 14466 T 85-9 54 AT 14466 T 85-9 20 AT 14468 T 85-9 24	F 834 R 55-11 47 F 919 R 55-11 48 F 1425 R 55-23 8 F 1426 R 55-23 16 F 1427 R 55-23 17 F 1428 R 55-23 17 F 1430 R 55-23 19 F 1431 R 55-23 18 F 1432 R 55-23 35 F 1435 R 55-23 38A F 1440 R 55-23 29 F 1441 R 55-23 7 F 2439 R 55-23 20 F 2632 R 85-9 50 F 2632 R 100-3 4 F 2632 R 100-3 4 F 2632 R 100-3 26 F 2682 R 60-3 13 F 3322 R 55-11 1 F 3322 R 55-11 43 F 3322 R 55-13 54 F 3322 R 55-13 54 F 3322 R 55-19 19 F 3630 R 45-5 1 F 3630 R 45-6 16	JD 7797 555-7 14 JD 7797 555-9 66 JD 7797 60-3 20 JD 7938 T 35-5 7 JD 7939 T 35-5 23 JD 8110 R 35-5 2 JD 8121 T 40-3 7 JD 8123 T 35-5 2 JD 8124 T 35-5 28 JD 8134 D 35-11 25 JD 8135 R 35-11 11 JD 8136 R 35-11 19 JD 8194 T 35-3 12 JD 8194 T 35-3 11 JD 8205 T 35-3 11 JD 8220 T 35-11 6 JD 8221 T 35-11 6 JD 8221 T 35-11 6 JD 8220 T 35-11 6 JD 8230 T 35-5 19 JD 8407 H 65-3 31 JD 8407 H 65-5 20 JD 8511 T 30-2 18 JD 8804 T 55-5 10 JD 8804 T 55-5 10 JD 8804 T 55-5 10 JD 8819 T 35-12 2 JD 8820 T 65-3 29
AT 10622 T 85- 7 5 AT 10646 T 15- 2 22 AT 10664 T 35-12 22 AT 10690 T 80- 3 26 AT 10691 T 25- 5 25	AT 14469 T 85-9 20 AT 15561 T 35-8 13 AT 15561 T 35-9 26 AT 15577 T 50-1 6 AT 15588 T 70-1 3 AT 15596 T 70-1 3 AT 16611 T 35-3 13	H 118 RT 10- 7 21 H 834 R 55-11 1 H 834 R 55-11 43 H 834 R 55-13 46 H 834 R 55-13 54 H 834 R 55-19 19 H 23193 H 85-13 11 H 24106 H 85-15 11	L L 273 T 35- 5 44 L 307 T 55- 9 50
	,		

			•	Irac				330 Se			·			
Par	t No.	Page Key	Part No		Page	Key	Part	No.	Page	Key	Part 1	No.	Page	Key
L	307 T	55-11 30	L 4:	183 T	15- 6	19	М	96 T	10- 9	26	М	205 T	40- 3	5
Ĺ	307 T	55-11 33		187 T	10- 5	12	М		100- 3	3	M	205 T	55- 9	37
Ĺ	307 T	55-13 22		188 T	15- 6	7	М		100- 3	25	M	205 T	<b>75-</b> 3	21
Ĺ	308 T	30-3 2		197 T	15- 6	22	M	97 T	10- 9	27	M	210 T	40- 3	22
Ĺ	357 T	30-3 1	•	197 T	15 <sub>∞</sub> 7	13	M		100- 3	14	M	211 T	40- 3	33
Ĺ	357 T	35-9 6		197 T	15- 8	19	M	98 T	10- 3	31	M	212 T	40- 3	24
Ĺ	357 T	75 <b>-</b> 3 14		232 T	10- 9	5	M	100 T	10- 7	33	M	214 T	40- 3	16
Ĺ	364 T	30-3 4		233 <b>T</b>	10- 9	7	M	101 T	10- 7	34	M		100- 3	29
Ĺ	372 T	30- 2 24	l .	256 T	10- 3	7	M	102 T	10- 7	22	M	217 T	30- 2	9
Ĺ	409 T	65- 3 19		263 T	10- 3	6	M	105 T	10- 7	23	M	219 T	30- 3	10
Ĺ	409 T	65 <b>-</b> 5 33		265 T	15- 6	14	M	108 T	10- 3	38	M	225 T	30- 2	12
Ĺ	410 T	65- 3 20		266 T	10~ 3	9	M	108 T	10- 7	36	M	226 T	30- 2	10
Ĺ	410 T	65- 5 32		266 T	15- 6	5	M	111 T	10- 3	11	M	230 T	10- 7	7
Ĺ	467 T	35- 2 12		381 T	40- 3	27	M		100- 3	12	M		100- 3	5
Ĺ	467 T	35- 6 13		382 T	40- 3	27	M	112 T	10- 7	40	M		100-3	19
ī	468 T	35- 2 11		383 T	40-3	27	M	115 T	35∞ 2	4	M	234 T	35- 5	31
ĩ	468 T	35- 6 12		576 T	20- 1	24	M	116 T	35- 5	37	M	245 T	85-11	44
ĩ	495 T	35- 3 18		68 T	55-21	5	M	117 T	35- 5	37	M	254 T	35~ 3	17
Ĺ	587 T	25 <b>-</b> 3 4 <b>3</b>		68 T	<b>75-</b> 3	9	M	118 T	35∞ 5	37	M	262 T	20- 1	9
Ĺ	587 T	25- 5 17					M	119 T	35- 2	5	M		100- 3	6
L	587 T	25-6 9					M	121 T	35-2	3	M		100- 3	20
L	588 T	25- 5 18		M			M	123 T	35- 2	6	M	263 T	20- 1	11
L	588 T	25- 6 10					M	124 T	35- 2	9	M	264 T	20-1	27
Ĺ	689 T	30~ 1 5	M	11 T	10- 7	38	M	130 T	35- 5	26A	M	264 T	100~ 3	7
L	752 T	10-96	M	12 T	10- 7	47	M	131 T	35∞ 5	22	M	264 T		24
L	754 T	10-94	M	13 T	10- 7	29	M	132 T	35∞ 5	24	M	265 T	20- 1	25
L	754 T	35-2 10	M	14 T	35∞ 2	16	M	133 T	35∞ 5	25	M	273 T	15~ 6	1
L	756 T	10-3 32	M	14 T	55-14	11	M	134 T	3 <b>5</b> ∞ 5	27	M	275 T	15- 6	8
L	756 T	35-12 13	M	14 T	55-15	9	M	135 T	35⊶ 5	21	M	276 T	15- 6	3
L	756 T	<b>85</b> 9 44	M	16 T	10~ 5	21	M	136 T	35∞ 5	30	M	276 T	100-3	16
Ĺ	768 T	10-5 22	M	17 T	10- 5	13	M	137 T	35- 5	30	M	277 T	15- 7	25
L	852 T	15-3 10	M	18 T	10~ 5	16	M	138 T	3 <b>5-</b> 5	30	M	277 T	15- 8	31
Ĺ	852 T	15~ 4 11	M	19 T	10- 5	17	M	139 T	35- 5	3	M	278 T	15- 7	15
L	853 T	15-24	M	19 T	<b>100</b> ~ 3	13	M	140 T	35-5	5	M	278 T	15-8	21
Ĺ	853 T	15- 3 8	M	21 T	30- 2	17	M	141 T	35- 5	6	M	280 T	15- 7	12
Ĺ	853 T	15-4 7	M	22 T	10- 7	43	M	143 T	35- 5	10	M	282 T	10- 7	4
Ĺ	853 T	30-2 7	M	23 T	30- 2	15	M	144 T	35⊸ 5	11	M	282 T	100⊶ 3	8
Ĺ	853 T	55- 6 15	M	26 T	10-3	20	M	145 T	35∞ 5	12	M	282 T	100-3	22
L	853 T	55-7 16	M	28 T	30- 1	10	M	146 T	35∞ 5	13	M	283 T	10- 7	10
L	853 T	55∞ 9 7	M	29 T	<b>10</b> - 5	5	M	147 T	35- 5	14	M	284 T	10- 7	9
L	885 T	25-5 32	M	30 T	10- 7	25	M	148 T	35- 5	14	M	285 T	10- 7	26
L	886 T	25- 5 31	M	35 T	10-5	4	M	149 T	35- 5	14	M	285 T	<b>45</b> ⊷ 3	43
Ĺ	985 T	15-7 21	M	38 T	10-9	8	M	150 T	35-3	13	M	285 T	55-17	30
Ĺ	985 T		M	39 T	10-9	11	M	150 T	35- 5	33	M	290 T	40~ 1	3
Ĺ	987 T	15- 7 20	M	40 T	10- 7	24	M	151 T	35- 5	38	M	293 T	10-9	21
Ĺ	987 T	15-8 27	M	41 T	10- 5	7	M	152 T	35⊶ 5	39	M	302 T	15- 7	31
L	1183 T	85 9 9	M	47 T	3 <b>5</b> - 5	15	M	153 T	35∞ 5	40	M	315 T	20≈ 1	1
L	1183 T	85-11 43	M		10- 7		M	154 T	35- 5		M	315 T	25 5	39
L	1196 T	5 <b>5</b> ∞13 18	M	53 T	<b>40</b> - 3		M	155 T		42	M	315 T	<b>80-</b> 3	3
L	1198 T	10~ 5 29	M	54 T	40∞ 3	26	M	156 T	35- 5	42	M	316 T	20- 1	2
L	1198 T	80- 6 13	M	55 T	40-3	15	M	157 T	35- 5	42	M.	316 T	25∞ 5	40
L	1670 C	55-4 11	M	56 T	10- 7		M	159 T	35∞ 5	49	M	316 T	80 <sub>°°</sub> 3	4
L	4022 T	35-6 1	M	57 T	30- 2	11	M		100- 3	33	M	316 T	80- 7	16
L	4027 T	35∞ 6 3	M	59 T	10- 9	28	M	160 T	35∞ 5	48	M	322 T	20- 1	1
L	4035 T	35⇔ 6 2	M	64 T	<b>10-</b> 3	5	M	162 T	35∞ 5		M	3 <b>22</b> T		39
L	4043 T	30-2 25	M	67 T	10- 5	1	M	163 T	35∞ 3	2	M	322 T	<b>80~</b> 3	3
L	4121 T	10∞ 3 35	M	71 T	10- 9	9	M.	164 T	35-3	1	M	331 T	30∞ 2	6
Ĺ	4122 T	10-9 3	M	72 T	10- 7	18	M	165 T	35- 3	16	M	331 T	55 6	19
L	4126 T	10- 5 14	M	73 T	10∞ 9		M	166 T	35- 5	33	M	331 T	55- 7	
L	4126 T	35-2 24	M	74 T	10- 7		M	170 T	35∞ 7	1.1	M	331 T	55⊷ 9	8
L	4128 T	10~ 3 14	M	75 T	10- 9	2	M	174 T	35- 2		M	331 T	55-12	2
L	4128 T	15-64	M	76 T	10- 7		M		<b>100</b> ∞ 3	31	M	33 <b>5</b> T	30-3	8
L	4129 T	10-3 12		80 T	10⊶ 9	15	M	176 T	35∞ 6	14	M	358 T	80 9	
Ĺ	4129 T	15-6 2			10~ 7	17	M	177 T	35- 6	15	M	359 T		15
Ĺ	4152 T	10- 5 24	M		<b>10</b> ∞ 3	18	M	178 T	<b>35⊸</b> 6		M	360 T		16
L		100- 3 11	M	85 T	100- 3		M	179 T	35- 6	16	M	364 T	<b>55-</b> 3	10
L	4155 T	10- 5 25	M	88 T	10- 9	24	M	180 T	35- 6	17	M	3 <b>75</b> T	70- 1	7
ī	4158 T	15- 6 11	М	90 T	10- 9		M	181 T	35- 6		M	377 T	<b>25→</b> 5	
L	4168 T	30-1 3	M	91 T	10- 9		M	182 T	3 <b>5-</b> 6		M	3 <b>78</b> T		16
L	4176 T	15- 6 18			10- 9		M	183 T	3 <b>5-</b> 6		M	386 T		
L	4177 T				10~ 9		M	186 T	3 <b>5~</b> 6	8	M	408 T	15- 2	7
L		10-7 3	M	95 T	10- 9	25	M		100⊶ 3		M	409 T	15- 2	13
	-						M		40- 3	8	M		15- 2	
			L								i			

105-6		Trac	tors 320	and 3	30 Ser	ies			
Part No.	Page Key	Part No.	Page Key	Part 1	No.	Page Key	Part	No.	Page Key
M 410 M 410 M 412 M 414 M 414	T 85- 9 50 T 100- 3 26 T 100- 3 26 T 100- 3 26 T 85- 9 49 T 85- 9 13 T 45- 3 41 T 10- 5 10 T 80- 9 11 T 10- 5 10 T 85- 2 20 T 10- 7 31 T 55- 5 16 T 10- 7 44 T 55- 11 3 T 55- 13 48 T 55- 13 48 T 55- 13 49 T 55- 13 53 T 55- 13 53 T 55- 13 7 T 55- 13 7 T 55- 13 33 T 55- 14 42 T 55- 13 33 T 55- 14 45 T 55- 15 16 T 55- 17 13 T 55- 3 29 T 45- 3 29 T 45- 3 32 T 45- 3 34 T 45- 3 34 T 45- 3 34	M 735 T M 761 T M 761 T M 762 T M 762 T M 762 T M 762 T M 788 T M 804 T M 809 T M 809 T M 824 T M 825 T M 827 T M 827 T M 831 T M 831 T M 832 T M 831 T M 847 T M 1030 T M 1030 T M 1030 T M 1030 T M 1038 T M 1039 T M 1094 T M 1095 T M 1094 T M 1095 T M 1094 T M 1095 T M 1095 T M 1096 T M 1097 T M 1098 T M	10-3 17 10-7 39 10-3 37 10-7 37 40-1 7 30-3 9 55-11 39 35-3 9 35-3 9 35-3 9 35-3 9 35-3 19 45-3 18 45-3 28 55-17 18 75-3 7 75-3 6 75-3 1 75-3 7 75-3 6 75-3 1 75-3 2 75-5 1 75-5 1 75-5 1 75-5 5 1	M M M M M M M M M M M M M M M M M M M	1345 T 1350 T 1370 T 1370 T 1370 T 1370 T 1370 T 1387 T 1387 T 1387 T 1399 T 1400 T 1437 T 1460 T 1447 T 1460 T 1477 T 1482 T 1482 T 1510 T 1511 T 1519 T 1519 T 1519 T 1520 T 1527 T 1528 T 1527 T 1528 T 1536 T 1536 T 1552 T 1552 T 1552 T 1552 T 1553 T	15- 4 10 40- 3 25 55- 6 29 55- 7 41 55- 9 21 85- 4 16 65- 3 27 65- 5 16 65- 3 27 65- 6 16 7 25- 6 16 7 25- 7 25 7 25- 7 25 7 25- 19 25 7 25- 20 10 55- 4 10 55- 3 16 55- 3 10 55- 3 10 55- 3 10 55- 4 3 30- 1 5 30- 1 5 30- 2 16 30- 2 19 85- 5 17 15- 3 3 31- 2 2 55- 6 22 25- 6 23 25- 6 24 70- 1 9 25- 6 22 25- 6 23 25- 6 24 70- 1 9 25- 6 25 55- 13 63 30- 5 19 55- 13 63 30- 5 19 55- 15 25 55- 17 15- 3 3 30- 2 16 30- 3 29 85- 5 17 15- 3 3 30- 2 16 30- 5 17 15- 4 3 30- 5 19 55- 15 25 55- 15 3 3 30- 2 16 30- 2 18 80- 3 3 30- 2 18 80- 3 3 80- 5 18 80- 7 25 80- 7	MMMMMMMMMMMMMMMMMMMMMMMMMMMMMMMMMMMMMM	1858 T 1859 T 1859 T 1860 T 1860 T 1861 T 1861 T 1861 T 1862 T 1862 T	55- 6 28 55- 6 13 35- 7 13 55-11 50 55-13 61 10- 5 3 10- 5 3 10- 5 3 10- 5 3 10- 5 3 10- 5 3 10- 7 45 55-14 18 55-14 6 30- 2 3 10- 7 45 55- 5 1 10- 5 7 15- 7 7 15- 7 6 15- 7 7 15- 7 6 15- 7 5 15- 7 4 15- 8 8 8 15- 7 3 15- 8 9 15- 2 13 00- 3 1

				Iraci	tors 320	anu	330 36	1169	(Company of the Company of the Compa			15-7
Par	t No.	Page Key	Part 1	No.	Page Key	Part	No.	Page Key	Part	t No.	Page	Key
M	1863 T	<b>15 8</b> 39	м	2051 T	35-11 5	М	2159 T	55 <b>-</b> 6 14	м	2396 T	55-15	15
M	1864 T	15- 7 29	M	2051 T	35 <b>-</b> 11 5	M	2159 T	55- 7 15	M	2396 T	55-17	14
M	1865 T	55- 5 8	M	2053 T	35-11 12	M	2159 T	55-84	M	2397 T	20- 3	2
M	1866 T	55- 5 9	M	2054 T	35-11 12	M	2160 T	50-1 2	M	2399 T	85- 4	20
M	1867 T	55- 5 25	M	2055 T	35-11 12	M	2165 T	35-3 8	M	2399 <b>T</b>	85 <b>-</b> 5	11
M	1868 T	<b>55-</b> 5 3	M	2056 T	35-11 23	M	2165 T		M	2401 <b>T</b>	40- 3	35
M	1869 T	55 <b>-</b> 5 4	M	2057 T	3 <b>5-11 2</b> 3	M	2167 T	80-9 7	M	2405 <b>T</b>	6 <b>5-</b> 5	23
M	1870 T	55- 5 14	M	2058 T	3 <b>5-11 2</b> 3	M	2168 T	80-9 10	M	2408 T	55 <b>~</b> 7	13
M	1871 T	55 5 5	M	2059 T	35-11 21	M	2170 T	55- 6 35	M	2409 T	55~ 7	31
M	1873 T	55 <b>-</b> 11 40	M	2060 T	35-11 21	M	2170 T	<b>55- 7</b> 36	M	2410 T	55- 7	34
M	1873 T	55~17 22	M	2061 T	35 <b>-</b> 11 21	M	2170 T	55 9 28	M	2412 T	55 <b>-</b> 7	28
M	1879 T	80-6 22	M	2064 T	85-7 23	M	2176 T	40-3 4	M	2414 T 2415 T	55 <b>-</b> 15	17
M	1880 T	55-14 8	M	2065 T	35-12 22	M	2177 T	40-3 4	M M	2415 T	55 <b>-</b> 15 35- 9	5 15
M	1880 T 1880 T	55 <b>-</b> 15 6 55 <b>-</b> 17 34	M	2068 T	85 5 10 5517 2	M M	2178 T 21 <b>7</b> 9 T	40= 3 4 75= 3 19	M	2417 T	35~ 9	10
M M	1890 T	80- 6 18	M M	2071 T 2071 T	55 <b>-</b> 17 2 60 <b>-</b> 3 1	M	2181 T	55 <b>-</b> 6 20	M	2418 T	35- 9	8
M	1896 T	80-6 9	M	2071 T	60-3 17	M	2181 T	55- 7 18	M	2419 T	35- 9	3
M	1898 T	55-13 28	M	2078 T	60- 3 36	M	2186 T	85- 4 15	M	24 <b>2</b> 0 T	55~ 7	9
M	1900 T	20-3 17	M	2081 T	55-11 59	M	2195 T	70-1 6	M	2421 T	55-14	7
M	1906 T	80-3 14	M	2081 T	55-13 40	M	2200 T	35 <b>-</b> 7 3	M	2421 T	55-17	8
M	1910 T	55 <b>-</b> 9 10	M	2081 T	55-19 40	M	2200 T	3 <b>5-</b> 8 7	M	2430 T	60- 5	3
M	1916 T	<b>25</b> ∞ 5 22	M	2083 T	<b>60-</b> 3 <b>4</b> 3	M	2201 T	<b>85-</b> 4 14	M	2434 T	60- 5	4
M	1921 T	55- 6 23	M	2084 T	60-3 28	M	2203 T	35-7 2	M	2437 T	60 <u>~</u> 3	33
M	1923 T	45-4 11	M	2085 T	60- 3 44	M	2203 T	35-8 6	M	2438 T 2439 T	60 <b>~</b> 3 60 <b>~</b> 3	35 38
M	1923 T 1927 T	45 5 19 5513 9	M	2086 T	60-3 47	M	2206 T	35 <b>-</b> 11 9	M M	2439 T	60≈ 3	3 <b>4</b>
M M	1927 I 1930 T	55-13 9 60 3 45	M M	2090 T 2092 T	60- 3 11 55-17 29	M M	2207 T 2207 T	85- 2 16 85- 6 11	M	2457 T	80~ 9	10
M	1945 T	30-3 3	M	2092 T	60= 3 8	M	2210 T	35= 7 8	M	2469 T	60 <b>-</b> 3	4
M	1948 T	35 <b>⇒</b> 3 4	M	2092 T	60 <b>-</b> 3 56	M	2211 T	35 <sub></sub> 7 7	M	2474 T	<b>55⊸</b> 3	10
M	1963 T	<b>75</b> - 3 20	M	2092 T	60 <b>∞</b> 5 21	M	2211 T	35-8 21	M	2474 T	80~ 9	4
M	1964 T	55-11 5	M	2093 T	55 6 1	M	2212 T	35-7 6	M	2478 T	55~ 7	29
M	1964 T	55-13 50	M	2093 T	55- 7 1	M	2212 T	35∞ 8 8	M	2479 T	55-17	38
M	1964 T	55-19 15	M	2095 T	<b>55~</b> 6 34	M	2214 T	35-7 17	M	2479 T	60~ 3	25
M	1965 T	55-11 28	M	2095 T	55- 7 35	M	2215 T	35-9 12	M	2479 T	60- 4	5
M	1970 T	35 6 9	M	2095 T	55- 9 29	M	2216 T	65 3 34	M	2479 T 2479 T	60~ 4	22 8
M	1975 T	55-17 17	M	2096 T	55 6 37	M	2216 T 2221 T	65- 5 23	M M	2475 T	60≖ 5 60≖ 5	6
M M	1977 T 1977 T	55= 6 31 55= 7 40	M M	2096 T 2096 T	55 7 38 55 9 27	M M	2221 T	75 3 13 75 3 31	M	2492 T	60≖ 3	49
M	1977 T	55- 9 18	M	2097 T	55- 6 21	M	2226 T	40- 3 34	M	2494 T	60 3	50
M	1980 T	55= 9 51	M	2097 T	55- 7 19	M	2226 T		M	2495 T	40- 3	23
M	1980 T	55-11 38	M	2097 T	55-8 5	M	2253 T	<b>7</b> 0⊶ 1 10	M	2515 T	60∞ 3	6
M	1984 T	55-13 25	M	2101 T	<b>55</b> ∞ 6 30	M	2254 T	70⇒ 1 8	M	2517 T	<b>60~</b> 3	10
M	1991 T	35-9 20	M	2101 T	55-9 20	M	2260 T	55-11 24	M	2517 T	80~ 9	5
M	1992 T	55-13 10	M	2101 T	55- 9 70	M	2261 T	55-11 26	M	2521 T	35≂11	28
M	1993 T	60⊶ 4 13	M	2103 T	<b>55-1</b> 3 60	M	2264 T	55-11 18	M	2523 T	60 4	4
M	1995 T	60-3 34	M	2104 T	55-13 30	M	2264 T		M	2524 T	60- 4	21
M	1996 T	35-11 13	M	2105 T	55-13 31	M	2278 T	70- 1 11	M M	2532 T 2544 T		21 32
M M	1997 T 1997 T	55- 6 36 55- 7 37	M M	2106 T 2107 T	55-12 4 55-14 9	M M	2279 T 2282 T	20-2 3 65-3 33	M	2544 T		35
M	2000 T	55 <sub></sub> 6 18	M	2107 T	55=14 9 55=15 7	M	2282 T	65- 5 22	M	2546 T	50- 1	6
M	2000 T	55 <sub>→</sub> 7 27	M	2107 T	55-17 33	M	2283 T	65- 3 32	M	2547 T	50- 1	8
M	2000 T	55 8 3	M	2109 T	55-17 12	M	2283 T	65- 5 21	M	2548 T		10
M	2002 T	<b>80-</b> 3 12	M	2112 T	55-12 5	M	2291 T	<b>45</b>	M	2555 T		11
M	2003 T	80-3 13	M	2113 T	55-17 2	M	2291 T	45- 5 21	M	2561 T		17
M	2004 T	55-12 3	M	2119 T	55-17 36	M	2291 T	45- 6 21	M	2561 T		29
M	2005 T	55-17 25	M	2122 T	55-13 7	M	2308 T	25-5 3	M	2562 T	55- 7	9
M	2011 T	55-17 37	M	2123 T	35-11 22	M	2308 T	25~ 5 27	M	2563 T 2566 T	55⊷ 7 55-17	3
M	2012 T	55 <u>~</u> 6 2	M	2137 T	55-17 15	M	2340 T	10 7 30 35 9 22	M M	2576 T	10 <u>-</u> 5	8
M	2012 T 2017 T	55 7 2 35 7 10	M	2138 T 2139 T	55-17 11 55 14 21	M	2345 T 2346 T	35∞ 9 22 35∞ 9 23	M	2582 T	50- 1	1
M M	2017 T	35=12 4	M M	2139 T	55-14 21 55-15 13	M M	2340 T 2347 T	35= 9 23 35= 8 15	M	2593 T		24
M	2017 T	35- 2 29	M	2140 T	75 <sub></sub> 3 29	M	2347 T	35 <b>-</b> 9 24	M	2593 T		38
M	2018 T	75 <b>-</b> 3 33	M	2141 T	55 <sub>∞</sub> 6 9	M	2353 T	35-12 8	M	2593 T		25
M	2023 T	35- 7 1	M	2142 T	55-14 15	M	2354 T	35-12 7	M	2594 T		23
M	2023 T	3 <b>5</b> 8 5	M	2142 T	55-15 14	M	23 <b>74 T</b>	3 <b>5-</b> 8 <b>2</b> 6	M	2595 T	60~ 5	2
M	2024 T	35-9 5	M	2143 T	35- 7 18	M	2392 T	15- 5 13	M	2613 T	55-19	2
M	2038 T	35 <b>-</b> 2 29	M	2148 T	60- 4 19	M	2393 T	15- 5 15	M	2614 T	55-19	
M	2038 T	75- 3 33	M	2149 T	60 4 12	M	2394 T	55- 3 18	M M	2615 T 2616 T	55-21 55-21	4
M M	2041 T 2047 T	55-13 57 45- 4 15	M	2150 T	60~ 3 1	M	2394 T	55- 3 27 55- 3 19	M M	2617 T		10 13
M	2047 T	45 <b>-</b> 5 23	M M	2152 T 2153 T	35-7 16 35-2 31	M M	2395 T 2396 T	55-3 19 55-11 27	M	2618 T		21
M	2047 T	45- 6 19	M	2153 T	75 <b>-</b> 3 16	M	2396 T	55 <b>-</b> 13 29	M	2619 T		12
M	2050 T	3 <b>5-11</b> 5	M		55-11 29	M	2396 T	55-14 17	М	2620 T	55-19	7
					<del></del>				l			

105-8	Tractors 320 and 330 Series	
Part No. Page Key	Part No. Page Key Part No. Page Key	Part No. Page Key
Part No. Page Key  M 2621 T 55-19 10  M 2622 T 55-19 15  M 2623 T 55-11 2  M 2623 T 55-13 47  M 2623 T 55-19 18  M 2624 T 55-19 18  M 2624 T 55-19 11  M 2625 T 55-19 26  M 2626 T 55-19 23  M 2634 T 55-21 9  M 2635 T 55-21 11  M 2636 T 55-21 3  M 2637 T 55-21 16  M 2638 T 55-21 16  M 2638 T 55-21 17  M 2636 T 55-21 18  M 2637 T 55-21 18  M 2637 T 55-21 19  M 2653 T 60-3 19  M 2654 T 45-4 11  M 2655 T 45-5 19  M 2655 T 45-4 14  M 2655 T 45-5 19  M 2666 T 65-5 3  M 2667 T 45-3 32  M 2669 T 45-3 33  M 2670 T 45-3 32  M 2679 T 35-8 1  M 2732 T 60-5 1  M 2733 T 60-3 51  M 2734 T 60-3 52  M 2735 T 60-3 49  M 2734 T 60-3 52  M 2735 T 60-3 49  M 2737 T 65-3 36  M 2744 T 35-12 5  M 2747 T 45-3 35-12 9  M 2749 T 65-3 34  M 2757 T 45-4 4  M 2757 T 45-4 3  M 2757 T 45-4 4  M 2757 T 45-4 4  M 2757 T 45-5 5 29  M 2811 T 65-5 5 15  M 2812 T 65-5 4  M 2828 T 55-12 1	Part No.         Page Key         Part No.         Page Key           M         3058 T         15-5         5         M         3571 T         80-4         8           M         3110 T         55-13         14         M         3571 T         80-5         5         11           M         3115 T         15-4         4         M         3576 T         55-17         19           M         3116 T         15-4         4         M         3577 T         35-8         18           M         3116 T         15-4         24         M         3579 T         35-8         18           M         3118 T         15-4         22         M         3581 T         30-1         2           M         3119 T         15-4         16         M         3600 T         60-5         22B           M         3150 T         55-9         9         8         M         3726 T         55-3         25           M         3150 T         55-3         13         M         3736 T         55-9         31           M         3150 T         55-5         19         M         3737 T         55-9         9 <td>M 4399 T 25- 5 5 M 4400 T 25- 5 15 M 4400 T 25- 5 15 M 4404 T 25- 5 4 M 4404 T 25- 5 4 M 4405 T 40- 3 39 M 4407 T 55-13 69 M 4408 T 55-13 71 M 4409 T 55-13 72 M 4410 T 55-13 73 M 4422 T 55-11 57 M 4422 T 55-13 38 M 4422 T 55-11 60 M 4428 T 55-13 41 M 4429 T 55-13 56 M 4429 T 55-19 37 M 4420 T 55-19 37 M 4420 T 55-19 37 M 4430 T 55- 6 37 M 4430 T 55- 6 37 M 4430 T 55- 6 37 M 4430 T 55- 19 35 M 4431 T 55-11 54 M 4431 T 55-13 35 M 4431 T 55-13 35 M 4431 T 55-13 35 M 4431 T 55-19 35</td>	M 4399 T 25- 5 5 M 4400 T 25- 5 15 M 4400 T 25- 5 15 M 4404 T 25- 5 4 M 4404 T 25- 5 4 M 4405 T 40- 3 39 M 4407 T 55-13 69 M 4408 T 55-13 71 M 4409 T 55-13 72 M 4410 T 55-13 73 M 4422 T 55-11 57 M 4422 T 55-13 38 M 4422 T 55-11 60 M 4428 T 55-13 41 M 4429 T 55-13 56 M 4429 T 55-19 37 M 4420 T 55-19 37 M 4420 T 55-19 37 M 4430 T 55- 6 37 M 4430 T 55- 6 37 M 4430 T 55- 6 37 M 4430 T 55- 19 35 M 4431 T 55-11 54 M 4431 T 55-13 35 M 4431 T 55-13 35 M 4431 T 55-13 35 M 4431 T 55-19 35
M 2751 T 35-6 4 M 2756 T 45-4 4 M 2757 T 45-4 3 M 2757 T 45-4 4 M 2773 T 25-5 29 M 2811 T 65-3 26 M 2812 T 65-3 26 M 2812 T 65-5 4	M 3266 T 55-19 20 M 4090 T 55-19 6 M 3267 T 55-13 32 M 4090 T 55-19 12 M 3268 T 55-13 34 M 4099 T 55-13 15 M 3271 T 55-17 10 M 4104 T 35-3 13 M 3272 T 55-15 8 M 4104 T 35-3 3 M 3280 T 55-15 8 M 4104 T 35-3 1 M 3292 T 55-17 32 M 413 T 65-3 1 M 3318 T 35-2 2 M 4144 T 65-3 2 M 3327 T 55-14 12 M 4144 T 65-5 1	R 11087 R 85-13 30 R 11087 R 85-14 30 R 11088 R 85-11 14 R 11089 R 85-11 34 R 11090 R 85-13 4 R 11091 R 85-13 5 R 11092 R 85-13 17 R 11093 R 85-13 16 R 11094 R 85-11 33

	Tractors == 320	and 550 Series	103-9
Part No. Page Key	Part No. Page Key	Part No. Page Key	Part No. Page Key
R 11167 R 85-15 17 R 11168 R 85-15 3 R 11169 R 85-15 4 R 11170 R 85-15 1 R 26552 R 45-3 20 R 27182 R 25-5 16 R 27423 R 55-23 38A R 27423 R 55-23 38B R 28785 R 55-11 3 R 28785 R 55-13 48 R 28785 R 55-11 3 R 28786 R 55-13 48 R 28786 R 55-13 48 R 28786 R 55-19 17 R 32007 R 10-9 37 R 32007 R 85-2 11 R 32007 R 85-6 24 R 32007 R 85-6 24 R 32008 R 85-2 21 R 32008 R 85-2 23 R 32008 R 85-7 5 R 32008 R 85-9 7 R 32016 R 10-9 37 R 32016 R 85-6 28 R 32017 R 85-7 5 R 32016 R 85-6 28 R 32017 R 85-7 5 R 32017 R 85-7 5 R 32017 R 85-9 7 R 32016 R 85-6 28 R 32017 R 85-6 24 R 32022 R 85-6 24 R 32026 R 85-6 24 R 32026 R 85-6 24 R 32042 R 40-3 39 R 35642 R 45-3 34 R 35645 R 55-14 1 T 740 T 85-14 1 T 740 T 85-14 5 T 740 T 85-14 1 T 740 T 85-14 5 T 10247 T 15-8 11 T 10308 T 25-5 5 T 10297 T 15-8 11 T 10308 T 25-5 5 T 10476 T 10-3 45 T 10510 T 65-6 6 T 10531 T 55-3 28 T 10532 T 55-13 42 T 10604 T 55-13 42 T 10604 T 55-13 42 T 10604 T 55-19 42	Part No. Page Key  T 10910 T 45-6 17 T 10914 T 45-3 14 T 10916 T 55-3 9 T 10942 T 80-7 15 T 10951 T 45-6 20 T 10966 T 10-3 5 T 10967 T 15-2 7 T 11004 T 55-3 9 T 11006 T 30-1 1 T 11007 T 15-4 4 T 11020 T 80-3 27 T 11020 T 100-4 2 T 11030 T 80-3 21 T 11030 T 80-3 21 T 11034 T 25-5 50 T 11034 T 85-14 28 T 11174 T 55-14 28 T 11174 T 55-15 25 T 11174 T 55-17 41 T 11174 T 55-17 41 T 11174 T 60-3 53 T 11193 T 15-4 9 T 11235 T 10-9 35 T 11297 T 55-17 25 T 11297 T 55-17 3 T 11329 T 45-3 35 T 11331 T 85-7 2 T 11332 T 85-7 2 T 11392 T 55-9 47 T 11392 T 55-9 47 T 11397 T 55-9 9 T 11424 T 35-9 25 T 11427 T 85-11 37 T 11696 T 30-2 30 T 11695 T 30-2 31 T 11697 T 30-2 36	Part No. Page Key	Part No. Page Key
T 10247 T 35- 5 5 T 10297 T 15- 8 11 T 10308 T 25- 5 43 T 10342 T 15- 8 1 T 10437 T 15- 8 37 T 10476 T 10- 3 45 T 10510 T 65- 6 6 T 10531 T 55- 3 28 T 10532 T 55- 3 27 T 10604 T 55-11 61 T 10604 T 55-13 42	T 11648 T 85-11 37 T 11649 T 85-11 8 T 11650 T 85-11 20 T 11662 T 85-15 11 T 11694 T 30- 2 30 T 11695 T 30- 2 31 T 11696 T 30- 2 34 T 11697 T 30- 2 35 T 11698 T 30- 2 36 T 11700 T 30- 2 26		