


JOHN DEERE Parts Catalog

MODEL AO (STREAMLINED) TRACTOR



John Deere Model "AO" Tractor

Instructions for Ordering Parts

First. Always give serial number of tractor when ordering repairs.

Second. Give number and name of each part ordered. If in doubt as to correct name and number, send dimensioned sketch or return broken parts, charges prepaid.

Third. Orders for parts should be written separately from correspondence.

Fourth. State whether shipments are to be forwarded by Freight, Express, or Parcel Post. Telegraph orders will be shipped Express or Parcel Post unless otherwise instructed.

Part Number	NAME AND DESCRIPTION	Serial Number	Pla No
	TRANSMISSION CASE		
004 70	Stud, Steering Housing to Case	A O-1000-	1
294 R	Pipe Plug, Power Shaft Shifter Hole	AO-1000-	i
1452 R	Pipe Plug, Power Shalt Shifter Hole	AO-1000-	l î
284 R	Stud, L. H. Main Bearing.	AO-1000 AO-1000-	1
399 R	Stud, L. H. Main Bearing. Gasket, Transmission Case Cover. Cover, A912 R, Transmission Case, with Gear Shift Interlock	A O-1000-	li
A 823 R	Cover, Aylz R, Transmission Case, with Gear Shift Interlock	AO-1000-	1 :
A 843 R			1
719 R	Stud, Cylinder to Case. Welch Plug, Transmission Cover	AO-1000-	1
463 R	Pipe Plug, Transmission Cover Pipe Plug, Transmission Case Drain	AO-1000-	ĺ
2142 R	Pipe Plug, Transmission Case Drain	AO-1000-	1
2142 R	Pipe Plug, Crank Case Drain Alemite Fitting, No. 1610, Steering Shaft Lower Bushing	AO-1000-	1 5
D 7759	Guildian Communication Communication	A ()	
3083 R 2471 R	Pipe Plug, Transmission Case Oil Level, R. H.	AO-1735-	
2471 R	Pipe Piug, Transmission Case On Level, it. 11.	NO-1100-	
_	ENGINE	1000	
191 R	Bolt, R. H. Main Bearing	AO-1000-	
256 R	Bolt, L. H. Main Bearing	AO-1000-	
302 R	Bolt, L. H. Main Bearing. Shim, L. H. Main Bearing, Laminated.	AO-1000-	
424 R	Gasket I. H. Main Bearing Cover	AU-1000-	1
902 R	Cover. Crank Case	AO-1000-	
903 R	Gooket Crank Cose Cover	AO-1000-	
1147 R	Goskot I. H. Main Rearing Housing	AO-1000-	
1671 R	Shim R H Main Rearing Laminated	AO-1000-	
1672 R	Cover I. H Main Bearing	AO-1000-	
A 244 R	Cover, L. H. Main Bearing Spacer, Flywheel with D2124 R Cork Washer	AO-1000-	
A 397 R	Bushing, L. H. Main Bearing (2 Halves)	AO-1000-	
	Flywheel, A1662 R, with Bolts and Driving Pin.	AO-1000-	
A 1305 R	Housing, A1663 R, Main Bearing, with Cap, R. H.	A O-1000-	
A 1309 R	Housing, A1665 R, Main Dearing, with Cap, R. II.	AO-1000-	
A 1310 R	Housing, A1664 R, Main Bearing, with Cap, L. H.	AO 1000	
A 1349 R	Bushing, R. H. Main Bearing.	AO-1000-	
1080 R	Screw, Flywheel Locating	AO-1000-	
2009 R	Pin, Flywheel Spacer Driving.	AO-1000-	
2124 R	Washer, Flywheel Spacer, Cork	AO-1000-	
2142 R	Pipe Plug, Crank Case Oil Drain	AO-1000-	
2142 R	Pipe Plug, L. H. Main Bearing Housing.	AO-1000-	
	PISTONS, CONNECTING RODS, CRANKSHAFT		
103 R	Gear Crankshaft.	AO-1000-	
303 R	Shim Connecting Rod Laminated	AO-1000-	:
319 R	Lock Screw Piston Pin	AO-1000-1061	
1507 R	Span Ring Piston Pin	AO-1062-	
A 382 R	Rolf with Nut and Cotter, Connecting Rod	AO-1000-	1
A 463 R	Connecting Rod A107 R. Complete	AO-1000-	
A 463 R	"Exchange Connecting Rod, Complete. Old Connecting Rod must		1
	accompany order for new rod in order to get the benefit of difference		
	in price between a New Rod and an Exchange Rod. All		
	orders received for "Exchange Rods" that are not accompanied with		
İ	Old Rod will be filled with New Rods and Billed at full price.		1.
A 1500 -	Old Rod will be filled with New Rods and Billed at Ituli price.	A 0_1000_	
A 737 R	Piston, A1109 R, with Rings, .030" Oversize.	A O-1000-	
A 840 R	Piston, A61 R, with Rings, Standard	A O_1000_	
A 1423 R	Ring, Piston, .030" Oversize (Set of 10)	AO-1000-	
▲ 1572 R	Piston with Rings 045" ()versize	AO-1000-	
A 1574 R	Ring, Piston, .045" Oversize (Set of 10)	AO-1000-	
A 1607 R	Ring, Piston, Oil Control (1 Ring).	AO-1000-	
A 1620 R	Ring, Piston, Oil Control (1 Ring). Pin, Piston, (Set Screw Type) (Set of 2).	AO-1000-1061	
A 1621 R	Pin, Piston (Snap Ring Type) (Set of 2). Pin, Piston, .005" Oversize (Set Screw Type) (Set of 2).	AO-1062-	
A 1622 R	Pin, Piston, .005" Oversize (Set Screw Type) (Set of 2)	AO-1000-1061	
A 1623 R	Pin. Piston005" Oversize (Snap Ring Type) (Set of 2)	AU-1002-	
A 1626 R	Rushing Piston Pin (Set of 2)	AO-1000-	
A 1955 R	Ring Piston, Oil Control (1 Ring) .045" Oversize	AO-1000-	1
A 2025 R	Crankshaft and Cylinder Block Replacement Assembly, Consisting 01		i
	Crankshaft with Gear, Main Bearings, Connecting Rods, Cylinder		1
i	Crankshaft with Gear, Main Bearings, Connecting Rods, Cylinder Block with Pistons, Piston Rings, Piston Pins and Necessary		1
	Gaskets	AO-1000-	
A 2034 R	Crankshaft, A1660 R, Gear, Main Bearing, Connecting Rods and	10.1000	1
	Shime (Substitute for AA1303 R)	AO-1000-	
A 2047 R	Ring, Piston, Standard (8 Compression and 2 Oil Control).	AO-1000-	
LA 2021 D	Ring, Piston045" Oversize (8 Compression and 2 Uil Control)	AU-1000-	
AA 2048 R AA 2348 R	Ring, Piston (Set of 10). Woodruff Key, in Crankshaft Gear.	AU-1000-	

Part Number	NAME AND DESCRIPTION	Serial Number	Plate No.
	CYLINDER	10.1000	•
A 426 R AA 437 R AA 535 R AA 2025 R	Gasket, Cylinder to Case. Cylinder Block, A732 R, with Studs. Cylinder Block, A732 R, with Pistons, Piston Rings and Gaskets Cylinder Block and Crankshaft Replacement Assembly Consisting of	AO-1000- AO-1000- AO-1000-	2 2
AB 1898 R C 719 R C 1823 R	Cylinder Block, Pistons, Piston Rings, Piston Pins, Crankshaft with Gear, Main Bearings, Connecting Rods and Necessary Gaskets Cock, Compression Relief Stud, Cylinder to Case. Stud, Cylinder Head	AO-1000- AO-1000- AO-1000- AO-1000-	2 1 2
U 1023 I	CVIINDER PEAD MANIFOLD VALVES		
321 R 35 R A 125 R A 130 R A 245 R A 356 R A 404 R A 405 R A 1004 R A 1004 R A 2093 R A 464 R A 465 R A 464 R A 1615 R A 1615 R A 1615 R A 1810 R B 359 R B 504 R	Gasket, Carburetor to Manifold. Guide, Valve. Stud, Manifold, Medium (7/16" x 5-5/8"). Lock Washer (Half) Valve Stem. Cap, Valve Spring. Spring, Valve. Gasket, Cylinder Head. Gasket, Manifold. Pipe, Cylinder Head Water Inlet. Manifold. Stud, Manifold, Left (7/16" x 6-1/2"). Pipe Plug, Cylinder Head Drain. Cylinder Head, A587 R, with Valve Guides. Cylinder Head, A587 R, with Valve Guides. Cylinder Head, A587 R, with Valve Guides. Sleeve, Push Rod (Set of 2). Lead Washer, Cylinder Head Stud (Box of 50) Valve, Intake (Set of 2). Stud, Manifold, Short (7/16" x 4-3/4"). Stud, Manifold, Long (7/16" x 5-3/4").	AO-1000- AO-1000-	222222222222222222222222222222222222222
_	CAMSHAFT	AO-1000-	2
A 119 R A 253 R A 355 R A 425 R A 1142 R AA 227 R AA 1047 R JD 7250 R JD 7358 R	Stud, Camshaft Gear Plate, Camshaft Gear Locking Spring, Camshaft Thrust Gasket, Camshaft Bearing Housing Camshaft Housing, A31 R, with Bearing Cup, Camshaft, L. H. Gear, A30 R, Camshaft, with Stud and Nut Cup, Camshaft Bearing Cone with Rollers, Camshaft Bearing	AO-1000- AO-1000- AO-1000- AO-1000- AO-1000- AO-1000- AO-1000- AO-1000- AO-1000-	22222222222
	CAM FOLLOWERS	AO1000	2
A 178 R A 1595 R AA 958 R	Support, Cam Follower Guide Guide, Cam Follower Cam Follower	AO-1000- AO-1000- AO-1000-	2 2 2
4.0.00 500	TAPPETS	AO-1000-	2
A 105 E A 172 B A 173 R A 176 R A 234 B A 260 R A 437 R A 601 R A 602 R A 1193 R A 1290 R A 1291 R A 1575 R A 1819 R A 1819 R A 229 R A 1652 R D 376 R	Lever, Tappet Nut, Tappet Oiler Pipe Packing. Nut, Tappet Lever Stud Stud, Tappet Lever Bracket Spacer, Tappet Lever Shaft. Washer, Tappet Lever Bracket Stud Packing Washer, Tappet Oiler Pipe (12 used) Shaft, Tappet Lever Snap Ring, Tappet Lever Shaft Nut, Tappet Lever Cover, (Acorn) Pipe, Tappet Lever Cover, (Acorn) Pipe, Tappet Lever Oiler Rod, Tappet Adjusting Screw, Tappet Lever Bushing, Tappet Oiler Pipe Gasket, Tappet Lever Cover Pipe, Tappet Lever Cover Pipe, Tappet Lever With Oil Trough, Bushing and Gasket Lead Washer, Tappet Lever Stud (Box of 50 K2080 R) Spring, Tappet Lever Spacer	AO-1000- AO-1000-	102222222222222222222222222222222222222

Part Number	NAME AND DESCRIPTION	Serial Number	Plate No.
629 R AA 1286 R AA 1920 R	MUFFLER Washer, Exhaust Opening Cover Screw	AU-1000-1724	3 3 3
A 41 R A 73 R A 369 R A 428 R A 1171 R A 1172 R A 1175 R A 1183 R A 1241 R A 2303 R AA 813 R AA 814 R	GOVERNOR Housing, L. H. Governor Bearing Gear, Governor Drive Snap Ring, Governor Shaft Gasket, L. H. Governor Bearing Housing (Thick). Spring, Governor Bearing Gasket, L. H. Governor Bearing (Thin) Shaft, Governor Shaft, Governor Lever Gasket, Governor Case. Arm, Governor Flange, Magneto Drive Case, Governor, A1170 R, with Lever Shaft Bushing. Sleeve, Governor Shaft.	AO-1000- AO-1000- AO-1000- AO-1000- AO-1000- AO-1000-	0 0 0 0 0 0 0 0 0 0 0 0 0 0
AA 1695 R AC 667 R B 271 R B 276 R B 280 R B 281 R C 902 R C 998 R D 342 R D 342 R JD 7655 R JD 7656 R JD 7657 R	Gear and Pinion Assembly, Fan Drive Bevel (1 A1174 R and 1 A1177 R). Weight, Governor Lever, Inside Governor Bearing Washer, Governor Bearing Spring Flange, Magneto Drive Bushing, Governor Lever Shaft (Upper) Pin, Governor Weight. Bearing, Governor Thrust Woodruff Key, in Governor Drive Gear and Magneto Flange. Woodruff Key, Fan Drive Bevel Gear. Cup, Governor Shaft Bearing, L. H. and R. H. Cone with Rollers, Governor Shaft Bearing, L. H. and R. H. Balls and Retainer, Governor Shaft Bearing, L. H. and R. H.	AO-1000- AO-1000- AO-1000- AO-1000- AO-1000- AO-1000- AO-1000- AO-1000- AO-1000- AO-1000- AO-1000- AO-1000- AO-1000- AO-1000- AO-1000-	භ භ භ භ භ භ භ භ භ භ භ භ භ
80 R 80 R 80 R 80 R 80 R 908 R 944 R 946 R 1188 R 1197 R 1680 R 1681 R 1681 R 1735 R 1735 R 1735 R 1735 R 1735 R 1736 R 1736 R 1737 R 1736 R 1737 R 1738 R 1738 R 1738 R 1739 R 1739 R 1739 R 1739 R 1739 R 1739 R 1739 R 1730 R 1730 R 1731 R 1732 R 1732 R 1733 R 1735 R 1735 R 1736 R 1737 R 1738 R 1738 R 1739 R 173	Lever, Speed Control Hand Washer, Speed Control Shaft, Upper. Washer, Speed Control Shaft, Lower. Rod, Clutch Operating. Bracket, Speed Control Shaft Bracket, Steering Shaft Bearing. End, Speed Control Rod Rod, Carburetor Throttle Bushing, Clutch Lever Pivot. Bracket, Clutch Lever Pivot. Bracket, Clutch Lever Spring. Shaft, Speed Control. Support, Steering Shaft Rear. Rod, Speed Control. Spring, Control Lever (Radiator Shutter). Bracket, Steering Shaft Bearing. Link, Fuel Control Rod Support, Fuel Control Rod Extension, Fuel Control Rod. Rod, Fuel Control. Clamp, Speed Change Spring Lever, Clutch Operating Hand, with Pivot Bushing. Bearing, B36 R, with Bushing, Steering Shaft, Upper. Spring, Speed Change, Flat. Clip, Brake Lever Spring Spring, Speed Control Shaft End, Throttle Rod Yoke, Clutch Operating Rod Pin, Clutch Operating Rod Pin, Clutch Operating Rod Yoke Pin, Clutch Operating Rod Yoke Pin, Clutch Operating Hand Lever to Rod End, Throttle Rod Washer, on Speed Control Rod. Washer, on Speed Control Rod. Washer, on Speed Control Rod. Washer, on Throttle Rod.	AO-1000- AO-1000- AO-1000-1214 AO-1000- AO-1000- AO-1000- AO-1000- AO-1000- AO-1000- AO-1000- AO-1000- AO-1000- AO-1000- AO-1000- AO-1801- AO-1801- AO-1801- AO-1801- AO-1801- AO-1000-	

^{*}Also repairs for Tractors AO-1000-1800 equipped with Starting and Lighting Assemblies.

Part Number	NAME AND DESCRIPTION	Serial Number	Pla
	CRANKCASE BREATHER		
AA 551 R	Breather Cover, A900 R, with Stack.	A O-1000-	
D 1951 R	Gasket, Filter Core	AO-1000-	
D 1952 R		AO-1000-	ì
	CRANKCASE VENTILATOR		
A 535 R	Packing Ventilator Pine	AO-1000-	
A 1190 R	Pine Ventilator	AO-1000-	
C 1705 R	Pipe, Ventilator. Packing Nut, Ventilator Pipe	AO-1000-	
	LUBRICATING SYSTEM-OIL PUMP		
A 1596 R	Gear Oil Pump Top Drive	AO-1000-	4
A 1597 R	Bearing, Oil Pump Top Drive Gear.	AO-1000-	
A 1598 R	Gasket. Oil Pump Drive Gear Bearing	AO-1000	
A 1599 R	Shaft, Oil Pump Drive.	AO-1000-	1
AB 284 R	Shaft, Oil Pump Drive. Strainer Screen, Complete, Oil Pump	AO-1000-	1.
B 241 R	Body, Oil Pump	AO-1000-	
B 243 R	Gear, Oil Pump Drive Bottom	AO-1000-	1 4
B 244 R	Shaft, Oil Pump Idler Gear.	AO-1000-	
B 245 R	Gear, Oil Pump Idler	AO-1000-	i.
B 246 R	Gasket, Oil Pump Cover	AO-1000- AO-1000-	
B 247 R B 250 R	Cover, Oil Pump. Coupling, Oil Pump Drive Shaft.	AO-1000-	
B 250 R B 251 R	Gasket, Oil Pump Body to Case	AO-1000-	1
E 2207 R	Key, Oil Pump Drive Shaft	AO-1000-	
			ĺ
A 518 R	OIL FILTER AND INDICATOR Stud, Oil Filter (1/2" x 10-1/4")	AO-1000-1849	1.
A 519 R	Gasket. Oil Filter Bottom.	AO-1000-	
Ā 520 R	Nut, Oil Filter Bottom	AO-1000-1799	-
Ā 521 R	Gasket, Oil Filter Bottom Nut	AO-1000-	
A 522 R	Bottom, Oil Filter.	AO-1000-	1 .
A 523 R	Spring, Oil Filter Bottom	AO-1000-1799	.
A 1149 R	Gasket, Oil Filter Head to Filter Body.	AQ-1000-	! .
A 1151 R	Gasket, Oil Filter Head Cover	AO-1000-	1 .
A 1152 R	Body, Oil Filter.	AO-1000-	
A 1196 R	Clip, Oil Pressure Regulating Valve Relief Spring	AO-1000-	
A 1278 R	Bushing, Filter Head Cover, Oil Pressure Regulating Valve	AO-1000- AO-1000-	
A 1279 R A 1280 R	Head, Öil Filter. Spring, Oil Pressure Regulating Valve (Coil)	AO-1000- AO-1000-	
A 1280 R A 1713 R	Clamp, Oil Indicator	AO-1000- AO-1000-1617	
A 2440 R	Nut, Oil Filter	AO-1800-1849	
A 2441 B	Spring, Oil Filter	AO-1800-	
A 2444 R	Snap Ring, Oil Filter End Plate Retaining.	ÃO-1800-	
A 2530 R	Spacer, Oil Filter Bottom Plate	AO-1812-	
A 2574 R	Stud, Oil Filter (1/2" x 9-1/8")	AO-1850-	
A 2575 R	Nut. Oil Filter	AO-1850-	
AA 357 R	Filter, Oil (Metal) (Substitute AA2454 R)		
AA 824 R	Leaf Spring with Centering Button, Oil Pressure Regulating Valve. Cover, A1277 R, with Bushing and Relief Spring, Oil Filter Head	AO-1000-	
AA BCI 🖹	Cover, A1277 R, with Bushing and Relief Spring, Oil Filter Head	AO-1000-	
AA 1730 R	Gauge, Complete, Oil Indicator	AO-1000-	
AA 2092 R AA 2095 R	Element, Oil Filter End Plate, Oil Filter	AO-1800- AO-1800-	
AA 2096 R	Outlet, Oil Filter Assembly	AO-1800-	
AA 2454 R	Filter, Oil (Replacement).	AO-1000-1811	1
100 PM 100 PM 100 PM	Note: This Assembly consists of all parts necessary to Replace Metal		1
A TO 20C TO	Filter AA357 R with Replacement Filter AA2092 R	AO-1000-	
AB 326 B	Leaf Spring with Centering Button, Oil Filter. Button, Oil Filter By-Pass Valve Leaf Spring	AO-1000- AO-1000-	
B 430 R B 439 R	Spring, Filter Head By-Pass (Coil)	AO-1000- AO-1000-	
D 793 R	Body, Crank Case Oil Level Cock	AO-1000-	
D 794 R	Plug. Crank Case Oil Level Cock	AO-1000-	
D 2427 R	Screw, Pressure Regulating	AO-1000-	
K 2573 R	Screw, Pressure Regulating. Washer, Oil Filter Bottom Nut.	AO-1000-	
i i			1
			;
en in manager of the			

^{*}Also repairs for Tractors AO-1000-1799 equipped with AA2454 R.

Part Number	NAME AND DESCRIPTION	Serial Number	Plate No.
1469 R A 374 R A 465 R A 1252 R AA 802 R AA 819 R AA 1282 R AA 1283 R B 258 R B 259 R D 392 R D 392 R D 417 R D 1935 R D 2440 R E 2149 R E 2149 R E 2150 R	OIL PIPES AND FITTINGS Coupling, Oil Indicator Pipe Nut, Solder Bushing, Governor Oil Pipe. Body, Solder Bushing, Oil Gauge Pipe to Filter Head Bushing, Oil Indicator Pipe to Governor Case Oil Pipe, Pump Discharge. Oil Pipe, Governor. Oil Pipe, R. H. Main Bearing. Oil Pipe, Indicator. Oil Pipe, Indicator. Nut, Solder Bushing, 1/2", Oil Pump Discharge Pipe. Gland, Solder Bushing, Main Bearing Oil Pipe. Body, Solder Bushing, Main Bearing Oil Pipe. Body, Solder Bushing, Indicator Oil Pipe. Elbow, Oil Pipe, Governor Case to Indicator. Gland, Solder Bushing, Oil Pump Discharge Pipe Body, Solder Bushing, Oil Pump Discharge Pipe Nut, Solder Bushing, Oil Pump Discharge Pipe Nut, Solder Bushing, Main Bearing Oil Pipes Nut, Solder Bushing, Indicator Oil Pipe Gland, Solder Bushing, Indicator Oil Pipe Gland, Solder Bushing, Indicator Oil Pipe. Gland, Solder Bushing, Main Bearing Oil Pipe. Gland, Solder Bushing, Main Bearing Oil Pipe. Gland, Solder Bushing, Indicator Oil Pipe. Gland, Solder Bushing, Indicator Oil Pipe.	AO-1000- AO-1000-	
A 1013 R A 1014 R AA 270 R AA 454 R AA 499 R AA 517 R AA 518 R AA 623 R AA 624 R AA 1322 R AA 1322 R AA 1325 R AA 2064 R *AA 2079 R *AA 2080 R *AA 2080 R *AB 1545 R AC 1079 R AC 1080 R AD 709 R AC 1080 R AD 709 R AC 1080 R AC 1078 R C 2378 R D 392 R D 2122 R E 2149 R E 2149 R E 2150 R	FUEL SYSTEM Cushion, Fuel Tank Front Support Cushion, Fuel Tank Rear Support Strap, Fuel Tank Gasoline Strainer, Complete Filter, Fuel Bail, Fuel Filter Bowl. Nut with Washer, Fuel Filter Adjusting. Screen, Fuel Filter. Gasoline Pipe Fuel Pipe Tank, Fuel Support, Fuel Tank, Front, with Cushion. Support, Fuel Tank, Rear, with Cushion Bowl, Fuel Filter Glass, and Gasket (1 C1777 R and 1 C 1778 R). Fuel Pipe. Gasoline Pipe Three-Way Cock Three-Way Cock Body, Fuel Filter, with Valve. Valve, Fuel Filter Cap, Filler. Indexing Stop, Three-Way Cock Gasket, Fuel Filter Cork Body, Fuel Filter. Body, Solder Bushing, Fuel Pipe Packing Washer. Nut, Solder Bushing, on Gasoline Pipe Nut, Solder Bushing, on Fuel Pipe. Gland, Solder Bushing, on Fuel Pipe. Gland, Solder Bushing, on Gasoline Pipe	AO-1000- AO-1000- AO-1000- AO-1000- AO-1000- AO-1000- AO-1000- AO-1000-1800 AO-1000-1800 AO-1000- AO-1000- AO-1000- AO-1000- AO-1000- AO-1000- AO-1801- AO-1000-	444444444444444444444444444444444444444
A 1631 R A 1632 R A 1684 R A 1708 R A 1714 R AA 1328 R AA 1340 R C 1573 R	Bracket, Hood Clip, R. H Bracket, Hood Clip, L. H Hinge, Front Half, Cowl Dash. Strip, Dash Reinforcing. Hood, Complete. Dash and Tool Box, Complete. Clip, Hood	AO-1000- AO-1000- AO-1744- AO-1000- AO-1000-	5555555

^{*}Also repairs for Tractors AO-1000-1800 equipped with Starting and Lighting Assemblies.

A	Part Iumber	NAME AND DESCRIPTION	Serial Number	
12		COOLING SYSTEM		
192 R Strap, Radiator A0-1000- 432 R Gasket, Radiator Core, Top and Bottom A0-1000- 433 R Gasket, Cylinder Water Pipe Outlet A0-1000- 434 R Gasket, Cylinder Water Pipe A0-1000- 446 R Hose, Upper Water Pipe Hose A0-1000- 448 R Clamp, Lower Water Pipe Hose A0-1000- 448 R Clamp, Upper Water Pipe Hose A0-1000- 448 R Clamp, Upper Water Pipe Hose A0-1000- 448 R Clamp, Upper Water Pipe Hose A0-1000- 932 R Hose, Lower Water Pipe Hose A0-1000- 932 R Hose, Lower Water Pipe A0-1000- 933 R Pipe, Radiator Bottom Outlet A0-1000- 933 R Pipe, Radiator Top A0-1000- 1827 R Tank, Radiator Top A0-1000- 1828 R Side, Radiator, L. H. A0-1000- 1828 R Side, Radiator, L. H. A0-1000- 1828 R Side, Radiator, L. H. A0-1000- 1828 R Side, Radiator Cap A0-1000- 1828 R Side, Radiator Top A0-1000- 1828 R Side, Radiator Top A0-1000- 1828 R Side, Radiator Filler Cap A0-1000- A0-1000- 1828 R Side, Radiator Filler Cap A0-1000- 1828 R Side, Radiator Filler Cap A0-1000-	51 R	Tank Radiator Bottom	AO-1000-	
432		Ctean Dedictor	AU-1000-	
433 E Gasket, Cylinder Water Pipe Outlet. 434 E Agasket, Radiator Water Inlet. 436 E Hose, Upper Water Pipe. 436 E Clamp, Lower Water Pipe Hose. 437 E Gasket, Radiator Water Inlet. 438 E Clamp, Upper Water Pipe Hose. 438 E Clamp, Upper Water Pipe Hose. 439 E Hose, Lower Water Pipe Hose. 430 E Dibow, Radiator Bottom Outlet. 438 E Clamp, Upper Water Pipe Hose. 439 E Pipe, Cylinder Betad Inlet. 430 1000- 433 E Pipe, Cylinder Head Inlet. 430 1000- 433 E Pipe, Cylinder Head Inlet. 430 1000- 433 E Pipe, Cylinder Head Inlet. 430 1000- 432 E Side, Radiator, E. H. 430 1000- 432 E Side, Radiator, E. H. 430 1000- 433 E Pipe, Cylinder Head Inlet. 430 1000- 433 E Pipe, Cylinder Head Inlet. 430 1000- 433 E Pipe, Radiator Cap 434 E Retainer, Gasket. 435 1000- 435 E Pin, Cam Lever Pivot, Radiator Cap 435 E Clamp Bar, Radiator Filler Cap. 436 Clamp, Heat Indicator. 437 E Clamp Heat Indicator. 438 E Clamp Heat Indicator. 439 E Robert Radiator Cap, AO-1000- 439 E Robert Radiator Cap, AO-1000- 430 E Robert Radiator Cap, AO-1000- 431 E Robert Radiator Cap, AO-1000- 432 E Robert Radiator Cap, AO-1000- 433 E Robert Radiator Cap, AO-1000- 441 E Washer, On Shutter Control 401 E Washer, On Shutter Control 402 E Robert Radiator Curtain 402 E Robert Radiator Curtain 403 E Robert Radiator Curtain 404 E Robert Radiator Shutter 405 E Robert Radiator Shutter 407 E Robert Radiator 400-1000- 400-1		Gasket Radiator Core Ton and Bottom	AO-1000-	
448 B. Gasket, Radiator Water Inlet. AO-1000-448 B. Clamp, Lower Water Pipe AO-1000-448 B. Clamp, Lower Water Pipe AO-1000-391 B. Elbow, Radiator Water Inlet AO-1000-393 B. Elbow, Radiator Water Inlet AO-1000-393 B. Pipe, Radiator Bottom Outlet. AO-1000-393 B. Pipe, Radiator Bottom Outlet. AO-1000-393 B. Pipe, Radiator Bottom Outlet. AO-1000-393 B. Pipe, Cylinder Head Inlet. AO-1000-393 B. Pipe, Radiator Cap AO-1000-393 B. Pipe, Radiator Cap AO-1000-393 B. Pipe, Cylinder Pipe, Radiator Cap AO-1000-393 B. Pipe, Radiator Filler Cap. AO-1000-393 B. Pipe, Radiator Filler Cap. AO-1000-393 B. Pipe, Radiator Filler Cap. AO-1000-393 B. AO-1000-393 B. Pipe, Radiator Cupt AO-1000-393 B. AO-1000-393 B	433 R	Gasket Cylinder Water Pipe Outlet	AU-1000-	
448 R. Clamp, Lower Water Pipe Hose. 448 R. Clamp, Lower Water Pipe Hose. 401-100- 931 R. Elbow, Radiator Water Inlet 932 R. Hose, Lower Water Pipe. 40-100- 933 R. Pipe, Radiator Bottom Outlet. 40-100- 933 R. Pipe, Radiator Bottom Outlet. 40-100- 1627 R. Tank, Radiator Top. 1628 R. Side, Radiator, R. H. 40-100- 1629 R. Side, Radiator, R. H. 40-100- 1629 R. Side, Radiator, R. H. 40-100- 1629 R. Side, Radiator, R. H. 40-100- 1634 R. Lever, Cam, Radiator Cap. 40-100- 1635 R. Lever, Cam, Radiator Cap. 40-100- 1636 R. Lever, Cam, Radiator Cap. 40-100- 1637 R. Stud, Filler Cap. Clamp Bar, Radiator, Reller Cap. Clamp Bar, Radiator, Reller Cap. Clamp Heat Indicator. 40-100- 1712 R. Clamp Bar, Radiator Filler Cap. Clamp, Heat Indicator. 40-100- 1712 R. Clamp Bar, Radiator Filler Cap. Core, Radiator. 40-100- 1712 R. Radiator Cap, Ale33 R, with Baffle and Gasket. 40-100- 473 R. Gasket, Radiator Filler Cap. Core, Radiator Cap, Ale33 R, with Baffle and Gasket. 40-100- 473 R. Gasket, Radiator Filler Cap. Core, Radiator Cap, Ale33 R, with Baffle and Gasket. 40-100- 473 R. Gasket, Radiator Filler Cap. Core, Radiator, Ale33 R, with Baffle and Gasket. 40-100- 473 R. Gasket, Radiator Filler Cap. Core, Radiator, Care, Radiator, Ale3222222222222222222222222222222222222	434 R	Gasket Radiator Water Inlet	AO-1000-	
448 B. Clamp, Upper Water Pipe Hose. AO-1000- 931 R. Elbow, Radiator Water Inlet		Hose, Upper Water Pipe	AO-1000-	
931 R. Elbow, Radiator Water Inlet. AO-1000-933 R. Pipe, Radiator Bottom Outlet. AO-1000-933 R. Pipe, Radiator Bottom Outlet. AO-1000-1627 R. Tank, Radiator Top. AO-1000-1627 R. Tank, Radiator Top. AO-1000-1629 R. Side, Radiator, R. H. AO-1000-1623 R. Lever, Cam, Radiator Cap. AO-1000-1635 R. Lever, Cam, Radiator Cap. AO-1000-1636 R. Lever, Cam, Radiator Cap. AO-1000-1637 R. Stud, Filler Cap. AO-1000-1637 R. Stud, Filler Cap. AO-1000-1637 R. Stud, Filler Cap. AO-1000-1638 R. Clamp Bar, Radiator Filler Cap. AO-1000-1638 R. Clamp Bar, Radiator Filler Cap. AO-1000-1712 R. Clamp, Heat Indicator. AO-1000-1712 R. Clamp, Heat Indicator. AO-1000-1712 R. Gasket, Radiator Cap. AO-1000-1712 R. Clamp, Ale38 R. Super Water. AO-1000-1712 R. Gasket, Radiator Cap. AO-1000-1712 R. AO-		Clamp, Lower Water Pipe Hose.	AO-1000-	
1932 E Hose, Lower Water Pipe A0-1000- 233 E Pipe, Radiator Bottom Outlet. A0-1000- 233 E Pipe, Cylinder Head Inlet. A0-1000- 232 R Tipe, Cylinder Head Inlet. A0-1000- 1627 R Tank, Radiator Top. A0-1000- 1628 R Side, Radiator, R. H. A0-1000- 1628 R Side, Radiator, L. H. A0-1000- 1634 R Retainer, Gasket. A0-1000- 1635 R Pin, Cam Lever Pivot, Radiator Cap A0-1000- 1635 R Pin, Cam Lever Pivot, Radiator Cap A0-1000- 1637 R Stud, Filler Cap. A0-1000- 1638 R Clamp Bar, Radiator Filler Cap. A0-1000- 1638 R Clamp Bar, Radiator Filler Cap. A0-1000- 1712 R Clamp, Heat Indicator. A0-1000- 1658 R Core, Radiator. A0-1000- 1658 R Clamp Bar, Radiator Tube A0-1000- 1301 R Radiator Cap, A1633 R, with Baffle and Gasket A0-1000- 1342 R Heat Indicator. A0-1000- 1342 R Heat Indicator. A0-1000- 1342 R Gasket, Radiator Filler Cap A0-1000- 1342 R Gasket, Radiator Tube A0-1000- 1342 R Gasket, Radiator Curtain Roller A0-1000- 1343 R Spring, Radiator Curtain Roller A0-1000- 1344 R Gasket, Radiator Curtain Roller A0-1000- 1345 R Gasket, Radiator Curtain Roller A0-1000- 1348 R Gasket, Radiator Curtain Roller A0-1000- 1349 R Washer, Control Lever Spring A0-1000- 1349 R Washer, Control Rod A0-1000- 1350 R Radiator Curtain Roller A0-1000- 1351 R Gasket, Radiator Curtain Roller A0-1000- 1352 R Gasket, Radiator Sutter Control Shaft A0-1000- 1353 R Gasket, Radiator Sutter Control Lever A0-1000- 1354 R Gasket, Radiator Sutter Control Shaft A0-1000- 1355 R Gasket, Radiator Sutter Control Lever A0-1000- 1356 R Gasket, Radiator Sutter Control Lever A0-1000- 1356 R Gasket, Radiator Sutter Control Lever A0-1000- 1357 R Gasket, Radiator A0-1000- 1358 R Gasket, Radiator A0-1000- 1358 R Gasket, Radiator A0-1000- 1359 R Gasket, Radiator A0-1000- 1350 R Gasket, Radiator A0-1000- 1351 R Gasket, Radiator A0-100		Clamp, Upper Water Pipe Hose.	AO-1000-	
233 B Pipe, Radiator Bottom Outlet. AO-1000-1933 B Pipe, Cylinder Head Inlet. AO-1000-1628 R Pipe, Cylinder Head Inlet. AO-1000-1628 R Side, Radiator Dop. AO-1000-1628 R Side, Radiator, R. H. AO-1000-1628 B Side, Radiator, L. H. AO-1000-1634 B Retainer, Gasket AO-1000-1635 B Lever, Cam, Radiator Cap AO-1000-1636 B Pin, Cam Lever Pivot, Radiator Cap AO-1000-1636 B Pin, Cam Lever Pivot, Radiator Cap AO-1000-1638 B Clamp Bar, Radiator Filler Cap AO-1000-1638 B Clamp Bar, Radiator Filler Cap AO-1000-1638 B Clamp Bar, Radiator Filler Cap AO-1000-1636 B Pipe, A364 B Upper Water AO-1000-1340 B Reat Indicator AO-1000-1342 B Reat Indicator AO-1000-1342 B Reat Indicator Tube AO-1000-1342 B Reat Indicator Curtain Roller AO-1000-1342 B Reat Indicator Tutain Roller AO-1000-1341 B Reat Indicator Curtain AO-1000-1341 B Reat Indicator AO-1000-		Elbow, Radiator Water Inlet	AO-1000-	
933 E Pipe, Cylinder Head Inlet.		Hose, Lower Water Pipe		
1627 R Tank, Radiator Top. AO-1000-1629 R Side, Radiator, R. H. AO-1000-1629 R Side, Radiator, R. H. AO-1000-1629 R Side, Radiator, Cap. AO-1000-1638 R Retainer, Gasket AO-1000-1638 R Pin, Carl Lever Pivot, Radiator Cap. AO-1000-1638 R Pin, Carl Lever Pivot, Radiator Cap. AO-1000-1638 R Clamp Bar, Radiator Filler Cap. AO-1000-1638 R Clamp Bar, Radiator Filler Cap. AO-1000-1638 R Clamp Bar, Radiator Filler Cap. AO-1000-1638 R Clamp, Heat Indicator. AO-1000-1656 R Pipe, A545 R, Upper Water AO-1000-1656 R Pipe, A545 R, Upper Water AO-1000-1342 R Heat Indicator AO-1000-1473 R Gasket, Radiator Filler Cap AO-1000-1473 R Gasket, Radiator Filler Cap AO-1000-1473 R Gasket, Radiator Curtain AO-1000-1629 R Washer on Radiator Curtain Roller AO-1000-1629 R Washer on Radiator Curtain Roller AO-1000-1629 R Washer, Control Lever Spring AO-1000-1629 R Washer, Control Lever Spring AO-1000-1629 R Washer, Control Lever Spring AO-1000-1629 R Washer, Control Rod AO-1000-1620 R Roller, Radiator Curtain AO-1000-1620 R Roller, Roller Control Rod AO-1000-1620 R Roller, Roller Control Rod AO-1000-1620 R Roller		Pipe, Radiator Bottom Outlet	AO-1000-	
1628 R Side, Radiator, R. H. AO-1000- 1634 R Retainer, Gasket AO-1000- 1635 R Lever, Cam, Radiator Cap AO-1000- 1636 R Pin, Cam Lever Pivot, Radiator Cap AO-1000- 1637 R Stud, Filler Cap AO-1000- 1638 R Clamp Bar, Radiator Filler Cap AO-1000- 1638 R Clamp Bar, Radiator Filler Cap AO-1000- 1712 R Clamp, Heat Indicator AO-1000- 1712 R Core, Radiator AO-1000- 1712 R Cap AS45 R, Upper Water AO-1000- 1712 R Radiator Cap AG2 R AO-1000- 1712 R Casket, Radiator Filler Cap AO-1000- 1712 R Casket, Radiator Filler Cap AO-1000- 1712 R Casket, Radiator Filler Cap AO-1000- 1712 R Collip, on Heat Indicator Tube AO-1767- RADIATOR GUARD, CURTAIN, SHUTTER AND SHUTTER		Tonk Padiator Ton	AO-1000-	
1629 R Side, Radiator, L. H. AO-1000- 1635 R Lever, Cam, Radiator Cap AO-1000- 1635 R Lever, Cam, Radiator Cap AO-1000- 1636 R Pin, Cam Lever Pivot, Radiator Cap AO-1000- 1637 R Stud, Filler Cap AO-1000- 1638 R Clamp Bar, Radiator Filler Cap AO-1000- 1638 R Clamp Bar, Radiator Filler Cap AO-1000- 1639 R Core, Radiator AO-1000- 1636 R Core, Radiator AO-1000- 1640 R Core, Radiator AO-1000- 1651 R Pipe, A845 R, Upper Water AO-1000- 1641 R Radiator Cap, A1633 R, with Baffle and Gasket AO-1000- 1342 R Heat Indicator AO-1000- 1432 R Heat Indicator Tube AO-1000- 1432 R Control Curtain AO-1000- 1432 R Washer, Control Lever Spring AO-1000- 142 R Washer, Control Lever Spring AO-1000- 142 R Roller, Radiator Curtain AO-1000- 142 R Roller, Radiator Curtain AO-1000- 142 R Roller, Radiator Curtain AO-1000- 142 R Washer, on Shutter Control Shaft AO-1000- 1556 R Washer, on Shutter Control Shaft AO-1000- 1756 R Shaft, Shutter Control Rod AO-1000- 1756 R Spring, Radiator Shutter Control Lever AO-1000- 1756 R Spring, Radiator Shutter Control Lever AO-1000- 1756 R Spring, Shutter AO-1000- 1757 R Rod, Shutter Control Rod AO-1000- 1758 R Spring, Shutter AO-1000- 1759 R Solt, Shutter AO-1000- 1750 R Spring, Shutter AO-1000- 1751 R Rod, Shutter Bar to Shutter AO-1000- 1752 R Spring, Shutter AO-1000- 1752 R Spring, Shutter AO-1000- 1753 R Spring, Shutter AO-1000- 1754 R Rod, Shutter Bada and Pivot Pin AO-1000- 1752 R Spring Bar and Stud AO-1000- 1752 R Spring Bar and Stud AO-1000- 1752 R Shutter Blade and Pivot Pin AO-1000- 1752 R Shutter Blade and Pivot Pin AO-1744- 1752 R Shutter Blade and Pivot Pin AO-1744- 1753 R Shutter Blade and Pivot Pin AO-1744- 1753 R Shutter Blade and Pivot Pin		Side Rediator R H	AO-1000-	
1634 R		Cida Dadinton I. H	AU-1000-	
1637 R Stud, Filler Cap. A0-1000- 1712 R Clamp, Heat Indicator A0-1000- 396 R Core, Radiator A0-1000- 655 E Pipe, A845 R, Upper Water A0-1000- 1301 R Radiator Cap, A1633 R, with Baffle and Gasket A0-1000- 1342 R Heat Indicator A0-1000- 473 R Gasket, Radiator Filler Cap A0-1000- 2216 R Clip, on Heat Indicator Tube A0-1767- RADIATOR GUARD, CURTAIN, SHUTTER AND SHUTTER CONTROLS Spring, Radiator Curtain A0-1000- 1829 R Washer on Radiator Curtain Roller A0-1000- 1829 R Washer, Control Lever Spring A0-1000- 1829 R Clip, Radiator Curtain A0-1000- 1820 R Clip, Radiator Curtain A0-1000- 1821 R Clip, Radiator Curtain A0-1000- 1822 R Clip, Radiator Curtain A0-1000- 1823 R Washer, on Shutter Control Shaft A0-1000- 241 R Washer, on Shutter Control Shaft A0-1000- 241 R Washer, on Shutter Control Shaft A0-1000- 242 R Clip, Radiator Shutter Control Shaft A0-1000- 243 R Clip, Shutter Control Rod A0-1000- 244 R Washer, on Shutter Control Lever A0-1000- 1785 R Spring, Radiator Shutter Control Lever A0-1000- 1786 R Shaft, Shutter Control Rod A0-1000- 1787 R Rod, Shutter Control Rod A0-1000- 1788 R Sing, Radiator Shutter A0-1000- 1853 R Washer on Bell Crank to Operating Link A0-1000- 1865 R Rivet, Operating Bar to Shutter A0-1000- 1867 R Spring, Shutter A0-1000- 1868 R Spring, Shutter A0-1000- 1869 R Spring, Shutter A0-1000- 1860 R Spring, Shutter A0-1000- 1861 R Spring, Shutter A0-1000- 1862 R Guard, Radiator A0-1000- 1863 R Spring, Shutter A0-1000- 1864 R Sivet, Operating Bar to Shutter A0-1000- 1865 R Spring, Shutter A0-1000- 1866 R Spring, Shutter A0-1000- 1867 R Spring, Shutter A0-1000- 1868 R Spring, Shutter A0-1000- 1869 R Spring, Shutter A0-1000- 1860 R Spring, Shutter A0-1000- 1861 R Spring, Shutter A0-1000- 1862 R Spring, Shu		Retainer Gasket	AO-1000-	
1637 R Stud, Filler Cap. A0-1000- 1712 R Clamp, Heat Indicator A0-1000- 396 R Core, Radiator A0-1000- 655 E Pipe, A845 R, Upper Water A0-1000- 1301 R Radiator Cap, A1633 R, with Baffle and Gasket A0-1000- 1342 R Heat Indicator A0-1000- 473 R Gasket, Radiator Filler Cap A0-1000- 2216 R Clip, on Heat Indicator Tube A0-1767- RADIATOR GUARD, CURTAIN, SHUTTER AND SHUTTER CONTROLS Spring, Radiator Curtain A0-1000- 1829 R Washer on Radiator Curtain Roller A0-1000- 1829 R Washer, Control Lever Spring A0-1000- 1829 R Clip, Radiator Curtain A0-1000- 1820 R Clip, Radiator Curtain A0-1000- 1821 R Clip, Radiator Curtain A0-1000- 1822 R Clip, Radiator Curtain A0-1000- 1823 R Washer, on Shutter Control Shaft A0-1000- 241 R Washer, on Shutter Control Shaft A0-1000- 241 R Washer, on Shutter Control Shaft A0-1000- 242 R Clip, Radiator Shutter Control Shaft A0-1000- 243 R Clip, Shutter Control Rod A0-1000- 244 R Washer, on Shutter Control Lever A0-1000- 1785 R Spring, Radiator Shutter Control Lever A0-1000- 1786 R Shaft, Shutter Control Rod A0-1000- 1787 R Rod, Shutter Control Rod A0-1000- 1788 R Sing, Radiator Shutter A0-1000- 1853 R Washer on Bell Crank to Operating Link A0-1000- 1865 R Rivet, Operating Bar to Shutter A0-1000- 1867 R Spring, Shutter A0-1000- 1868 R Spring, Shutter A0-1000- 1869 R Spring, Shutter A0-1000- 1860 R Spring, Shutter A0-1000- 1861 R Spring, Shutter A0-1000- 1862 R Guard, Radiator A0-1000- 1863 R Spring, Shutter A0-1000- 1864 R Sivet, Operating Bar to Shutter A0-1000- 1865 R Spring, Shutter A0-1000- 1866 R Spring, Shutter A0-1000- 1867 R Spring, Shutter A0-1000- 1868 R Spring, Shutter A0-1000- 1869 R Spring, Shutter A0-1000- 1860 R Spring, Shutter A0-1000- 1861 R Spring, Shutter A0-1000- 1862 R Spring, Shu		Lever, Cam. Radiator Cap	AO-1000-	
1637 R Stud, Filler Cap. A0-1000- 1712 R Clamp, Heat Indicator A0-1000- 396 R Core, Radiator A0-1000- 655 E Pipe, A845 R, Upper Water A0-1000- 1301 R Radiator Cap, A1633 R, with Baffle and Gasket A0-1000- 1342 R Heat Indicator A0-1000- 473 R Gasket, Radiator Filler Cap A0-1000- 2216 R Clip, on Heat Indicator Tube A0-1767- RADIATOR GUARD, CURTAIN, SHUTTER AND SHUTTER CONTROLS Spring, Radiator Curtain A0-1000- 1829 R Washer on Radiator Curtain Roller A0-1000- 1829 R Washer, Control Lever Spring A0-1000- 1829 R Clip, Radiator Curtain A0-1000- 1820 R Clip, Radiator Curtain A0-1000- 1821 R Clip, Radiator Curtain A0-1000- 1822 R Clip, Radiator Curtain A0-1000- 1823 R Washer, on Shutter Control Shaft A0-1000- 241 R Washer, on Shutter Control Shaft A0-1000- 241 R Washer, on Shutter Control Shaft A0-1000- 242 R Clip, Radiator Shutter Control Shaft A0-1000- 243 R Clip, Shutter Control Rod A0-1000- 244 R Washer, on Shutter Control Lever A0-1000- 1785 R Spring, Radiator Shutter Control Lever A0-1000- 1786 R Shaft, Shutter Control Rod A0-1000- 1787 R Rod, Shutter Control Rod A0-1000- 1788 R Sing, Radiator Shutter A0-1000- 1853 R Washer on Bell Crank to Operating Link A0-1000- 1865 R Rivet, Operating Bar to Shutter A0-1000- 1867 R Spring, Shutter A0-1000- 1868 R Spring, Shutter A0-1000- 1869 R Spring, Shutter A0-1000- 1860 R Spring, Shutter A0-1000- 1861 R Spring, Shutter A0-1000- 1862 R Guard, Radiator A0-1000- 1863 R Spring, Shutter A0-1000- 1864 R Sivet, Operating Bar to Shutter A0-1000- 1865 R Spring, Shutter A0-1000- 1866 R Spring, Shutter A0-1000- 1867 R Spring, Shutter A0-1000- 1868 R Spring, Shutter A0-1000- 1869 R Spring, Shutter A0-1000- 1860 R Spring, Shutter A0-1000- 1861 R Spring, Shutter A0-1000- 1862 R Spring, Shu		Pin. Cam Lever Pivot, Radiator Cap	AO-1000-	
Clamp Bar, Radiator Filler Cap. AO-1000-			AO-1000-	
1712 R Clamp, Heat Indicator		Clamp Bar, Radiator Filler Cap.,	AO-1000-	
Pipe, A845 R, Upper Water		Clamp Heat Indicator		
1301 E		Core, Radiator.	AO-1000-	
Heat Indicator		Pipe, A845 R, Upper Water	AO-1000-	
A73 E Gasket, Radiator Filler Cap A0-1000-		Radiator Cap, A1633 R, with Baile and Gasket	AO-1000-	
Clip, on Heat Indicator Tube. AO-1767-		Heat Indicator.	AO-1000-	
RADIATOR GUARD, CURTAIN, SHUTTER AND SHUTTER CONTROLS Spring, Radiator Curtain. AO-1000-1 AO-1000-1 Washer on Radiator Curtain Roller. AO-1000-1 Washer, Control Lever Spring. AO-1000-1 AO-1000		Clin on Heat Indicator Tube	AO-1767-	
Spring, Radiator Curtain. A0-1000-1	2210 15	- '		
Washer on Radiator Curtain Roller		CONTROLS		
Washer, Control Lever Spring. AO-1000-182 R Roller, Radiator Curtain. AO-1000-1 189 R Coller, Radiator Curtain. AO-1000-1 189 R Coller, Radiator Curtain. AO-1000-1 189 R Coller, Radiator Curtain. AO-1000-1 180 R Washer, on Shutter Control Shaft AO-1000-1 186 R Washer, on Shutter Control Shaft AO-1000-1 1785 R Washer, on Shutter Control Lever AO-1000-1 1785 R Shaft, Shutter Control Lever AO-1000-1 1785 R Shaft, Shutter Control AO-1000-1 1796 R Shaft, Shutter Control AO-1000-1 1797 R Shaft, Shutter Control AO-1000-1 1853 R Rivet, Bell Crank and Stud AO-1000-1 1855 R Rivet, Operating Bar to Shutter AO-1000-1 1856 R Rivet, Operating Bar to Shutter AO-1000-1 1856 R Rivet, Operating Bar to Shutter AO-1000-1 1857 R Link, Bell Crank Operating AO-1000-1 1857 R Link, Bell Crank Operating AO-1000-1 1999 R Spring, Shutter AO-1000-1 1999 R Spring, Shutter AO-1000-1 1293 R Guard, Radiator AO-1000-1 1429 R Guard, Radiator AO-1000-1 1429 R Guard, Radiator AO-1000-1 1521 R Bell Crank Bracket and Stud AO-1000-1 1521 R Bell Crank and Bushing AO-1000-1 1522 R Bell Crank and Bushing AO-1000-1 1523 R Retainer and Bearing Bar AO-1000-1 1524 R Operating Bar and Stud AO-1000-1 1525 R Retainer and Bearing Bar AO-1000-1 1526 R Retainer and Bearing Bar AO-1000-1 1527 R Retainer and Bearing Bar AO-1000-1 1528 R Retainer and Bearing Strip AO-1744-1725 R Shutter Blade and Pivot Pin AO-1744-1726 R Shutter Blade and Pivot Pin AO-1744-1727 R Operating Bar and Stud AO-1744-1728 R Shutter Radiator AO-1744-1		Spring, Radiator Curtain.		
Washer, Control AO-1000-182		Washer on Radiator Curtain Roller		
182 R Roller, Radiator Curtain. AO-1000-1 189 R Clip, Radiator Curtain. AO-1000-1 241 R Washer, on Shutter Control Shaft AO-1000-1 185 R Washer, on Shutter Control Shaft AO-1000-1 1785 R Washer, on Shutter Control Shaft AO-1000-1 1796 R Clip, Shutter Control Rod. AO-1000-1 1796 R Shaft, Shutter Control AO-1000-1 1797 R Rod, Shutter Control AO-1000-1 1853 R Washer on Bell Crank and Stud. AO-1000-1 1854 R Rivet, Operating Bar to Shutter. AO-1000-1 1855 R Rivet, Operating Bar to Shutter. AO-1000-1 1856 R Spring, Shutter. AO-1000-1 1857 R Link, Bell Crank Operating. AO-1000-1 1858 R Spring, Shutter. AO-1000-1 1899 R Spring, Shutter. AO-1000-1 1293 R Curtain, Radiator AO-1000-1 1293 R Guard, Radiator. AO-1000-1 1429 R Guard, Radiator. AO-1000-1 1521 R Shutter, Radiator. AO-1000-1 1522 R Shutter Blade and Stud. AO-1000-1 1523 R Shutter Blade and Pivot Pin. AO-1000-1 1524 R Coperating Bar AO-1000-1 1525 R Trame and Bearing Bar AO-1000-1 1526 R Trame and Bearing Bar AO-1000-1 1727 R Coperating Bar and Stud. AO-1744-1727 R 1728 R Shutter Blade and Pivot Pin. AO-1744-1728 R 1729 R Coperating Link and Spring Clip. AO-1744-1728 R 1729 R Coperating Link and Spring Clip. AO-1744-1728 R 1729 R Coperating Link and Spring Clip. AO-1744-1724 1729 R Coperating Link and Spring Clip. AO-1744-1725 1729 R Coperating Link and Spring Clip. AO-1744-1728 1729 R Coperating Link and Spring Clip. AO-1744-1728 1729 R Coperating Link and Spring Clip. AO-1744-1744-1744-1744-1744-1744-1744-174		Washer, Control Lever Spring		
189 R Clip, Radiator Curtain. AO-1000-1241 R Washer, on Shutter Control Shaft AO-1000-1225 R Washer, on Shutter Control Shaft AO-1000-1795 R Clip, Shutter Control Rod AO-1000-1796 R Shaft, Shutter Control Lever AO-1000-1796 R Shaft, Shutter Control AO-1000-1797 R AO-		Deller Bedieter Custoin	AO-1000-1214	
241 R Washer, on Shutter Control Shaft AO-1000- 1225 R Clip, Shutter Control Rod. AO-1000- 1785 R Spring, Radiator Shutter Control Lever AO-1000- 1797 R Shaft, Shutter Control AO-1000- 1853 R Washer on Bell Crank and Stud. AO-1000- 1854 R Rivet, Bell Crank to Operating Link. AO-1000- 1855 R Rivet, Operating Bar to Shutter. AO-1000- 1856 R Spring, Shutter. AO-1000- 1857 R Link, Bell Crank Operating. AO-1000-1 1899 R Spring, Shutter. AO-1000-1 1999 R Spring, Shutter. AO-1000-1 1293 R Guard, Radiator. AO-1000-1 1429 R Guard, Radiator. AO-1000-1 1521 R Bell Crank Bracket and Stud. AO-1000-1 1522 R Bell Crank Bracket and Stud. AO-1000-1 1523 R Shutter Blade and Pivot Pin. AO-1000-1 1523 R Retainer and Bearing Bar AO-1000-1 1523 R Retainer and Bearing Bar AO-1000-1		Clin Pediator Curtain	AO-1000-1214	
586 R Washer, on Shutter Control Shaft AO-1000-1705 1225 R Clip, Shutter Control Rod. AO-1000-1706 1785 R Spring, Radiator Shutter Control. AO-1000-1707 1797 R Rod, Shutter Control. AO-1000-1700-1707 1853 R Washer on Bell Crank and Stud. AO-1000-1700-1700-1700-1700-1700-1700-170		Washer on Shutter Control Shaft	AU-1000-	
1225 R Clip, Shutter Control Rod AO-1000-		Washer on Shutter Control Shaft	AU-1000-	
1785 R Spring, Radiator Shutter Control Lever AO-1000-		Oli Olivette Control Dod	A ()— ()()()—	
1796 R Shaft, Shutter Control AO-1000- 1797 R Rod, Shutter Control AO-1000- 1853 R Washer on Bell Crank and Stud AO-1000- 1854 R Rivet, Bell Crank to Operating Link AO-1000- 1855 R Rivet, Operating Bar to Shutter AO-1000- 1857 R Link, Bell Crank Operating AO-1000- 1858 R Curtain, Radiator AO-1000- 1293 R Guard, Radiator AO-1000- 1429 R Guard, Radiator AO-1000- 1424 R Shutter, Radiator AO-1000- 1521 R Bell Crank Bracket and Stud AO-1000- 1522 R Bell Crank and Bushing AO-1000- 1523 R Shutter Blade and Pivot Pin AO-1000- 1524 R Operating Bar and Stud AO-1000- 1525 R Top Tie Bar and Bearing Bar AO-1000- 1528 R Top Tie Bar and Bearing Bar AO-1000- 1723 R Retainer and Bearing Strip AO-1744- 1726 R Shutter Blade and Pivot Pin AO-1744- 1727 R Operating Bar and Stud AO-1744- 1728 R Bell Crank and Bushing AO-1744- 1729 R Operating Link and Spring Clip AO-1744- 1723 R Shutter, Radiator AO-1744- 1723 R Shutter, Radiator AO-1744- 1723 R Shutter, Radiator AO-1744- 1725 R Operating Link and Spring Clip AO-1744- 1726 R Shutter, Radiator AO-1744- 1727 R Operating Link and Spring Clip AO-1744- 1728 R Shutter, Radiator AO-1744- 1729 R Operating Link and Spring Clip AO-1744- 1725 R Curad Padiator AO-1744- 1726 R Shutter, Radiator AO-1744- 1727 R Operating Link and Spring Clip AO-1744- 1728 R Curad Padiator AO-1744- 1729 R Operating Link and Spring Clip AO-1744- 1725 R Curad Padiator AO-1744- AO	1785 R	Spring Radiator Shutter Control Lever	AU-1000-	
1854 R Rivet, Bell Crank to Operating Link. AO-1000-1000-1000-1000-1000-1000-1000-10		Chaft Chatten Control	WO-1000-	
1854 R Rivet, Bell Crank to Operating Link. AO-1000-1000-1000-1000-1000-1000-1000-10		Rod, Shutter Control.	AO-1000- AO-1000-1743	
1855 R Rivet, Operating Bar to Shutter. AO-1000-1 1856 R Spring, Shutter. AO-1000-1 1857 R Link, Bell Crank Operating. AO-1000-1 1999 R Spring, Shutter. AO-1000-1 325 R Curtain, Radiator. AO-1000-1 1293 R Guard, Radiator. AO-1215-1 1429 R Guard, Radiator. AO-1000-1 1424 R Shutter, Radiator. AO-1000-1 1521 R Bell Crank Bracket and Stud. AO-1000-1 1522 R Bell Crank and Bushing. AO-1000-1 1523 R Shutter Blade and Pivot Pin. AO-1000-1 1524 R Operating Bar and Stud. AO-1000-1 1525 R Top Tie Bar and Bearing Bar. AO-1000-1 1723 R Retainer and Bearing Strip. AO-1744- 1726 R Shutter Blade and Pivot Pin. AO-1744- 1728 R Bell Crank and Bushing. AO-1744- 1728 R Bell Crank and Bushing. AO-1744- 1729 R Operating Link and Spring Clip. AO-1744- 1723 R		Washer on Bell Crank and Stud	AO-1000-1140	
1856 R Spring, Shutter AO-1000-1		Rivet, Bell Crank to Operating Link	AO-1000-	
1857 R Link, Bell Crank Operating. AO-1744- 1999 R Spring, Shutter. AO-1000-1 325 R Curtain, Radiator. AO-1000-1 1293 R Guard, Radiator. AO-1215-1 1442 R Guard, Radiator. AO-1000-1 1521 R Bell Crank Bracket and Stud. AO-1000-1 1522 R Bell Crank and Bushing. AO-1000-1 1523 R Shutter Blade and Pivot Pin. AO-1000-1 1524 R Operating Bar and Stud. AO-1000-1 1525 R Trame and Bearing Bar. AO-1000-1 1528 R Top Tie Bar and Bearing Bar. AO-1744- 1723 R Retainer and Bearing Strip. AO-1744- 1725 R Shutter Blade and Pivot Pin. AO-1744- 1728 R Bell Crank and Bushing. AO-1744- 1728 R Bell Crank and Bushing. AO-1744- 1729 R Operating Link and Spring Clip. AO-1744- 1723 R Shutter, Radiator. AO-1744- 1725 R Cunned Pediator. AO-1744-		Chains Shutton	AO-1000-1743	
1999 R Spring, Shutter. AO-1744- 325 R Curtain, Radiator AO-1000-1 1293 R Guard, Radiator. AO-1215-1 1442 R Shutter, Radiator. AO-1000-1 1521 R Bell Crank Bracket and Stud AO-1000-1 1622 R Bell Crank and Bushing. AO-1000-1 1523 R Shutter Blade and Pivot Pin. AO-1000-1 1627 R Frame and Bearing Bar AO-1000-1 1627 R Frame and Bearing Bar AO-1000-1 1528 R Top Tie Bar and Bearing Strip AO-1744- 1723 R Retainer and Bearing Strip AO-1744- 1726 R Shutter Blade and Pivot Pin. AO-1744- 1728 R Bell Crank and Bushing. AO-1744- 1728 R Bell Crank and Bushing. AO-1744- 1729 R Operating Link and Spring Clip. AO-1744- 1723 R Shutter, Radiator AO-1744- 1733 R Shutter, Radiator AO-1744- 1725 R Cupad Padiator AO-1744-		Timb Roll Crank () perating	V20-1000-1140	
325 E Curtain, Radiator AO-1000-1 1293 E Guard, Radiator AO-1000-1 4229 E Guard, Radiator AO-1215-1 444 E Shutter, Radiator AO-1000-1 1521 E Bell Crank Bracket and Stud AO-1000-1 1522 E Shutter Blade and Pivot Pin AO-1000-1 1523 E Shutter Blade and Pivot Pin AO-1000-1 1524 E Operating Bar and Stud AO-1000-1 1527 E Frame and Bearing Bar AO-1000-1 1528 E Top Tie Bar and Bearing Bar AO-1000-1 1723 E Retainer and Bearing Strip AO-1744-1726 E Shutter Blade and Pivot Pin AO-1744-1727 E Operating Bar and Stud AO-1744-1728 R 1728 E Bell Crank and Bushing AO-1744-1729 E Operating Link and Spring Clip AO-1744-1725 E Shutter, Radiator AO-1744-1725 E Cupad Bediator AO-1744-1725		Spring Shutter	AO-1744-	
1293 R Guard, Radiator AO-1000-1 1429 R Guard, Radiator AO-1215-1 1444 R Shutter, Radiator AO-1000-1 1521 R Bell Crank Bracket and Stud AO-1000-1 1522 R Bell Crank and Bushing AO-1000-1 1523 R Shutter Blade and Pivot Pin AO-1000-1 1524 R Operating Bar and Stud AO-1000-1 1527 R Frame and Bearing Bar AO-1000-1 1528 R Top Tie Bar and Bearing Bar AO-1000-1 1723 R Retainer and Bearing Strip AO-1744- 1726 R Shutter Blade and Pivot Pin AO-1744- 1727 R Operating Bar and Stud AO-1744- 1728 R Bell Crank and Bushing AO-1744- 1729 R Operating Link and Spring Clip AO-1744- 1733 R Shutter, Radiator AO-1744- 1733 R Shutter, Radiator AO-1744- 1735 R Cound Padiator AO-1744-		Curtain Padiator	AU-1000-1214	
1429 R Guard, Radiator. AO-1216-1 1444 R Shutter, Radiator. AO-1000-1 1521 R Bell Crank Bracket and Stud. AO-1000-1 1522 R Bell Crank and Bushing. AO-1000-1 1523 R Shutter Blade and Pivot Pin. AO-1000-1 1524 R Operating Bar and Stud. AO-1000-1 1527 R Frame and Bearing Bar AO-1000-1 1528 R Top Tie Bar and Bearing Bar AO-1744- 1723 R Retainer and Bearing Strip AO-1744- 1726 R Shutter Blade and Pivot Pin. AO-1744- 1727 R Operating Bar and Stud. AO-1744- 1728 R Bell Crank and Bushing. AO-1744- 1729 R Operating Link and Spring Clip. AO-1744- 1733 R Shutter, Radiator AO-1744- 1725 Cupad Pediator AO-1744-		Guard, Radiator	AO-1000-1214	
1444 R Shutter, Radiator AO-1000-1 1521 R Bell Crank Bracket and Stud AO-1000-1 1522 R Bell Crank and Bushing AO-1000-1 1523 R Shutter Blade and Pivot Pin AO-1000-1 1524 R Operating Bar and Stud AO-1000-1 1525 R Frame and Bearing Bar AO-1000-1 1528 R Top Tie Bar and Bearing Bar AO-1744- 1723 R Retainer and Bearing Strip AO-1744- 1726 R Shutter Blade and Pivot Pin AO-1744- 1727 R Operating Bar and Stud AO-1744- 1728 R Bell Crank and Bushing AO-1744- 1729 R Operating Link and Spring Clip AO-1744- 1733 R Shutter, Radiator AO-1744- 1725 Cupad Pediator AO-1744-		Cuand Dadiator	AO-1215-1743	
1521 R Bell Crank Bracket and Stud. AO-1000-1 1522 R Bell Crank and Bushing. AO-1000-1 1523 R Shutter Blade and Pivot Pin. AO-1000-1 1524 R Operating Bar and Stud. AO-1000-1 1525 R Top Tie Bar and Bearing Bar AO-1000-1 1723 R Retainer and Bearing Strip AO-1744- 1726 R Shutter Blade and Pivot Pin. AO-1744- 1727 R Operating Bar and Stud. AO-1744- 1728 R Bell Crank and Bushing. AO-1744- 1729 R Operating Link and Spring Clip. AO-1744- 1733 R Shutter, Radiator AO-1744- 1735 R Cound Padiator AO-1744- 1735 R Cound Padiator AO-1744- 1736 R Cound Padiator AO-1744- 1737 R Cound Padiator AO-1744- 1738 R Cound Padiator AO-1744- 1739 R Cound Padiator AO-1744- 1739 R Cound Padiator AO-1744- 1730 R Cound Padiator AO-1744- 1731 R Cound Padiator AO-1744- 1732 R Cound Padiator AO-1744- 1733 R Shutter, Radiator AO-1744- 1734 R Cound Padiator AO-1744- 1735 R Cound Padiator AO-1744- 1735 R Cound Padiator AO-1744- 1736 R Cound Padiator AO-1744- 1737 R Cound Padiator AO-1744- 1738 R Cound Padiator AO-1744- 1739 R Cound Padiator AO-1744- 1739 R Cound Padiator AO-1744- 1730 R Cound Padiator AO-1744- 1731 R Cound Padiator AO-1744- 1732 R Cound Padiator AO-1744- 1733 R Cound Padiator AO-1744- 1734 R Cound Padiator AO-1744- 1735 R Cound Padiator AO-1744- 1735 R Cound Padiator AO-1744- 1735 R AO-1744- AO-1744- 1735 R AO-1744- AO-1744- 1735 R AO-1744- 1735 R AO-1744- AO-1744- AO-1744- 1735 R AO-1744- AO-1744- AO-1744-		Chutten Padiaton	AU-1000-1740	
1523 R		Roll Crank Bracket and Stild	WO-IOOO-II &O	
1524 R Operating Bar and Stud. AO-1000-1 1527 R Frame and Bearing Bar AO-1000-1 1528 R Top Tie Bar and Bearing Bar AO-1000-1 1723 R Retainer and Bearing Strip AO-1744- 1726 R Shutter Blade and Pivot Pin. AO-1744- 1727 R Operating Bar and Stud. AO-1744- 1728 R Bell Crank and Bushing. AO-1744- 1729 R Operating Link and Spring Clip. AO-1744- 1733 R Shutter, Radiator AO-1744- 1735 R Cound Pediator AO-1744- 1735 R AO-1744- AO-1744- AO-1744- 1735 R AO-1744- AO-1744- AO-1744- 1735 R AO-1744-		Bell Crank and Busning.	AO-1000-1743 AO-1000-1743	
1527 R Frame and Bearing Bar AO-1000-1 1628 R Top Tie Bar and Bearing Bar AO-1000-1 1723 R Retainer and Bearing Strip AO-1744- 1726 R Shutter Blade and Pivot Pin AO-1744- 1727 R Operating Bar and Stud AO-1744- 1728 R Bell Crank and Bushing AO-1744- 1729 R Operating Link and Spring Clip AO-1744- 1733 R Shutter, Radiator AO-1744- 1735 R County, Radiator AO-1744- AO-1744- AO-1744-		Shutter Blade and Pivot Pin	AO-1000-1743	
1528 R Top Tie Bar and Bearing Bar AO-1004-1 1723 R Retainer and Bearing Strip AO-1744-1 1726 R Shutter Blade and Pivot Pin. AO-1744-1 1727 R Operating Bar and Stud. AO-1744-1 1728 R Bell Crank and Bushing. AO-1744-1 1729 R Operating Link and Spring Clip. AO-1744-1 1733 R Shutter, Radiator AO-1744-1 1725 R Cound Pediator AO-1744-1		Uperating Dar and Stud	AO-1000-1748	
1723 R Retainer and Bearing Strip AO-1744- AO-1		Ton Tie Bar and Bearing Bar	AU-1000-1743	
1726 R Shutter Blade and Pivot Pin. AO-1744- 1727 R Operating Bar and Stud. AO-1744- 1728 R Bell Crank and Bushing. AO-1744- 1729 R Operating Link and Spring Clip. AO-1744- 1733 R Shutter, Radiator. AO-1744- 1725 R Guard Padiator. AO-1744-		Poteings and Rearing Strip	AO-1744-	
1727 R Operating Bar and Stud AO-1744- 1728 R Bell Crank and Bushing AO-1744- 1729 R Operating Link and Spring Clip AO-1744- 1733 R Shutter, Radiator AO-1744- 1725 R Guard Padiator AO-1744-		Shutter Blade and Pivot Pin	AU-1744-	
1728 R Bell Crank and Bushing. AO-1744- 1729 R Operating Link and Spring Clip. AO-1744- 1733 R Shutter, Radiator. AO-1744- 1725 R Guard Padiator. AO-1744-		One-time Depend Stud	A()-1/44-	
1733 R Shutter, Radiator AO-1744-	1728 R	Bell Crank and Bushing	AU-1744-	
1733 R Shutter, Radiator AO-1744-	1729 R	Operating Link and Spring Clip.	AU-1744-	
. 1735 R Guard, Radiator		Shutton Radiator	WO-1144-	
		Guard, Radiator	AO-1744-	
2057 R Frame and Bearing Bar AO-1744-		Frame and Bearing Bar.	AO-1744-	
2008 R Top Tie Bar and Bearing Dar. A0-1000-1		Top Tie Bar and Bearing Dar.	AO-1000-1214	
457 D Fnd Shutter Control Rod		End Shutter Control Rod	- AO-1000-	
nor D Washer on Radiator Shutter Control Rod End		Washer on Radiator Shutter Control Rod End.	AU-1000-	
2057 B Washer on Bell Crank Stud AO-1744-		Washer on Bell Crank Stud	AO-1744-	

Part Number	NAME AND DESCRIPTION	Serial Number	Plate No.
	FAN	AO 1000	c
1450 B	Pipe Plug in Fan Bearing Housing.	AO-1000- AO-1811-	6
1704 R	Washer on Front Fan Bearing Housing to Support Screw	AO-1011- AO-1000-	6
A 286 R	Retainer, Fan Bearing Packing Snap Ring, Fan Shaft Rear End	AO-1000-	6
A 369 R A 393 R	Packing, Fan Bearing, Rear	AO-1000-	6
A 393 R A 846 R	Spring, Fan Bearing Take-Up	AO-1000-	6
A 927 R	Support, Fan Shaft Shaft, Fan	AO-1000-	6
A 1178 R	Shaft, Fan	AO-1000-	6
A 1180 R	Housing, Fan Shaft Rear Bearing Gasket, Fan Shaft, Rear Bearing Housing (.015" Thick)	AO-1000-	6
A 1181 R	Gasket, Fan Shaft, Rear Bearing Housing (.015" Thick)	AO-1000-	6
A 1182 R	Gasket, Fan Shaft, Rear Bearing Housing (.006" Thick) Washer, Fan Shaft Support (1-1/2" Outside Diameter, 17/32" Inside	AO-1000-	6
A 1382 R	Washer, Fan Shait Support (1-1/2 Outside Diameter, 17/32 Inside Diameter)	AO-1000-	6
AA 523 R	Fan Blades with Hub, Complete	AO-1000-	6
AA 818 R	Housing, B290 R, Front Fan Bearing, with Support Tube.	AO-1000-	6
AA 1299 R	Chroud For	AO-1000-	5
AA 1695 R	Gear and Pinion Assembly, Fan Drive Bevel (1 A1174 R and 1		
	A1177 R)	AO-1000-	6
AB 518 R	Felt Washer, Front Fan Bearing	AO-1000- AO-1000-	6
B 293 R	Packing, Fan Shaft Support Tube	AO-1000-	6
B 294 R	Washer, Front, Fan Bearing Packing (Rear) Washer, Fan Shaft Bearing Packing, Retainer	AO-1000-	6
B 296 R B 298 R	Retainer, Fan Shaft Bearing Felt Washer	AO-1000-	6
D 342 R	Woodruff Key, Fan Drive Bevel Gear.	AO-1000-	3
D 403 R	Key, Fan Drive Bevel Pinion	AO-1000-	6
D 1720 R	Lock Washer (Half) Fan Shaft	AO-1000-	6
JD 7655 R	Cun Front and Rear Bearing	AO-1000-	6
JD 7656 R	Cone with Rollers, Front and Rear Bearing.	AO-1000-	6
JD 7657 R	Ball Assembly, Front and Rear Bearing	AO-1000-	6
	PULLEY		
A 370 R	Snap Ring, Belt Pulley Gear.	AO-1000-	7
A 370 R A 371 R	Snap Ring, Belt Tulley Gear. Snap Ring, Belt Pulley Bearing	AO-1000-	7
A 726 R	Bushing Relt Pulley (Bronze)	AO-1000-	7
A 1642 R	Gear Belt Pulley	AO-1000-	7
A 1646 R	Washer Relt Pulley Rearing	AO-1000-	7
A 1647 R	Retainer, Belt Pulley Bearing. Belt Pulley, A1640 R, with Sleeve, Gear and Bushing.	AO-1000-	7
AA 1315 R	Belt Pulley, A1640 R, with Sleeve, Gear and Busning.	AO-1000- AO-1000-	7
D 403 R	Key, Belt Pulley Outer Race and Roller, Belt Pulley	AO-1000- AO-1000-	7
JD 7487 R JD 7587 R	Inner Race, Pulley Bearing.	AO-1000-	7
all that be	Inner Race, I diley Bearing.		'
	CLUTCH PARTS	40 1000	
A 1197 R	Bushing, Clutch Lever Pivot	AO-1000-	3 7
A 1606 R	Shroud, Clutch	AO-1000- AO-1000-	7
A 1641 R	Sleeve, Clutch Operating Drive Pin, Clutch Cone	AO-1000-	7
A 1643 R	Cam, Clutch Operating	AO-1000-	7
A 1644 R A 1645 R	Bolt, Clutch Operating.	AO-1000-	7
A 1649 R	Disk Clutch Adjusting	AO-1000-	7
A 1650 R	Washer, Clutch Driving Disk	AO-1000-	7
A 1651 R	Spring Clutch Release	AO-1000-	7
A 1652 R	Cover Clutch Dust	AO-1000-	7
A 1661 R	Disk, Clutch Driving.	AO-1000-	7
A 1680 R	Bracket, Clutch Lever	AO-1000-	3
A 1682 R	Spring Link, Clutch Lever. Bolt Pin, Clutch Operating	AO-1000-	7
B 738 R B 739 R	Link Pin, Clutch Operating.	AO-1000-	7
B 741 R	Cam Washer, Clutch Operating.	AO-1000-	7
C 614 R	Facing, Clutch	AO-1000-	7
O VATAN			
	CLUTCH FORK BEARING AND PULLEY BRAKE Fork, Clutch	A O_1000_	7
A 78 R	Collar, Clutch	AO-1000-	7
A 82 R A 602 R	Span Ring Clutch Fork Shaft	AO-1000-	1 7
A 1653 R	Shaft Clutch Fork	AO-1000-	7
A 1654 R	Shaft, Clutch Fork. Bearing, Clutch Fork Shaft.	AO-1000-	7
A 1655 R	Cover Clutch Fork Shaft Bearing	AU-1000-	7
A 1656 R	Gasket, Clutch Fork Shaft Bearing	AU-1000-	7
A 1657 R	Chaine Clutch Foels	A () ()()()	7
AA 1318 R	Brake A1658 R. Pulley, with Lining	AO-1000-	7
C 732 R	Welch Plug in Clutch Fork Bearing	AO-1000-	7
D 178 R D 1932 R	Pivot, Clutch Fork. Lining, Pulley Brake	A O-1000-	7
	LIDING PHILIP REPRE	- AO-1000-	

Part Number	NAME AND DESCRIPTION	Serial Number	Pla No
	GEAR SHIFT		į.
A 4 # 7 TO	Key Washer, Gear Shift Lever	AO-1000-	7
A 147 R	Yoke, Gear Shifter		7
A 596 R	Spring, Gear Shifter Pawl	AO-1000-	7
A 597 R	Spring, Gear Shifter		,
A 598 R	Pawl, Gear Shifter	AO-1000-	$\frac{7}{7}$
A 913 R	Interlock, Gear Shift	AO-1000- AO-1000-	7
A 916 R	Lever, Gear Shift	AO-1000- AO-1000-	7
A 917 K	Arm, Gear Shifter	AO-1000-	- 4
A 918 R	Shaft, Shifter Gear Shifter, A910 R, Low and Reverse, with Yoke	AO-1000-	7
AA 553 R	Gear Shifter, A910 R, Low and Reverse, with Yoke	AO-1000-	7
AA 588 R	Gear Shifter, A1015 R. Second Speed, with Yoke	AU-1000-	7
D 678 R	Screw, Gear Shift Adjusting	AO-1000-	7
	SLIDING GEAR SHAFT		_
A 94 R	Pinion, First Speed Sliding (18 Teeth)	AO-1000-	7
A 365 R	Snan Ring, Sliding Gear Shaft, L. H., Bearing Outer Race	AO-1000-	7
A 378 R	Snap Ring, Sliding Gear Shaft, L. H., Bearing Inner Race.	AO-1000-	7
A 540 R	Shaft, Sliding Gear.	AO-1000-	7
A 549 R	Gasket, Sliding Gear Shaft and Countershaft, L. H., Bearing Cover	AO-1000-	7
	Cover, Sliding Gear Shaft and Countershaft, L. H., Bearing.	AO-1000-	7
A 550 R	Pinion, Sliding Gear Shaft Drive (20 Teeth)	AO-1000-	77
A 600 R	Pinion, Siding Gear Shalt Drive (20 Teeth)	AO-1000-	7
A 906 R	Pinion, Second Speed Shaing (45 Teeth)	AO-1000- AO-1000-	1
JD 7665 R	Bearing, Sliding Gear Shaft, L. H	AO-1000- AO-1000-	1
JD 7673 R	Bearing, Sliding Gear Shaft, R. H	AO-1000-	
	OVERDRIVE GEAR SHIFT		
A 115 R	Lever, Overdrive Shifter	AO-1000-	8
A 147 R	Key Washer Overdrive Shifter	AO-1000-	8
A 596 R	Yoke Overdrive Shifter	AO-1000-	8
A 599 R	Pin Reverse Lockout	AO-1000-	1 8
AA 793 R	Shifter A911 R. Overdrive, with Yoke and Lockout Pin	AO-1000-	
AA 1291 R	Handle, Overdrive Shifter, with Shaft	AO-1000-	8
	OVERDRIVE GEAR AND SHAFT AND FIRST RESUCTION GEAR		
A 69 R	Cover, Overdrive, R. H. Bearing	AO-1000-	8
	Stud, Overdrive, R. H. Bearing Cover	AO-1000-	8
	Dowel Pin, First Reduction Gear Cover.	AO-1000-	8
A 120 R	Spacer, First Reduction Gear	AO-1000-	80 80 80
A 159 R	Gasket, Overdrive, R. H. Bearing Cover	AO-1000-	غ ا
A 438 R	Gasket, Overdrive Gear and Shaft, L. H. Bearing Cover	AO-1000-	8
A 547 R	Gasket, Overdrive Gear and Shait, I. H. Bearing Cover	AO-1000-	1 8
A 548 R	Cover, Overdrive Gear and Shaft, L. H. Bearing	AO-1000-	1 8
A 557 R	Gasket, First Reduction Gear Cover	AU-1000-	
AA 797 R	Gear and Shaft, A541 R, Overdrive, with Nut and Bearing Cover (28	A O. 1000	
	Teeth Outside—20 Teeth Inside)	AO-1000-	
AA 1272 R	Gear First Reduction, with Spider, A1603 R, Riveted	AO-1000-	3
AA 1274 R	Cover, A1605 R, with Dust Shroud, First Reduction Gear.	AO-1000-1548	1
AA 1683 R	Cover A1605 R. with Dust Shroud, First Reduction Gear	AO-1549-	
ID 7664 R	Rearing, Overdrive Gear and Shaft, R. H. End	AO-1000-	
ID 7672 R	Rearing Overdrive Gear and Shaft, L. H. End.	AO-1000-	1 8
X 3083 R	Stud, First Reduction Gear Cover to Transmission Case	AO-1000-	8
	COUNTERSHAFT IDLER GEAR		
A 114 R	Gear Countershaft Idler (25 Teeth Outside-17 Teeth Inside)	AO-1000-	8
A 166 R	Washer Rearing Locating	AO-1000-	1
	Spacer, Overdrive Idler Gear	AO-1000-	1
A 539 R	Spacer, Overdrive Idler Geal. Spacer, Idler Gear Locating	AO-1000-	1 1
A 812 R	Washen Idles Con Thrust	AO-1000-	
1154 R	Washer, Idler Gear Thrust Roller Assembly, Countershaft Idler, L. H.	AO-1000-	. 3
ID 7539 R	Roller Assembly, Countershall Idler, L. H.	AO-1000-	
	Inner Race, Countershaft Idler, R. H.		
ID 7551 R	Inner Race, Countershaft Idler, L. H.	AO-1000- AO-1000-	8
ID 7551 R ID 7559 R		TO-1000-	. '
JD 7551 R JD 7559 R JD 7914 R	Roller Assembly, Countershaft Idler, R. H.		
ID 7551 R ID 7559 R	AA501 R HIGH SPEED GEAR ASSEMBLY		į
ID 7551 R ID 7559 R ID 7914 R	AA501 R HIGH SPEED GEAR ASSEMBLY	AO-1000-	
ID 7551 R ID 7559 R ID 7914 R	AA521 R HIGH SPEED GEAR ASSEMBLY Gear, Idler, Countershaft (17 and 28 Teeth)	AO-1000- AO-1000-	9
JD 7551 R JD 7559 R JD 7914 R	AA501 R HIGH SPEED GEAR ASSEMBLY	AO-1000- AO-1000-	

JOHN DEERE MODEL "AO" TRACTOR

Part Number	NAME AND DESCRIPTION	Serial Number	Pla No
	COUNTERSHAFT		
A 124 R	Stud, Countershaft, R. H. Bearing	A O-1000-	8
	Dinion Differential Driving (17 Teeth)	AO-1000-	1
581 R 582 R	Pinion, Differential Driving (17 Teeth) Gear, First Speed, Countershaft (27 Teeth)	AO-1000-	
583 R	Spacer, Countershaft Gear Gear, Second Speed, Countershaft (22 Teeth)	AO-1000-	1 8
907 R	Gear Second Speed Countershaft (22 Teeth)	AO-1000-	8
1153 R	Countonahaf*	A ()—	8
1156 R	Gasket Countershaft R. H. Bearing Housing (Thin)	AO-1000-	8
1157 R	Gasket, Countershaft, R. H. Bearing Housing (Thick)	AO-1000-	8
1158 R	Shim Countershaft, R. H. Bearing Housing (Steel, Thin)	AU-1000-	8
1159 R	Shim, Countershaft, R. H. Bearing Housing (Steel, Thick)	AO-1000-	8
1160 R	Snap Ring, Countershaft, L. H. Bearing.	AO-1000-	
A 806 R	Housing, A1155 R. Countershaft, R. H. Bearing, with Cup	AO-1000-	
D 7367 R	Cone with Rollers, Countershaft, R. H. Bearing	AO-1000-	
D 7379 R	Cone with Rollers, Countershaft, L. H. Bearing	AO-1000-	
D 7405 R	Cup. Countershaft, R. H. Bearing	AO-1000-	
D 7411 R	Cup, Countershaft, L. H. Bearing	AO-1000-	
	AA1120 R SLOW SPEED GEAR ASSEMBLY		
562 R	Snap Ring, Power Shaft Drive Shaft	AO-1000-	-
596 R	Yoke, Second Speed Shifter	AO-1000-	
1112 R	Gear, Power Shaft Bevel (19 Teeth)	AO-1000-	
1113 R	Shaft, Power Shaft Drive.	AO-1000-	
1114 R	Pinion, Power Shaft Bevel Drive (16 Teeth)	AO-1000-	
1116 R	Shifter, Power Shaft	AO-1000-	
1401 R	Snap Ring, First Reduction Gear Cover	AO-1000~	
1402 R	Snap Ring, Sliding Gear Shaft Drive Gear, L. H. Bearing	AO-1000- AO-1000-	
1403 R	Spacer, First Reduction Gear Pinion, Sliding Gear Shaft Drive (20 and 26 Teeth).	AO-1000-	
1405 R	Pinion, High Speed Sliding (28 Teeth)	AO-1000-	l
1406 R 1408 R	Gear, Countershaft Idler (19 and 25 Teeth).	AO-1000-	
1408 R 1409 R	Spacer, Idler Gear Bearing	AO-1000-	
1410 R	Washer, Countershaft Idler Gear Thrust	AO-1000-	
1411 R	Gear, Differential Drive and Pinion (17 Teeth).	AO-1000-	
1414 R	Shaft, Power Shaft Shifter.	AO-1000-	
1415 R	Gear, Power Shaft Sliding (13 Teeth)	AO-1000-	
1416 R	Shaft, Shifter	AO-1000-	
1418 R	Yoke, Underdrive Shifter	AO-1000-	
1522 R	Yoke, Underdrive Shifter Washer, Countershaft, L. H. Bearing Retaining	AO-1000-	
A 741 R	Cover. A1123 R. Transmission Case with Gear Shift Interlock	AO-1000-	
A 1122 R	Housing, A1413 R. Countershaft, R. H. Bearing with Cup	AO-1000-	
A 1123 R	Shifter Gear, A1417 R. Second Speed with Yoke	AO-1000-	
A 1124 R	Shifter, Underdrive, A911 R, with Yoke	AO-1000-	
A 1234 R	Countershaft with Dowel Pin	AO-1000-	
A 1553 R	Gear and Shaft, Underdrive, A1404 R, with Nut (20 Teeth)	AO-1000-	
D 7649 R	Bearing, Overdrive Gear and Shaft, L. H. End.	AO-1000-	
D 7904 R	Bearing, Countershaft Idler Gear (2 used)	AO-1000-	
44 5	DIFFERENTIAL	AO 1000	
11 R	Quill, Differential Bearing	AO-1000-	
169 B	Pinion, Differential Bevel		
202 R	Washer, Differential Thrust Cover, Differential Shaft, R. H. Bearing	AO-1000- AO-1000-	
263 R	Snap Ring, Differential Shaft, R. H. Bearing	AO-1000- AO-1000-	
1 1 1	Shap Ring, Differential Shalt, R. H. Bearing		
	Pinion, Differential Bevel Gear and Spur.	AO-1000-	
	Shim, Differential Bearing Quill (Steel, Thick)	AO-1000-	
610 R	Shim Differential Bearing Quill (Steel Thin)	AO-1000-	
612 R	Shim, Differential Bearing Quill (Steel, Thin) Shim, Differential Bearing Quill (Vellumoid, Thick).	AO-1000-	1
2307 R	Shaft, Differential Bevel Pinion	AO-1000-	
A 331 R	Shaft, Differential Bevel Pinion. Differential Gear with Shaft	AO-1000-	1
A 345 R	Differential Complete	A O=1000=	١
D 7275 R	Cup. Differential Bearing.	AO-1000-	
D 7361 R	Cup, Differential Bearing. Cone with Rollers, Differential Bearing	AO-1000-	
			ĺ
i			

	NAME AND DESCRIPTION	Serial Number	Pla No
	FINAL DRIVE		Mar 4 10 10 10 10 10 10 10 10 10 10 10 10 10
A 5 R	Spacer, Rear Axle Bearing	AO-1000-	9
A 76 R	Nut, Rear Axle Shaft. Gasket, Rear Axle Housing to Case.	AO-1000-	10
A 411 R	Gasket, Rear Axle Housing to Case	AO-1000-	10
A 412 R	Gasket, Rear Axle Housing Cover. Washer, Rear Axle Oil Seal.	AO-1000-	- 1
A 829 R A 1281 R	Retainer, Rear Axle Felt	AO-1000-	9
A 1281 R A 1389 R	Goor Final Drive	AO-1000-	10
AA 520 R	Oil Sool Rear Axle Inner Bearing	AO-1000-	9
AA 665 R	Tale Washer Door Ayle	AO-1000-	9.0
AA 1266 R	Housing A1600 R with Bearing Cups and Oil Seal, Kear Axie	AO-1000- AO-1000-	
AA 1270 R	Shaft, Rear Axle, R. H.	AO-1000-	
AA 1271 R	Shaft, Rear Axle, L. H Cover, A1686 R, Rear Axle Housing with Plug	AO-1000-	10
AA 2049 R C 719 R	Cand Doos Agle Housing to Case	AO-1000-	10
C 719 R C 1533 R	Down Pin Rear Arla Housing to Transmission Case	AO-1000-	10
D 625 R	Ding Plug Rear Avia Housing Drain	AO-1000-	10
E 2244 R	Pine Plug Rear Axle Housing Oil Filler	AU-1000-	19
JD 7245 R	Cone with Rollers. Rear Axle Bearing	AO-1000-	9
JD 7296 R	Cup, Rear Axle Bearing.	AO-1000- AO-1000-	10
JD 7760	Alemite Fitting, No. 1612	AO-1000-	1
	REAR WHEELS		ļ
AA 917 R	Rim, Demountable, for A1272 R and B694 R Cast Wheels and 11.25x	40 1000	١,,
	24" or 12.75x24" Rubber Tires Wheel, Rear, Cast A1272 R, with Demountable Rim (For 11.25x24"	AO-1000-	11
AA 933 R	Wheel, Rear, Cast A1272 R, with Demountable Rim (For 11.25x24) or 12.75x24" Rubber Tires).	AO-1000-	11
A A 4007 TO	Wheel, Rear, Cast, A1272 R, with Studs and Nats (For 11.25x24" or	110 1000	
AA 1087 R	12 75x24" Rubber Tires).	AO-1000-	11
AB 823 R	12.75x24" Rubber Tires)	10 1000	
	Dubban Winas)	AO-1000-	13
AB 834 R	Wheel, Rear, Cast, B694 R, with Demountable Rim (For 12.75x24"	AO-1000-	11
	Rubber Tires) Bolt, Rear Wheel	AO-1000-	lî
C 1716 R	Clamp, Rim, for Cast Rear Wheel	AO-1000-	1
D 2526 R D 2882 R	Stud Rim Clamp to Rear Wheel, 3/4"x3-1/4"	AO-1000-	1
JD 1217 R	Wheel, Rear, 42-3/4"x10" Flat Tire	AO-1000-	1:
	REAR WHEEL EQUIPMENT		
1706 R	Weeker Button Lug	AO-1000-	10
A 1062 R	Support Rear Wheel to Road Band Support	AO-1000-	1.
A 1298 R	Tue Sand		
	Lug, Spuu.	AO-1000-	10
AC 649 R	Tue Cost Come	AO-1000-	10
AC 918 R	Lug, Cast, Cone	AO-1000- AO-1000-	10
AC 918 R C 368 R	Lug, Cast, Cone Road Band with Support Lug, Cast, R. H.	AO-1000- AO-1000- AO-1000-	
AC 918 R C 368 R C 369 R	Lug, Cast, Cone Road Band with Support Lug, Cast, R. H Lug, Cast, L. H Washer Rear Wheel to Road Band Support Bolt	AO-1000- AO-1000- AO-1000- AO-1000- AO-1000-	10
AC 918 R C 368 R C 369 R C 744 R	Lug, Cast, Cone Road Band with Support Lug, Cast, R. H Lug, Cast, L. H Washer, Rear Wheel to Road Band Support Bolt Extension Bim Rear Wheel 6"	AO-1000- AO-1000- AO-1000- AO-1000- AO-1000- AO-1000-	10
AC 918 R C 368 R C 369 R C 744 R C 1027 R	Lug, Cast, Cone Road Band with Support Lug, Cast, R. H Lug, Cast, L. H Washer, Rear Wheel to Road Band Support Bolt Extension Rim, Rear Wheel, 6" Clip, Boar Wheel Extension Rim	AO-1000- AO-1000- AO-1000- AO-1000- AO-1000- AO-1000- AO-1000-	10
AC 918 R C 368 R C 369 R C 744 R C 1027 R C 1030 R C 1294 R	Lug, Cast, Cone Road Band with Support Lug, Cast, R. H Lug, Cast, L. H Washer, Rear Wheel to Road Band Support Bolt. Extension Rim, Rear Wheel, 6" Clip, Rear Wheel Extension Rim Grouser, Meadow (Channel), R. H.	AO-1000- AO-1000- AO-1000- AO-1000- AO-1000- AO-1000- AO-1000- AO-1000-	111111111111111111111111111111111111111
AC 918 R C 368 R C 369 R C 744 R C 1027 R C 1030 R C 1294 R C 1295 R	Lug, Cast, Cone Road Band with Support Lug, Cast, R. H Lug, Cast, L. H Washer, Rear Wheel to Road Band Support Bolt. Extension Rim, Rear Wheel, 6" Clip, Rear Wheel Extension Rim Grouser, Meadow (Channel), R. H Grouser, Meadow (Channel), L. H	AO-1000- AO-1000- AO-1000- AO-1000- AO-1000- AO-1000- AO-1000- AO-1000- AO-1000-	1 1 1 1 1 1 1 1
AC 918 R C 368 R C 369 R C 744 R C 1027 R C 1030 R C 1294 R C 1295 R C 1517 R	Lug, Cast, Cone. Road Band with Support. Lug, Cast, R. H. Lug, Cast, L. H. Washer, Rear Wheel to Road Band Support Bolt Extension Rim, Rear Wheel, 6" Clip, Rear Wheel Extension Rim Grouser, Meadow (Channel), R. H. Grouser, Meadow (Channel), L. H.	AO-1000- AO-1000- AO-1000- AO-1000- AO-1000- AO-1000- AO-1000- AO-1000- AO-1000- AO-1000-	10 11 11 11 11 11 11
AC 918 R C 368 R C 744 R C 1027 R C 1030 R C 1294 R C 1295 R C 1517 R C 1646 R	Lug, Cast, Cone. Road Band with Support. Lug, Cast, R. H. Lug, Cast, L. H. Washer, Rear Wheel to Road Band Support Bolt Extension Rim, Rear Wheel, 6" Clip, Rear Wheel Extension Rim Grouser, Meadow (Channel), R. H. Grouser, Meadow (Channel), L. H.	AO-1000- AO-1000- AO-1000- AO-1000- AO-1000- AO-1000- AO-1000- AO-1000- AO-1000- AO-1000- AO-1000-	111111111111111111111111111111111111111
AC 918 R C 368 R C 744 R C 1027 R C 1030 R C 1294 R C 1295 R C 1517 R C 1517 R C 2147 R	Lug, Cast, Cone. Road Band with Support. Lug, Cast, R. H. Lug, Cast, L. H. Washer, Rear Wheel to Road Band Support Bolt Extension Rim, Rear Wheel, 6" Clip, Rear Wheel Extension Rim Grouser, Meadow (Channel), R. H. Grouser, Meadow (Channel), L. H. Bolt, Sand Lug. Lug, Button Support for AC918 R Road Band.	AO-1000- AO-1000- AO-1000- AO-1000- AO-1000- AO-1000- AO-1000- AO-1000- AO-1000- AO-1000- AO-1000- AO-1000- AO-1000-	1 1 1 1 1 1 1 1 1 1 1 1 1 1 1 1 1 1 1 1
AC 918 R C 368 R C 744 R C 1027 R C 1030 R C 1294 R C 1295 R C 1517 R C 1646 R C 2147 R C 2199 R	Lug, Cast, Cone. Road Band with Support. Lug, Cast, R. H. Lug, Cast, L. H. Washer, Rear Wheel to Road Band Support Bolt Extension Rim, Rear Wheel, 6" Clip, Rear Wheel Extension Rim Grouser, Meadow (Channel), R. H. Grouser, Meadow (Channel), L. H. Bolt, Sand Lug. Lug, Button Support for AC918 R Road Band.	AO-1000- AO-1000- AO-1000- AO-1000- AO-1000- AO-1000- AO-1000- AO-1000- AO-1000- AO-1000- AO-1000- AO-1000- AO-1000-	1 1 1 1 1 1 1 1 1 1 1 1 1 1 1 1 1 1 1 1
AC 918 R 368 R C 368 R C 744 R C 1027 R C 1030 R C 1294 R C 1295 R C 1517 R C 1646 R C 2147 R C 2147 R D 233 R	Lug, Cast, Cone. Road Band with Support. Lug, Cast, R. H. Lug, Cast, L. H. Washer, Rear Wheel to Road Band Support Bolt Extension Rim, Rear Wheel, 6" Clip, Rear Wheel Extension Rim Grouser, Meadow (Channel), R. H. Grouser, Meadow (Channel), L. H. Bolt, Sand Lug. Lug, Button Support for AC918 R Road Band.	AO-1000- AO-1000- AO-1000- AO-1000- AO-1000- AO-1000- AO-1000- AO-1000- AO-1000- AO-1000- AO-1000- AO-1000- AO-1000-	1 1 1 1 1 1 1 1 1 1 1 1 1 1 1 1 1 1 1 1
AC 918 R 368 R 369 R 1027 R 1027 R 1030 R 1294 R 1517 R 1517 R 1646 R 2199 R 2199 R 2199 R 530 R	Lug, Cast, Cone. Road Band with Support. Lug, Cast, R. H. Lug, Cast, L. H. Washer, Rear Wheel to Road Band Support Bolt Extension Rim, Rear Wheel, 6" Clip, Rear Wheel Extension Rim Grouser, Meadow (Channel), R. H. Grouser, Meadow (Channel), L. H. Bolt, Sand Lug. Lug, Button Support for AC918 R Road Band.	AO-1000- AO-1000- AO-1000- AO-1000- AO-1000- AO-1000- AO-1000- AO-1000- AO-1000- AO-1000- AO-1000- AO-1000- AO-1000-	1 1 1 1 1 1 1 1 1 1 1 1 1 1 1 1 1 1 1 1
AC 918 R 368 R 369 R 369 R 1027 R 1030 R 1294 R 1517 R 1517 R C 2147 R C 531 R 530 R 531 R 574 R	Lug, Cast, Cone. Road Band with Support. Lug, Cast, R. H. Lug, Cast, L. H. Washer, Rear Wheel to Road Band Support Bolt Extension Rim, Rear Wheel, 6" Clip, Rear Wheel Extension Rim Grouser, Meadow (Channel), R. H. Grouser, Meadow (Channel), L. H. Bolt, Sand Lug. Lug, Button Support for AC918 R Road Band.	AO-1000- AO-1000- AO-1000- AO-1000- AO-1000- AO-1000- AO-1000- AO-1000- AO-1000- AO-1000- AO-1000- AO-1000- AO-1000-	1 1 1 1 1 1 1 1 1 1 1 1 1 1 1 1 1 1 1 1
AC 918 R 368 R 369 R 744 R 1027 R 1027 R 1029 R 1294 R 1517 R 1646 R 2147 R 2147 R 2147 R 2147 R D 530 R D 531 R 574 R D 575 R	Lug, Cast, Cone. Road Band with Support. Lug, Cast, R. H. Lug, Cast, L. H. Washer, Rear Wheel to Road Band Support Bolt Extension Rim, Rear Wheel, 6" Clip, Rear Wheel Extension Rim Grouser, Meadow (Channel), R. H. Grouser, Meadow (Channel), L. H. Bolt, Sand Lug. Lug, Button Support for AC918 R Road Band Lug, Spade, 4" High. Grouser (2-1/4"x2-1/4"x5/16"x22"), R. H. Grouser (2-1/4"x2-1/4"x5/16"x22"), L. H. Grouser (2-1/4"x2-1/4"x5/16"x16"), R. H	AO-1000- AO-1000- AO-1000- AO-1000- AO-1000- AO-1000- AO-1000- AO-1000- AO-1000- AO-1000- AO-1000- AO-1000- AO-1000- AO-1000- AO-1000- AO-1000- AO-1000- AO-1000- AO-1000- AO-1000-	1 1 1 1 1 1 1 1 1 1 1 1 1 1 1 1 1 1 1 1
AC 918 R 368 R 369 R 369 R 1027 R 1030 R 1294 R 1517 R 1646 R C 2147 R 2199 R 233 R 530 R 574 R D 575 R D 576 R	Lug, Cast, Cone. Road Band with Support. Lug, Cast, R. H. Lug, Cast, L. H. Washer, Rear Wheel to Road Band Support Bolt Extension Rim, Rear Wheel, 6" Clip, Rear Wheel Extension Rim Grouser, Meadow (Channel), R. H. Grouser, Meadow (Channel), L. H. Bolt, Sand Lug. Lug, Button Support for AC918 R Road Band Lug, Spade, 4" High. Grouser (2-1/4"x2-1/4"x5/16"x22"), R. H. Grouser (2-1/4"x2-1/4"x5/16"x22"), L. H. Grouser (2-1/4"x2-1/4"x5/16"x16"), R. H	AO-1000- AO-1000- AO-1000- AO-1000- AO-1000- AO-1000- AO-1000- AO-1000- AO-1000- AO-1000- AO-1000- AO-1000- AO-1000- AO-1000- AO-1000- AO-1000- AO-1000- AO-1000- AO-1000- AO-1000-	
AC 918 R 368 R 369 R 369 R 1027 R 1027 R 1030 R 1294 R 1295 R 1646 R C 2147 R C 2199 R 233 R 576 R 576 R 577 R 577 R	Lug, Cast, Cone. Road Band with Support. Lug, Cast, R. H. Lug, Cast, L. H. Washer, Rear Wheel to Road Band Support Bolt Extension Rim, Rear Wheel, 6" Clip, Rear Wheel Extension Rim Grouser, Meadow (Channel), R. H. Grouser, Meadow (Channel), L. H. Bolt, Sand Lug. Lug, Button Support for AC918 R Road Band Lug, Sand Lug, Sand Lug, Spade, 4" High. Grouser (2-1/4"x2-1/4"x5/16"x22"), R. H. Grouser (2-1/4"x2-1/4"x5/16"x22"), L. H. Grouser (2-1/4"x2-1/4"x5/16"x16"), R. H Grouser (2-1/4"x2-1/4"x5/16"x16"), R. H Grouser (4"x3"x3/8"x16"), R. H	AO-1000- AO-1000-	1 1 1 1 1 1 1 1 1 1 1 1 1 1 1 1 1 1 1 1
AC 918 R 368 R 369 R 369 R 1027 R 1027 R 1030 R 1294 R 1295 R 1646 R 2147 R 2199 R 233 R 7 575 R 7 576 R 7 577 R 7	Lug, Cast, Cone. Road Band with Support. Lug, Cast, R. H. Lug, Cast, L. H. Washer, Rear Wheel to Road Band Support Bolt Extension Rim, Rear Wheel, 6" Clip, Rear Wheel Extension Rim Grouser, Meadow (Channel), R. H. Grouser, Meadow (Channel), L. H. Bolt, Sand Lug. Lug, Button Support for AC918 R Road Band Lug, Spade, 4" High. Grouser (2-1/4"x2-1/4"x5/16"x22"), R. H. Grouser (2-1/4"x2-1/4"x5/16"x16"), L. H. Grouser (2-1/4"x2-1/4"x5/16"x16"), L. H. Grouser (4"x3"x3/8"x16"), R. H. Grouser (4"x3"x3/8"x16"), R. H. Grouser (4"x3"x3/8"x16"), L. H.	AO-1000- AO-1000-	1 1 1 1 1 1 1 1 1 1 1 1 1 1 1 1 1 1 1 1
AC 918 R 368 R 369 R 744 R 1027 R 1027 R 1029 R 1294 R 1517 R 1646 R 2147 R 2147 R 2147 R 2147 R 2147 R 2157 R 1576 R 5776 R 5776 R 5778 R 5778 R 5778 R 5779 R	Lug, Cast, Cone. Road Band with Support. Lug, Cast, R. H. Lug, Cast, L. H. Washer, Rear Wheel to Road Band Support Bolt Extension Rim, Rear Wheel, 6" Clip, Rear Wheel Extension Rim Grouser, Meadow (Channel), R. H. Grouser, Meadow (Channel), L. H. Bolt, Sand Lug. Lug, Button Support for AC918 R Road Band Lug, Spade, 4" High. Grouser (2-1/4"x2-1/4"x5/16"x22"), R. H. Grouser (2-1/4"x2-1/4"x5/16"x22"), L. H. Grouser (2-1/4"x2-1/4"x5/16"x16"), L. H. Grouser (2-1/4"x2-1/4"x5/16"x16"), L. H. Grouser (4"x3"x3/8"x16"), R. H. Grouser (4"x3"x3/8"x16"), L. H. Grouser (4"x3"x3/8"x22"), R. H. Grouser (4"x3"x3/8"x22"), L. H. Grouser (4"x3"x3/8"x22"), L. H. Grouser (4"x3"x3/8"x22"), L. H. Grouser (4"x3"x3/8"x22"), L. H.	AO-1000- AO-1000-	
AC 918 R R 368 R R 368 R R 744 R R 1027 R 1027 R 1029 R R 1294 R R 1295 R 1517 R 1646 R R 2147 R R 2149 R R 575 R R 7575 R R R R 8 R 8 R 938 R 938 R	Lug, Cast, Cone Road Band with Support. Lug, Cast, R. H. Lug, Cast, L. H. Washer, Rear Wheel to Road Band Support Bolt Extension Rim, Rear Wheel, 6" Clip, Rear Wheel Extension Rim Grouser, Meadow (Channel), R. H. Grouser, Meadow (Channel), L. H. Bolt, Sand Lug. Lug, Button Support for AC918 R Road Band Lug, Sand Lug, Sand Lug, Sand Lug, Sand Crouser (2-1/4"x2-1/4"x5/16"x22"), R. H. Grouser (2-1/4"x2-1/4"x5/16"x22"), L. H. Grouser (2-1/4"x2-1/4"x5/16"x16"), L. H. Grouser (4"x3"x3/8"x16"), R. H. Grouser (4"x3"x3/8"x12"), L. H. Grouser (4"x3"x3/8"x12"), L. H. Grouser (4"x3"x3/8"x22"), L. H. Grouser (4"x3"x3/8"x22"), L. H. Washer, Spade Lug—Sand Lugs Weeber Support to Support Rolts	AO-1000- AO-1000-	11 11 11 11 11 11 11 11 11
AC 918 R 368 R 369 R 369 R 1027 R 1027 R 1027 R 1517 R 1517 R 1646 R 2147 R 2199 R 233 R 530 R 574 R R 575 R R R 576 R R R 577 R R R 938 R 938 R 938 R	Lug, Cast, Cone Road Band with Support. Lug, Cast, R. H. Lug, Cast, L. H. Washer, Rear Wheel to Road Band Support Bolt Extension Rim, Rear Wheel, 6" Clip, Rear Wheel Extension Rim Grouser, Meadow (Channel), R. H. Grouser, Meadow (Channel), L. H. Bolt, Sand Lug. Lug, Button Support for AC918 R Road Band Lug, Sand Lug, Sand Lug, Sand Lug, Sand Crouser (2-1/4"x2-1/4"x5/16"x22"), R. H. Grouser (2-1/4"x2-1/4"x5/16"x22"), L. H. Grouser (2-1/4"x2-1/4"x5/16"x16"), L. H. Grouser (4"x3"x3/8"x16"), R. H. Grouser (4"x3"x3/8"x12"), L. H. Grouser (4"x3"x3/8"x12"), L. H. Grouser (4"x3"x3/8"x22"), L. H. Grouser (4"x3"x3/8"x22"), L. H. Washer, Spade Lug—Sand Lugs Weeber Support to Support Rolts	AO-1000- AO-1000-	11 11 11 11 11 11 11 11 11 11 11 11 11
AC 918 R 368 R 368 R 369 R 1027 R 1027 R 1027 R 1294 R 1517 R 1646 R 2147 R 2199 R 233 R 530 R 576 R 578 R 576 R 1576 R 1578 R 1	Lug, Cast, Cone. Road Band with Support. Lug, Cast, R. H. Lug, Cast, L. H. Washer, Rear Wheel to Road Band Support Bolt Extension Rim, Rear Wheel, 6" Clip, Rear Wheel Extension Rim Grouser, Meadow (Channel), R. H. Grouser, Meadow (Channel), L. H. Bolt, Sand Lug. Lug, Button Support for AC918 R Road Band. Lug, Sand Lug, Spade, 4" High Grouser (2-1/4"x2-1/4"x5/16"x22"), R. H. Grouser (2-1/4"x2-1/4"x5/16"x22"), L. H. Grouser (2-1/4"x2-1/4"x5/16"x16"), R. H. Grouser (2-1/4"x2-1/4"x5/16"x16"), L. H. Grouser (4"x3"x3/8"x16"), R. H. Grouser (4"x3"x3/8"x16"), L. H. Grouser (4"x3"x3/8"x16"), L. H. Grouser (4"x3"x3/8"x16"), L. H. Grouser (4"x3"x3/8"x22"), R. H. Grouser (4"x3"x3/8"x22"), L. H. Washer, Spade Lug—Sand Lugs Washer, Support to Support Bolts Lug, Spade (5" High)	AO-1000- AO-1000-	
AC 918 R R 368 R R 368 R R 368 R R 744 R R 1027 R 1027 R 10295 R 1517 R 1646 R R 2147 R R 2147 R R 2147 R R 1646 R 1646 R R 1646 R R 1646	Lug, Cast, Cone. Road Band with Support. Lug, Cast, R. H. Lug, Cast, L. H. Washer, Rear Wheel to Road Band Support Bolt Extension Rim, Rear Wheel, 6" Clip, Rear Wheel Extension Rim Grouser, Meadow (Channel), R. H. Grouser, Meadow (Channel), L. H. Bolt, Sand Lug. Lug, Button Support for AC918 R Road Band Lug, Spade, 4" High. Grouser (2-1/4"x2-1/4"x5/16"x22"), R. H. Grouser (2-1/4"x2-1/4"x5/16"x22"), L. H. Grouser (2-1/4"x2-1/4"x5/16"x16"), L. H. Grouser (2-1/4"x2-1/4"x5/16"x16"), L. H. Grouser (4"x3"x3/8"x16"), R. H. Grouser (4"x3"x3/8"x16"), R. H. Grouser (4"x3"x3/8"x22"), R. H. Grouser (4"x3"x3/8"x22"), R. H. Grouser (4"x3"x3/8"x22"), L. H. Washer, Spade Lug—Sand Lugs Washer, Support to Support Bolts Lug, Spade, A-Shape (5" High) Lug, Spade, A-Shape (5" High) Lug, Spade, A-Shape (5" High)	AO-1000- AO-1000-	1 1 1 1 1 1 1 1 1 1 1 1 1 1 1 1 1 1 1 1
AC 918 R R 368 R R 369 R R 1027 R 1027 R 1030 R 1294 R 1295 R 1517 R 2199 R C C C 2147 R R 2199 E 338 R R 233 R R E 575 R R R R R R R R R R R R R R R R R R	Lug, Cast, Cone. Road Band with Support. Lug, Cast, R. H. Lug, Cast, L. H. Washer, Rear Wheel to Road Band Support Bolt Extension Rim, Rear Wheel, 6" Clip, Rear Wheel Extension Rim Grouser, Meadow (Channel), R. H. Grouser, Meadow (Channel), L. H. Bolt, Sand Lug. Lug, Button Support for AC918 R Road Band. Lug, Sand Lug, Spade, 4" High Grouser (2-1/4"x2-1/4"x5/16"x22"), R. H. Grouser (2-1/4"x2-1/4"x5/16"x22"), L. H. Grouser (2-1/4"x2-1/4"x5/16"x16"), R. H. Grouser (2-1/4"x2-1/4"x5/16"x16"), L. H. Grouser (4"x3"x3/8"x16"), R. H. Grouser (4"x3"x3/8"x16"), L. H. Grouser (4"x3"x3/8"x16"), L. H. Grouser (4"x3"x3/8"x16"), L. H. Grouser (4"x3"x3/8"x22"), R. H. Grouser (4"x3"x3/8"x22"), L. H. Washer, Spade Lug—Sand Lugs Washer, Support to Support Bolts Lug, Spade (5" High)	AO-1000- AO-1000-	

Part Number	NAME AND DESCRIPTION	Serial Number	Plate No.
	DIFFERENTIAL BRAKES		
A 134 R	Pin. Brake Adjusting	AO-1000-	12
A 149 R	Roller, Brake Shoe	AO-1000- AO-1000-	12 12
A 151 R	Screw, Brake Adjusting	AO-1000- AO-1000-	12
A 152 R A 321 R	Shaft, Brake Lever Cam, Brake	AO-1000-	12
A 348 R	Spring, Brake Shoe	AO-1000-	12
A 413 R	Spring, Brake Shoe Gasket, Brake Housing to Transmission Case	AO-1000-	12
A 441 R	Lining, Brake Shoe Guard, Brake Shaft Dust (Outer)	AO-1000-	12 12
A 510 R	Guard, Brake Shaft Dust (Outer) Pinion, Brake Shaft.	AO-1000- AO-1000-	12
A 1162 R A 1163 R	Bushing, Brake Shaft (Outer)	AO-1000-	12
A 1168 R	Washer. Brake Shaft Pinion	AO-1000-	12
A 1169 R	Bushing Brake Shaft (Inner)	AO-1000-	12
A 1610 R	Pedal, Brake, R. H.	AO-1000-	12 12
A 1611 R	Pedal, Brake, L. H Washer on Brake Shoe Roller Pin	AO-1000- AO-1768-	12
A 2299 R AA 314 R	Brake Shoe with Lining.	AO-1000-	12
AA 807 R	Brake Drum with Shaft, R. H	AO-1000-	12
AA 811 R	Oil Cup, Outer Brake Shaft Bearing	AO-1000-	12
AA 1277 R	Housing Brake, A1608 R. R. H., with Bushing and Oiler	AO-1000-	12
AA 1278 R	Housing, Brake, A1609 R, L. H., with Bushing and Oiler	AO-1000-	12
AA 1281 R	Brake Drum with Shaft, L. H.	AO-1000- AO-1000-	12
AA 2124 R B 639 R	Brake Shoe Roller with Washer (Substitute for A345 R)Latch, Brake	AO-1000-	12
B 639 R C 485 R	Clin Brake Lever Spring	AO-1000-	12
C 1224 R	Spring, Brake Pedal	AO-1000-	12
D 136 R	Washer, Brake Shaft	AO-1000-	12
	FRONT AXLE AND FRONT END SUPPORT		
A 955 R	Pin, Front Axle Pivot	AO-1000-	12
A 1674 R	Front Axle	AO-1000-1826 AO-1000-	12 12
A 1678 R A 2504 R	Support, Front End Front Axle	AO-1827-	12
A 2504 R AA 1285 R	Radius Rod with Pivot	AO-1000-1826	12
AA 2455 R	Radius Rod with Pivot	AO-1827-	12
AD 1381 R	Knuckle, Front Wheel, with Bushings, Studs and Dust Excluders	AO-1000-	12
B 817 R	Pin, Front Axle Pivot Pin to Front End Support Bushing, Radius Rod Pivot.	AO-1000- AO-1000-	12 12
D 486 R D 843 R	Stud, Radius Rod Pivot.	AO-1000-	12
D 844 R	Washer Radius Rod Pivot	AO-1000-	12
D 1250 R	Washer, Spindle Pin.	AO-1000-	12
D 1881 R	Dust Can Knuckle	AO-1000-	12
D 1888 R	Bushing, Front Wheel Knuckle (4 used)	AO-1000-	12
D 1898 R	Stud, Steering Arm (4 used)	AO-1000- AO-1000-	12
D 2638 R JD 7759	Dust Excluder, Front Wheel. Alemite Fitting, No. 1610, Front Axle, 1/8"	AO-1000-	12
JD 7760	Alemite Fitting, No. 1612, in Radius Rod Pivot	AO-1000-	12
	FRONT WHEELS AND FRONT WHEEL EQUIPMENT		
27 R	Washer, on Weight to Wheel Bolts (Disk Type)	AO-1000-	13
A 1556 R	Gasket, Front Wheel Hub Cap (Disk Type)	AO-1000-	13 13
A 1828 R	Hook Bolt, for Front Wheel Weight	AO-1000- AO-1000-	13
AA 663 R AA 1395 R	Felt Washer, Front Wheel. Hub, A1557 R, Front Wheel, with Bearing Cups (Disk Type).	AO-1000-	13
AA 1407 R	Hub Cap, A1555 R, with Alemite Fitting, No. 1610 (Disk Type)	AO-1000-	13
AC 119 R	Hub Can C167 R with Oil Fitting	AO-1000-	13
AC 1062 R	Front Wheel, with Bearing Cups and Hub Cap (For 6.00x16" Rubber	AO-1000-	13
AD 452 R	Tires). Nut Front Wheel Bearing	AO-1000-	13
AD 900 R	Nut, Front Wheel Bearing Front Wheel with Hub Cap and Bearing Cups	AO-1000-	13
C 677 R	Gasket, Front Wheel Hub Cap. Rim, Front Wheel Extension (5" Wide)	AO-1000-	13
D 582 R	Rim, Front Wheel Extension (5" Wide)	AO-1000-	13
D 583 R D 584 R	Clamp Front Wheel Extension Rim to Wheel	AO-1000- AO-1000-	13
D 584 R	Washer, Front Wheel Extension Rim Clamp.	AO-1000-	13
D 635 R D 827 R	Felt Retainer, Front Wheel. Washer, on Hook Bolt (Spoke Type). Band, Front Wheel Guide (Half) (4") (2 used per Wheel)	AO-1000-	13
D 849 R	Band, Front Wheel Guide (Half) (4") (2 used per Wheel)	AO-1000-	13
D 1050 R	Band, Front Wheel (ruide (Hall) (3-1/2 filgh) (2 used per Wheel)	AU-1000-	13
D 1524 R	Band Front Wheel Guide (2-1/2" High)	AO-1000-	13
D 1551 R	Clamp, Front Wheel Weight.	AU-1000- AO-1000 -1725	13
JD 15 R JD 17 R	Bolt, Front Wheel Hub (Disk Type)	AO-1735-	13
JD 17 R JD 1232 R	Bolt, Front Wheel Hub (Disk Type). Disk and Rim, Front Wheel (For 6.00x16" Rubber Tires)	AO-1000-	13
JD 7216 R	Cone with Rollers, Front Wheel, Outside Bearing	AO-1000-	13

Part Number	NAME AND DESCRIPTION	Serial Number	Plate No.
	FRONT WHEELS AND FRONT WHEEL EQUIPMENT		
	Continued		
JD 7224 R	Cone with Rollers, Front Wheel, Inside Bearing.	AO-1000-	13 13
JD 7266 R	Cup, Front Wheel, Outside Bearing	AO-1000-	13
JD 7270 R	Cup, Front Wheel, Inside Bearing. Alemite Fitting, No. 1610, Front Wheels	AO-1000- AO-1000-	13
JD 7759	Alemite Fitting, No. 1610, Front Wheels	AO-1000-	10
201 7	STEERING PARTS	AO-1000-	14
294 R	Stud, Steering Housing to Case, 1/2"x1-11/16"	AO-1000-	14
A 934 R A 936 R	Bushing, Steering Gear Shaft, Lower	AO-1000-	14
A 940 R	Arm Steering Gear	AO-1000-	14
A 946 TO	Bracket Steering Shaft Bearing	AO-1000-1214	3
A 1676 R	Tie Rod	AO-1000-	14
A 1677 R	Steering Arm, R. H.	AO-1000- AO-1000-	14
A 1730 R	Housing, Steering Worm. Gasket, Steering Worm Housing, Thin.	AO-1000-	14
A 1731 R	Gasket, Steering Worm Housing, Thin. Gasket, Steering Worm Housing, Thick	AO-1000-	14
A 1732 R A 1733 R	Housing, Steering Gear	AO-1000-	14
A 1734 R	Gear Steering Worm	AO-1000-	14
A 1736 R	Support Steering Shaft Rear	AO-1000-	3
A 1795 R	Bracket Steering Shaft Bearing	AO-1215-	3
A 2215 R	Washer on Steering Gear Shaft	AO-1000-	14
	Steering Wheel.	AO-1000- AO-1000-	14
AA 567 R	Shaft with Steering Worm, Steering	AO-1000- AO-1000-	14
AA 971 R	Drag Link, Complete	AO-1000-	14
AA 1605 R	Shaft, Steering Gear Vertical Bearing, B36 R, with Bushing, Steering Shaft, Upper	AO-1000-	3
AB 214 R B 37 R	Desmissor Steering Shott 1/8808	AO-1000-	3
C 838 R	Rearing, Ball Stud. Drag Link and Tie Rod	AO-1000-	14
C 840 R	Serow Plug Drag Link and Tie Rod	AO-1000-	14
C 977 R	Adjusting Screw Steering Gear Shaft	AO-1000-	14
C 1109 R	End, Tie Rod.	AO-1000- AO-1000-	14
C 1220 R	Dowel Pin, Steering Housing Taper Bolt, Steering Knuckle Pivot Pin.	AO-1000-	12
D 156 R	Key, Steering Wheel.	AO-1000-	14
D 342 R D 1674 R	Steering Arm, L. H.	AO-1000-	14
D 1701 R	Spindle Pin	AO-1000-	12
D 1766 R	Adjusting Mut Steering Worm	AO-1000-	14
D 1768 R	Washer Oil Seel and Steering Worm Adjusting Nut.	AO-1000-	14
D 1898 R	Ctrid Stoowing Arm (4 1180d)	AO-1000- AO-1000-	14
JD 7205 R	Cone with Rollers, Steering Worm.		14
JD 7253 R JD 7759	Cup, Steering Worm Bearing Alemite Fitting, No. 1610, Steering Worm Housing and Vertical Shaft,	110 1000	
3D 1103	Lower Rushing	AO-1000-	14
JD 7759	Alemite Fitting, No. 1610, in Drag Link and Tie Rod	AO-1000-	14
	DRAWBAR		
A 334 R	Next Drawbas Classis (Special)	AO-1000-	14
▲ 507 R	Pin, Drawbar Roller.	AO-1000-	14
A 850 R A 1739 R	Roller, Drawbar. Clevis, Drawbar.	AO-1000-	14
A 1739 R A 1740 R	Pin Drawhar Indexing	AO-1000-	14
A 1741 B	End Drawhar	AO-1000-	14
A 1748 D	Reace December Support	AO-1000-	14
AA 1353 R	Drawbar, Complete Support, Drawbar, with Brake Lever Pivot.	.AO-1000- AO-1000-	14
	Support, Drawbar, with Brake Lever Pivot.		14
B 111 R	Washer, on Drawbar to Front Support Bolt	AO-1000-	7.2
	SEAT	AO-1768-	14
1706 R	Washer on Seat to Seat Support Bolt	AO-1000-	14
A 333 R	Nut, Seat Spring Bolt (Special) Spring, Seat	AO-1000-	14
A 618 R A 619 R	Polt Sont Spring (9" Long)	AO-1000-	14
A 1687 R	Channel Seat Support (Substitute AA3003 R)	AO	14
A 2298 R	Spacer, Seat Bolt.	AO-1100-	14
A 2545 R	Desiles Cost Common	AO-1829- AO-1000-	14
AA 3003 R	Seat Support with Spring Bracket (Substitute for A1687 R)	AO-1000- AO-1000-	14
AD 1606 R	Seat	AO-1000-	14
B 845 R	Con Cost Spring Rolt	AO-1000-	14
B 847 R C 1980 R	Din Channel Sout Support	AO-1000-	14
C 1982 R	TTT - 1 Can't Coming	. AU-1000-	14
	Spacer, Seat Clamp. Nut, Seat Clamp	AU-1000-1767	14
C 1985 R	opace, see see see		

Part Number	NAME AND DESCRIPTION	Serial Number	Plate No.
CONTRACTOR OF THE PARTY	PLATFORM		
A 1688 R A 1689 R A 1690 R A 1691 R A 2532 R A 2538 R A 2539 R A 2540 R A 2541 R A 2542 R A 3001 R	Platform Support, Platform, R. H Support, Platform, L. H. Cross Angle, Fender Platform Support, Platform, R. H.	AO-1000-1828 AO-1000-1828 AO-1000-1828 AO-1000-1828 AO-1829- AO-1829- AO-1829- AO-1829- AO-1829- AO-1829- AO-1829- AO-1829- AO-1829- AO-1829- AO-1829-	15 15 15 16 15 16 16 16 15 16
	COWL AND FENDERS		
27 R 629 R 1692 R A 1693 R A 1694 R A 1695 R A 1724 R A 1724 R A 1726 R A 1785 R A 1879 R A 1887 R A 1887 R A 1331 R A 1332 R A 1332 R A 1332 R A 1345 R A 1346 R A 1346 R A 1346 R A 1346 R A 1564 R A 1564 R A 1564 R A 1565 R A 1570 R	Washer, Fender Side to Platform Support Bolt, R. H. and L. H. Washer, Fender Crown to Platform Cross Angle Bolt, R. H. and L. H. Washer, on Cowl Fastening Screw Dust Shield, R. H. Dust Shield, L. H. Dust Shield Extension, R. H. Dust Shield Extension, L. H. Wing Nut, for Cowl Fastener Pin, Cowl Hinge Fastener, Cowl Hinge, Cowl, Rear Half. Spring, Citrus Fender Front Fastener Pivot. Bracket, Citrus Fender Bracee, Citrus Fender, R. H. Brace, Citrus Fender Rear Bracket Fender, with Brace, R. H. Fender, with Brace, R. H. Fender, with Brace, L. H. Brace, Fender, L. H. Front, with Strut Brace, Fender, L. H. Front, with Strut Guard and Front Support, Pulley Guard and Front Support, Pulley Cowl, Complete. Channel with Hinge Half, Cowl Cowl Angle with Fastener Lock, Citrus Fender Flywheel Guard Citrus Fender, R. H., with Pulley Guard Citrus Fender, L. H., with Flywheel Guard Bottom Brace with End, Citrus Fender, R. H. Boil and Pivot, Citrus Fender Front Fastener. Wing Nut on Citrus Fender Pulley Guard Assemblies Washer on L. H. Fender and Fulley Guard Assemblies	AO-1000- AO-1000-	15 15 17 17 17 17 15 15 15 17 17 17 17 17 17 17 17 17 17 17 17 17
K 3151 R	Washer on L. H. Dust Shield to Tool Box Bolt		1,
629 R A 470 R A 471 R A 500 R A 2303 R AA 1084 R AA 1225 R AA 1225 R AA 1225 R AA 1890 R AA 2044 R AB 336 R AB 706 R	Washer, Magneto to Governor Case. Clamp, Spark Plug Cable Clip, Spark Plug Cable Gasket, Magneto to Governor Case. Flange, Magneto Drive. Porcelain for AC600 R Spark Plug (Champion No. 2) Cable, Spark Plug, Complete L. H. with Safety Nipple Cable, Spark Plug, Complete R. H. with Safety Nipple Cable, Spark Plug, L. H. Spark Plug (Edison-Splitdorf). Conduit, Spark Plug Cable Magneto. Complete (Fairbanks Morse Type RV2 B) (Substitute either	AO-1000- AO-1000- AO-1000- AO-1000- AO-1850- AO-1000- AO-1725-1849 AO-1850- AO-1000- AO-1000- AO-1000-	18 18 18 18 18 18 18 18 18
AB 757 R AB 829 R AB 829 R AC 600 R AD 1400 R AD 1415 R AD 1454 R AD 1498 R AH 653 R	AB757 R or AD1400 R) Magneto, Complete (Wico Type AP477 B). Cable, Spark Plug, R. H Cable, Spark Plug, Complete, R. H Spark Plug (Champion). Magneto (Edison-Splitdorf Type CD 2). Cable, Spark Plug, L. H Cable, Spark Plug, R. H Cable, Spark Plug, R. H Cable, Spark Plug, L. H., with Safety Nipple. Magneto, Complete (Wico Type C).	AO-1725-1849 AO-1725-1849 AO-1850- AO-1000-1524 AO-1000- AO-1525-1724 AO-1525-1724 AO-1525-1724 AO-1725-1849	18 18 18 18 18 18 18

N	Part umber	NAME AND DESCRIPTION	Serial Number	P N
3	281 R 465 R	MAGNETO, SPARK PLUG AND CABLES—Continued Flange, Magneto Drive Clamp, Spark Plug Cable Conduit. Nipple, Spark Plug Cable, Rubber	AO-1000-1849 AO-1000- AO-1000-1524	
	1300 R 465 R 2808 R	Gasket, Spark Plug. Gauge, Magneto Contact Point (Edison-Splitdorf)	AO-1000- AO-1525-1724	
	Part umber	NAME AND DESCRIPTION	Magneto Serial Number	F
		AB706 R MAGNETO PARTS	0	
	200 %	(FAIRBANKS MORSE TYPE DRY2B) Insulating Strip, Distributor Bearing	56577—	
L.	692 R 695 R	Cocket Brush Holder	56577-	
	698 R			
L	698 R 700 R	Nut, Primary Lead Nut, Stationary Contact Support Screw. Snap Ring, Distributor Shaft	56577-	
7	701 R	Screw, Bridge Clamp Cork Washer, Distributor Bearing Oil Seal	56577-	
1	702 R	Cork Washer, Distributor Bearing Oil Seal	56577- 56577-	
7	702 R 703 R	Cork Washer, Rotor Shaft Bearing Retainer, Distributor Bearing Oil Seal Washer	56577-	
Ĺ	704 R	Flat Washer, Distributor Bearing Screw, Distributor Rotor.	56577-	
	705 R	Screw, Distributor Rotor.	56577- 56577-	
L	705 R 706 R	Screw, Breaker Bar Clip. Snap Ring, Distributor Bearing Cup.	56577-	
	707 R	Spacer, Distributor Bearing Cup Lock Nut, Stationary Contact Screw and Point	56577- 56577-	
	708 R 709 R	Lock Nut, Stationary Contact Screw and Point	56577-179114	
	709 R 710 R	Screw, Stationary Contact Support. Support, Stationary Contact.	56577-179114	
L	712 R	Insulator Stationary Contact Support	56577-179114 56577-	
7	715 R 716 R	Pin, Breaker Arm Fulcrum Insulating Strip, Rotor Bearing	56577	
	717 R	Insulating Strip, Rotor Bearing Terminal, Primary Lead Wire	56577-	
	718 R	Terminal, Primary Lead Wire	56577- 136200-	
1	719 R 721 R	Shell, Impulse Coupling Retainer, Rotor Shaft Bearing Cork Washer	56577-	
7	722 R	Care Dates	56577-	
	723 R	Key, Woodruff, Distributor Shaft Lock Washer, Breaker Bar Clip Screw	56577- 56577-	
L.	766 R 766 R	Lock Washer Stationary Contact Support Screw	56577-	
1	766 R	Tools Woohen Primary Load Nut	56577- 56577-	
ľ	766 R 766 R	Lock Washer, Distributor Rotor Screw. Lock Washer, Condenser Screw.		
L.	767 R	Look Washer Frame Cover Screw	1 00011-	
7	767 R	Look Washes Brush Holder Screw	56577- 56577-	
7	768 R 768 R	Lock Washer, End Cap Screw. Lock Washer, Bridge Clamp Screw.	56577-	
7	769 R	Scrow End Can	56577-	
À	770 R 894 R	Coalsot End Can	1 000/1-	
L L	1102 R	Pin, Rotor Gear Rivet, Stationary Contact Support	56577-	
À	1103 R	I Inquistor Stationary Contact Support Kivet	00011	
A	1104 R 414 R	Insulator, Stationary Contact Support Screw Brush Holder, less Brush	56577-	
	A 415 R	Distributor Reush with Spring	1 505/7-	
	A 415 R	Collector Brush with Spring	56577- 56577-	
	A 416 R A 417 R	Bridge Clamp with Rivet Coil Assembly	56577-	
	A 419 R	Distributor Rearing Complete	1 00011-	
	A 419 R	Rotor Shaft Bearing, Complete	56577-	
	A 422 R A 424 R	End Cap Assembly . Condenser with Lead Wire	56577-179114	
L	A 425 R	Condenser with Lead Wire	56577- 56577-	-
	A 428 R A 1624 R			į
	A 2059 R	Rubbing Block Wick and Retainer Breaker Point Assembly (1 AA418 R and 1 AA423 R)	56577-	Ì
1	B 379 R	Brush, Collector, with Spring Distributor Shaft with Gear	56577-	
	B 380 R B 383 R	Potor Accombly with Gear, but without Bearings	1 100011-	1
	B 383 R B 384 R	Thomas Assembler with Load Wire	1 00011-	i
Δ.	B 386 R	T 1 . C I'm Chall writh Engine ('I'n	. 50577-150133	1
	B 707 R B 1084 R	Impulse Coupling Shell with Spring Chp Impulse Drive Member with Pawls End Cap Assembly	179115-	

Part Number NAME AND DESCRIPTION		Magneto Serial Number	Plat
	AB706 R MAGNETO PARTS—Continued		
	FATRRANKS MORSE TYPE DRY2B)—Continued		-
AB 1085 R	Impulse Drive Member with Pawls	136200-	19
B 507 R	Sarow Frame Cover	56577-	19
B 508 R	Cover. Frame Top	56577	19
B 509 R	Gasket Frame Ton Cover (Cork)	56577-	19
B 510 R	Samoni Brisch Holder	56577-	19
B 514 R		56577-	19
B 515 R	Oil Seal Cork, Armature to Frame	56577-	19
	Nest Impulse Coupling	56577-136199	19
	Spring, Impulse Coupling	56577-136199	19
	Holder, Oil Wick	56577-	19
	Wick, Cam Oiler	56577-	19
	Lock Washer, Cam Oil Wick Holder.	56577-	19
B 520 R	Clip, Impulse Coupling Spring.	56577-	19
B 521 R	Rivet, Impulse Coupling Spring Clip	56577-	19
B 522 R	Shim, Rotor Bearing (Copper, .002" Thick)	56577-	19
B 523 R	Shim, Rotor Bearing (Copper, 1002 Thick)	56577-	19
B 524 R	Snim, Rotor Bearing (Copper, 1004 Thick)	56577-	19
B 525 R	Shim, Rotor Bearing (Copper, .006" Thick). Stop Screw, Impulse.	56577-	19
B 594 R	Stop Screw, Impulse	56577-	19
B 595 R	Rivet, Impulse Pawl.	170115	19
B 977 R	Support, Stationary Contact.	170115	19
B 978 R	Insulator, Stationary Contact Support	179110-	19
B 979 R	Sarow Stationary Contact Support	179110-	19
B 980 R	Nut, Impulse Coupling	130200-	19
C 1330 R		56577-	19
C 1333 R	Drive Spring, Impulse Coupling.	136200-	19
C 1334 R	Pawl Impulse Drive Member	56577 -	
C 1335 R	Key, Woodruff, Impulse Coupling	56577-	19
	AD1400 R MAGNETO PARTS		
	(Edison-Splitdorf Type CD Flange Mounted)	100-	20
62	Nut, Breaker Bar Terminal (Was D2723 R)	100-	20
62	Nut, Condenser Lead Wire (Was D2723 R).	100-	20
72	Key, Distributor Gear (Was D2727 R).	100-	20
72		100-	20
515		100-	20
1212	Screw, Front Cover (Was D1145 R).	100-	20
2635	Connection Clip, Ground Outside (Was D2688 R).	100-	1 20
3055	Lock Washer, Front Bearing Plate Screw (Was D2720 R)	100-	20
3055	Lock Washer, Distributor Shaft Screw (Was D2720 R).	100-	20
3055	Lock Washer, Ground Terminal Screw (Was D2720 R)		20
3055	Lock Washer, Pinion Gear Screw (Was D2720 R)	100-	20
3398	Washer, Ground Stud (Was D2716 R).	100-	20
3722	Screw, Rear Bearing Oil Hole Plug (Was D2675 R)	100-	20
3794	Lock Washer, Breaker Bar Spring Screw (Was C1324 R)	100-	20
6140	Washer, Insulating, Breaker Bar Terminal Screw (Was D2712 R)	100-41750	20
6214	Distributor Brush with Spring (Was AD1524 R)	100-41700	20
6763	Washer, Oil Seal (Impulse End) (Leather)	40040-	20
6822	Plate Impulse with Stop Pin (Substitute for AD1543 R)	100-	2
7316	Shell Impulse Coupling, with Spring Locating Pin (Was AD1541 R).	100-	(=== .
7334A	Impulse Drive Member (Was AD1531 R)	100-	20
7340	Sevent Stop Pin Plate (Was D2709 R)	100-	20
7343	Washer Notched Impulse Coupling Nut (Was D2717 R)	100-	2
7344	Hey Nut Impulse Starter (Was D2726 R)	100-	2
7347	Spring Impulse Coupling, with Felt (Was AD1542 R)	100-	2
7348	Felt. Impulse Drive Member (Was D2667 R)	100-	2
7349	Pawl Impulse Counling (Was D2718 R)	100-	2
7350	Washer Impulse Stop Lever (Was D2719 R)	100-	2
7351	Snap Ring, Impulse Pawl (Was D2666 R) Button, Centering, Impulse Spring (Was D2696 R)	100-	2
7366	Button, Centering, Impulse Spring (Was D2696 R).	100-	2
7523	Insulation, Ground Terminal Connector (Was D2687 R)	100-	2
7524	Felt Washer, Rotor Bearing, Impulse End (Was D2673 R)	100-	2
7535	Can Magnet Screw (Was D2698 R)	100-	2
7571	Washer, Insulating, Ground Stud Outside (Was D2715 R)	100-	2
7572	Screw Magnet (Was D2710 R)	100-	2
	Insulator, Coil (Top) (Was D2684 R)	100-	2
	Insulator, Coil (Bottom) (Was D2685 R)		2
7593 7505	Lead Wire, Coil to Ground (Was AD1528 R)	100-	2
7595	LODG MURO LOUTO LECULOU LANAS MILIAZO DJ.		
7595 7606	Color Ministra Clar (Was Deeple B)		1 2
7595 7606 7616	Gasket Timing Slot (Was D2671 R).	100-	
7595 7606 7616 7617	Gasket, Timing Slot (Was D2671 R).	100- 100-	2 2 2
7595 7606 7616	Gasket Timing Slot (Was D2671 R).	100- 100- 100-	

Part Number	NAME AND DESCRIPTION	Magneto Serial Number	Plate No.
	AD1400 R MAGNETO PARTS-Continued		
40000	(Edison-Splitdorf Type CD Flange Mounted)—Continued Screw, Coil Clamp (Was D2707 R)	100-	20
16756 17394	Sarow Timing Slot (Was D2672 R)	100-	20
18309	Comow. Distributor Shaft (Was D2706 R)	100-	20
18309	Screw, Rotor and Distributor Gears (Was D2706 R) Washer, Breaker Bar Terminal Screw (Brass) (Was D2713 R).	100-	20
29335	Washer, Breaker Bar Terminal Screw (Brass) (Was D2713 R).	100-	20
29411	Washer Distributor Gear (Was DZ/14 R)	100-	20 20
2941 1	Washer, Rotor Pinion (Was D2714 R) Lock Washer, Magnet Screw (Was D2722 R)	100-	20
29555			20
29631 30537	Lock Washer, Impulse Shaft (Was D2721 R) Screw, Distributor Bearing Oil Hole (Was D2692 R)	100-	20
35207	Screw. Distributor Bearing Oil Hole (Was D2692 R)	100-18567	20
35251	Scrow Breaker Base Plate (Was 1/2/1/4 K)	100-	20
35252	Screw Contact Bracket Holding (Long) (Was D2703 R)	100-	$\begin{vmatrix} 20\\20 \end{vmatrix}$
51202	Rotor Assembly (Was Al)1540 R)	100 100	20
51209	Plate, Front Bearing (Was D2691 R). Breaker Point Assembly (51274 with 51275) (Was AD1535 R, with		-
*51226	Breaker Point Assembly (512/4 with 512/5) (was AD1555 it, with	100-	20
E 4 0 0 97	AD1536 R). Thumb Nut, Distributor Block (Was D2660 R)	100-	20
51227 51229	Pinion Rotor (Was D2690 R)	100-	20
51230	Gear, Distributor (Was D2680 R)	100-	20
51231	Gear, Distributor (Was D2680 R). Adjusting Plate, Breaker Bar (Was D2677 R).	100-	20
51233	Clamp Coil (Was D2683 R)	100-	$\frac{20}{20}$
51234	Rotor Regring (Was AD1539 R)	100 - 100-	20
51236	Magnet (Was D2697 R).	100-	20
51237	Oil Hole Plug (Was D2669 R) Nut, Breaker Terminal (Special Round) (Was L2724 R)	100-	20
51244	Collar, Distributor Gear Spacing (Was D2681 R)	100-	20
51252 51253	Distributor Bearing (Was AD1537 R).	100-	20
51254	Gasket Front Cover (Was D2663 R)	100-	20
51255	Dowel Pin Front Cover (Was D2664 R)	100-	20
51256	Insulation, Breaker Stud (Was D2679 R)	100-	20 20
51257	Terminal Bracket, Breaker Bar Spring (Was D2678 R)	100 <u>–</u> 100–	20
51266	Retainer, Felt Washer Rotor Bearing (Was D2674 R)	100-	20
51267	Gasket, Distributor Block (Was D2662 R). Disk, Safety Gap (Was D2676 R).	100-	20
51271 51272	Screw, Contact Bracket Pivot (Was D2701 R)	100-	20
51273	Washer Contact Bracket (Was 1)2711 R)	100	20
51283	Distributor Cam and Shaft (Was D2682 R)	100-	20
51285	Wire Condenser Lead (Was AD1526 R)	100-	20
51286	Wire, Breaker Lead (Was AD1530 R).	100- 100-	20
51287	Terminal Connector, Ground (Was D2689 R)	100-	20
51301	Cover, Timing Slot (Was 2670 R). Wire, Primary Lead (Was AD1529 R).	100-	20
51315 51432	Coil Complete, with Primary and Ground Leads (Was AD1527 R)	100-	20
51435	Sealing Can. Main Bearing (Was D2693 R)	100-	20
51436	Comton Drugh (Wag A D1510 R)	100-	20
51439	Front Cover, Gasket and Dowel Pin (Was AD1525 R)	100-	20 20
51441	OJ (W AT)1599 D)	100- 100-	20
51452	Distributor Block, Complete (Was AD1523 R). Coil Spring, Distributor Block, High Tension Contact (Was D2661 R)	100-	20
51469 51590	Housing, Magneto (Was AD1532 R).	100-	20
51530 51580	Com Winer and Bracket (Was AD) 533 R)	100-	20
51655	Washer Distributor Bearing Seal (Was 1)2888 R)	18568-	20
51656	Felt Distributor Rearing Seal (Was D2889 K)	18568-	20
51664	Dietzihutor Reush with Spring (Was AD 1882 R)	41757-	20 20
51666	Snan Ring Distributor Bearing (Was D2937 K)	42009-	20
51673	Distributor Potor (Was Allib34 R)	100	20
53367	Screw, Connector Plate (Was D2702 R). Screw, Contact Bracket Holding (Short) (Was D2702 R).	100-	20
53367	Chim Dotos Roosing 009" (Was 1)2694 K)	1 100	20
63399 63400	Shim Rotor Rearing 003" (Was D2695 R)	100-	20
63643	Screw. Distributor Block (Was D2699 R)	100-	20
C 1335 I	D Ver Deter Sheft (Splitder 73)	100-	20 20
C 1350 I	I cale Washer Timing Slot Screw (Splitdorf 23149)	100-	20
	P Look Washer Condenser Lead (Splitdorf 23149).	100-	20
C 1350 F			, a, U
C 1350 F C 1350 F	Distributor Block Screw (Splitdori 23149)	100-	20
C 1350 F C 1350 F C 1350 F	Lock Washer, Distributor Block Screw (Splitdorf 23149)	100-	20 20
C 1350 E C 1350 E C 1350 E C 1350 E	Lock Washer, Distributor Block Screw (Splitdorf 23149) Lock Washer, Breaker Bar Terminal Screw (Splitdorf 23149) Lock Washer, Coil Clamp Screw (Splitdorf 23149) Lock Washer, Ground Stud (Splitdorf 23149)	100-	20 20
C 1350 F C 1350 F C 1350 F	Lock Washer, Distributor Block Screw (Splitdorf 23149) Lock Washer, Breaker Bar Terminal Screw (Splitdorf 23149) Lock Washer, Coil Clamp Screw (Splitdorf 23149) Lock Washer, Ground Stud (Splitdorf 23149)	100-	20

^{*}Set of points. For best results replace both points.
Individual points will be furnished only on special order.

Part Number	NAME AND DESCRIPTION	Magneto Serial Number	Pl N
	AB757 R MAGNETO PARTS		1
4 A 6 4	(Wico Type AP477 B) Nut, Pinion (Was B1082 R)	5867-	2
1031	Nut, Pinion (Was B1082 R)	5867-	' 2
1083 1084B	Gasket, Gear Case (Was B1064 R). Washer, Gear Case Sealing, Cork (Was B1041 R)	5867-	1 2
1085	Conv. Conv. Conv. (Was B1093 R)	28b. -	2
1092	Spring Drive (Was B1074 R). Trip Arm (Was B1075 R) Lock Nut, Impulse (Was B1072 R).	5867-	2
1094	Trip Arm (Was B1075 R)	5867-	2
1098	Lock Nut, Impulse (Was B1072 R)	5867-	: 2
1110	Pad. Gear Case Oil (Was B1065 R)	2001-	: 2
1116	Gasket Cover (Was B1042 R)	5867-	+ 2
1117	Screw Cover (Was B1044 R). Washer Cover Screw, Leather (Was B1045 R).	5967	2
1118	Coil Contact (Was B1043 R)	5867-	2
1121 1129	Gasket, End Plate (Was B1077 R)	5867-	
1131	Seel Drive Shaft Felt (Was B1078 R)	5867-	
1146	Key Pinion Gear (Was B1083 R)	5867-	
1147	Gear Pinion (Was B1066 R)	086 <i>(</i> −	1 5
1151	Diek Oiling (Was B1067 R)	5867-	1 2
1152	Scraper, Oil (Was B1080 R) Spring, Oil Scraper (Was B1081 R)	5867-	
1153	Spring, Oil Scraper (Was B1081 R)	5867-	
1163	Regring Rotor (Was AB1226 R)	586 <i>1</i> -	
1165	Clip, Condenser (Was B1051 R).	5867-17866	
1167	Stud, Cam (Was B1057 R)	5867- 5867-	
1168	Wick, Cam Stud Oil (Was B1058 R).		1
1169	Pad, Cam Stud Oil (Was B1059 R). Support, Cam Stud Oil Pad (Was B1060 R).	5867-	
1170 1171	Bod Main Oil (Was B1061 R)	5867-	
1193	Pad, Main Oil (Was B1061 R). Block, Breaker Point Spring (Was AB1213 R).	5867-	
1194	Pod Com Oil (Was B1038 R)	2001-	:
1197	Washer Breaker Arm Spacing (Was B1087 R)	5867-	
1197T	Shim Breaker Arm Spacing Washer	0001-	
1207	Washer Breaker Arm Clamp (Was B1086 R)	5867-	
1208	Washer, Friction (Was B1090 R).	5867-	
1210	Clip, Distributor (Was B1039 R)	5867-	
1216	Brush, Distributor (Was B1034 R)	5867-	
1217	Spring, Distributor Brush (Was B1035 R) Clamp, Coil Core (Was B1069 R)	5867 <u>-</u>	
1232 1418	Spacer, Breaker Arm (Was B1063 R)	5867-	
1433B	Cup, Drive (Was B1108 R).	5867-	
1434B	Plate End (Was R1109 R)	5867-	į
1641	Screw End Plate (Was B1094 R)	5867-	ĺ
1729 R	Lock Washer Pinion Nut	5867-	
1730 R	Cotter Key Impulse Lock Nut	5867-	1
1759	Plate, Coil Protecting (Was B1071 R)	5867	
1786	Nut, Condenser Lead (Was B1068 R)	5867_	:
1883	Gear Case Sealing Washer Cover (Was B1040 R). Gasket, Distributor Cap (Was B1106 R).	5867-	
2219	Lock Washer, End Plate Screw (Was B1091 R)	5867-	
2236 2264B	Wedge, Coil (Was B1070 R)	5867-	1
2405	Support Condensor (Was B1050 R)	5867-	
2442	Clip, Condenser (Was B1271 R). Screw, Condenser Clip Drive (Was B1272 R).	17867-	
2443	Screw, Condenser Clip Drive (Was B1272 R)	17867-	
178XA	Pirrot Trin Arm (Was K1054 R)	5001-	
243X	Snan Ring, Trip Arm (Was B1076 R)	5867-	
705 R	Screw Breaker Arm Clamp	5867-	
705 R	Screw, Breaker Arm Spring.	5867_	:
705 R	Screw, Condenser Support.	5867 -	1
705 R	Screw, Breaker Plate Lock Washer, Gear Case Screw	5867 -	
1320 R 1344 R	Lock Washer, Gear Case Screw Lock Washer, Condenser Clip Nut	5867-	
1344 R	Lock Washer Condenser Lead Nut.	5867-	
1344 R	Lock Washer Coil Contact Screw	5867-	
1350 R	Lock Washer Breaker Plate Screw	586 i -	
1350 R	Lock Washer Breaker Arm Clamp Screw	5867 -	
1350 R	Lock Washer Breaker Arm Spring Screw	5867-	
1350 R	Lock Washer Fixed Contact Screw	5867-	
1350 R	Lock Washer, Condenser Support Screw	5867-	
1350 R	Lock Washer, Coil Core Clamp Screw	5867- 5867-	
KA 761	Nut, Condenser Contact (Was B1048 R) Washer, Cover Screw Was B1047 R)	5867 -	
XA 256 XA 256	Washer, Fixed Contact Screw (Was B1047 R)	5867-	
	Oil Plug (Was B1107 R)		

Part Number	NAME AND DESCRIPTION	Magneto Serial Number	Pla No
	AB757 R MAGNETO PARTS-Continued		
	(Wico Type AP477 B)	5867-	2:
M 32XA		5867-17866	$\tilde{2}$
M 71X	Nut, Condenser Clip (Was B1052 R)	5867-	2
M 94X	Key, Impulse Coupling (Was B1084 R). Screw, Coil Core Clamp (Was B1092 R).	5867-	2
M 126XB	Washer, Condenser Insulating (Was B1049 R)		2
M 127X	Screw, Coil Contact (Was B1046 R)	5867-	2
M 155X	Driven Flange Group (Was AB1221 R)	5867-	2
X 1097	Conservation Agreements (Work AR1917 R)	5867-	2
X 1122 X 1134	Tompules Step Group (Was AR1222 R)	5867	2
X 1134 X 1145	Rotor Assembly (Was AB1223 R) Ventilating Screen Group (Was AB1208 R).	5867-	2
X 1220	Ventilating Screen Group (Was AB1208 R)	5867-	2
X 1230	Coil Core Group (Was AB1219 R) Condenser to Breaker Lead Group (Was AB1225 R)	0001-	2
X 1331	Condenser to Breaker Lead Group (Was AB1225 R)	5867-	2
X 1570	Com Chair (Was A R1916 R)	5867-	2
X 2236	Dietributor Arm Group (Was ABIZIU K)	5867-	2
X 2228	Distributor Con (Was AR1230 R)	5867-	$\frac{2}{2}$
X 2229	Secondary Interlead Group (Was AB1229 R)	5867-	2
X 2231	Breaker Plate Assembly (Was AB1232 R)	5867-	2
X 2237	Gear and Breaker Case Group (Was AB1231 R)	5867- 5867-	2
X 2296	Main Housing Assembly (Was AB1224 R).	5867 -	2
X 2595	Condenser Assembly (Was AB1220 R)	5867-	2
X 2770	Coil Unit (Was AB1218 R)	0001-	-
X 3342	Breaker Point Assembly (X1205 and 1196) (Was AB1211 R and AB1214 R)	5867-	2
THE	AB1214 R) End Plate with Oil Seal	5867-	2
X 3543	End Plate with Oil Seal		
	AH653 R MAGNETO PARTS		
•	(Wico Type C)		
15-186	Gardina Daire (Was H649 D)	04600-	2
16-480	Lock Spring, Distributor Arm (Was H642 R)	04600-	2
16-491C		04600-	2
16-X477B	Distributor Asses with Spring (Was AH/6) K).	04600-	2
16-583	Wacher Drive City Sharing (Drass) (Was Dust IV)	04600-	2
16-738		04600-	2 2
16-738	C Declar Assa Casing (Wag K214 K)	04600- 04600-	2
1118	Washam Caram Capam (Lagrage) (Was Diudi) Di	04600-	2
1118	Washer, Distributor Cap (Leather) (Was B1045 R)	04600-	2
1152	Scraper, Oil (Was B1080 R)	04600-	2
1153	Spring, Oil Scraper (Was B1081 R). Washer, Breaker Arm Spacing (Was B1087 R).	04600-	2
1197	Shim Breaker Arm Spacing (Was Brook E)	04600-	2
1197 T	Washer, Breaker Arm Clamp (Was B1086 R)	04600-	2
1207	Pad, Main Oil (Was E209 R)	04600-	2
137 9	Candonson (Was F215 R)	04600-	2
1383	Coil Compact Secondary Interlead (Was EZZI R.)	04600-	2
1397	Savare Secondary Interlead Contact (Was Hood N)	04600	2
1404 1418	Change Daniers Approx (Was B1163 B)	04600-	2
1 53 3	Control Condenses Case (Was E216 R)	04600-	2
1727A	Torminal Primary Lead (Was H643 R)	04600-	2
1760	Diago Coil Descript (Wes 8224 K)	04600-	! 4
1814	Torminal Drimary Ground (Was H644 K).	04600-	6
2061B	(C 1) (W (1647 D)	04600-	6
2121		04600- 04600-	6
2122	Change Deisson Flangs (Was Hood K)		- 6
2264B		04600- 04600-	: 6
2288	Detailed Tomas Comme (Mod H657 R)	04600-	
2495		04600-	
2496	Coolean Impulso Ston (Was H655 H)	04600-	
2497	Canland Distributor Can (Was Hoop K)	04600-	
2503	Clamp, Coil Core (Was H658 R)	04600-	
2504	Gasket, Cover (Was H657 R). Plate, Oil Pad Spring (Was H660 R).	04600-	1 9
2505	Plate, Oil Pad Spring (Was H660 R). Screw, Distributor Cap (Was H662 R).	04600-	
2537	Screw, Distributor Cap (Was Hob2 R). Screw, Cover (Was H663 R).		1 :
2538			1.5
2641	Distriction (Titon UCEO D)	75000	1 1
2745	Old I I Then be (Wee A H763 P)	U460U-	i e
A 33%			
A 179X	777 - 751076 D	04600-	: 5
A 243X			6
A 705 R	Timed Compact Company	U4600-	:
C 1350 R	Lock Washer Secondary Interlead Contact Screw.	04000	:
	Lock Washer, Coil Core Clamp Screw	04600	

Part Number	NAME AND DESCRIPTION	Magneto Serial Number	Plate No.
	AH653 R MAGNETO PARTS—Continued (Wico Typs C) Lock Washer, Condenser Screw Lock Washer, Breaker Arm Spring Screw Lock Washer, Impulse Stop Screw Washer, Drive Cup Spacing (Steel) (Was H650 R).	Serial Number 04600- 04600- 04600- 04600- 04600- 04600- 04600- 04600- 04600- 04600- 04600- 04600- 04600- 04600- 04600- 04600-	
X 3168 *X 3343	Cover with Breaker Plate Assembly (Was AH767 R) Breaker Point Assembly (X1408 and 1196)	04600- 04600-	22 22

^{*}Set of Points. For best results replace both points. Individual points will be furnished only on special order.

Part Number	NAME AND DESCRIPTION	Serial Number	Plate No.
	SCHEBLER CARBURETOR (AA580 R)		
1-K	Spring, Friction Ball (Was 57W)	AO-1000 -	18
15-29	Screw, Choker Disk (Was SI-18)	AO-1000-	18
15-57	Adjusting Screw, Throttle Lever (Was 71W)	AO-1000-	18
15-285	Screw, Throttle Disk (Was 70W)	AO-1000-	18
18-O	Spring, Throttle Stop Spring, Nozzle Retaining (Was 65W)	AO-1000-	18
25-Ј	Spring, Nozzle Retaining (Was 65W)	AO-1000-	18
25-▼	Spring, Choker Lever Friction (Was 68W)	AO-1000-	18
321 R	Gasket, Carburetor to Manifold	AO-1000-	18
A 705 R	Screw in Swivel Pin	AO-1000-	18
AA 580 R	Carburetor, Complete	AO-1000-	18
AB 1843 R	Choker Lever and Shaft Assembly	AO-1000-	18
B 1663 R	Pin, Swivel	AO-1000-	18
B 1664 R	Washer, on Swivel Pin	AO-1000-	18
D 392 R	Body, Solder Bushing, Fuel Pipe (Schebler S2192)	AO-1000-	18
DLT-13	Bowl, Casting (Was B449 R)	AO-1000-	18
P 52	Washer, Choke Lever Friction Spring (Was 72W)	AO-1000-	18
P 348	Choken Diele Air Volume	AO-1000-	18
P 710	Choker Disk, Air Valve	AO-1000-	18
P 791	Gasket, Float Valve Seat (Was 73W)	AO-1000-	18
P 850	Washer, Choker Friction (Was 74W)	AO-1000-	18
	Lever, Float (Was 75W)	AO-1000-	18
	Disk, Throttle (Was 76W)	AO-1000-	18
P 948	Gasket, Strainer (Was 77W)		18
P 950	Gasket, Strainer (Was (W)	AO-1000-	18
P 951	Gasket, Bowl (Was 78W)	AO-1000-	18
S 93B	Screw, Throttle Lever (Was 17W)	AO-1000- AO-1000-	18
S 98	Pipe Plug, Hex. Head (Was 79W)		18
S 98B	Pipe Plug, Headless (Was 80W)	AO-1000- AO-1000-	18
S 211G	Stop Pin, Throttle Lever (Was 67W)		18
S 245	Lock Washer, Throttle Disk Screw (Was 81W)		18
S 251A	Friction Ball, Needle Valve (Was 41W)	AO-1000-	
S 763	Plug Screw for Drilled Holes (Was A1830 R)	AO-1000-	18 18
S 1121	Drain Cock	A U-1000-	
S 1393	Lock Washer, Choker Disk Screw (Was 63W)	AU-1000-	18
S 1506	Drill Plug, (7 32", -32) (Was 83W)	AU-1000-	18
S 2041	Drill Plug, (1 4", -28) (Was 85W)	AU-1000-	18
S 2146	Pin, Float Pivot (Was 90W)	AU-1000-	18
S 2147	Screw, Float Bearing (Was 91W)	AU-1000-	18
S 2151-C	Idle Plug (Was A832 R)	AU-1000-	18
S 2154	Screw, Choker Friction Spring (Was 94W)	AO-1000-	18

Part Number	NAME AND DESCRIPTION	Serial Number	Plate No.
	SCHEBLER CARBURETOR (AA580 R)—Continued		
S 2183A S 2369 S 2424 S 2471 S 2482 S 2502 SI-10 X 1178B X 2457 X 2458 X 2461	Nozzle (Was 95 W) Shaft, Throttle (Was C2502 R) Nut, Bowl Retaining (Was B450 R) Bushing, Throttle Shaft, Upper (Was C2504 R) Bushing, Throttle Shaft, Lower (Was D2530 R) Plug Screw for Drilled Holes (Was 45 W) Clamp Screw, Throttle Lever Adjusting Screw (Was 10 W) Screw and Washer, Float (Was 4 W) Cork Float (Was 69 W) Needle, High Speed	AO-1000- AO-1000- AO-1000- AO-1000- AO-1000- AO-1000- AO-1000- AO-1000- AO-1000- AO-1000-	18 18 18 18 18 18 18 18 18
X 2462 X 2653 X 2692 X 2774	Strainer, Complete Float Valve and Seat Assembly (Was C2501 R) Throttle Lever Assembly (Was AA578 R) Body, Carburetor, with Bushing (Was AA744 R)	AU-1000-	18 18 18
	AIR CLEANER		
A 447 R A 971 R A 1269 R A 1401 R A 1966 R A 1967 R AA 1287 R AA 1289 R AA 1674 R AA 1675 R AA 1676 R C 1572 R D 1034 R	Clamp, Air Cleaner Elbow Hose. Hose, Air Cleaner Elbow to Carburetor Gasket, Air Cleaner Snap Ring, Air Cleaner Bracket Intake Plate Intake Plate, Air Cleaner Bracket (Fits AO-1000- with AA1289 R) Lock Ring, Bafflle. Lock Ring, Filter. Air Cleaner, Complete, United Elbow, A959 R Carburetor Air Inlet with Pipe Bracket, A1781 R Air Cleaner, Complete Body, Air Cleaner Baffle with Handle. Oil Cup and Clip Assembly Wing Nut Gasket, Elbow to Carburetor	AO-1000- AO-1000- AO-1226- AO-1000- AO-1000- AO-1000- AO-1000- AO-1000- AO-1000- AO-1000- AO-1000- AO-1000- AO-1000- AO-1000-	18 18 18 18 18 18 18 18 18 18 18 18 18 1
A 577 R AA 1340 R AA 1341 R C 1591 R D 1083 R JD 7751	TOOL BOX AND TOOLS Socket Wrench for Spade Lug and Flywheel Bolt Nuts. Tool Box and Dash, Complete Tool Box Assembly Socket for Cylinder Head Nuts. Socket Wrench for Connecting Rod Bolt Nuts Grease Gun, No. 6556.	AO-1000-1743 AO-1744- AO-1000- AO-1000-	23 5 23 23 23 23
	POWER SHAFT PARTS		00
405 R 405 R 551 R 552 R 558 R 558 R 561 R 562 R 564 R 565 R 565 R 565 R 565 R 565 R 567 R 574 R 575 R 576 R 577 R 578 R 57	Ball, Power Shaft Shifter. Shaft, Power Shaft Shifter. Shifter, Power Shaft Gear Arm, Power Shaft Shifter. Gear, Power Shaft Bevel (17 Teeth) Bushing, Power Shaft Bevel Gear, Bronze. Washer, Power Shaft Bevel Gear, Thrust. Washer, Power Shaft Bevel Gear, Retaining Snap Ring, Power Shaft Bevel Gear Bushing, Power Shaft Drive Shaft. Cover, Power Shaft R. H. Bearing Shim, Power Shaft R. H. Bearing Cover, Thin Shim, Power Shaft R. H. Bearing Cover, Thin Shim, Power Shaft R. H. Bearing Cover, Thick Shaft, Power Snap Ring, Power Shaft Rear End Gasket, Power Shaft Stuffing Box Gasket, Power Shaft Oil Seal Housing Gasket, Power Shaft Guard Packing, Power Shaft Guard Packing, Power Shaft Rear End (3 used) Stuffing Box, Power Shaft Rear End Gland, Power Shaft Rear End Gland, Power Shaft Rear End Gear, Power Shaft Shifter Hand Gear, Power Shaft Sliding (21 Teeth) Pinion, Power Shaft Drive Guard, Power Shaft End	AO-1000- AO-1000- AO-1000- AO-1000- AO-1000- AO-1000- AO-1000- AO-1000- AO-1000- AO-1000- AO-1000- AO-1000- AO-1000- AO-1000- AO-1829- AO-1000-1828 AO-1000-1828 AO-1000-1828 AO-1000-1828 AO-1000-1828 AO-1000-AO-1000- AO-1000-AO-1000- AO-1000-AO-1000- AO-1000-AO-1000-	233333333333333333333333333333333333333

JOHN DEERE MODEL "AO" TRACTOR

Part	NAME AND DESCRIPTION	Serial	Plate
Number		Number	No.
*A 2062 R *A 2195 R *A 2196 R *A 2196 R AA 3004 R AB 2578 R AD 1770 R B 1680 R D 377 R D 469 R D 993 R To 1164 R *JD 7664 R JD 7664 R *JD 7673 R *JD 7914 R	POWER SHAFT PARTS—Continued Pinion, Power Shaft Drive Shaft and Bevel (16 Teeth) Gear, Power Shaft Bevel (16 Teeth) Washer, Power Shaft Bevel Gear Thrust Housing, A2543 R, with Power Shaft Oil Seal. Oil Seal, Power Shaft Lead Washer, Cap Screw, Power Shaft Drive Shaft, R. H. Bearing Cover (Box of 50) Cover, Power Shaft Opening Spring, Power Shaft Opening Spring, Power Shaft Shifter Hand Lever Welsh Plug, in Power Shaft Shifter Lever Opening in Case Spring, Power Shaft Shifter Yoke Woodruff Key, Power Shaft Drive Shaft Pinion Bearing, Countershaft Idler Gear, R. H. Bearing, Power Shaft, Rear Bearing, Power Shaft Drive Shaft, R. H. Bearing, Power Shaft Drive Shaft, R. H. Bearing, Countershaft Idler Gear (Roller Assembly), R. H.	AO-1829- AO-1000- AO-1829- AO-1000- AO-1829- AO-1000- AO-1000- AO-1000- AO-1000- AO-1000-	23 23 23 23 23 23 23 23 23 23 23 23 23 2

^{*}Repairs for Heavy-Duty Power Shaft.

Part Number	NAME AND DESCRIPTION	Starting and Lighting	Lighting only	Starting only	Serial Number	Plate No.
A 1225 R A 1225 R A 1225 R A 1225 R A 2071 R A 2071 R A 2072 R A 2233 R A 2238 R A 2283 R A 2283 R A 2283 R A 2284 R A 2284 R A 2294 R A A 2904 R A A 2004 R A A 2004 R A A 2075 R A A 2076 R A A B 1189 R A B 1189 R A B 1200 R A B 1855 R A B 1855 R A B 1030 R B 1047 R	LIGHTING AND STARTING EQUIPMENT Clip, Cable, Choke Tube to Tank Support. Clip, Cable, Wiring Harness to Tractor. Clip, Cable, Rear Lamp Wire to Tractor. Bracket, Generator. Belt, Generator. Cover, Crank Case. Gear, Flywheel Starter. Bracket, Fuel Control. Dash. Plate, Battery Clamp Cross. Support, Battery Box. Body, Breather. Extension, L. H. Dust Shield Ratchet, Flywheel Crank. Harness, Wiring. Wire, Rear Lamp Box, Tool. Pulley, Generator Drive. Motor with Magnetic Switch, Starting. Box with Bottom, Battery. Clamp with Bolts, Battery. Wire, Starter Switch to Magnetic Switch. Cover with Stack Assembly, Breather. Guard with Supports, Flywheel Flywheel, A2293 R, with Bolts and Starter Gear Switch, Light. Rod, Light Switch Control. Cable, Battery Ground. Lamp, Tractor, R. H. Lamp, Tractor, L. H. Generator. Wire, Battery to Ammeter. Switch, Starter Pull Rod, Starter Switch Control. Choke Rod and Tube Assembly. Wire, Ammeter to Starting Switch. Cable, Battery to Starting Motor. Clamp, Negative Battery Terminal. Harness, Generator Wiring Wheel with Shaft and Pin, Cranking Ammeter with Clamp. Shaft, Cranking (used with Tractor Steering Wheel) Lamp, Dash Lamp, Tractor, Rear Bracket, Head Lamp Pulley, Generator Adjusting. Clip, Conduit. Pad, Battery. Support, Choke Tube. Conduit, Wiring Harness. Pin, Cranking Shaft Washer on Generator Adjusting Strap to Generator Cap Screw (.038"x3"4"O.D.x21.64" I.D.) Woodruff Key in AB2571 R Cranking Shaft. Bracket, Lamp, Rear	X X X X	XXXXX XX XXXXXXX XX XXXXXXX XX XXXXXXX XX XX XXXX	XX XXXXXXX XXXXXX XXXXXX XXXXXX XXXXXX XXXX	AO-1000- AO-1000-	44444444444444444444444444444444444444
			į	Ì	*	i

F	erder Part Imber	For Attaching	NAME AND DESCRIPTION	Size	Quan- tity Used	Pla
			CAP SCREWS			
	1					
			T.			
					-	
					40	
			LENGTH			
			,			
	1684 R	A 11 R	Differential Bearing Quill to Case	1/2"x1-1/2" 3/8"x1"	3 5	١, .
_	1670 R	A 41 R A 51 R	In L. H Governor Bearing Housing to Case. Radiator to Front End	5/8"x2-1/4"	2	1:
D A	942 R 310 R	A 51 R A 69 R	Sliding Gear Shaft R. H. Bearing Cover to Case	·		
-			(Drilled)	7/16"x1-1/4"	2 3	
D	474 R	A 178 R	In Cam Follower Guide Support Camshaft Lock Plate to Gear	1/2"x1-3/4" .375372x1"	2	1:
A	487 R 1669 R	A 253 R A 550 R	Sliding Gear Shaft and Countershaft Bearing			
	1000 2		Cover to Case	3/8"x3/4"	6	
D	459 R	A 565 R	Power Shaft R. H. Bearing Cover to Case	3/8"x1"	2	
	1670 R	A 774 R	(Drilled) Power Shaft Stuffing Box to Cover	3/8"x1"	3	
	1670 R	A 902 R	Crank Case Cover to Case.	3/8"x1"	7	
	1671 R	A 918 R	Coor Shift Look Scrow	3/8"x1-1/4" 1/2"x1-1/4"	1 2	1.
	1683 R 1683 R	A 927 R A 931 R	Fan Shaft Support to Front End Water Pipe to Radiator	1/2'' x 1-1/4''	2	:
ī	871 R	A 944 R	In Speed Control Shaft Bracket.	5/16"x1-1/4"	2	.
3	806 R	A 1152 R	Oil Filter Body to Head	5/16"x9/16" 3/8"x1"	3	:
•	1670 R	A 1180 R A 1597 R	Fan Shaft Rear Bearing to Governor Case. Oil Pump Drive Gear Bearing to Cam Follower	J/O AI		
0	916 R	A 1597 R	Guide (Drilled)	3/8"x3/4"	2	
	1669 R	A 1655 R	Clutch Fork Shaft Bearing to First Reduction	9 1911-9 1411	2	
_	455 5	A 4001 D	Gear Cover Clutch Driving Disk Washer to Crankshaft.	3/8"x3/4" 5/8"x1-1/2"	1	1:
0	475 R 1667 R	A 1661 R A 1672 R	L. H. Main Bearing Cover to L. H. Main Bearing	•		
	1001 14	2 1012 1	Housing	5/16"x1"	2	
A .	309 R	A 1672 R	L. H. Main Bearing Cover to L. H. Main Bearing	5/16"x1-3/4"	3	1.
A	313 R	A 1678 R	Front End to Cylinder	5/8"x1-3/4"	2	.
Ā	951 R	A 1678 R	Front End to Cylinder	5/8"x2"	2 4	1.
<u>A</u>	951 R	A 1678 R	Front End to Case Front End to Cylinder (Special Head)	5/8"x2" 5/8"x3-3/4"	2	1:
B A	568 R 313 R	A 1678 R A 1680 R	Clutch Lever Bracket to Rear Axie Housing	5/8''x1-3/4''	3	.
E34	1676 R	A 1686 R	Rear Axle Housing Cover to Housing	7/16"x1-1/4"	16	
	1682 R	A 1692 R	R. H. Dust Shield and Fender Reinforcement to First Reduction Gear Cover	1/2"x1"	2	1.
	1682 R	A 1693 R	T U Duct Shield to Transmission Case	1/2"x1"	2	.
	1671 R	A 1726 R	On Cowl Fastening.	3/8"X1-1/4"	1 4	1.
	1683 R	A 1733 R	In Steering Worm Housing L. H. Citrus Fender Brace to Crank Case.	1/2"x1-1/4" 5/8"x3-1/4"	1	
7	1758 R 1671 R	A 1879 R A 2288 R	Breather Body to Crank Case Cover	3/8"x1-1/4"	2	
	1670 R	AA 227 R	Camshaft Rearing Housing to Case	3/8"x1"	2 2	1
	1670 R	AA 580 R	Carburetor to Manifold.	3/8"x1" 1/2"x1-1/4"	4	:
	1683 R 1670 R	AA 565 R AA 741 R	Upper Water Pipe to Cylinder Transmission Case Cover to Case Underdrive	3/8"x1"	6	
	1683 R	AA 813 R	Correspond Case to Case	1/2"X1-1/4	5	1.
	1684 R	AA 813 R	Governor Case to Case.	3 1811 23 1411	2 2	1
	1669 R 1670 R	AA 818 R AA 823 R	Front Fan Bearing Housing to Support Transmission Case Cover to Case. Clamp for Oil Filter Adjusting Screw Oil Filter Cover to Head (Full Length Thread)	3/8"x1"	6	
	1671 R	AA 861 R	Clamp for Oil Filter Adjusting Screw	3/8"x1-1/4"	1	-
<u>A</u>	871 R	AA 861 R	Oil Filter Cover to Head (Full Length Thread).	5/16"x1-1/4"	2	
A	1668 R 1271 R	AA 861 R AA 929 R	of filter Cover to flead.	5/16"x3"	4	
<u>a.</u>	313 R	AA 1266 R	Rear Axle Housing to Case. First Reduction Gear Cover to Case. First Reduction Gear Cover to Case.	5/8"x1-3/4"	12	
	1676 R	AA 1274 R	First Reduction Gear Cover to Case.	7/16"Xl-1/4" 7/16"X4-1/4"	7	
B C	155 R	AA 1274 R AA 1277 R	R. H. Brake Housing to Case.	1/2"x1-7/8"	$\bar{2}$	
•	1871 R 1684 R	AA 1277 R AA 1278 R	L. H. Brake Housing to Case	1/2'' x 1-1/2''	2	-
	1670 R	AA 1287 R	Carburetor Intake Elbow to Carburetor	3/8"x1"	1 3	
	1683 R	AA 1289 R	Air Cleaner Bracket to Radiator 100 12nk	5/8"x1-1/2"	2 2	1.
a A	312 R 1673 R	AA 1309 R AA 1309 R	R. H. Brake Housing to Case L. H. Brake Housing to Case Carburetor Intake Elbow to Carburetor Air Cleaner Bracket to Radiator Top Tank R. H. Main Bearing to Case (Drilled) R. H. Main Bearing to Case (Drilled) L. H. Main Bearing to Case	5/8"x2"		
Ď	475 R	AA 1310 R	L. H. Main Bearing to Case	5/8''x1- $1/2''$	3	

	Order Part umber	For Attaching	NAME AND DESCRIPTION	Size	Quan- tity Used	Plate No.
D D A B	475 R 2461 R 1671 R 871 R 155 R 1676 R 1670 R 475 R 1670 R	AA 1330 R AA 1355 R AA 1366 R AA 1407 R AA 1683 R AA 1683 R AA 2004 R AA 3001 R	CAP SCREWS—Continued Platform to Rear Axle Housing. Drawbar Support to Rear Axle Housing. On Citrus Fender Flywheel Guard Lock Plate. Hub Cap to Hub (Disk Type Wheel) First Reduction Gear Cover to Case. First Reduction Gear Cover to Case. Starting Motor to Crank Case Cover Platform to Rear Axle Housing Power Shaft Oil Seal Housing to Rear Axle	5/16"x1-1/4" 7/16"x4-1/4" 17/16"x1-1/4" 13/8"x1" 5/8"x1-1/4"	4 3 1 6 1 7 3 3	
A D	1670 R 1672 R 1672 R 1672 R 1671 R 1671 R 1670 R 1683 R 1670 R 1685 R 1685 R 1686 R 137 R	AA 3004 R AB 653 R AB 706 R AB 757 R AC 119 R AD 452 R AD 1400 R B 241 R B 247 R B 247 R B 639 R B 639 R B 1028 R B 1033 R B 1680 R	Housing Cover. In Power Shaft Oil Seal Housing. Magneto to Governor Case. Magneto to Governor Case. Magneto to Governor Case. Magneto to Governor Case. Hub Cap to Hub (Spoke Type Wheel) In Front Wheel Knuckle Nut. Magneto to Governor Case. Oil Pump Body to Case. Oil Pump Body to Case. Oil Pump Cover to Body Spring to Governor Arm. Brake Latch to Brake Housing—R. H. Brake Latch to Brake Housing—L. H. Head Lamp Brackets to Radiator Top Tank. Generator Adjusting Strap to Generator. In Power Shaft Spring Cover.	3/8"x1" 3/8"x1-1/2" 3/8"x1-1/2" 3/8"x1-1/2" 3/8"x1-1/4" 3/8"x1-1/4" 3/8"x1-1/4" 3/8"x1-1/4" 3/8"x1-1/4" 3/8"x1" 3/8"x1" 1/2"x2" 1/2"x2" 1/2"x2" 5/16"x1-1/4"	3 3 2 2 2 3 1 1 2 3 4 1 1 1 1 1 3	
			CAP SCREWS—FILLISTER HEAD			
A	2211 R	AA 1930 R	In Generator Drive Pulley Assembly SET SCREWS—SQUARE HEAD —CUP POINT	5/16"x1-1/4"	2	
A A	318 R 318 R	A 918 R A 1416 R	For Gear Shift Shaft. For Gear Shift Shaft (Underdrive) SET SCREWS—SQUARE HEAD —DOG POINT	1/2″x3-1/4″ 1/2″x3-1/4″	1	
A D A A	320 R 1086 R 320 R 320 R 320 R	A 80 R AA 1318 R A 1735 R A 1735 R A 1796 R	In Shutter Control Lever. Pulley Adjusting Screw. In Speed Control Bracket. In Speed Control Lever. In Shutter Control Bracket.	5/16"x3/4" 5/16"x3/4"	1 1 1 1 1	
			SET SCREWS—SQUARE HEAD— CONICAL POINT			
A	1253 R	A 1241 R	LENGTH —>	3,8″ x1 ″	1	

	Order Part umber	For Attaching	NAME AND DESCRIPTION	Size	Quan- tity Used	Plate No.
			MACHINE SCREWS-ROUND HEAD		# # 1 1 1	
			LENGTH —			
e e e e	2162 R 2064 R 2064 R 2064 R 2064 R 2064 R	A 1655 R AA 824 R AA 1528 R AA 2058 R B 271 R B 1592 R	Clutch Fork Shaft Bearing Cover to First Reduction Gear Cover. Oil Filter Leaf By-Pass to Oil Filter Head. Top Tie Bar to Frame. Top Tie Bar to Frame Inside Governor Lever to Shaft. In Choke Tube Support. DRIVE SCREWS—ROUND HEAD	1/4"x20-5/8" 1/4"x20-1/2" 1/4"x20-1/2" 1/4"x20-1/2" 1/4"x20-1/2" 1/4"x20-1/2"	4 2 4 4 2 1	
D A	454 R 1648 R	AA 325 R AA 1315 R	In Radiator Curtain In Pulley Rim to Hold Clutch Dust Cover CARRIAGE BOLTS WITH SQUARE NUTS	No. 7x3/8" No. 4x3/16"	3	
A	2297 R	AD 1606 R	LENGTH————————————————————————————————————	1/2′′x1-7/8′′	1	
CCDD	1647 R 980 R 585 R 1550 R	C 1573 R C 1573 R D 583 R D 1551 R	In Hood Clip to Hood Clip Bracket In Hood Clip to Fuel Tank Rear Support In Front Wheel Rim Clamp to Rim In Weight Clamp to Front Wheel Weight CARRIAGE BOLTS WITHOUT NUTS	3/8"x1-1/2" 1/2"x3"	2 2 8 12	
			LENGTH—			
	411 R 411 R 317 R 1517 R 411 R 411 R 411 R 411 R 411 R	A 1062 R AC 918 R AD 1606 R C 2199 R D 233 R D 1078 R D 1283 R D 2121 R D 2447 R	Road Band Support to Rear Wheel Road Band Support to Road Band Seat to Seat Support Sand Lug to Wheel Spade Lug, 4" Spade Lug, 5" Spade Lug, "A Shaped", 5" Spade Lug "Heavy Duty", 5" Spade Lug "Heavy Duty", 4"	3/4"x1-7/8" 5/8"x2-1/2" 3/4"x2-1/4"	6 6 1 48 1 1 1 1	
			MACHINE BOLTS WITH SQUARE NUTS			
D	1615 R 595 R	A 115 R A 192 R A 1628 R	In Overdrive Shifter Lever In Radiator Straps In Radiator Side, R. H.	3 8"x1-3/4" 5 16"x7 8"	1 8 7	

Order For Part Attaching Number			NAME AND DESCRIPTION	Size	Quan- tity Used	Pla No
			MACHINE BOLTS WITH SQUARE			
			NUTS-Continued			ì
	1611 R	A 1629 R	In Radiator Side, L. H	5/16''x1-1/8''	7	
C	1105 R	A 1692 R	R. H. Dust Shield to Fender Bracket	5/16"x1-3/4"	4	
C	1105 R	A 1693 R	L. H. Dust Shield to Fender Bracket	5/16''x1-3/4''	4	
	1638 R	A 1741 R	Drawbar End to Drawbar	5/8"x2-1,2"	2	
	1622 R	A 1879 R	R. H. Citrus Fender Brace to R. H. Citrus Fender	1/2"x1-1/2"	1	1
	1624 R	A 1879 R	Bottom Brace. R. H. Citrus Fender Brace to Front End	- 1011 011	i	1
	1622 R	A 1887 R	L. H. Citrus Fender Brace to L. H. Citrus Fender	1/5 255	-	
		2 2001 2	Bottom Brace.	1/2''x1- $1/2''$	1	
	1613 R	A 2071 R	Generator Bracket to Fan Shaft Support	3/8"x1-1/4"	3	
	1613 R	AA 270 R	In Fuel Tank Strap	3/8"x1-1/4"	$\begin{array}{c c} 2 \\ 2 \end{array}$	
D	1622 R 571 R	AA 1286 R	In Muffler to Manifold	1/2"x1-1/2" 1/2"x3-3/4"	2	
ט	M21 R	AA 1286 R AA 1299 R	Fan Shroud to Radiator Sides.	3/8"x3/4"	6	
	1622 R	AA 1325 R	On Fuel Tank Rear Support to Governor Case.	1/2"x1-1/2"	ž	
	1614 R	AA 1331 R	R. H. Center Brace to Platform Support	3/8"x1"	1	
	1621 R	AA 1331 R	R. H. Crown End Sheet to Fender Cross Angle.	1/2"x1-1/4"	3	
	1622 R	AA 1331 R	On R. H. Fender Crown Sheet to Platform Cross			
	4004 7		Angle	1/2"x1-1/2"	1 3	. ,
	1621 R 1614 R	AA 1332 R	L. H. Crown Sheet to Fender Cross Angle	1/2"x1-1/4" 3/8"x1"	1	1::
	1622 R	AA 1332 R	L. H. Center Brace to Platform Support On L. H. Fender Crown Sheet to Platform Cross	0/0 AI	1	1
	1022 29	AA 1332 R	Angle.	1/2"x1-1/2"	1	
	1614 R	AA 1337 R	R. H. Front Brace to Platform Support	3/8"x1"	1	
	1614 R	AA 1338 R	L. H. Front Brace to Platform Support	3/8"x1"	1	
	M21 R	AA 1564 R	R. H. Citrus Fender Hinge Brace to R. H. Dust			
			Shield	3/8''x3/4''	1	
	1614 R	AA 1564 R	R. H. Citrus Fender Hinge Brace to R. H. Citrus	3/8"x1"	1	
	M21 R	4 4 4 5 6 5 5 5	Fender Reinforcement	3/8XI	1	
	MIZIR	AA 1565 R	L. H. Citrus Fender Hinge Brace to L. H. Dust Shield	3/8"x3/4"	1	
	1614 R	AA 1565 R	L. H. Citrus Fender Hinge Brace to L. H. Citrus	0/0 20/4	-	
		AA 1000 A	Fender Reinforcement	3/8"x1"	1	, ,
C	1105 R	AB 1204 R	Generator Front Mounting Hole to Generator			
_	010 70		Bracket	5/16"x1-3/4"	1 1	
B B	846 R 848 R	B 845 R	Seat Channel Stop Strap to Rear Axle Housing.	5/8"x4-3/4" 5/8"x3-3/4"	1 1	
D	1611 R	B 847 R	Seat Spring Bolt Strap to Rear Axle Housing Lamp Bracket to R. H. Rear Fender Cross	0/0 A0-0/4	1	
	1011 10	B 1028 R	Angles	5/16"x1-1/8"	2	
D	595 R	B 1033 R	Generator Adjusting Strap to Generator Bracket	5/16"x7/8"	1	
	1622 R	C 1646 R	In Button Lug.	1/2"x1-1/2"	1	
D	544 R	D 1524 R	Front Wheel Guide Band to Wheel	1/2"x1"	8	
	;		MACHINE BOLTS WITH HEX. NUTS			
			A commence of the commence of			
		i				
		3				
			LENGTH>			
D	597 R	A 917 R	In Gear Shifter Arm	3/8"x1-3/4"	1	
D	1767 R	A 1730 R	Steering Worm Adjusting Nut Clamp Bolt	1/2"x3"	1	
	1935 R	A 1736 R	Steering Shaft Rear Support to Clutch Lever	1 /0// 1 /0//	1	
	4000 =		Bracket	1/2"x3-1/2" 1/2"x4-3/4"	1 6	
A	1829 B	A 1827 R	Front Wheel Weight to Wheel	1/2"x4-1/2"	ì	
	1938 R 1971 R	AB 214 B	Steering Shaft Bearing to Steering Shaft Bracket	3/4"x6"	4	
	1893 R	AD 984 R AB 1204 R	Wheel Weight to Wheel Generator Rear Mounting Hole to Generator			İ
		AD 1202 B	Bracket	5/16"x1-1/2"	1	
		j	MACHINE BOLTS WITHOUT NUTS			:
		i	MACHINE BOHIE MITHORI HOTE			
					:	ŀ
					1	
					*	1
			LENGTH			,
						İ
A	734 R	A 192 R	Sides and Rear Strap to Radiator Top Tank.	5.16"x7.'8"	22	i
A	619 R	A 618 R	Seat Spring Bolt	5 8" x 9"	$\frac{1}{2}$	
	981 R	AA 1305 R	In Flywheel	3.4"x5"	2	• •
C D	616 R	AA 1353 R	Drawbar Support Brace to Drawbar Support			

	Order Part umber	For Attaching	NAME AND DESCRIPTION	Size	Quan- tity Used	Plat
A	1742 R	AA 1353 R	MACHINE BOLTS WITHOUT NUTS—Continued Drawbar to Front Support	3/4''x3=1/4''	1	
A C A	734 R 981 R 327 R	AA 1564 R AA 2084 R AD 1470 R	Citrus Fender Pulley Guard to Front Support In Flywheel Wheel Weight to Wheel	3/4"x5" 3/4"x4-3/4"	2 4	
	:		STOVE BOLTS-ROUND HEAD- SQUARE NUTS			
			TA			
A	2568 R 1053 R	A 470 R A 1692 R	Spark Plug Cable Clamp to Conduit R. H. Dust Shield to R. H. Dust Shield Exten-	5/16"x1-1/2"	1	
A	1053 R 2392 R	A 1693 R A 1875 R	sion L. H. Dust Shield to Tool Box. Hinge Reinforcement to Citrus Fender Pulley	5/16"x3/4" 5/16"x3/4"	1 1	
	2392 R 2392 R	A 2277 R	Guard Fuel Control Bracket to Dash Battery Box Support to Battery Box	1/4"x5/8" 1/4"x5/8" 1/4"x5/8"	2 2 1	
Į.	1053 R 1053 R	A 2287 R AA 1331 R AA 1331 R	R. H. Fender Side Sheet to Platform Support R. H. Fender Side Sheet to Brace and R. H.	5/16"x3/4"	5	
<u>k</u>	1053 R	AA 1332 R	Dust Shield. L. H. Fender Side Sheet to Brace and L. H. Dust Shield.	5/16"x3/4" 5/16"x3/4"	4	
<u>i</u>	1053 R 1053 R	AA 1332 R AA 1340 R	L. H. Fender Side Sheet to Platform Support Dash to Fender Side Sheets.	5/16"x3/4" 5/16"x3/4"	5 4	
À	1053 R 2334 R 2392 R	AA 1343 R AA 1564 R AA 1571 R	Pulley Guard to Support Citrus Fender to Fender Hinge Reinforcement to Citrus Fender Flywheel	5/16"x3/4" 5/16"x1"	1 4	
	2568 R 2394 R	AA 2074 R B 465 R	Guard Battery Box and Spacers to Dash Spark Plug Cable Clamp to Conduit Shield	1/4"x5/8" 5/16"x1-1/2" 1/4"x1-1/4"	2 4 1	
В	497 R	B 465 R	Spark Plug Cable Conduit Clamp to Fan Shaft Tube	5/16"x3/4"	1	
			STOVE BOLTS—ROUND HEAD— WITHOUT NUTS			
	2319 R 2319 R 2319 R 2319 R 2319 R	AA 1293 R AA 1343 R AA 1344 R AA 1429 R AA 1735 R	Radiator Guard to Radiator Side. Pulley Guard Front Support to Radiator Side Flywheel Guard Front Support to Radiator Side Radiator Guard to Radiator Side. Radiator Guard to Radiator Side.	5/16"x3/4"	4 2 2 4 4	
			SPECIAL SLOTTED TRUSS HEAD BOLTS WITH SQUARE NUTS			
	is a supplementary.		1 Ta			
<u>A</u>	2057 R	A 1874 R	LENGTH ' Rear Citrus Fender Bracket to Fender Crown			
3.	2051 R	A 2280 R	Sheets Fuel Control Rod Support to L. H. Dust Shield Extension	5/16"x1/2" 5/16"x1/2"	4 1	
A	2051 R	A 2291 R	Fuel Control Rod Support to L. H. Dust Shield Extension	5/16"x1/2"	1	
A. A.	1858 R 1858 R	AA 1337 R AA 1337 R	R. H. Center Brace to R. H. Fender Center Sheet R. H. Center Brace to R. H. Fender Crown	5/16"x1"	2	
A.	1858 R	AA 1338 R	Sheet. L. H. Center Brace to L. H. Fender Center Sheet L. H. Center Brace to L. H. Crown Sheet		2 2 2	
A. A.	1858 R 2051 R	AA 1338 R AA 1341 R	L. H. Fender Center Brace to L. H. Crown Sheet In Tool Box to Dash	5/16"x1/2"	4 5	
A. A.	2051 R 2051 R 1858 R	AA 1343 R AA 1343 R AA 1343 R	Pulley Guard to Hood	5/16"x1/2" 5/16"x1/2" 5/16"x1"	2 3	

	Order Part lumber	For Attaching	NAME AND DESCRIPTION	Size	Quan- tity Used	Plate No.
A A A A	1858 R 2051 R 1858 R 2051 R 2051 R	AA 1343 R AA 1344 R AA 1344 R AA 1344 R AA 1911 R	SPECIAL SLOTTED TRUSS HEAD BOLTS WITH SQUARE NUTS—Continued Pulley Guard to Shutter Control Rod Clip to Hood. Flywheel Guard to Hood. Flywheel Guard to L. H. Front Brace. Flywheel Guard to L. H. Fender Crown Sheet. Tool Box to Left Fender.	5/16"x1/2" 5/16"x1" 5/16"x1/2"	21-3 22-4	
			SPECIAL SLOTTED TRUSS HEAD BOLTS WITHOUT NUTS			The state of the s
A	2050 R 2050 R	AA 1564 R AA 1565 R	R. H. Citrus Fender to Citrus Fender Bracket L. H. Citrus Fender to Citrus Fender Bracket HEXAGON NUTS	5/16"x1/2" 5/16"x1/2"	9	
A	1504 R 1512 R 1512 R 1512 R 1514 R 1503 R 1503 R 1503 R 1503 R 1503 R 1503 R 1503 R 1503 R	A 69 R A 152 R A 327 R A 734 R A 908 R A 1003 R A 1062 R A 1188 R A 1241 R A 1291 R A 1298 R A 1730 R A 1736 R A 1746 R A 1828 R A 1828 R	On Overdrive R. H. Bearing Stud. On Brake Lever Shaft On Rear Wheel Weight Bolts On Front End to Case to Support Screws On Clutch Operating Rod On Manifold Studs On Wheel Support to Wheel Bolts On Throttle Lever Stop Screw On Governor Arm Set Screw. On Tappet Lever Adjusting Screw. In Spud Lugs On R. H. and L. H. Radiator Guard Bracket On Steering Gear Housing Stud. On Speed Control Rod End On Drawbar Support Brace to Drawbar Bolt On Hook Bolt On Cylinder Flange Studs.	5/8" 5/8" 5/8" 7/16" 3/4" 5/16" 3/8" 3/8" 1/2" 5/16" 5/16" 5/16" 5/16"	22 4 1 1 12 1 4 4 4 4 1 1 1 1 6 6	
D	1507 R 1771 R 1505 R 1504 R 1505 R 1515 R	AA 464 R AA 567 R AA 806 R AA 1047 R AA 1274 R AA 1285 R	On Cylinder Head Studs Steering Wheel to Steering Shaft On Countershaft R. H. Bearing Housing to Case Stud On Camshaft Gear Stud On First Reduction Gear Cover Stud On Radius Rod Pivot Stud	5/8" 3/4" 7/16" 3/8" 7/16" 7/8"	9 1 4 2 1 1	
Å A A	1516 R 1512 R 1504 R 1505 R 1515 R 1516 R 337 R 337 R 1513 R 1502 R 1513 R 1503 R	AA 1285 R AA 1310 R AA 1318 R AA 1569 R AA 2455 R AA 2455 R AB 1189 R AB 1838 R AB 1838 R AB 273 R B 273 R B 738 R B 1592 R C 981 R C 1517 R D 156 R	On Radius Rod. On L. H. Main Bearing to Case Stud. On Pulley Brake Adjusting Set Screw. On Citrus Fender Bottom Brace Bolt. On First Reduction Gear Cover Stud. On Radius Rod Pivot Stud. On Radius Rod Pivot Stud. Switch Control Rod to Dash. Switch Control Rod to Dash. Switch Control Rod to Dash. Choke Rod and Tube Assembly to Dash. On Cast Cone Lugs. On Spring to Governor Arm Screw. On Clutch Lever Pivot Bolt. Nut on Choke Tube Support Screw. On Flywheel Bolts. On Sand Lug Bolts. On Spindle Taper Bolt.	1/2" 3/8" 7/16" 7/8" 1" 3/8" 3/8" 3/8" 3/8" 1/4" 3/4" 3/4" 3/4" 3/4" 5/16"	2 1 1 1 2 1 2 1 1 1 1 1 2 4 8 1 1 1 2 4 8 1 1 1 2 2 4 8 1 1 1 1 2 2 2 2 4 8 1 2 2 2 2 2 2 2 2 2 2 2 2 2 2 2 2 2 2	
D	1513 R 1513 R 1513 R 1513 R 1513 R 1513 R 2883 R 1512 R	D 106 R D 411 R D 411 R D 1898 R D 2185 R D 2882 R JD 1217 R	On Spindle Taper Bolt. On Spade Lug Bolts On Support to Support Bolts. On Wheel Support to Wheel Bolts. On Steering Arm Stud On Rear Wheel Weight Bolts Nut, on Rim Clamp Stud. On Rear Wheel Bolts	3/4" 3/4" 3/4" 5/8" 3/4"	48 12 1 4 3 1	

Order Part Number	For Attaching	NAME AND DESCRIPTION	Size	Quan- tity Used	Plat No.
:		HEXAGON NUTS-CASTELLATED			
					de est de fina de manuel después de l'administration después de l'administration des l'administration de l
B 112 R A 335 R D 336 R C 535 R C 535 R C 535 R C 535 R 2214 R C 535 R A 336 R A 336 R C 535 R A 336 R C 535 R	A 1637 R A 1645 R AA 382 R AA 797 R AA 798 R AA 1153 R AA 1234 R AA 1234 R AA 1309 R AA 1310 R AA 1553 R AA 1605 R AA 1763 R	On Filler Cap Stud On Clutch Operating Bolts On Connecting Rod Bolts On Overdrive Gear Shaft On Overdrive Gear and Shaft On Brake Shaft On Overdrive Gear and Shaft On Countershaft (Underdrive) On Brake Shaft On Main Bearing Bolts On Main Bearing Bolts On Underdrive Gear and Shaft On Steering Gear Shaft On Steering Gear Shaft On Citrus Fender Front Fastener	3/4" 1/2" 9/16" 1" 1" 1" 1-1/4" 1" 5/8" 7/8" 5/16"	1 3 2 1 1 1 1 1 2 2 1 2 1	
THE PROPERTY OF THE PROPERTY O		HEX. JAM NUTS			
D 2781 R D 2781 R D 2781 R C 985 R D 2780 R D 528 R D 2781 R D 2781 R D 2782 R D 528 R D 528 R	A 176 R A 319 R A 1416 R A 1676 R A 1726 R A 1797 R B 639 R C 977 R D 157 R D 2887 R	On Tappet Lever Stud. On Piston Pin Set Screw. On Gear Shift Shaft Set Screw. On Tie Rod On Cowl Fastening. On Shutter Control Rod End On Brake Latch to Brake Housing Screw, R. H On Brake Latch to Brake Housing Screw, L. H On Steering Gear Shaft Adjusting Screw. On Throttle Rod End On Throttle Rod End	1/2" 1/2" 1/2" 7/8" 3/8" 1/4" 1/2" 5/8" 1/4" 1/4"	2 1 1 2 1 1 1 1 1 1	
		SQUARE NUTS			
A 334 R	AA 1353 R	On Drawbar to Front Support Bolt (Special) RIVETS—ROCK ISLAND HEAD	3/4″	1	
		LENGTH —			
A 343 R D 437 R B 817 R D 437 R D 432 R D 432 R D 432 R B 372 R	A 150 R A 596 R A 955 R A 1418 R A 1631 R A 1632 R A 1691 R	Hood Clip Bracket to Fan Shroud.	5/16"x2-1/2" 3/8"x1-1/2" 3/8"x3-1/8" 3/8"x1-1/2" 1/4"x1 2" 1/4"x1/2" 5/16"x1"	3 2 1 2 2 2 2 6	

Order Part Number		For NAME AND DESCRIPTION		Size	Quan- tity Used	Pla
			RIVETS-ROCK ISLAND HEAD-Continued			
_	440 70		Clevis to Drawbar.	1/2"=1-7/8"	2	
D B	443 R :	A 1739 R A 2532 R	Platform to Support Angles	5/16"x1"	10	
D	432 R	A 2542 R	Safety Shield Pivot Plate to Platform	1/4"x1/2"	4	
A	1025 R	A 2545 R	Seat Spring Bracket to Seat Support	1/2"x1-1/2"	2	
D	436 R	AA 741 R	Cover	3/8"x1-1/8"	2	
D	436 R	AA 823 R	Gear Shifter, Interlock to Transmission Case			
T D	373 R	AA 1272 R	Cover. In Gear Retaining Washer on First Reduction	3/8" x 1-1/8"	2	
В	313 1	AA IZIZ IV	Gear Spider	5/16"x1-1/4"	3	
B	372 R	AA 1330 R	Platform Support to Platform.	5/16"x1"	8	
D	430 R	AA 1331 R	R. H. Fender Center Brace to R. H. Side and Crown Sheet.	3/16"x5/8"	6	
D	430 B	AA 1332 R	L. H. Fender Center Brace to L. H. Side and			
_			Crown Sheet,	3/16"x5/8"	6	
Ď	478 R	AA 1343 R AA 1344 R	Citrus Fender Stop to Pulley Guard Citrus Fender Stop to Flywheel Guard	3/16"x3/8" 3/16"x3/8"	2 2	
D D	478 R 478 R	AA 1345 R	Cowl to Cowl Channel	3/16"x3/8"	8	1
Ď	478 R	AA 1345 R	Cowl to Cowl Angle	3/16"x3/8"	7	
D	478 R	AA 1347 R	Cowl Hinge Front Half to Hood	3/16"x3/8"	5	
В	372 R	AA 1564 R	Through Citrus Fender Sheets, Hinge Halves and Hinge Reinforcements and Bottom Brace		Ì	
	9		Ends	5/16" x 1"	2	
D	430 R	AA 1564 R	Through Citrus Fender Sheets, Hinge Halves	3/16"x5/8"	13	l
D	430 R	AA 1564 R.	to Hinge Reinforcements	3/16"x5/8"	6	: :
D	430 R	AA 1564 R	R. H. Citrus Fender to Citrus Fender Rear			
_			Bracket	3/16" x 5/8"	6	
В	372 R	AA 1565 R	Through Citrus Fender Sheets, Hinge Halves and Hinge Reinforcement and Bottom Brace		1	
			Ends	5/16" x1"	2	1
D	430 R	AA 1565 R	L. H. Citrus Fender to Citrus Fender Rear	0/10//F/0//	3	
n	430 R	AA 1565 R	Bracket L. H. Citrus Fender to Citrus Fender Bracket	3/16"x5/8" 3/16"x5/8"	6	
D D	430 R	AA 1565 R	Through Citrus Fender Sheets, Hinge Halves	0/10 20/0		1.,
_		4 4 4 5 6 6 5	and Hinge Reinforcements.	3/16"x5/8"	13	
В	372 R	AA 1566 R	Through Citrus Fender Hinge Halves, Sheet and Hinge Reinforcement	5/16"x1"	1	١
В	372 R	AA 1567 R	Through Citrus Fender Hinge Halves, Sheet	,		
_	400 50		and Hinge Reinforcement	5/16"x1" 3/16"x5/8"	1 8	
D D	430 R 430 R	AA 1569 R AA 1569 R	Citrus Fender Pulley Guard to Bottom Brace. Through R. H. Citrus Fender to Bottom Brace.	3/16"x5/8"	10	::
Ď	430 R	AA 1569 R	Citrus Fender Flywheel Guard to Bottom Brace		8	
D	430 R	AA 1569 R	L. H. Citrus Fender to Bottom Brace	3/16"x5/8"	10	
D B	432 R 372 R	AA 3001 R AA 3001 R	Pivot Plate Support to Platform	1/4"x1/2" 5/16"x1"	8	
D	479 R	AB 326 R	Oil Relief Spring to Oil Filter Head Cover	1/4"x3/4"	1	
A	343 R	AB 1956 R	Cranking Wheel to Cranking Shaft	5/16"x2-1/2"	$\frac{1}{2}$	
D	478 R	C 1573 R	Hood Clips to Hood	3/16"x3/8"	Z	1.
			RIVETS—BRASS			
ΑI	1771 R	A 1013 R	Cushion to Fuel Tank Front Support (Box of			
A F	1880 D	A 1014 R	100). Cushion to Fuel Tank Rear Support (Box of 100)	9/64"x5/16"	4	
) 1772 R) 1773 R	A 1014 R AA 314 R	Facing to Brake Shoe (Box of 100).	3/16"x5/16"	8	
	1772 R	AA 1318 R	Pulley Brake Lining to Brake (Box of 100)	9/64"x7/16"	6	
		1	RIVETS-COUNTERSUNK HEAD		i	į
						Manager of Manager 111
			T. D. J.D. Jan Grand	1 10//-1 1 10//	10	
	2053 R	AC 918 B	In Road Band to Supports	. 1/Z"X1-1/Z"	12	1





LOCK WASHERS

COTTER KEYS

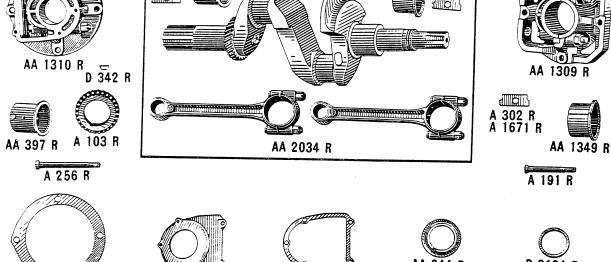
Size	No.	Y	Diameter			
1/4"	1729 R	Length	3 /32"	1/8"	3/16"	1/4"
5/16"	1721 R	1/2"	1730 R		,	
		5/8"		1732 R		
3/8′′	1722 R	3/4"		1733 R		
7/16''	1723 R	1''	1731 R	1735 R	1741 R	
1/2"	1724 R	1-1/4"			1742 R	
5/8′′	1726 R	1-1/2"		1737 R	1743 R	1745 F
3/4''	1728 R	2′′		1738 R		1748 F
1"	1882 R	3-1/2"				

CASTINGS AND FORGINGS SOLD ONLY AS ASSEMBLIES FOR JOHN DEERE MODEL "AO" TRACTOR

Casting	NAME AND DESCRIPTION		Page	Plate
Number			No.	No.
Number 10 R R 30 R R 61 R R 61 R R 61 R R 61 R R 61 R R 61 R R 61 R R 61 R R 61 R R 61 R R 61 R R 61 R R 61 R R 61 R R 61 R R R 61 R R R 61 R R R 61 R R R 61 R R R 61 R R R 61 R R R 61 R R 732 R R R 845 R R 845 R R 845 R R 845 R R 845 R R 845 R R 845 R R 845 R R 845 R R 845 R R 845 R R 845 R R 845 R R 845 R R 845 R R 845 R R 845 R R 845 R	Differential, Complete. Differential Gear with Shaft Camshaft Gear with Stud and Nut. Camshaft Housing with Bearing Cup, L. H. Piston with Rings (Standard) Connecting Rod, Complete Intake Valve. Overdrive Gear and Shaft with Nut and Bearing Cover Cylinder Head with Valve Guides Exhaust Valve Cylinder with Studs Overdrive Gear and Shaft with Nut and Bearing Cover Upper Water Pipe Complete. Breather Cover with Stack Breather Cover with Stack Breather Cover with Stack Upderdrive Shifter with Yoke Underdrive Gear Shifter with Yoke	AA 464 R AA1811 R AA 497 R AA 565 R AA 551 R AA 553 R AA 553 R AA 553 R AA 793 R AA 1287 R AA 823 R AA 783 R AA 783 R AA 783 R AA 781 R AA 813 R AA 813 R AA 811 R	11 11 4 4 3 3 4 10 4 4 4 10 8 6 24 10 11 11 3 2 2 10 10 11 11 11 11 11 11 11 11 11 11 11	9 22 11 28 22 29 53 24 78 91 18 71 1

Casting	NAME AND DESCRIPTION		Page	Plate
Number			No.	No.
A 1633 R A 1640 R A 1668 R A 1660 R A 1662 R A 1663 R A 1686 R A 1686 R A 1686 R A 1686 R A 1686 R A 1686 R B 1893 R B 2202 R A 2293 R B 694 R B 694 R B 694 R	Crankshaft Flywheel with Bolts Main Bearing Housing with Cap, R. H. Main Bearing Housing with Cap, L. H. Rear Axle Housing Cover with Plug Air Cleaner Bracket, Complete	AA1315 R AA1318 R AA1318 R AA1305 R AA1309 R AA1309 R AA1289 R AA1289 R AA1289 R AA1289 R AA1920 R AA1920 R AA1920 R AA1920 R AA1920 R AA1921 R	58993333312223592122133	3 24 23

TRANSMISSION CASE A 902 R A 903 R AA 741 R AA 399 R ENGINE, PISTON, CONNECTING RODS, CRANKSHAFT



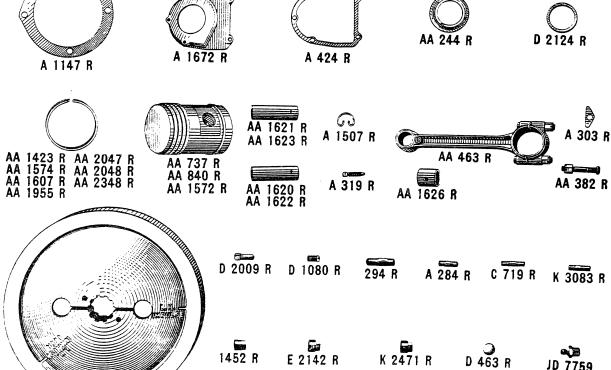
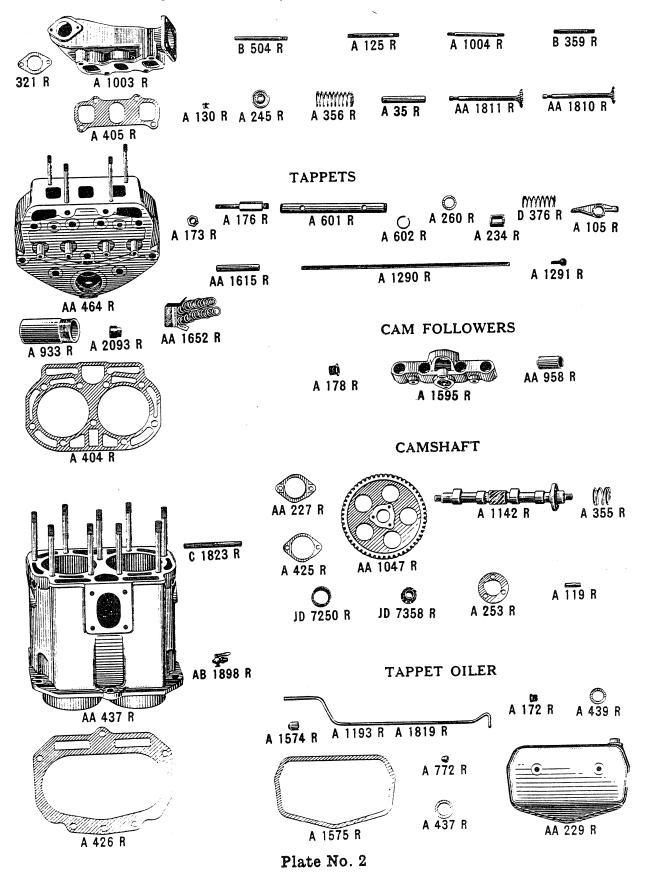


Plate No. 1

AA 1305 R

CYLINDERHEAD, VALVES AND MANIFOLD



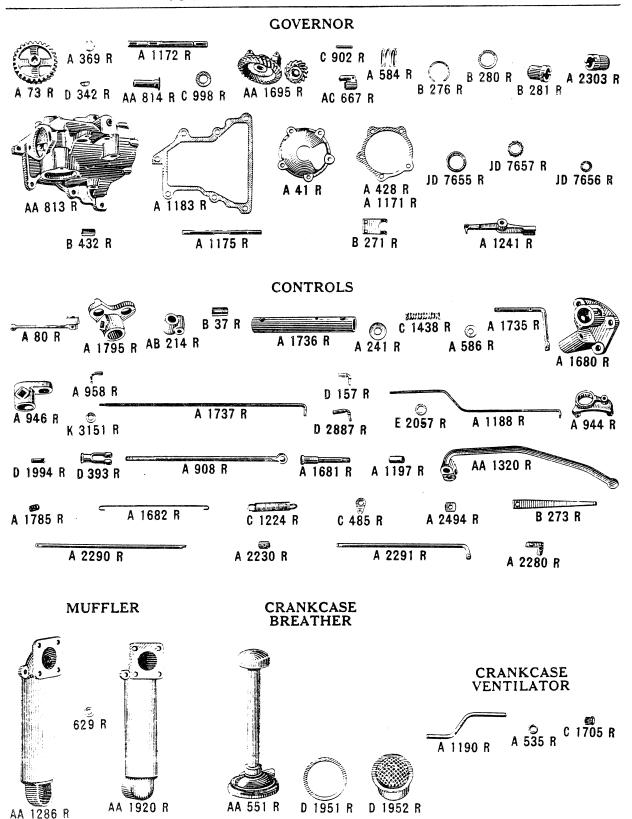
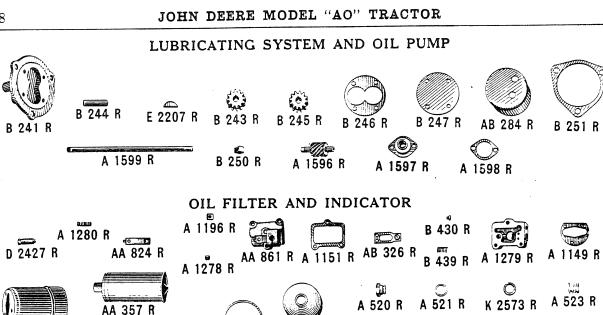


Plate Nc. 3







D 392 R A 465 R D 2440 R B 258 R E 2149 R A 374 R E 2150 R B 259 R D 1935 R D 417 R

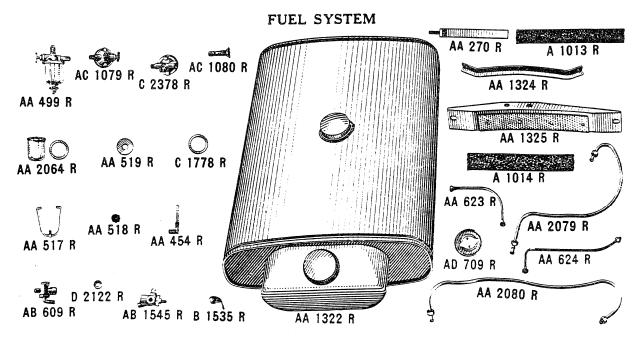


Plate No. 4

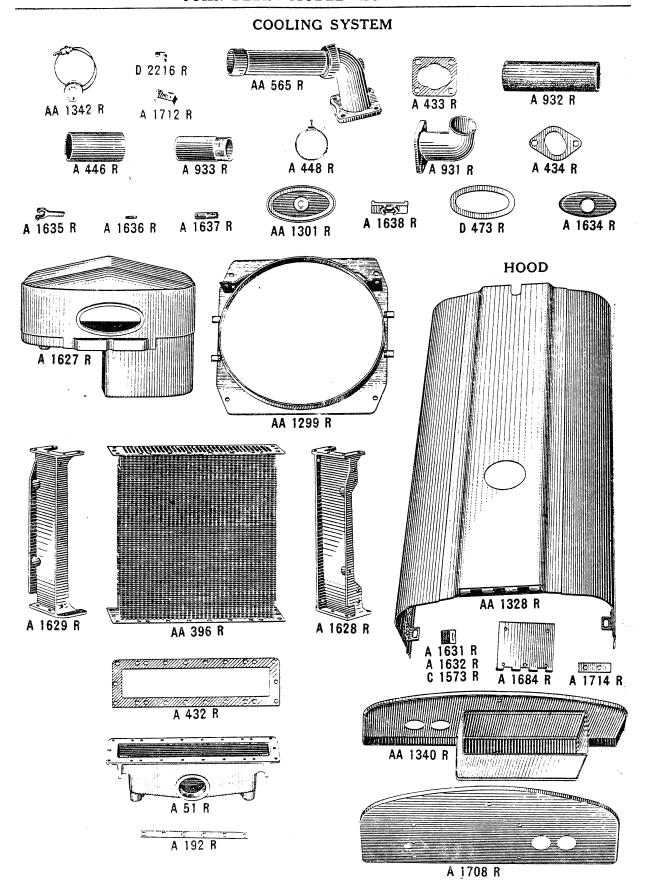


Plate No. 5

RADIATOR GUARD, CURTAIN, SHUTTER AND SHUTTER CONTROL

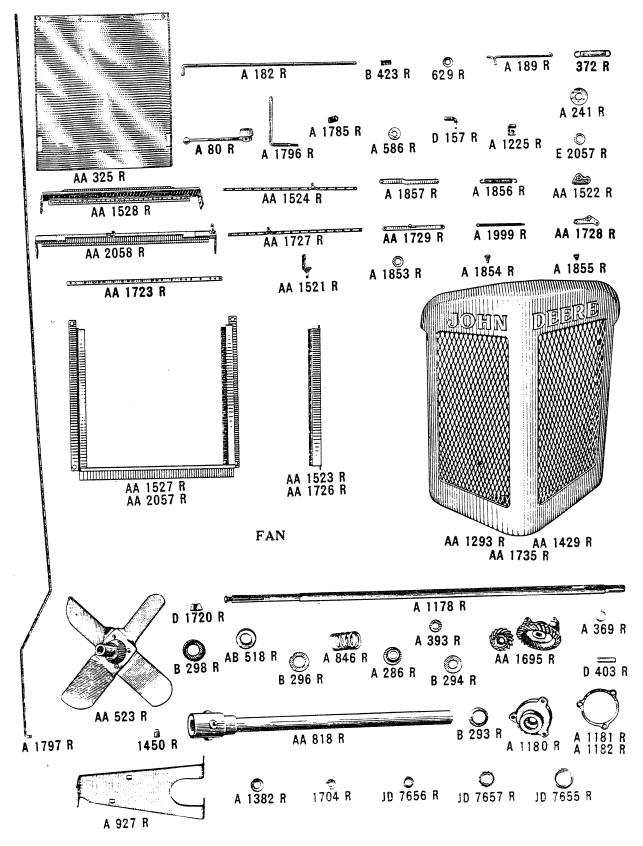


Plate No. 6

PULLEY

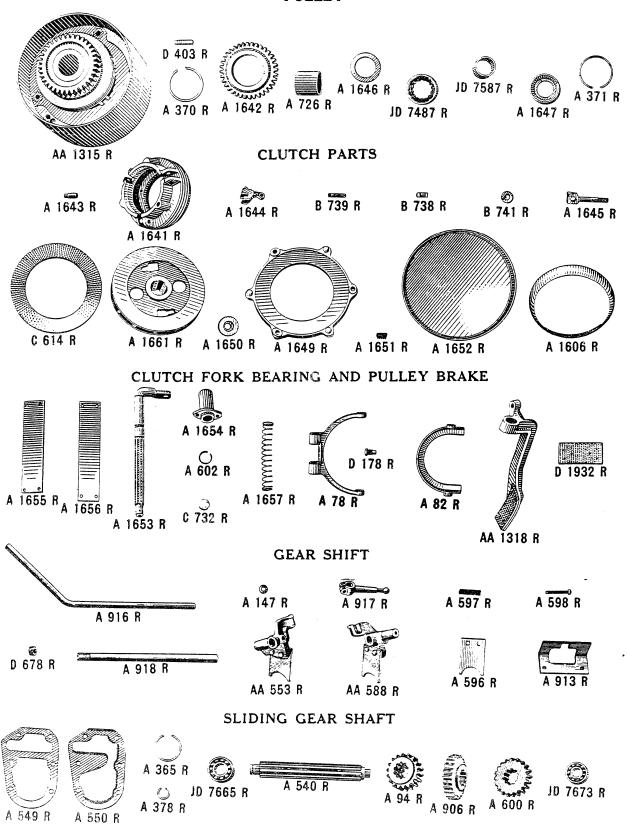
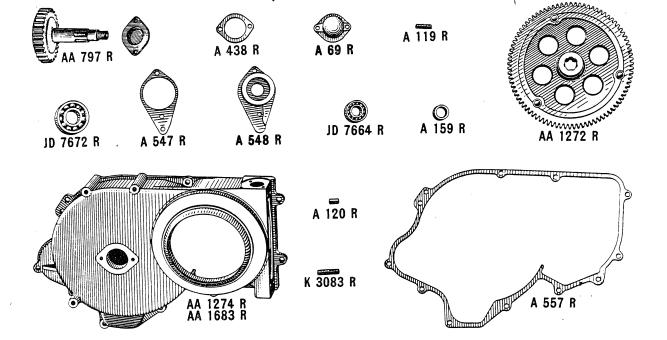


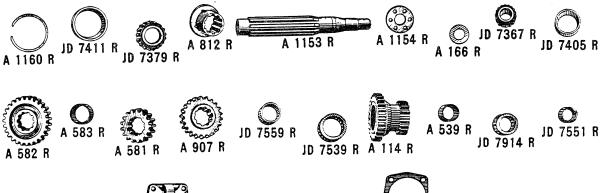
Plate No. 7







COUNTERSHAFT IDLER GEAR AND COUNTERSHAFT





A 124 R

A 1156 R A 1158 R
A 1157 R A 1159 R

Plate No. 8

AA521R HIGH SPEED GEAR ASSEMBLY







AA1120R SLOW SPEED GEAR ASSEMBLY



































AA 1553 R JD 7649 R A 1402 R A 1406 R A 1405 R AA 1123 R

















DIFFERENTIAL

























FINAL DRIVE













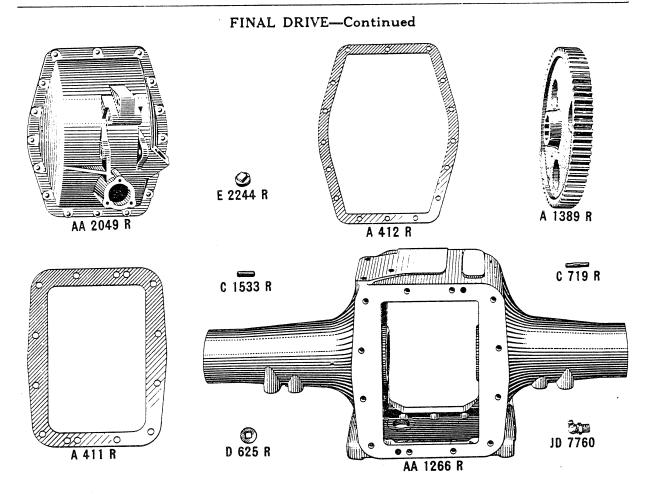








Plate No. 9



REAR WHEELS AND REAR WHEEL EQUIPMENT

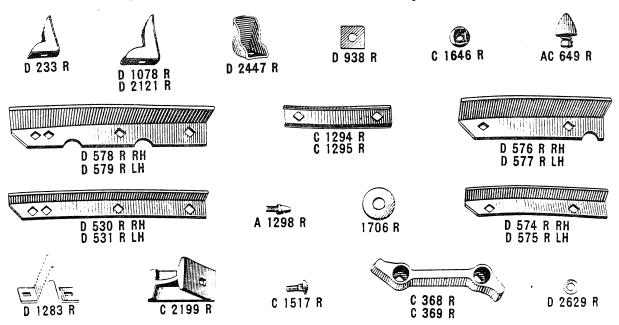


Plate No. 10

REAR WHEELS AND REAR WHEEL EQUIPMENT—Continued

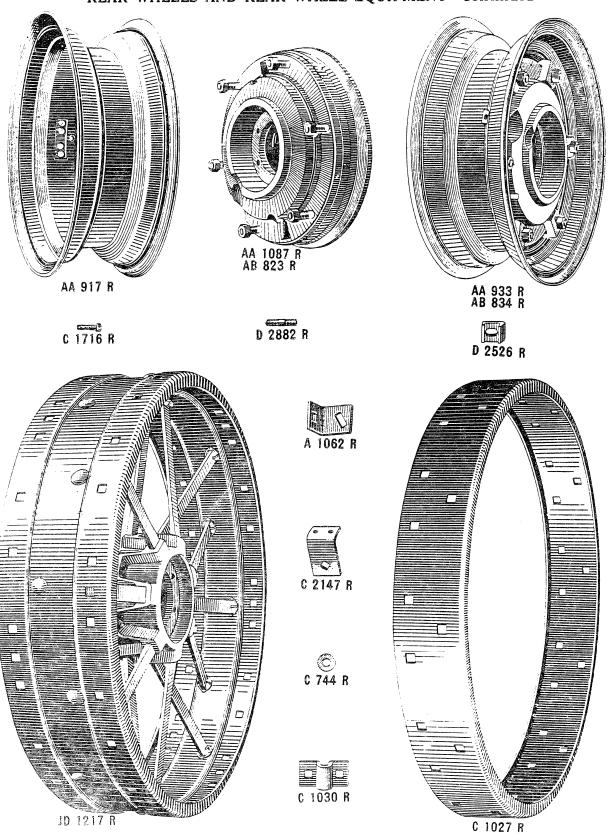


Plate No. 11

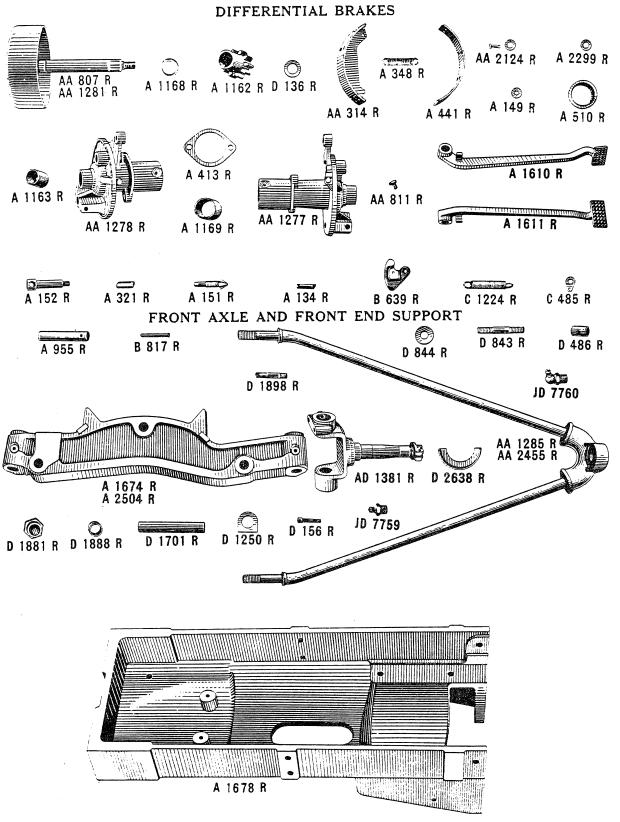


Plate No. 12

FRONT WHEELS AND FRONT WHEEL EQUIPMENT

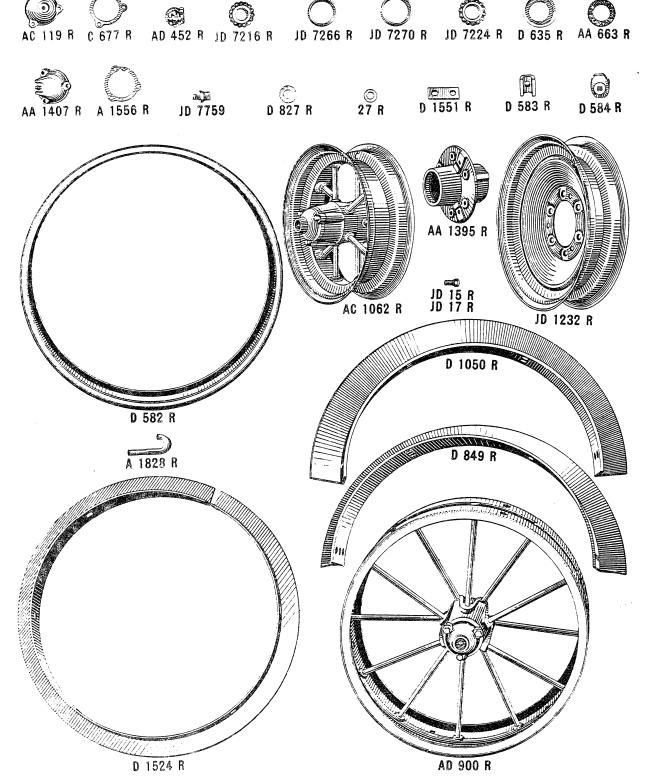


Plate No. 13

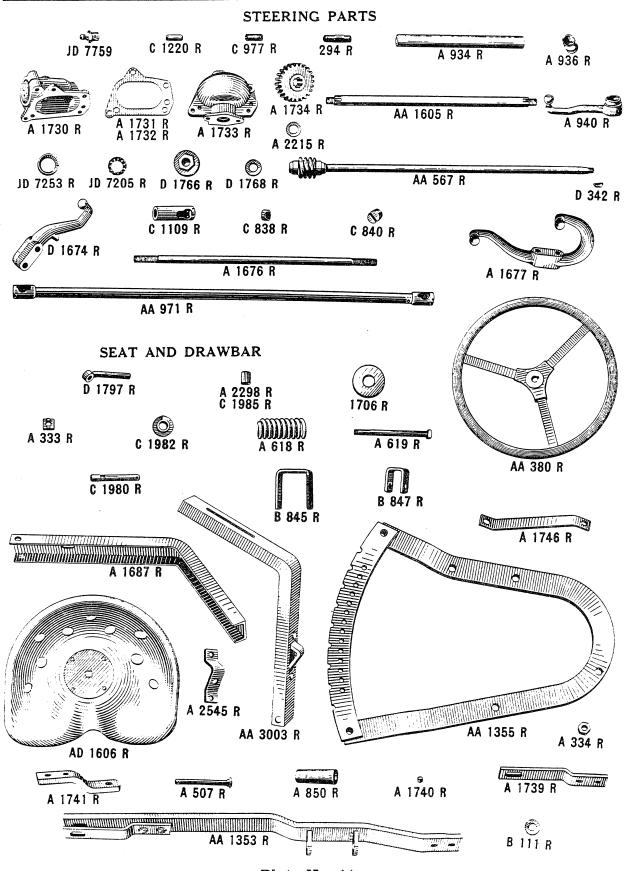


Plate No. 14

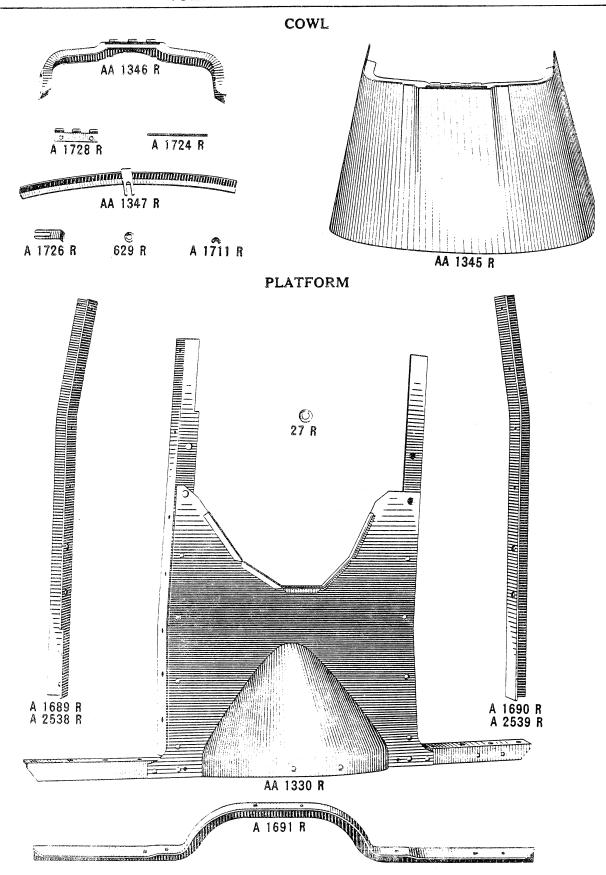


Plate No. 15

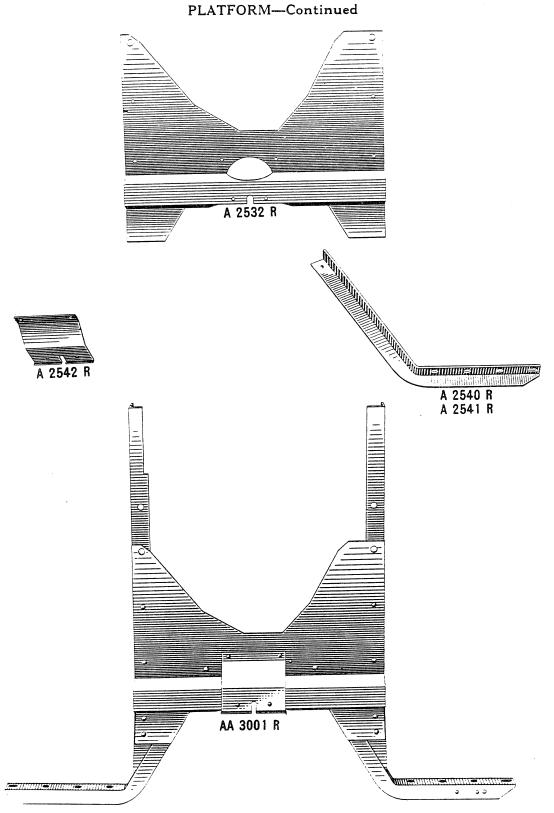


Plate No. 16

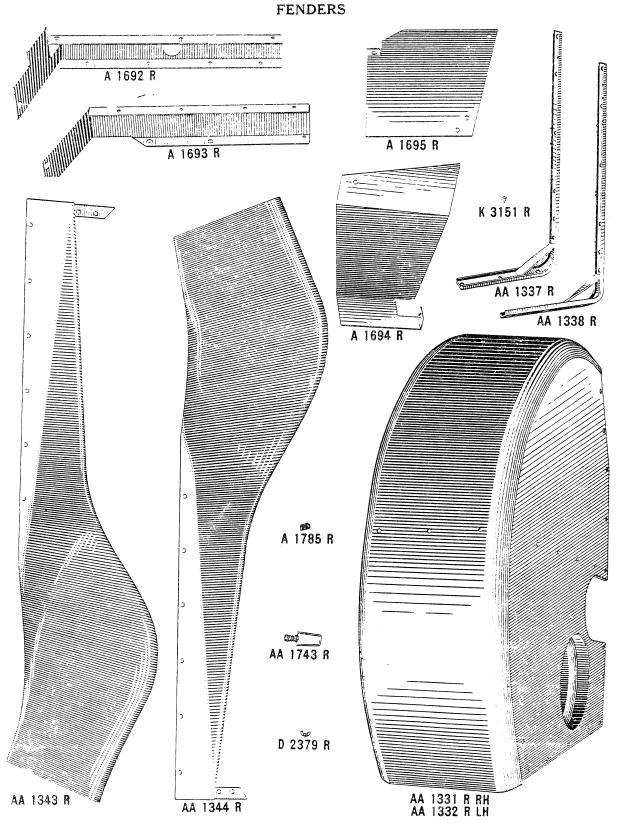
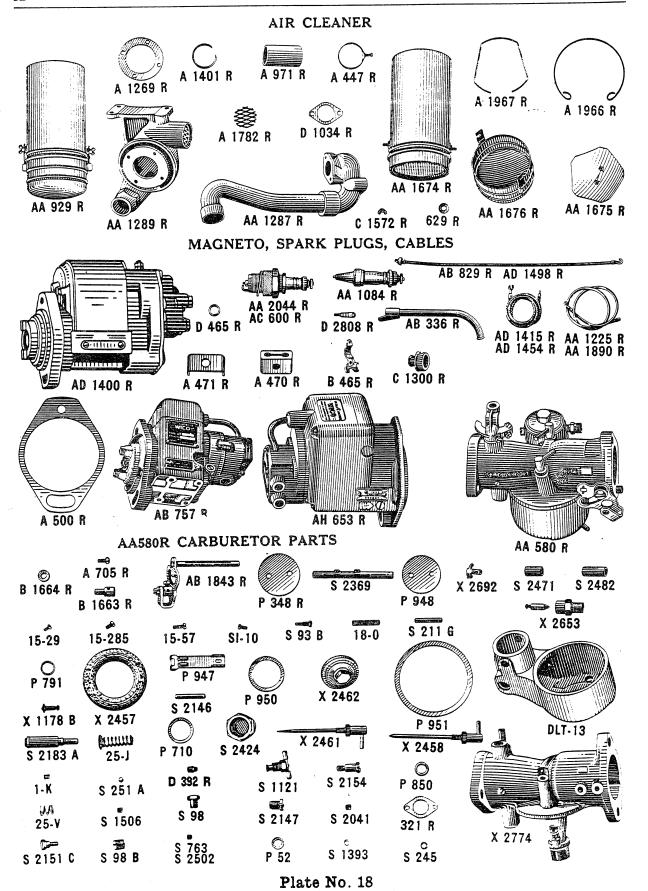


Plate No. 17



AB706R MAGNETO PARTS (FAIRBANKS-MORSE)

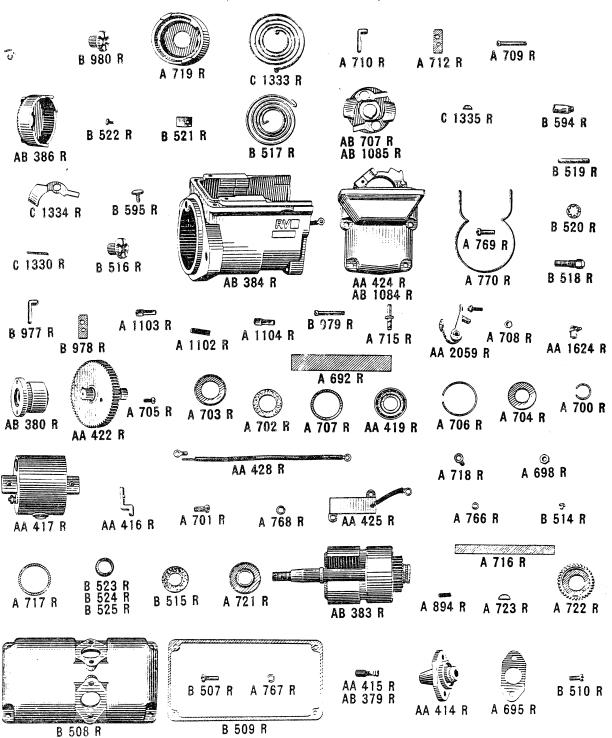
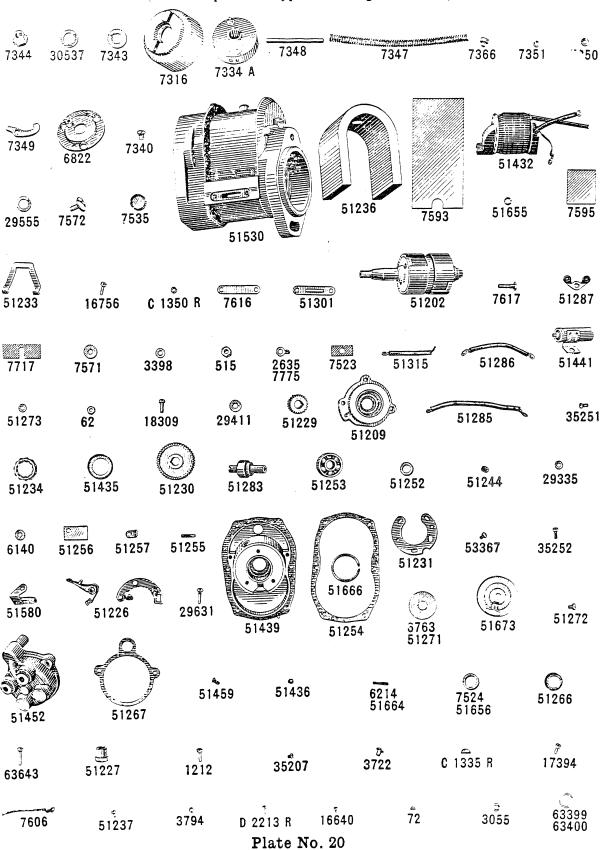




Plate No. 19

AD1400R MAGNETO PARTS (Edison-Splitdorf Type CD Flange Mounted)

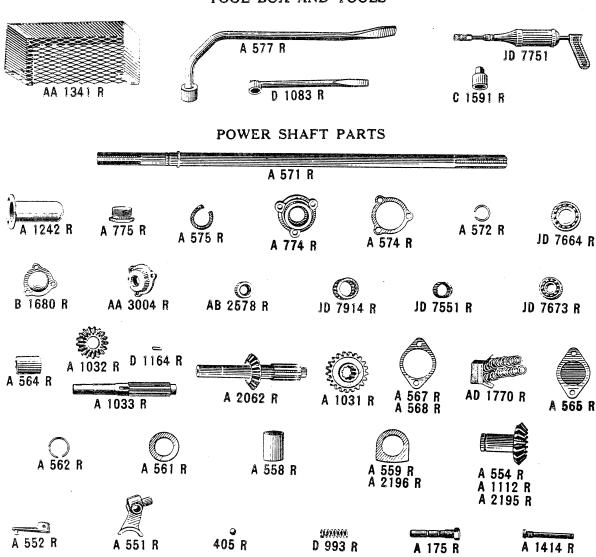


AB757 MAGNETO PARTS (Wico Type AP477B)





TOOL BOX AND TOOLS



A 919 R

LIGHTING AND STARTING EQUIPMENT AB 1837 R AB 1838 R AD 1855 R AB 1830 R AB 1189 R A 1225 R AB 1840 R AB 2568 R A 2283 R AA 2076 R A 2277 R AB 1839 R A 2287 R B 1592 R AA 1911 R AA 1908 R A 2286 R A 2292 R ©\$ AB 1860 R AB 1197 R 1111 AA 2075 R B 1589 R AA 2074 R A 2072 R A 2288 R A 2232 R AA 1930 R B 1030 R AB 1204 R B 1033 R C 1827 R AB 1956 R AB 1913 R B 1662 R B 1647 R AB 1199 R AB 1201 R AD 1861 R D 342 R AB 2571 R B 1588 R B 1028 R AB 1842 R AA 1907 R AA 2086 R A 2238 R A 2294 R AA 2004 R AA 2373 R

Plate No. 24

Part No.	Page No.	Part No.	Page No.	Part No.	Page No.	Part No.	Part No.	Part No.	Pag No.
27 R	13 15	A		A370 R	9	A610 R	11	A958 R	5 33 22
294 R	3 14	A5 R	12 33	A374 R	7 10	A612 R	11	A971 R	4
321 R 372 R	21 8	A10 R A11 R A30 R	11 33	A393 R A399 R	9 3	A619 R	14 28	A1004 R.	4 7
105 K	22	ASI K	33	A404 R A405 R	4	A692 R A695 R A698 R	17 17	A1014 R	7 33
529 R	8	A35 R. A41 R. A51 R	4 5 8	A406 R	11 12	A700 R		A1025 R	32 22
1450 R 1452 R	15 9 3	A51 R A61 R A69 R	33 10	A412 R A413 R	12	A701 R	17 17	A1032 R	22
1469 R 1502 R	7	A73 R	5	A424 R	3	A703 R	17 17	A1053 R	29
1503 R	30	A76 R	12 9	A425 R	4 4 5	A705 R	17 19	A1102 R	17
1504 R 1505 R 1506 R	30 30 30	A80 R		A432 R	. 8		20 21	A1104 R	17
507 R	30	A94 R	10 3	A434 R	8	A706 R	17	A1112 R	11
512 R	30	A105 R	33	A437 R	10 4	A708 R A709 R	17	A1113 R A1114 R A1116 R	11
514 R	. 30	A114 R	10	A441 R		A710 R	17	A1123 R	33
518 R	30	A119 R	4 10	A446 R	22	A715 R	17	A1141 R A1142 R A1147 R	, 4
1611 R	28	A120 R	10 11 4	A448 R A454 R A465 R	33	A718 R	17 17	A1149 R	6
613 R 614 R 615 R	28	A130 R	4	A470 R	15	A719 R	17 17	A1152 R	6
621 R	28	A134 R	13 10	A471 R	11	A722 R	17 16	A1153 R	10
622 R 624 R 638 R	28 28	A149 R	13 13	A487 R A500 R	25 15	A726 R	9 17	A1156 R	
666 R	28 2 6	A152 R	13 16	A507 R	14 13	A732 R A734 R	33 28	A1157 R	11
667 R	25	A166 R	10 11	A518 R	6	A766 R	29 17	A1159 R A1160 R A1162 R	11
669 R	25 25	A172 R	4	A521 R	6	A767 R	17	A1163 R	13
671 R	26 25 26	A173 R A175 R A176 R	22 4	A522 R	6	A769 R	17 17	A1168 R	13 13
1672 R	26	A178 R	4 8	A535 R A539 R	6 10	A772 R A774 R	22	A1170 R A1171 R	33
676 R	25 26	A189 R	8 3	A540 R A541 R	10 33	A775 R A812 R	22 10	A1172 R A1175 R	5
1682 R	25 25 26	A192 R	8	A547 R	10 10	A829 R A832 R (S2151-C)	12 21	A1178 R	5
1684 R	25	A234 R	4	A549 R	10	A836 R	10	A1181 R	1
1685 R	9	A241 R	8	A550 R	10 22 22	A838 R	33	A1183 R	
1706 R 1721 R	14	A253 R	4 3	A554 R	22	A846 R A850 R	9	A1190 R	; 6
1722 R	33	A260 R	4	A558 R	22 22	A871 R	25 26	A1195 R	
1723 R	33	A263 R. A284 R. A286 R.	3	A559 R	22	A894 R	17	A1225 R	•
1728 R 1729 R	33	A302 R	3	A564 R	22	A902 R	3	A1241 R	
	33	A309 R	25	A565 R		A906 R	10 11	A1242 R	İ
1730 R 1731 R	33	A310 R		A568 R A571 R	22	A908 R	33	A1253 R	26
1732 R	33	A317 R	27	A572 R	22	A911 R		A1271 R	24 24 33
1735 R	. 33	A318 R	_3	A574 R	22	A913 R	10	A1277 R	
1737 R 1738 R 1741 R	. 33	A320 R	13	A581 R. A582 R.	11	A917 R A918 R	10	A1278 R	. (
1742 R 1743 R	. 33	A333 R	14	A583 R	11	A919 R		A1280 R	
1745 R	. 33	A334 R	31	A584 R		A927 R A931 R A932 R	8	A1290 R	
1748 R 1882 R 1893 R	. 33	A335 R A336 R A337 R	31 30	A587 R	33	A933 R	4 8	A1298 R A1382 R	1
1935 R	28	A343 R	31 32	A596 R	10	A934 R A936 R	14 14	A1389 R	
1938 R	. 28	A348 R A355 R A356 R	4	A597 R		A940 R A944 R	14	A1402 R	1
2214 R 2334 R 2392 R	29	A363 R	11	A599 R		A946 R		A1404 R A1405 R	3
		A365 R	5	A601 R	4	A951 R	25 13	A1406 R	. 1
	20			1	4 4 9	A951 R A955 R		A1406 R	

Part No.	Page No.	Part No.	Page No.	Part No.	Page No.	Part No.	Page No.	Part No.	Page No.
A1408 R A1409 R A1410 R A1411 R A1413 R	11 11 11	A1689 R A1690 R A1691 R A1691 R A1692 R A1693 R	15 15 15	A2288 R	24 5 5 24 34	AA737 R. AA741 R AA744 R (X2774) AA793 R. AA797 R	3 11 22 10	AA1423 R. AA1429 R. AA1444 R. AA1521 R. AA1522 R	3 8 8 8 8
A1414 R A1415 R A1416 R A1417 R A1418 R	11	A1694 R	7 15	A2294 R	24 27	AA798 R AA802 R AA806 R AA807 R AA811 R	10 7 11 13 13	AA1523 R AA1524 R AA1527 R AA1528 R AA1553 R	8 8 8
A1507 R A1522 R A1555 R A1556 R A1557 R	3 11 33 13 33	A1713 R	7 15 15	A2307 R	15 11 6 6	AA813 R AA814 R AA818 R AA819 R AA823 R	5 9 7 3	AA1564 RAA1565 RAA1569 RAA1570 RAA1572 R	15 15 15
A1574 R A1575 R A1595 R A1596 R A1597 R	4 4 4 6 6	A1730 R. A1731 R. A1732 R. A1733 R. A1734 R.	14 14 14 14 14	A2494 R	13 6 15 15	AA824 R AA840 R AA843 R AA861 R AA917 R	6 3 3 6 12	AA1574 R. AA1605 R. AA1607 R. AA1615 R. AA1620 R.	3 14 3 4 3
A1598 R A1599 R A1600 R A1603 R A1605 R	6 6 33 33 33 33	A1735 R. A1736 R. A1737 R. A1739 R.	5 5 14 5 14 14	A2539 R A2540 R A2541 R A2541 R A2542 R A2543 R	15 15 15 15 15	AA929 R AA933 R AA958 R AA971 R AA1047 R	22 12 4 14 4	AA1621 R AA1622 R AA1623 R AA1624 R AA1626 R	3 3 16 3
A1606 R A1608 R A1609 R A1610 R A1611 R	9 33 33 13 13	A1741 R. A1742 R. A1746 R. A1758 R.	14 29 14 25 34	A2574 R A2574 R A2575 R	14 6 6	AA1084 R AA1087 R AA1122 R AA1123 R AA1124 R	15 12 11 11 11	AA1652 R AA1674 R AA1675 R AA1676 R AA1683 R	22 22 22 21 10
A1618 R A1627 R A1628 R A1629 R A1631 R	34 8 8 8 7	A1782 R A1785 R	22 5 8 15			AA1225 R AA1234 R AA1266 R. AA1270 R. AA1271 R	15 11 12 12 12	AA1723 R. AA1726 R. AA1727 R. AA1728 R.	5 9 8 8 8
A1632 R A1633 R A1634 R A1635 R	7 34 8 8	A1796 R A1797 R A1819 R	14 8 8	AA227 R AA229 R AA244 R AA270 R AA314 R	4 4 3 7 13	AA1272 R AA1274 R AA1277 R AA1278 R. AA1281 R.	10 10 13 13 13	AA1729 R AA1730 R AA1733 R AA1735 R AA1743 R	8 6 8 8
A1637 R A1638 R A1640 R A1641 R	8 8 34 9 9	A1828 R A1829 R A1830 R (S763) A1853 R	13 28 21 8	AA325 R	8 11 11 6 14	AA1282 R. AA1283 R. AA1284 R. AA1285 R. AA1286 R.	7 7 7 13 5	AA1810 R AA1811 R AA1890 R AA1907 R	4 4 15 24 24
A1643 R	9 9 9 9	A1855 R	8 8 29 30	AA382 R AA396 R AA397 R AA414 R AA415 R	3 8 3 16 16	AA1287 R	22 22 10 8 9	AA1908 R AA1911 R AA1920 R AA1930 R AA1955 R	24 5 24 3
A1648 R A1649 R A1650 R A1651 R A1652 R	27 9 9 9	A1874 R A1879 R A1887 R A1893 R A1953 R	15 15 15 34 15	AA416 R AA417 R AA419 R AA422 R AA424 R	16 16 16 16 16	AA1301 R AA1305 R AA1309 R AA1310 R AA1315 R	8 3 3 9	AA2025 RAA2034 RAA2044 R	24 3 4 3 15
A1653 R A1654 R A1655 R A1656 R	9999	A1966 R	22 22 8 31 30	AA425 R AA428 R AA437 R AA454 R AA463 R	16 16 4 7 3	AA1318 R AA1320 R AA1322 R AA1324 R AA1325 R	9 5 7 7 7	AA2047 R AA2048 R AA2049 R AA2057 R AA2058 R	3 3 12 8 8
A1658 R	34	A2051 R	29 30 32 29 23 24	AA464 R AA465 R AA499 R AA517 R. AA518 R.	4 4 7 7 7	AA1328 R AA1330 R. AA1331 R. AA1332 R. AA1337 R.	7 15 15 15	AA2059 RAA2064 RAA2074 RAA2075 RAA2076 RAA2076 R	16 7 24 24 24
A1664 R	34 3 3 25 13	A2072 R. A2093 R. A2195 R. A2196 R. A2202 R.	24 4 23 23	AA519 R. AA520 R. AA523 R. AA523 R. AA535 R.	7 12 9 4 6	AA1338 RAA1340 RAA1341 RAA1342 R	15 7 22 22 8	AA2077 RAA2079 RAA2080 RAA2086 RAA2092 R	24 7 7 24 6
A1676 R	14 14 13	A2211 R	26 14 5 24	AA553 R. AA565 R. AA567 R. AA578 R (X2692) AA580 R.	10 8 14 22 21	AA1344 R	15 15 15 15	AA2095 R. AA2096 R. AA2124 R. AA2348 R. AA2373 R.	6 6 13 3 24
11681 R	5 9 7 34	A2277 R	24 5 24 24	AA588 R. AA623 R. AA624 R. AA663 R. AA665 R.	10 7	AA1349 R AA1353 R. AA1355 R. AA1366 R. AA1395 R. AA1407 R.	3 14 14 15 13	AA2454 R AA2455 R AA3001 R AA3003 R AA3004 R	

Part No.	Page No:	Part No.	Page No.	Part No.	Page No.	Part No.	Page No.	Part No.	Pa
AB	And the second s	AD		B245 R	6	B1047 R (IXA256) B1048 R (IKA761)	19 21 19	C806 R. C838 R. C840 R.	2 1 1
B214 R	5 14	AD452 R AD709 R	7	B247 R B250 R	6	B1049 R (M127 X) B1050 R (2405)	20 19	C902 R C977 R	1
B284 R	6 15	AD900 R AD1381 R AD1400 R	13 13 15	B251 R B258 R B259 R	6 7 7	B1051 R (1165) B1052 R (M71X)	19 20	C980 R	2 2
B336 R B378 R		AD1415 R	15	B271 R	5	B1053 R (M32XA)	20	C985 R	2 3
B380 R B383 R	16 16	AD1454 R	15 15	B273 R B276 R	5 5 5	B1054 R (A178XA) B1057 R (1167)	19	C998 R C1027 R	1
.B384 R	16	AD1510 R (51436) AD1523 R (51452)	18 18	B280 R	5 16	B1058 R (1168)	19 19	C1030 R	1 3
B609 R	7	AD1524 R (6214). AD1525 R (51439)	17 18	B290 R	34	B1059 R (1169)	19 19	C1105 R	2 1 1
B706 R B707 R B757 R	16	AD1526 R (51285) AD1527 R (51432) AD1528 R (7606)	18 18 17	B293 R B294 R B296 R	9 9 9	B1061 R (1171) B1063 R (1418)	19 19 20	C1224 R	
B823 R	12	AD1529 R (51315)	18	B298 R	9	B1064 R (1083)	19	C1294 R	1 1
B829 R B834 R	12	AD1530 R (51286) AD1531 R	18	B359 R B372 R	4 31 32	B1065 R (1110)	19 19 19	C1295 R C1300 R C1320 R	1
B1084 R B1085 R B1188 R	17	(7334A) AD1532 R (51530) AD1533 R (51580)	17 18 18	B373 R	32 8	B1068 R (1786) B1069 R (1232)	19 19	C1324 R (3794)	1
B1189 R	24	AD1534 R (51673)	18	B430 R	6	B1070 R (2264B)	19	C1330 R	1 1
B1197 R	24	AD1535 R (51226) AD1536 R (51226) AD1537 R (51253)	18 18	B432 R	5 6 21	B1071 R (1759) B1072 R (1098)	20 19 19	C1334 R C1335 R	1
B1201 R B1204 R	24	AD1537 R (51253) AD1538 R (51441)	18 18	B450 R (S2424) B457 R (P710)	22 21	B1074 R (1092) B1075 R (1094)	19 19 19	C1344 R C1350 R	1
B1208 R (X1220) B1210 R (X2226)	20 20	AD1539 R (51234) AD1540 R (51202)	18 18	B465 R	16	B1076 R (A243X)	19	C1438 R	1 2
B1211 R (X3342) B1213 R (1193) . B1214 R (X3342)	20 19 20	AD1541 R (7316). AD1542 R (7347). AD1543 R (6822).	17 17 17	B497 R B504 R B507 R	29 4 17	B1077 R (1129) B1078 R (1131)	20 19 19	C1517 R.	1 2
B1214R(X3542)	20	AD1606 R	14	B508 R	17	B1080 R (1152)	19 20	C1533 R	1
B1217 R (X1122) B1218 R (X2770)	20	AD1770 R AD1771 R	23 32	B509 R	17 17	B1051 R (1153)	19 20	C1572 R	2
B1219 R (X1230) B1220 R (X2595)	20 20	AD1772 R AD1773 R	32 32	B514 R	17 17 17	B1082 R (1031) B1083 R (1146)	19 19	C1646 R. C1647 R.	1 2
B1221 R (X1097) B1222 R (X1134)	20 20	AD1855 R AD1861 R	24 24	B517 R	17	B1084 R (M94X) B1086 R (1207)	20 19	C1705 R	1
B1223 R (X1145) B1224 R (X22 96)	20 20 20	AD1882 R (516 54)	18	B518 R B519 R B520 R	17 17 17	B1087 R (1197)	20 19 20	C1716 R	
B1225R(X1331) B1226 R (1163).	19	AE		B521 R	17	B1090 R (1208)	19	C1827 R	2
B1229R(X2229) B1230R(X2228) B1231R(X2237)	20 20	AE270 R (X1413).	21	B522 R	17 17	B1091 R (2236) B1092 R (M126XB)	19 20	C1871 R C1980 R C1982 R	1
B1231 R (X2237) B1232 R (X2231)	20 20			B524 R	17 17 25	B1093 R (1085)	21 19	C1985 R	1
B1545 R B1830 R B1837 R	7 24			B594 R	17	B1094 R (1641)	19	C2199 R	1
B1838 R	24	AH		B595 R B639 R	17 13	B1106 R (2219) B1107 R (IXA345)	19 19 21	C2378 R C2501 R (X2653). C2502 R (S2369).	2 2
B1839 R B1840 R		AH653 R AH761 R (X3114)	15 21	B694 R	34 9	B1108 R (1433B) . B1109 R (1434B) .	19 19	C2504 R (S2471).	2
B1842 R B1843 R	24 21	AH762 R (X2719) AH763 R (A33X)	21 20	B739 R	9	B1271 R (2442)	19		
B1860 R B1898 R	24	AH764 R (X2723) AH765 R (X2938)	21 21	B817 R	13 31 14	B1272 R (2443)	19 7 24	D	
B1913 R B1956 R	24	AH766 R (16-X477B)	20	B846 R	28	B1589 R B1592 R	24 24	D136 R	1 2
B2568 R B2571 R	24	AH767 R (X3168) AH768 R (X2766)	21 21	B847 R B848 R	14 28 17	B1647 R	24 24	D156 R D157 R	1
B2578 R	23	AH769 R (X2706) AH770 R (X3051)	21 21	B977 R B978 R B979 R	17 17	B1663 R	21 21	D178 R	
AC		AH771 R (X3043)	21	B980 R	17	B1680 R	23	D233 R D336 R	1 3
C119 R	13 15			B1028 R B1030 R B1033 R	24 24 24	С		D342 R	
C649 R C667 R	12 5	В		B1034 R (1216)	19	C167 R	34		1 2
C918 R	12			B1035 R (1217) B1038 R (1194)	19	C368 R	12 12	D376 R	2
C1062 R C1079 R C1080 R	7	B36 R	34 5 14	B1039 R (1210) B1040 R (1883) B1041 R (1084B)	19 19 19	C485 R	5 13 31	D392 R	2
C1080 K		B111 R	14 31	B1042 R (1116)	19	C614 R	9	D393 R	i
		B155 R	25 26	B1043 R (1121)		C677 R	13 3 4	D411 R D417 R	
		B243 R	6	B1045 R (1118) B1046 R (M155 X)	20 20	C732 R	12 9	D430 R D432 R	3
		B244 R	6	,		C744 R	12		3

Part No.	Page No.	Part No.	Page No.	Part No.	Page No.	Part No.	Part No.	Part No.	Pag No.
D436 R. D437 R. D443 R	32 31 32	D2124 R	8	D2727 R (72) D2780 R D2781 R	17 31 31	JD7266 R JD7270 R JD7275 R JD7296 R JD7358 R.	14 14 11 12	7347. 7348. 7349. 7350.	17 17 17
D454 R	16 23	D2244 R D2319 R D2379 R D2427 R D2440 R	12 29 15 6 7	D2808 R D2882 R D2883 R D2887 R	16 12 30 5	JD7361 R JD7367 R JD7379 R JD7405 R	11 11 11 11	7351 7366 7523	17 17 17
D473 R D474 R D475 R D478 R	25 25 26	D2447 R	12 26 12 22 12	D2888 R (51655) D2889 R (51656) D2914 R D2937 R (51666)	18 18 24 18	JD7411 R	9 10 10 23	7535 7571 7572 7593	17 17
0486 R 0528 R 0530 R 0531 R 0544 R	13 31 12	D2638 R D2660 R (51227). D2661 R (51459). D2662 R (51267). D2663 R (51254).	13 18 18 18	E209 R (1379) E214 R (16-738)	20 20	JD7559 R. JD7587 R. JD7649 R. JD7655 R.	5 9	7606 7616 7617 7717	17 17 17 17
0571 R 0574 R 0575 R	28 12 12 12	D2664 R (51255). D2665 R (7775) D2666 R (7351) D2667 R (7348) D2669 R (51237).	18 17 17 17 17	E215 R (1383)	20 20 20 20 5	JD7656 R JD7657 R JD7664 R	9 5 9	16640 16756 17394 18309	17 18 18 18
0578 R	12 12 13 13	D2670 R (51301) D2671 R (7616) D2672 R (17394) D2673 R (7524)	18 17 18 17	E2064 R	8 27 3 7	JD7665 R. JD7672 R. JD7673 R. JD7751. JD7759.	10 10 10 22	29411 29555 29631 30537 35207	18 18 18 18
584 R 585 R 595 R 597 R 616 R	28 28	D2674 R (51266) D2675 R (3722)		E2150 R E2162 R E2207 R E2224 R	27 6 12	JD7760	13 14 12 13	35251 35252 51202 51209	18 18 18 18
625 R 635 R 678 R 793 R	12	D2679 R (51256) D2680 R (51230). D2681 R (51252). D2682 R (51283). D2683 R (51233).	18 18 18 18	H641 R (A179X) H642 R (16–480)	20 20	JD7904 RJD7914 R	23	51226 51227 51229 51230 51231	18 18 18 18
827 R 843 R 844 R 849 R	13 13 13 13	D2684 R (7593) D2685 R (7595) D2686 R (7717) D2687 R (7523)	17 17 17 17 17	H643 R (1727A) H644 R (1814) H645 R (2495) H646 R (16–491 C) H647 R (2061B)	20 20 20 20 20 20	K2471 R	3 6	51233 51234 51236 51237 51244	18 18 18 18
916 R	25 12 25 23 22	D2688 R (2635). D2689 R (51287). D2690 R (51229). D2691 R (51209). D2692 R (35207).	18 18 18 18	H648 R (15-186). H649 R (16-583). H650 R (IVA583) H651 R (M42 XA)	20 20 21	K2573 R K3083 R K3151 R	3 10 5 15	51252 51253 51254 51255 51256	18 18 18 18
1050 R 1078 R 1080 R 1083 R 1086 R	13 12 3 22 26	D2693 R (51435) D2694 R (63399) D2695 R (63400) D2696 R (7366) D2697 R (51236)	18 18 18 17 18	H652 R (2288) H653 R (2122) H654 R (2121) H655 R (2496)	20 20 20 20 20	M M21 R	28	51257 51266 51267 51271	18 18 18 18
1145 R (1212) 1164 R 1250 R 1283 R	17 23 13 12	D2693 R (7535) D2699 R (63643) D2700 R (16640) D2701 R (51272).	17 18 17 18	H657 R (2504) H658 R (2503) H659 R (2745) H660 R (2505)	20 20 20 20		· · · · · · · · · · · · · · · · · · ·	51273. 51283. 51285. 51286. 51287	18 18 18 18
1524 R	13 27 13 14	D2702 R (53367). D2703 R (35252). D2704 R (35251). D2705 R (29631). D2706 R (18309).	18 18 18 18	H661 R (2641) H662 R (2537) H663 R (2538) H664 R (1404) H665 R	20 20 20 20 21	Splitdorf Mas Parts	Page	51301 51315 51432 51435	18 18 18
1720 R	9 14 28 14	D2707 R (16756). D2708 R (7617) D2709 R (7340) D2710 R (7572)	18 17 17	H666 R		62	No. 17 17	51436 51439 51441 51452 51459	18 18 18 18
1771 R 1797 R 1881 R 1888 R	14 13 13	D2711 R (51273). D2712 R (6140). D2713 R (29335). D2714 R (29411).	17 18 18	JD		515 1212 2635 3055 3398	17 17 17 17	51439 51530 51580 51655 51656	18 18 18
1932 R	14 9	D2716 R (3398) D2717 R (7343) D2718 R (7349) D2719 R (7350)	17 17 17 17	JD15 R. JD17 R JD1217 R JD1232 R JD7205 R	13 13 12 13 14	3722 3794 6140	17 17 17 17	51664 51666 51673 53367 63399	18 18 18 18
1994 R	5 21 3 12	D2720 R (3055). D2721 R (30537). D2722 R (29555). D2723 R (62). D2724 R (51244).	18 17	JD7216 R. JD7224 R. JD7245 R. JD7250 R. JD7253 R.	13 14 12 4 14	6763 6822 7316 7334A	17 17 17 17	63400 63643 C1335 R C1350 R	18 18 18 18
**************************************	•	D2725 R (515) D2726 R (7344)	17 17	J	• •	7343 7344	17 17	D2213 R	18

NUMERICAL INDEX FOR JOHN DEERE MODEL "AO" TRACTOR

Wico Magno Parts	eto	Part No.	Page No.	Part No.	Page No.	Schebler Carburetor Pa	rts	Part No.	Pag
		1216	19	C1320 R	19	Part I	Page	B1663 R	21 21
Part	Page No.	1217	19	C1344 R			No.	D392 R	21
No.	140.	1232	19 20	C1350 R	19 20			DLT-13	21
		1379	20	D2003 R	21			P52	21
5-186	20	1363	20	H665 R	21	1-K	21		
6-480	20	1397	20			4W (X1178B)	22 22	P348	2
5-491C	20	1404	20	H666 R	21	10W (SI-10)	21	P710	2
5-583		1418	19	IKA761	19	15-29 15-57	21	P791	2
5–738	20		20	IVA583	21	19237	• 2	P850	2
Sirmon	20	1433B	19	IXA256	19	15-285	21	F 347	•
-X477B		1434B	19	IXA345	21 21	17W (S93B)	21	P948	2
031		1533	20	1.A.345	21	18-0	21	P950	2
084B		1641	19	M32XA	20	25-J	21	P951	2
085		1727A	20	M42XA	21	25-V	21	S93B	2
		1729 R	19	M71X	20	4137 (5051)	21	S98	2
92	19	1730 R	19	M94X	20	41W (S251A)	21 21		2
094				M126XB	20	45W (S2502)	21	S98B	2
098		1759	19	1	21	63W (S1393)	21	S211G	2
10	19	1760	20	3.5.0.35		65W (25-J)	21	S251A	2
116	19	1786	19	M127X	20 20	05 17 (25-5);		S763	2
	19	1814	20 19	X1097	20	67W (S211G)	21	5.65	_
17		1883	19	X1122	20	68W (25-V)	21	S1121	2
. 10	20	2061B	20	X1134	20	69W (X2457)	22	S1393	2
121	19	2121	20	321204	20	70W (15-285)	21	S1506	2
129	19	2122	20	X1145	20	71W (15-57)	21	S2041	2
131		2219	19	X1220	20			S2146	2
		2236	19	X1230	20	72W (P52)	21	~~.	
146	19			X1331	20	73W (P791)	21 21	S2147	2 2
147	19	2264B	19	X1408 (X3343)	21	74W (P850)	21	S2151-C	2
151	19		20	300.00		76W (P948)	21	S2183A	2
152	19	2288	20	X1413 X1570	21	7617 (2 545)		S2369	2
	20 19	2405	19 19	X2226	20 20	77W (P950)	21	52505	
153	20	2442	19	X2228	20	78W (P951)	21	S2424	2
	20	2443.	13	X2229	20	79W (S98)	21	S2471	2
163	19	2495	20			80W (S98B)	21	S2482	2
165	19	2496	20	X2231	20	81W (S245)	21	S2502	2
67		2497	20	X2237	20	COTT (C1700)		SI-10	2
68	19	2503	20	X2296	20	83W (S1506)	21	SI-18 (15-29)	2
169	19	2504	20	X2595	20	85W (S2041) 90W (S2146)	21 21	X1178B	2
	10		20	X2706	21	91W (S2147)	21	X2457	2
70	19	2505	20 20	X2719	21	94W (S2154)	21	X2458	2
171	19 19	2537	20	X2723	21	(52252)		X2461	2
1 9 3	19	2641	20	X2766	21	95W (S2183A)	22		
194	21	2745	20	X2770	20	321 R	21	X2462	2:
JU (AJJ4J)				X2938	21	A705 R	21	X2653	2
197	19	A33X	20			AA580 R	21	X2692	2
	20	A179X	20	X3043	21	AB1843 R	21	X2774	2
197 T	19	A179XA	19	X3051	21	1			
	20	A243X	19	X3114	21				
207	19		20	X3168	21				
	20	A705 R	19	X3342	20				
208	19		20	X3343	21	İ			
210	19	a l		A	~ .	1		g f	

Dec. 9050